

HOULSTON AND SONS' PUBLICATIONS.

WORKS OF REAL UTILITY.

AND ENLARGED, Crown Svo, cloth, 2s. 6d.

ERIOR EDITION, extra cloth, gilt edges, 3s. 6d.

This my

they popular Work has now reached a sale of upwards of HT HUNDRED AND FIFTY THOUSAND COPIES.

"Unsurpassed for the miscellaneous and instructive nature of the information on almost every matter."—Chester Chronicle

A JOURNEY OF DISCOVERY ROUND OUR HOUSE; or, The Interview. A Companion to "Enquire Within." Cr. 8vo, cloth, 2s. 6d. "A book for the people, full of valuable information upon a prodigious number of subjects," - Brighton Examiner,

THE CORNER CUPBOARD. A Family Repository. Crown 8vo, cloth, 25. 6d.

"Abundance of information for parents, and amusement for children of every age. The designs for various productions of young-lady-like industry are the prettlest we have seen." -Ckester Chronicle.

PRACTICAL HOUSEWIFE. A Complete Encyclopædia of Domestic Economy. New Edition, entirely reconstructed and very much enlarged. Crown 8vo, cloth, 2s. 6d.

"This ample collection is remarkably cheap and useful; it evinces throughout the intelligence of one practically acquainted with the daily necessities of the middle classes."-Liverpeol Courier.

THE FAMILY SAVE-ALL. A System of Secondary Cookery, with invaluable Hints for Economy in the use of every Article of Household Consumption. Crown 8vo, cloth, 2s. 6d.

"We recommend this work for keeping its promise on the title-page. The demon of cold mutton is effectually exorcised from the domestic table."—Athenaum.

NOTICES TO CORRESPONDENTS. Consisting of several Thousand Editorial Answers to Questions, selected from the best Authorities. Crown 8vo, cloth, 2s. 6d.

"A volume as novel in its idea as it is unique in its character. We do not think any work with which we are acquainted would prove more useful for reference."—Liverpool Chronicle.

HOW A PENNY BECAME A THOUSAND POUNDS.

LIFE DOUBLED BY THE ECONOMY OF TIME.

Crown 8vo, cloth, 2s. 6d.; or in Two Vols., cloth, each Is. 6d.

"The book is valuable as showing the importance of temperance and perseverance to a successful result in every walk of life."-Plymouth Journal.

THE BIBLICAL REASON WHY-SACRED HISTORY. A Family Guide to Scripture Readings, and a Handbook for Biblical Students. With an Introduction by a Clergyman of the Cluuch of England. Numerous Illustrations. Crown Svo, cloth, 2s. 6d.

"Executed with care and impartiality, and the result is a most capital handbook."-Literary Gazette.

London : HOULSTON & SONS, Paternoster Square, E.C.

HOULSTON AND SONS' PUBLICATIONS.

WORKS OF REAL UTILITY.

The Forty-eighth THE REASON WHY-GENERAL SCIENCE. Thousand. Crown 8vo, cloth, 2s. 6d.

"What 'Haydn's Dictionary of Dates' is to Historical Events, this wonderful book is to Scientific Facts."—Church of England Review.

HOUSEWIFE'S REASON WHY-DOMESTIC SCIENCE. Crown 8vo, cloth, 2s. 6d.

"A very comprehensive compendium of information on matters relating to food and clothing."-Liverpool Courier. "One of those miraculously well-informed volumes, that have, like Hudibras's 'Ralph,"

for every why a wherefore."-Scotsman.

HISTORICAL REASON WHY-ENGLISH HISTORY. Numerous Illustrations. Cleth. 25. 6d.

"Designed to simplify the study of English History, for which purpose it seems to be admirably adapted."-Critic.

REASON WHY-NATURAL HISTORY. 1,500 Facts in connection with Zoology, and Habits and Instincts of the various Orders of the Animal Kingdom, Numerous Illustrations, Crown Syo, cloth, 25, 6d.

"I hail with thankfulness every fresh book on natural history, as a fresh boon to the young. Books of Natural History are finding their way more and more into drawing-rooms

and school-rooms, and creating greater thirst for knowledge." - Rev. C. KINGSLEV. "A vast amount of infor 'v'ion is contained in its pages, which are embellished with numerous illustrations." - Britled Mirror.

GAPDENER'S AND FARMER'S REASON WHY. A Popular Hand. Book, in Question and Answer, of reasons assigned by DAVY, LIEBIG, JOHNSTON, &c., for various Facts in the Cultivation of the Soil. Crown 8vo, cloth, 2s. 6d.

"An immense mass of useful information on gardening and farming, conveyed in a most popular manner."-Oxford Observer.

"A compact volume, calculated to be at once interesting and instructive to the general reader, and invaluable as a vade mecum to those engaged in the cultivation of the soil."-Newcastle Express.

WONDERFUL TRINGS OF ALL NATIONS. Accurate and Interesting Descriptions, with numerous Illustrations, Two Series, Crown Svo. cloth. each 2s. 6d.


THE HISTORICAL FINGER-POST: a Handy Book of Terms, Phrases, Epithets, Cognomens, Allusions, &c., in connection with Universal History. By EDWARD SHELTON, Assistant Editor of "The Dictionary of Daily Wants." New and Revised Edition. Crown 8vo, cloth, 2s. 6d.

"A handy little volume, which will supply the place of 'Haydn's Dictionary of Dates' to many persons who cannot afford that work. Moreover, it contains some things that Haydn's book does not."-Bookseller.

"A useful little publication, remarkably lucid in its arrangement, and containing as much information as is, perhaps, possible considering its size. Opening it here and there for such words and physics as occur to us, we find the 'Historical Finger-Post' a faithful guide: As a companion to the newspaper it seems remarkably complete."-Army and Navy Gasette.

The attention of all parties who are interested in the dissemination of sound Practical Knowledge and Instruction in Religion, Science, or History, is particularly directed to the Series above enumerated.

London: HOULSTON & SONS, Paternoster Square, E.C.



ENQUIRE WITHIN

UPON

EVERYTHING.

"WHETHER YOU WISH TO MODEL A FLOWER IN WAX; TO STUDY THE RULES OF ETIQUETTE; TO SERVE A RELISH FOR BREAKFAST OR SUPPER; TO PLAN A DINNER FOR A LARGE PARTY OR A SMALL ONE; TO CURE A HEADACHE; TO MAKE A WILL; TO GET MARRIED; TO BURY A BELATIVE; WHATEVER YOU MAY WISH TO DO, MAKE, OR TO ENJOY, PROVIDED YOUR DESIRE HAS RELATION TO THE NECESSITIES OF DOMESTIC LIFE, I HOPE YOU WILL NOT FAIL TO 'ENQUIRE WITHIN."-Editor.

ENQUIRERS ARE REFERRED TO THE INDEX AT THE END.

SIXTY-NINTH EDITION. CAREFULLY REVISED,

MAKING THE

NINE HUNDRED AND TWENTI

LONDON: HOULSTON AND SONS PATERNOSTER SQUARE.

COMPANION WORKS TO ENQUIRE WITHIN,

DAILY WANTS, DICTIONARY OF. 7s. 6d. USEFUL KNOWLEDGE, DICTIONARY OF. 10s. MEDICAL AND SURGICAL KNOWLEDGE, DICTIONARY OF. 5s. REASON WHY. CHRISTIAN DENOMINATIONS. 3s. 6d. REASON WHY. PHYSICAL GEOGRAPHY AND GEOLOGY. 3s. 6d. REASON WHY. GENERAL SCIENCE, 2s. 6d. REASON WHY. NATURAL HISTORY. 28, 6d. HISTORICAL REASON WHY. ENGLISH HISTORY. 2s. 6d. REASON WHY. GARDENER'S AND FARMER'S. 3s. 6d. REASON WHY. DOMESTIC SCIENCE FOR HOUSEWIVES. 2s. 6d. BIBLICAL REASON WHY. SACRED HISTORY. 2s. 6d. FAMILY SAVE-ALL; OR, SECONDARY COOKERY. 2s. 6d. JOURNEY OF DISCOVERY; OB, THE INTERVIEW. 2s. 6d. PRACTICAL HOUSEWIFE AND FAMILY MEDICAL GUIDE. 2s. 6d. NOTICES TO CORRESPONDENTS. 2s. 6d. CORNER CUPBOARD. A FAMILY REPOSITORY. 2s. 6d. HOW A PENNY BECAME A THOUSAND POUNDS. 28. 6d. LIFE DOUBLED BY THE ECONOMY OF TIME Each of these two Works separately, 1s. 6d. cloth. WONDERFUL THINGS OF ALL NATIONS. Two Series, each 2s. 6d. THE HISTORICAL FINGER-POST. 2s. 6d.

HISTORY OF PROGRESS IN GREAT BRITAIN. Two Series, each 5s. THATS IT; OR, PLAIN TEACHING. Cloth, gilt edges, 3s. 6d. WALKS ABROAD AND EVENINGS AT HOME. Cloth, gilt edges, 3s. 6d. ELEGANT WORK FOR DELICATE FINGERS. 1s. PHILOSOPHY AND MIRTH UNITED BY PEN AND PENCIL. 1s. THE USEFUL TEACHER. 1s. COMPRISING ENGLISH GRAMMAR, GEOGRAPHY, AND HISTORY.

HANDY BOOK OF SHOPKEEPING; OB, SHOPKEEPER'S GUIDE. 1s.

EDITOR'S PREFACE.

IF there be any among my Readers who, having turned over the pages of "ENQUIRE WITHIN," have hastily pronounced them to be confused and ill-arranged, let them at once refer to THE INDEX, at page 389, and for ever hold their peace.

The INDEX is, to the vast congregation of useful hints and receipts that fill the pages of this volume, what the DIRECTORY is to the great aggregation of houses and people in London.

No one, being a stranger to London, would run about asking for "MR. SMITH." But, remembering the Christian name and the profession of the individual wanted, he would turn to the DIRECTORY, and trace him out.

Like a house, every paragraph in "ENQUIRE WITHIN" has its number,—and the INDEX is the DIRECTORY which will explain what Facts, Hints, and Instructions *inhabit* that number.

For, if it be not a misnomer, we are prompted to say that "ENQUIRE WITHIN" is *peopled* with hundreds of ladies and gentlemen, who have approved of the plan of the work, and contributed something to its store of useful information. There they are, waiting to be questioned, and ready to reply. Within each page some one lives to answer for the correctness of the information imparted, just as certainly as where, in the window of a dwelling, you see a paper directing you to "ENQUIRE WITHIN," some one is there to answer you.

HOUSEKEEPERS OF experience live at Nos. 1, 30, 438, 1251 and 2091; old Dr. KITCHINER lives at 44; CAPTAIN CRAWLEY is to be found at 46 and 2568; the well-known Mrs. WARREN lives at 1809; Miss Acton at 1310; Dr. FRANKLIN at 1398; Mrs. HITCHING at 215; Mr. BANTING at 1768; Dr. WILSON PHILIP at 1762; Mr. WITHERING at 2338; Mr. MECHI at 997; Dr. STENHOUSE at 1776; Dr. ERASMUS WILSON at 1700; Dr. SOUTHWOOD SMITH at 1743; Dr. BLAIR at 2180; M. SOYER at 1130; Dr. BABINGTON at 2407; MISS GIFFORD at 2337; and Dr. CLARK at 2384. In addition to these and many more, a Doctor lives at 475; a GARDENER at 249; a SCHOOLMASTER at 161;

a BUTCHER at 27; a DANCING-MASTER at 139; an ARTIST at 2548; a NATURALIST at 2330; a DYER at 2682; a MODELLER at 2346; a PROFESSED COOK at 1032; a PHILANTHROPIST at 1368; a LAWYER at 1440; a SURGEON at 796; a CHESS PLAYER at 71; a WHIST PLAYER, almost next door, at 73; a CHEMIST at 650; a BREWER at 2267; a LAWN TENNIS PLAYER at 2765; a HOMEOPATHIC PRACTITIONER at 925; a WOOD-STAINER at 1413; two CONFECTIONERS at 1628 and 2024; a POULTRY-KEEPER at 1642; a METEOROLOGIST at 962; PHILOSOPHERS at 973 and 1783; a PRACTICAL ECONOMIST at 985; a BAKER at 1002; a MASTER OF THE CEREMONIES at 1924 and 2613; a BIRD FANCIER at 2155; a WASHERWOMAN at 2729; an ANALYTICAL CHEMIST at 2747; an ACCOUNTANT at 2769; and so on.

Well! there they live—always at home. Knock at their doors—Enquire Within. No FEES to PAY !!

Much care has been taken in selecting the information that is given, and, as is amply shown by the above list, so many kind and competent friends have lent a hand in the production of this volume that is impossible to turn to any page without at once being reminded of the GENEROUS FRIEND who abides there.

To some extent, though in a far less degree, assistance has been rendered by the authors of many useful and popular works, for which due acknowledgment must be made. Chief among these works are Dr. Kitchiner's "COOKS' ORACLE;" "THE COOK," in *Houlston and Sons' Industrial Library*; "THE SHOPKEEPER'S GUIDE;" "THE WIFE'S OWN COOKERY," "THE PRACTICAL HOUSEWIFE," and many of the volumes of the "REASON WHY" series.

Lastly, as in everyday life it is found necessary at times to make a thorough inspection of house and home, and to carry out requisite repairs, alterations, and additions, this has been done in the present edition of "ENQUIRE WITHIN," to which some hundreds of paragraphs have been added, while others have been remodelled and revised in accordance with the progress of the times in which we live. Care, however, has been taken to alter nothing that needed no alteration, so that, practically, this Popular Favourite is still the old "ENQUIRE WITHIN;" improved, it is true, but in no way so changed as to place it beyond the recognition of those to whom it has been a BOOK OF CONSTANT REFERENCE since its first appearance.

PUBLISHERS' PREFACE.

"ENQUIRE WITHIN" is deeply indebted for past favours to, and anxious to obtain the cordial and warm recommendation of, its friends in all parts of the World. Cheapness and varied usefulness are its prominent characteristics. Within a few years more than

NINE HUNDRED THOUSAND COPIES HAVE BEEN PUBLISHED,

This new and revised Edition has been brought out with the intention of its being still more worthy of success. No really useful part has been omitted. The Classification has been improved, in accordance with many friendly suggestions, and Additions have been made, both modern and interesting.

Homeopathy, the favourite game of Lawn Tennis, and other Outdoor and Indoor Amusements, have been added; with Instructions in Fancy Needlework of all kinds for Ladies. Enquirers on the laws of Landlord and Tenant, Husband and Wife, Debtor and Creditor, are supplied with the latest information. Diseases and their Remedies, and Medicines, their Uses and Doses, have received special attention. The Index has been considerably extended, and with the aid of this, and the Summary of Contents, it is hoped that no Enquirer will fail to receive complete and satisfactory replies from

ENQUIRE WITHIN UPON EVERYTHING.

THE "ENQUIRE WITHIN" AND "REASON WHY" SERIES NOW comprises Twenty-seven Volumes, containing upwards of SEVEN THOUSAND pages of closely printed matter. They are entirely original in plan, and executed with the most conscientious care. The Indexes have been prepared with great labour, and alone occupy above 500 pages. A vast Fund of valuable Information, embracing every Subject of Interest or Utility, is thus attainable, and at a merely nominal Cost.

These Works are in such general demand, that the Sale has already reached considerably upwards of

ONE MILLION VOLUMES.

The attention of all parties interested in the dissemination of sound Theoretical Instruction and Practical Knowledge is particularly directed to the Twenty-seven Volumes in this Series of Popular and Valuable Books.

1-3. "DAILY WANTS, THE DICTIONARY OF," containing nearly 1,200 pages of Information upon all matters of Practical and Domestic Utility. Above 112,000 copies have been sold.

4-7. "USEFUL KNOWLEDGE, THE DICTIONARY OF," a Book of Reference upon History, Geography, Science, Statistics, &c. A Companion Work to the "Dictionary of Daily Wants."

8 & 9. "MEDICAL AND SURGICAL KNOWLEDGE, THE DIC-TIONARY OF," a Complete Practical Guide on Health and Disease, for Families, Emigrants, and Colonists.

10. "ENQUIRE WITHIN UPON EVERYTHING."

11. "THE REASON WHY, CHRISTIAN DENOMINATIONS," giving the Origin, History, and Tenets of the Christian Sects, with the Reasons assigned by themselves for their Specialities of Faith and forms of Worship.

12. "THE REASON WHY, PHYSICAL GEOGRAPHY AND GEOLOGY," containing upwards of 1,200 Reasons, explanatory of the Physical Phenomena of Earth and Sea, their Geological History, and the Geographical distribution of Plants, Animals, and the Human Race.

13. "THE REASON WHY, BIBLICAL AND SACRED HISTORY," a Family Guide to Scripture Readings, and a Handbook for Biblical Students.

14. "THE REASON WHY, GENERAL SCIENCE," giving Hundreds of Reasons for things which, though generally received, are imperfectly understood. This Volume has reached a sale of 48,000.

15. "THE REASON WHY, HISTORICAL," designed to simplify the study of English History.

16. "THE REASON WHY, NATURAL HISTORY," giving REASONS for very numerous interesting Facts in connection with the Habits and Instincts of the various Orders of the Animal Kingdom.

17. "THE REASON WHY, GARDENING AND FARMING," giving some Thousands of Reasons for various Facts and Phenomena in reference to the Cultivation and Tillage of the Soil.

18. "THE REASON WHY, HOUSEWIFE'S SCIENCE, affording to the Manager of Domestic Affairs intelligible Reasons for the various duties she has to superintend or to perform.

19. "JOURNEY OF DISCOVERY ALL ROUND OUR HOUSE; OR, THE INTERVIEW," with copious Information upon Domestic Matters.

20. "THE PRACTICAL HOUSEWIFE AND FAMILY MEDICAL GUIDE," a Series of Instructive Papers on Cookery, Food, Treatment of the Sick, &c., &c.

21. "THE FAMILY SAVE-ALL," a System of Secondary Cookery with Hints for Economy in the use of Articles of Household Consumption.

22. "NOTICES TO CORRESPONDENTS," a Work full of curious Information on all Subjects, gathered from actual Answers to Correspondents of various Magazines and Newspapers.

23. "THE CORNER CUPBOARD," containing Domestic Information, Needlework Designs, and Instructions for the Aquarium, &c.

24. "LIFE DOUBLED BY THE ECONOMY OF TIME," and "How A PENNY BECAME A THOUSAND POUNDS." The first of these teaches the Value of Moments, and shows how Life may be abridged by a careless indifference to trifles of time; the second pursues a similar argument with reference to Money.

25 & 26. "WONDERFUL THINGS;" affording interesting descriptions of the Wonders of all Nations, with Illustrations.

27. "THE HISTORICAL FINGER-POST," giving briefly, but clearly, the meaning and origin of hundreds of Terms, Phrases, Epithets, Cognomens, Allusions, &c., in connection with History, Politics, Theology, Law, Commerce, Literature Army and Navy, Arts and Sciences, Geography, Tradition, National, Social, and Personal Characteristics, &c.

CONTENTS.

		PAGE
ADULTERATIONS OF FOOD, TESTS FOR		. 382
BEVERAGES, PREPARATION OF, AND RECEIPTS FOR		. 316
BIRD-KEEPING, BEE-KEEPING, AND POULTRY-KEEPING .		 . 298
CARVING, ARRANGEMENTS OF THE DINNER TABLE, ETC.		. 371
CHILDREN, REARING AND MANAGEMENT OF		. 282
CHOICE OF FOOD, MARKETING, ETC		. 9
CONFECTIONERY : CAKES, JELLIES, SWEETMEATS		. 288
COMMERCIAL AND MONETARY HINTS, MAXINS		. 368
CORRECT SPEAKING, HINTS ON WRITING		. 58
DECORATION, PAINTING, STAINING, GILDING, ETC.		. 215
DESTRUCTION OF VERMIN, NOXIOUS ANIMALS		. 343
DRESS, CHOICE, ARRANGEMENT, AND CARE OF		. 270
DYEING, SCOURING, CLEANING, LAUNDRY OPERATIONS .		 . 375
EMERGENCIES AND ACCIDENTS, DROWNING, FIRE, ETC		202, 209
ETIQUETTE, FORMS AND CEREMONIES OF		. 270
FOOD OF VARIOUS KINDS, WHEN IN SEASON		. 13
FANCY NEEDLEWORK		. 258
FUEL, LIGHTING, ETC., ECONOMY AND MANAGEMENT OF		. 65
FURNITURE, SELECTION AND ARRANGEMENT OF		. 90
GARDENING OPERATIONS THROUGHOUT THE YEAR		. 249
HOUSEHOLD CARPENTRY, MENDING, REPAIRING		. 91
INDOOR GAMES AND AMUSEMENTS	-	19, 260
LADIES' EMPLOYMENTS: LEATHER-WORK, DIAPHANIE, ETC.		. 349
LEGAL INFORMATION AND ADVICE		. 207
MEDICAL AND SURGICAL ADVICE		. 112
MINOR COMPLAINTS, COUGH, CRAMP, ETC		. 333
MISCELLANEOUS PREPARATIONS: INK, GUM, CEMENT, ETC.		. 345
OUTDOOR SPORTS AND PASTIMES, LAWN TENNIS		257, 384
POISONING, TREATMENT IN CASES OF		. 206
PREPARATION OF FOOD, COOKING OPERATIONS		, 164
PRESERVING AND PICKLING, HINTS ON		, 236
MODELLING, PREPARING BOTANICAL SPECIMENS, ETC		. 325
RULES OF CONDUCT : COUNSELS, HINTS, ADVICE		. 302
SANITARY PRECAUTIONS AND REGULATIONS		. 249
SAUCES, RELISHES, ZESTS, HOW TO PREPARE		. 307
TABLES OF PERCENTAGES, INTEREST, MARKETING, WACES		. 386
TOILET REQUISITES, RECEIPTS FOR, ETC		. 244

ENQUIRE WITHIN

UPON

EVERYTHING.

1. Choice of Articles of Food. —Nothing is more important in the affairs of housekeeping than the choice of wholesome food. Apropos to this is an anusing conundrum which is as follows :—"A man went to market and bought two fish. When he reached home he found they were the same as when he had bought them; yet there were three! How was this?" The answer is—"He bought two mackerel, and one smelt?" Those who envy him his bargain need not care about the following rules; but to others they will be valuable :—

2. Mackerel must be perfectly fresh, or it is a very indifferent fish; it will neither bear carriage, nor being kept many hours out of the water. The firmness of the flesh and the clearness of the eyes must be the criteria of fresh mackerel, as they are of all other fish.

3. Turbot, and all flat white fish, are rigid and firm when fresh; the under side should be of a rich cream colour. When out of season, or too long kept, this becomes a bluish white, and the flesh soft and flaccid. A clear bright eye in any fish is also a mark of its being fresh and good.

4. Cod is known to be fresh by the rigidity of the muscles (or flesh), the redness of the gills, and clearness of the eyes. Crimping much improves this fish.

5. Salmon.—The flavour and excellence of this fish depend upon its freshness and the shortness of time since it was caught; for no method can completely preserve the delicate flavour that salmon has when just taken out of the water. A great deal of what is brought to London has been packed in ice, and comes from the Scotch and Irish rivers, and, though perfectly fresh, is not quite equal to salmon from English streams.

6. Herrings should be eaten when very fresh; and, like mackerel, will not remain good many hours after they are caught. But they are excellent, especially for breakfast relishes, either salted, split, dried, and peppered, or pickled. Mackerel are very good when prepared in either of these ways.

7. Fresh Water Fish.—The remarks as to firmness and clear fresh eyes apply to this variety of fish, of which there are earp, tench, pike, perch, &c.

8. Lobsters, recently caught, have always some remains of muscular action in the claws, which may be excited by pressing the eyes with the finger; when this cannot be produced, the lobster must have been too long kept. When boiled, the tail preserves its elasticity if fresh, but loses it as soon as it becomes stale. The heaviest lobsters are the best; when light they are watery and poor. Hen lobsters may generally be known by the spawn, or by the breadth of the "flap."

9. Crab and Crayfish must be

chosen by observations similar to those given above in the choice of lobsters. Crabs have an agreeable smell when fresh.

10. Prawns and Shrimps, when fresh, are firm and erisp.

11. Oysters .- If fresh, the shell is firmly closed; when the shells of oysters are open, they are dead, and unfit for The small-shelled oysters, the food. Byfleet, Colchester, and Milford, are the finest in flavour. Larger kinds, as the Torbay oysters, are generally considered only fit for stewing and sauces, and as an addition to rump-steak puddings and pies, though some persons prefer them to the smaller oysters, even when not cooked. Of late years English oysters have become scarce and dear; and in consequence the American Blue Point oysters find a ready market.

12. Beef.-The grain of ox beef, when good, is loose, the meat red, and the fat inclining to yellow. Cow beef, on the contrary, has a closer grain and whiter fat, but the meat is scarcely as red as that of ox beef. Inferior beef, which is meat obtained from ill-fed animals, or from those which had become too old for food, may be known by a hard, skinny fat, a dark red lean, and, in old animals, a line of horny texture running through the meat of the ribs. When meat rises up quickly, after being pressed by the finger, it may be considered as being the flesh of an animal which was in its prime; but when the dent made by pressure returns slowly, or remains visible, the animal had probably passed its prime, and the meat consequently must be of inferior quality.

13. Veal should be delicately white, though it is often juicy and well-flavoured when rather dark in colour. Butchers, it is said, bleed calves purposely before killing them, with a view to make the flesh white, but this also makes it dry and flavourless. On examining the loin, if the fat enveloping the kidney be white and firm-looking, the neat will probably be prime and recently killed. Veal will not keep so

long as an older meat, especially in hot or damp weather : when going, the fat becomes soft and moist, the meat flabby and spotted, and somewhat porous like sponge. Large, overgrown veal is inferior to small, delicate, yet fat veal. The fillet of a cow-ealf is known by the udder attached to it, and by the softness of the skin; it is preferable to the veal of a bull-calf.

14. Mutton.-The meat should be firm and close in grain, and red in colour, the fat white and firm. Mutton is in its prime when the sheep is about five years old, though it is often killed much younger. If too young, the flesh feels tender when pinched; if too old, on being pinched it wrinkles up, and so remains. In young mutton, the fat readily separates; in old, it is held together by strings of skin. In sheep diseased of the rot, the flesh is very pale-coloured, the fat inclining to yellow; the meat appears loose from the bone, and, if squeezed, drops of water ooze out from the grains; after cooking, the meat drops clean away from the Wether mutton is preferred to bones. that of the ewe; it may be known by the lump of fat on the inside of the thigh.

15. Lamb.—This meat will not keep long after it is killed. The large voin in the neck is bluish in colour when the fore quarter is fresh, green when it is becoming stale. In the hind quarter, if not recently killed, the fat of the kidney will have a slight smell, and the knuckle will have lost its firmness.

16. Pork.—When good, the rind is thin, smooth, and cool to the touch; when changing, from being too long killed, it becomes flaccid and clammy. Enlarged glands, called kernels, in the fat, are marks of an ill-fed or diseased pig.

17. Bacon should have a thin rind, and the fat should be firm, and tinged red by the curing; the flesh should be of a clear red, without intermixture of yellow, and it should firmly adhere to the bonc. To judge the state of a ham, pluage a knife into it to the bone; on drawing it back, if particles of meat adhere to it, or if the smell is disagreeable, the curing has not been effectual, and the ham is not good ; it should, in such a state, be immediately cooked. In buying a ham, a short thick one is to be preferred to one long and thin. Of English hams, Yorkshire, Westmoreland, and Hampshire are most esteemed; of foreign, the Westphalian. The bacon and "sugar cured" hams now imported in large quantities from Canada and the United States are both cheap and good.

18. Venison.—When good, the fat is clear, bright, and of considerable thickness. To know when it is necessary to cook it, a knife must be plunged into the haunch; and from the smell the cook must determine whether to dress it at once, or to keep it a little longer.

19. Turkey.—In choosing poultry, the age of the bird is the chief point to be attended to. An old turkey has rough and reddish legs; a young one smooth and black. Fresh killed, the eyes are full and clear, and the feet moist. When it has been kept too long, the parts about the vent have a greenish appearance.

20. Common Domestic Fowls, when young, have the legs and combs smooth; when old these parts are rough, and on the breast long hairs are found when the feathers are plucked off: these hairs must be removed by singeing. Fowls and chickens should be plump on the breast, fat on the back, and whitelegged.

21. Geese.—The bills and feet are red when old, yellow when young. Fresh killed, the feet are pliable, but they get stiff when the birds are kept too long. Geese are called green when they are only two or three months old.

£2. Ducks. — Choose them with supple feet and hard plump breasts. Tame ducks have yellow feet, wild ones red.

23. Pigeons are very indifferent food when they are kept too long. Suppleness of the feet shows them to be young; the flesh is flaceid when they are getting bad from keeping. Tame pigeons are larger than wild pigeons, but not so large as the wood pigeon.

24. Hares and Rabbits, when old, have the haunches thick, the ears dry and tough, and the claws blunt and ragged. A young hare has claws smooth and sharp, ears that easily tear, and a narrow cleft in the lip. A leveret is distinguished from a hare by a knob or small bone near the foot.

25. Partridges, when young, have yellowish legs and dark-coloured bills. Old partridges are very indifferent eating.

26. Woodcocks and Snipes, when old, have the feet thick and hard; when these are soft and tender, they are both young and fresh killed. When their bills become moist, and their throats muddy, they have been too long killed. (See FOOD IN SEASON, Pars. 30-42.)

27. Names and Situations of the Various Joints.

28. Meats.—In different parts of the kingdom the method of cutting up carcases varies. That which we describe below is the most general, and is known as the English method.

i. Beef.-Fore Quarter.-Fore rib (five ribs); middle rib (four ribs); chuck (three ribs). Shoulder piece (top of fore leg); brisket (lower or belly part of the ribs); clod (fore shoulder blade); neck; shin (below the shoulder); cheek. Hind Quarter. -Sirloin; rump; aitch-bone-these are the three divisions of the upper part of the quarter; buttock and mouse-buttock, which thigh; veiny piece, divide the joining the buttock ; thick flank and thin flank The sirloin (belly pieces) and leg. and rump of both sides form a baron. Beef is in season all the year; best in winter.

ii. Mutton.—Shoulder; breast (the belly); over which are the loin (chump, or tail end); loin (best end); neck (best end); neck (scrag end); leg; haunch, or leg and chump end of loin; and head. A chine is two necks; a saddle, two loins. Mutton is best in winter, spring, and autumn.

iii. Lamb is cut into fore quarter and hind quarter; saddle; loin; neck; breast; leg; and shoulder. Grass lamb is in season from Easter to Michaelmas; house lamb from Christmas to Lady-day.

iv. Pork is cut into leg, hand or shoulder; hind loin; fore loin; bellypart; spare-rib, or neck; and head. Pork is in season nearly all the year round, but is better relished in winter than in summer.

v. Veal is cut into neck (scrag end); neck (best end); loin (best end); loin (chump, or tail end); fillet (upper part of hind leg); hind knuckle, which joins the fillet; knuckle of fore leg; blade (bone of shoulder); breast (best end); and breast (brisket end). Veal is always in season, but dear in winter and spring.

vi. Venison is cut into haunch; neck; shoulder; and breast. Doe venison is best in January, October, November, and December, and buck venison in June, July, August, and September.

vii. Scottish Mode of Division .-According to the English method the carcase of beef is disposed of more economically than upon the Scotch plan. The English plan affords better steaks, and better joints for roasting; but the Scotch plan gives a greater variety of pieces for boiling. The names of pieces in the Scotch plan, not found in the English, are the hough, or hind leg; the nineholes, or English buttock; the large and small runner, taken from the rib and chuck pieces of the English plan; the shoulder-lyer, the English shoulder, but cut differently; the spare-rib or fore-sye, the sticking piece, &c. The Seotch also cut mutton differently.

viii. Ox-tail is much esteemed for purposes of soup; so also is the Cheek. The Tongue is highly esteemed. The

Heart, stuffed with veal stuffing, roasted, and served hot, with red currant jelly as an accompaniment, is a palatable dish. When prepared in this manner it is sometimes called *Smithfield Hare*, on account of its flavour being something like that of roast hare.

ix. Calves' Heads are very useful for various dishes; so also are their Knuckles, Feet, Heart, &c.

29. Relative Economy of the Joints.

i. The Bound is, in large families, one of the most profitable parts owing to its comparative freedom from bone: it is usually boiled, and is generally sold at the same price as the sirloin and ribs. It is sometimes divided downwards, close to the bone; one side being known as the *top side*, and the other as the *silver side*. Either of these parts is as good roasted as boiled.

ii. The Brisket is always less in price than the roasting parts. It is not so economical a part as the round, having more bone with it, and more fat. Where there are children, very fat joints are not desirable, being often disagreeable to them, and sometimes prejudicial, especially if they have a dislike to fat. This joint also requires more cooking than many others; that is to say, it requires a double allowance of time to be given for simmering it; it will, when served, be hard and scarcely digestible if no more time be allowed to simmer it than that which is sufficient for other joints and meats. Joints cooked in a boiler or saucepan should always be simmered, that is to say, boiled as slowly as possible. Meat boiled fast, or "at a gallop," as the phrase goes, is always tough and tasteless. The brisket is excellent when stewed; and when cooked fresh (i.e., unsalted) an excellent stock for soup may be extracted from it, and yet the meat will serve as well for dinner.

iii. The Edge-bone, or Aitch-bone, is not considered to be a very economical joint, the bone being large in proportion to the meat; but the greater part of it, at least, is as good as that of any prime part. On account of the quantity of bone in it, it is sold at a cheaper rate than the best joints. It may be roasted or boiled.

iv. The Rump is the part of which the butcher makes great profit, by selling it in the form of steaks, but the whole of it may be purchased as a joint, and at the price of other prime parts. It may be turned to good account in producing many excellent dishes. If salted, it is simply boiled; if used unsalted, it is generally stewed.

salted, it is generally stewed. v. The Veiny Piece is sold at a moderate price per pound; but, if hung for a day or two, it is very good and very profitable. Where there are a number of servants and children to have an early dinner, this part of beef will be found desirable.

vi. The Leg and Shin afford excellent stock for soup; and, if not reduced too much, the meat taken from the bones may be served as a stew with vegetables; or it may be seasened, pounded with butter, and potted; or, chopped very fine, and seasoned with herbs, and bound together by egg and bread crumbs, it may be fried in balls, or in the form of large eggs, and served with a gravy made with a few spoonfuls of the soup.

vii. Ox Cheek makes excellent soup. The meat, when taken from the bones, may be served as a stew.

viii. The Sirloin and the Ribs are the roasting parts of beef, and these bear in all places the highest price. The more profitable of these two joints at a family table is the ribs. The bones, if removed from the beef before it is roasted, are useful in making stock for soup. When boned, the meat of the ribs is often rolled up in the shape of a small round or fillet, tied with string, and roasted; and this is the best way of using it, as it enables the carver to distribute equally the upper part of the meat with the fatter parts, at the lower end of the bones.

30. Food in Season.

There is an old maxim, "A place for everything, and everything in its place." To which may be added another, "A season for everything, and everything in season."

31. In Season in January.

[Fish, Poultry, &c., whose names are distinguished by *Italies* in each month's "Food in Season," are to be had in the highest perfection during the month.]

i. Fish.—Barbel, brill, carp, cod, crabs, cray-fish, dabs, dace, eels, flounders, haddocks, herrings, lampreys, ling, lobsters, mussels, oysters, perch, pike, plaice, prawns, salmon-trout, shrimps, skate, smelts, soles, sprats, sturgeon, tench, thornback, turbot, whitind.

ii. Meat.-Beef, house-lamb, mutton, pork, veal, and doe venison.

iii. Poultry and Game.—Capons, chickens, ducks, wild-ducks, fowls, geese, grouse, hares, larks, moor-game, partridges, pheasants, pigeons (tame), pullets, rabbits, snipes, turkeys (hen), widgeons, woodcocks.

iv. Vegetables.—Beet, broccoli(white and purple), Brussels sprouts, cabbage, cardoons, carrots, celery, chervil, colewort, cresses, endive, garlic, herbs (dry), Jerusalem artichokes, kale (Scotch), leeks, lettuces, mint (dry), mustard, onions, parsley, parsnips, potatoces, rape, rosemary, sage, salsify, Savoy cabbages, scorzonera, shalots, skirrets, sorrel, spinach (winter), tarragon, thyme, turnips.

v. Forced Vegetables.—Asparagus, cucumbers, mushrooms, sea-kale.

vi. Fruit.—Almonds. Apples: Golden pippin, golden russet, Kentish pippin, nonpareil, winter pearmain. Pears: Bergamot d'Hollande, Bon Chrétien, Chaumontel, Colmar, winter beurré. Grapes: English and foreign. Chestnuts, medlars, oranges, walnuts, filbert nuts.

32. In Season in February.

i. Fish.—Barbel, brill, carp, cockles, cod, crabs, cray-fish, dabs, dace, eels, Digitized by Microsoft B flounders, haddocks, herrings, lampreys, ling, lobsters, mussels, oysters, perch, pike, plaice, prawns, salmon, shrimps, skate, smelts, soles, sturgeon, tench, thornback, turbot, whiting.

ii. Meat:-Beef, house-lamb, mutton, pork, veal.

iii. Poultry and Game. — Capons, chickens, ducklings, geese, hares, partridges, pheasants, pigcons (tame and wild), rabbits (tame), snipes, turkeys, turkey poults, wild-ducks, woodcocks.

iv. Vegetables. — Beet, broccoli (whiteand purple), Brussels sprouts, cabbage, cardoons, carrots, celery, chervil, colewort, cresses, endive, garlic, herbs (dry), Jerusalem artichokes, leeks, lettuces, mint (dry), mushrooms, onions, parsnips, parsley, potatoes, radish, rape, rosemary, sage, salsify, Savoys, scorzonera, shalots, skirrets, sorrel, spinach, sprouts, tarragon, thyme, turnips, winter savoury.

v. Forced Vegetables.—Asparagus, cucumbers, mushrooms, sca-kale, &c.

vi. Fruit.—Apples: Golden pippin, golden russet, Holland pippin, Kentish pippin, nonpareil, Wheeler's russet, winter pearmain. Chestnuts, oranges. Pears: Bergamot, winter Bon Chrétien, winter Russelet.

33. In Season in March.

i. Fish.—Brill, carp, cockles, cod, conger-eels, crabs, dabs, dory, eels, flounders, ling, lobsters, mackerel, mullets, mussels, oysters, perch, pike, plaice, prawns, salmon, salmon-trout, shrimps, skate, smelts, soles, sturgeon, turbot, tench, and whiting.

ii. Meat.-Beef, house-lamb, mutton, pork, veal.

iif. Poultry and Game.—Capons, chickens, ducklings, fowls, geese, grouse, leverets, pigeons, rabbits, snipes, turkeys, woodcocks.

snipes, turkeys, woodcocks. iv. Vezetables.—Artichokes(Jerusalem), beet, broccoli (white and purple), Brussels sprouts, cabbage, cardoons, carrots, celery, chervil, colewort, cresses, endive, garlic, herbs (dry), kale (sea and Seotch), lettuces, mint, mushrooms, mustard, onions, parsley, parsnips, potatoes, rape, rosemary, sage; Savoys, shalots, sorrel, spinach, tarragon, thyme, turnips, turnip-tops.

v. Forced Vegetables.—Asparagus, French beans, cucumbers, and rhubarb.

vi. Fruit.—Apples: Golden russet, Holland pippin, Kentish pippin, nonpareil, Norfolk beefing, Wheeler's russet. Chestnuts, oranges. Pears: Bergamot, Chaumontel, winter Bon Chretien. Forced: Strawberries.

34. In Season in April.

i. Fish.—Brill, carp, chub, cockles, cod, conger-eels, crabs, dabs, dory, eels, flounders, halibut, herrings, ling, lobsters, mackerel, mullets, mussels, oysters, perch, pike, prawns, plaice, salmon, shrimps, skate, smelts, soles, sturgeon, tench, trout, turbot, whiting.

ii. Meat.—Beef, grass-lamb, houselamb, mutton, pork, veal.

iii. Poultry and Game.—Chickens, ducklings, fowls, geese, leverets, pigeons, pullets, rabbits, turkey poults, wood-pigeons.

iv. Vogetables.—Asparagus, broccoli, chervil, colewort, cucumbers, endive, fennel, herbs of all sorts, lettuce, onions, parsley, parsnips, peas, radishes, sea-kale, sorrel, spinach, small salad, tarragon, turnip-radishes, turnip-tops, and rhubarb.

v. Fruit.—Apples: Golden russet, nonpareil, Wheeler's russet. Nuts, oranges. Pears: Bergamot, Bon Chrétien, Carmelite. Forced: Apricots, cherrics, strawberries.

35. In Season in May.

i. Fish.—Brill, carp, chub, cod, conger-cels, crab, cray-fish, dabs, dace, dory, cels, flounders, gurnets, haddock, halibut, herring, ling, *lobsters*, mackerel, mullet, perch, pike, plaice, prauma, ealmon, shrimps, skate, smelts, soles, sturgeon, tench, trout, turbot, whiting,

ii. Meat.—Becf, grass-lamb, houselamb, mutton, pork, veal.

iii. Poultry and Game.—Chickens, ducklings, fowls, geese, leverets, pigeons, pullets, rabbits, wood-pigeons. iv. Vegetables.—Angelica, artichokes, asparagus, balm, kidney-beans, cabbage, carrots, cauliflowers, chervil, cucumbers, fennel, herbs of all sorts, lettuce, mint, onions, parsley, peas, new potatoes, radishes, rhubarb, salad of all sorts, sea-kale, sorrel, spinach, turnips.

v. Fruit.—Apples: Golden russet, winter russet. May-duke cherries; currants; gooseberries; melons. Pears: L'amozette, winter-green. Forced: Apricots, peaches, strawberries.

36. In Season in June.

i. Fish.—Carp, cod, conger-eels, erabs, eray-fish, dabs, dace, dory, eels, flounders, gurnets, haddocks, herrings, ling, lobsters, mackerel, mullet, perch, pike, plaice, prawns, salmon, salmontrowt, skate, smelts, soles, sturgeon, tench, trout, turbot, whitebait, whiting.

ii. Meat.—Beef, grass-lamb, houselamb, mutton, pork, veal, buck venison.

iii. Poultry and Game.—Chickens, ducklings, fowls, geese, leverets, pigeons, plovers, pullets, rabbits, turkey poults, wheat-ears, woodpigeons.

iv. Vegetables. — Angelica, artichokes, asparagus, beans (French, kidney, and Windsor), white beet, cabbage, carrots, cauliflowers, chervil, cucumbers, endive, herbs of all sorts, leeks, lettuce, onions, peas, potatoes, radishes, salad of all sorts, spinach, turnips, vegetable marrow.

v. For Drying.—Burnet, mint, tarragon, lemon thyme.

vi. Fruit.— Apples : Quarrenden, stone pippin, golden russet. Apricots. Cherries : May-duke, bigaroon, whiteheart. Currants; gooseberries; melons. Pears : Winter-green. Strawberries. Forced : Grapes, nectarines, peaches, pines.

37. In Season in July.

i. Fish.—Barbel, brill, carp, cod, conger-eels, crabs, cray-fish, dabs, dace, dory, eels, flounders, gurnets, haddocks, herrings, ling, lobsters, mac erel, mullet, perch, pike, plaice, prawns, salmon, skate, soles, tench, thornback, trout.

ii. Meat. — Beef, grass-lamb, mutton, veal, buck venison.

iii. Poultry and Game.—Chickens, ducks, fowls, green geese, leverets, pigeons, plovers, rabbits, turkey poults, wheat-ears, wild pigeons, wild rabbits.

iv. Vegetables.—Artichokes, asparagus, balm, beans (French, kidney, scarlet, and Windsor), carrots, cauliflowers, celery, chervil, cucumbers, endive, herbs of all sorts, lettuces, mushrooms, peas, potatoes, radishes, salads of all sorts, salsify, scorzonera, sorrel, spinach, turnips.

v. For Drying.—Knotted marjoram, mushrooms, winter savoury.

vi. For Pickling.—French beans, red cabbage, cauliflowers, garlic, gherkins, nasturtiums, onions.

vii. Fruit.—Apples: Codlin, jennetting, Margaret, summer pearmain, summer pippin, quarrenden. Apricots, cherries (black-heart), currants, plums, greengages, gooseberrics, melons, nectarines, peaches. Pears: Catherine, green-chisel, jargonelle. Pineapples, raspberries, strawberries.

38. In Season in August.

i. Fish.—Barbel, brill, carp, cod, conger-eels, crabs, cray-fish, dabs, dace, eels, flounders, gurnets, haddocks, herrings, lobsters. mackerel, mullet, oysters, perch, pike, plaice, prawns, salmon, skate, soles, tench, thornback, turbot, whiting.

ii. Meat.—Beef,grass-lamb,mutton, veal, buck venison.

iii. Poultry and Game.—Chickens, ducks, fowls, green gcese, grouse (from 12th), leverets, pigeons, plovers, rabbits, turkeys, turkey poults, wheatears, wild ducks, wild pigeons, wild rabbits.

iv. Vegetables.—Artichokes, beans (French, kidney, scarlet, and Windsor), white beet, carrots, cauliflowers, celery, cucumbers, endive, pot-herbs, of all sorts, leeks, lettuces, mushrooms,

onions, peas, potatoes, radishes, salad of all sorts, salsify, scorzonera, shalots, spinach, turnips.

v. For Drying.—Basil, sage, thyme. vi. For Pickling. — Red cabbage,

capsicums, chilies, tomatoes, walnuts.

vii. Frnit.—Apples: Codlin, summer pearmain, summer pippin. Cherries, currants, figs, filberts, gooseberries, grapes, melons, mulberries, nectarines, peaches. Pears: Jargonelle, summer, Bon Chrétien, Windsor. Pluns, greengages, raspberries, Alpine strawberries.

39. In Season in September.

i. Fish.—Barbel, brill, carp, cockles, ood, conger-eels, crab, dace, eels, flounders, gurnets, haddocks, hake, herrings, lobsters, mullet, mussels, oysters, perch, pike, plaice, prawns, shrimps, soles, tench, thornback, turbot, whiting.

ii. Meat.—Beef, mutton, pork, veal, buck venison.

iii. Poultry and Game.—Chickens, ducks, fowls, green geese, grouse, hares, larks, leverets, partridges, pigeons, plovers, rabbits, teal, turkeys, turkey poults, wheat-ears, wild ducks, wild pigeons, wild rabbits.

iv. Vegetables.—Artichokes, Jerusalem artichokes, beans (French and scarlet), cabbages, carrots, cauliflowers, celery, cucumbers, endive, herbs of all sorts, leeks, lettuces, mushrooms, onions, parsnips, peas, potatoes, radishes, salad of all sorts, shalots, turnips.

v. Fruit. — Apples: Golden nob, pearmain, golden rennet. Cherries (Morella), damsons, figs, filborts. Grapes: Muscadine, Frontignae, red and black Hamburgh, Malmsey. Hazel nuts, walnuts, medlars, peaches. Pears: Bergamot, brown beurré. Pineapples, plums, quinces, strawberries, walnuts.

40. In Season in October.

i. Fish.—Barbel, brill, turbot, carp, cockles, cod, conger-cels, crabs, dace, dory, cels, gudgcon, haddocks, hake, halibut, herrings, lobsters, mussels, oysters, perch, pike, prawns, salmontrout, shrimps, smelts, soles, tench, thornback, whiting.

ii. Meat.—Beef, mutton, pork, veal, doe venison.

iii. Poultry and Game.—Chickens, dotterel, ducks, fowls, green geese, grouse, hares, larks, moor-game, partridges, *pheasants*, pigeons, rabbits, snipos, teal, turkey, wheat-ears, widgeon, wild ducks, wild pigeons, wild rabbits, woodeocks.

iv. Vegetables.—Artichokes, Jerusalemartichokes, broccoli, cabbages, cauliflowers, celery, coleworts, endive, herbs of all sorts, leeks, onions, parsnips, peas, potatocs, radishes, salad, Savoys, scorzonera, skirrets, shalots, spinach (winter), tomatoes, truffles, turnips.

v. Fruit.—Apples: Pearmain, golden pippin, golden rennet, royal russet. Black and white bullace, damsons, late figs, almonds, filberts, hazel nuts, walnuts, filberts. Grapes, medlars. Peaches: Old Newington, October. Pears: Bergamot, beurré, Chaumontel, Bon Chrétien, swan's-egg. Quinces, services, walnuts.

41. In Season in November.

i. Fish.—Barbel, brill, turbot, carp, cockles, cod, crabs, daee, dory, cels, gudgeons, gurnets, haddocks, hake, halibut, herrings, ling, lobsters, mussels, oysters, perch, pike, plaice, prawns, salmon, shrimps, skate, smelts, soles, sprats, tench, thornback, turbot, whiting.

ii. Meat.—Beef, house-lamb, mutton, pork, veal, doe venison.

iii. Poultry and Game.—Chickens, dotterel, ducks, fowls, geese, grouse, hares, larks, partridges, pheasants, pigeons, rabbits, snipes, teal, turkey, wheat-ears, widgeon, wild ducks, woodcocks.

iv. Vegetables. — Jerusalem artichokes, beet root, borecole, broecoli, cabbages, cardoons, carrots, eelery, chervil, coleworts, endive, herbs of all sorts, leeks, lettuces, onions, parsnips, potatoes, salad, Savoye, scorzonera, skirrets, shalots, spinach, tomatoes, turnips.

v. Fruit.-Almonds. Apples: Holland pippin, golden pippin, Kentish pippin, nonpareil, winter pearmain, Wheeler's russets. Bullace, chestnuts, hazel nuts, walnuts, filberts, grapes, medlars. Pears: Bergamot, Chaumontel, Bon Chrétien.

42. In Season in December.

i. Fish.-Barbel, brill, turbot, carp, cockles, cod, crabs, dab, dory, eels, gudgeon, gurnets, haddocks, hake, halibut, herrings, ling, lobsters, mackerel, mussels, oysters, perch, pike, plaice, ruffe, salmon, shrimps, skate, smelts, soles, sprats, sturgeon, tench, whitings.

ii. Meat .- Beef, house-lamb, mutton, pork, veal, doe venison.

iii. Poultry and Game.-Capons, chickens, ducks, fowls, geese, grouse, guinea-fowl, hares, larks, partridges, pea-fowl, pheasants, pigeons, rabbits, snipes, teal, turkeys, wheat-ears, widgeon, wild ducks, woodcocks.

iv. Vegetables. - Jerusalem artichokes, beet root, borecole, white and purple broccoli, cabbages, cardoons, carrots, celery, endive, herbs of all sorts, leeks, lettuces, onions, parsnips, potatoes, salad, Savoys, scorzonera, skirrets, shalots, spinach, truffles, turnips, forced asparagus.

v. Fruit .- Almonds. Apples: Golden pippin, nonpareil, winter pearmain, golden russet. Chestnuts, hazel nuts, walnuts, filberts, Almeria grapes, medlars, oranges. Pears: Bergamot, beurré d'hiver.

43. Drying Herbs.-Freshherbs are preferable to dried ones, but as they cannot always be obtained, it is most important to dry herbs at the proper seasons :- Basil is in a fit state for drying about the middle of August, Burnet in June, July, and August, Chervil in May, June, and July. Elder Flowers in May, June, and July. Fennel in May, June, and July. Knotted Marjoram during July. Lemon Thyme end of July and through August. Mint, end of June and July. Orange Flowers, May, June, and July. Parsley, May, June, and July. Sage, August and September. Summer Savoury, end of July and August. Tarragon, June, July, and August. Thyme, end of July, and August. Thyme, end of July and August. Winter Savoury, end of July and August.

These herbs always at hand will be a great aid to the cook. Herbs should be gathered on a dry day; they should be immediately well cleansed, and dried by the heat of a stove or Dutch oven. The leaves should then be picked off, pounded and sifted, put into stoppered bottles labelled, and put away for use. Those who are unable or may not care to take the trouble to dry herbs, can obtain them prepared for use in bottles at the g.pen-grocer's.

44. Dr. Kitchiner's Rules for Marketing .- The best rule for marketing is to pay ready money for everything, and to deal with the most respectable tradesmen in your neighbourhood. If you leave it to their integrity to supply you with a good article at the fair market price, you will be supplied with better provisions, and at as reasonable a rate as those bargain-hunters who trot "around, around, around about" a market till they are trapped to buy some unchewable old poultry, tough tup-mutton, stringy cow-beef, or stale fish, at a very little less than the price of prime and proper food. With savings like these they toddle home in triumph, cackling all the way, like a goose that has got ankle-deep into good luck. All the skill of the most accomplished cook will avail nothing unless she is furnished with prime provisions. The best way to procure these is to deal with shops of established character: you may appear to pay, perhaps, ten per cent. more than you would were you to deal with those who pretend to sell cheap, but you would be much more than in that proportion better served. Every trade has its tricks and deceptions; those who follow them can deceive you if they please, and they are too apt to do so if you provoke the exercise of their over-reaching talent. Challenge them to a game at "Catch who can," by Dialitized by Microsoft ®

18 DO GOOD TO YOUR ENEMY, THAT HE MAY BECOME YOUR FRIEND.

entirely relying on your own judgment, and you will soon find nothing but very long experience can make you equal to the combat of marketing to the utmost advantage. If you think a tradesman has imposed upon you, never use a second word, if the first will not do, nor drop the least hint of an imposition; the only method to induce him to make an abatement is the hope of future favours; pay the demand, and deal with the gentleman no more ; but do not let him see that you are displeased, or as soon as you are out of sight your reputation will suffer as much as your pocket has. Before you go to market, look over your larder, and consider well what things are wanting-ospecially on a Saturday. No well-regulated family can suffer a disorderly caterer to be jumping in and out to make purchases on a Sunday morning. You will be enabled to manage much better if you will make out a bill of fare for the week on the Saturday before; for example, for a family of half a dozen-

Sunday—Roast beef and pudding. Monday—Fowl, what was left of pudding fried, or warmed in the Dutch oven. Tuesday—Calf's head, apple ple. Wednesday—Leg of mutton. Thursday—Ditto brolled or hashed, and pancakes.

Friday-Fish, pudding.

Saturday-Fish, or eggs and bacon.

It is an excellent plan to have certain things on certain days. When your butcher or poulterer knows what you will want, he has a better chance of doing his best for you; and never think of ordering beef for roasting except for Sunday. When you order meat, poultry, or fish, tell the tradesman when you intend to dress it : he will then have it in his power to serve you with provision that will do him credit, which the finest meat, &c., in the world will never do, unless it has been kept a proper time to be ripe and tender.—Kitchiner's Cook's Oracle. 56th Thousand. 5s. Houlston and Sons. 45. The Family Circle—Under this title a group of acquaintances in London once instituted and carried out a series of friendly parties. The following form of invitation, and the rules of the "Family Circle," will be found interesting, probably useful :—

Will you do me the favour of meeting here, as a guest, on —— next, at seven precisely, a few friends who have kindly joined in an attempt to commence occasional pleasant and social parties, of which the spirit and intent will be better understood by the perusal of the few annexed remarks and rules from

Yours sincerely,

"They manage it better in France," is a remark to be often applied with reference to social life in England, and the writer fancies that the prevalence here of a few bad customs, easily changed, causes the disadvantageous difference between ourselves and our more courteous and agreeable neighbours.

i. Worldly appearance; the phantom leading many to suppose that wealth is the standard of worth—in the minds of friends, a notion equally degrading to both parties.

ii. Overdress; causing unnecessary expense and waste of time.

iii. Expensive entertainments, as regards refreshments.

iv. Late hours.

The following brief rules are suggested, in a hope to show the way to a more constant, easy, and friendly intercourse amongst friends, the writer feeling convinced that society is equally beneficial and requisite—in fact, that mankind in seclusion, like the sword in the scabbard, often loses polish, and gradually rusts.

RULE I. That meetings be held in rotation at each member's house, for the enjoyment of conversation; music, grave and gay; dancing, gay only; and card-playing at limited stakes.

RULE II. That such meetings commence at seven and end about or after twelve, and that members and guests be requested to remember that punctuality has been called the politeness of kings.

RULE III. That as gentlemen are allowed for the whole season to appear, like the raven, in one suit, ladies are to have the like privilege; and that no lady be allowed to quiz ornotice the habits of another lady; and that demi-toilette in dress be considered the better taste in the family circle; not that the writer wishes to raise or lower the proper standard of ladies' dress, which ought to be neither too high nor too low, but at a happy medium.

RULE IV. That any lady infringing the last rule be liable to reproof by the oldest lady present at the meeting, if the oldest lady, like the oldest inhabitant, can be discovered.

RULE v. That every member or guest, be requested to bring with them their own vocal, instrumental, or dance music, and take it away with them, if possible, to avold loss and confusion.

RULE VI. That no member or guest, able to sing, play, or dance, refuse, unless excused by medical certificate; and that no cold or sore throat be allowed to last more than a week.

RULE VII. That as every member or guest known to be able to sing, play, or dance, is bound to do so if requested, the performer (especially if timid) is to be kindly criticized and encouraged; it being a fact well known, that the greatest masters of an art are always the most lenient critics, from their deep knowledge of the feeling, intelligence, and perseverance required to at all approach perfection.

RULE VIII. That gentlemen present do pay every attention to ladles, especially visitors; but such attention is to be general, and not particular-for lastance, no gentleman is to dance more than three times with one lady during the evening, except in the case of lovers, privileged to do odd things during their temporary lunacy, and also married couples, who are expected to dance together at least once during the evening, and oftener if they please.

RULE IX. That to avoid unnecessary expense, the refreshments be limited to cold meat, sandwiches, bread, cheese, butter, vegetables, fruits, tea, coffee, negus, punch, malt liquors, &c., &c.

RULE x. That all personal or face-toface laudatory speeches (commonly called toasts, or, as may be, roasts) be for the future forbidden, without permission or inquiry, for reasons following :- That as the family circle includes bachelors and spinsters, and he, she, or they may be secretly engaged, it will be therefore cruel to excite hopes that may be disappointed; and that as some well-informed Benedick of long experience may after supper advise the bachelor to find the way to woman's heart-vice versa, some deep-feeling wife or widow, by " pity moven," may, perhaps, after supper advise the spinster the other way, which, in public, is an impropriety manifestly to be avoided.

RULE XI. (suggested by a lady). That any lady, after supper, may (if she please) ask any gentleman apparently diffident, or requiring encouragement, to dance with her, and that no gentleman can of course refuse so kind a request.

RULE XII. That no gentleman be expected to escort any lady home on foot beyond a distance of three miles, unless the gentleman be positive and the lady agreeable.

BULE THE LAST. That is the foregoing remarks and rules are intended, in perfect good faith and spirit, to be considered general and not personal, no umbrage is to be taken, and the reader is to bear in mind the common and homely saying,--

- "Always at trifles scorn to take offence,
 - It shows great pride and very little sense."

P.S.—To save trouble to both parties, this Invitation be deemed accepted, without the necessity to reply, unless refused within twenty-four hours.

46. Evening Pastimes.

Among the innocent recreations of the fireside, there are few more commendable and practicable than those afforded by what are severally termed Anagrams, Arithmorems, Single and Double Acrostics, Buried Cities, &c., Charades, Conundrums, Cryptographs, Enigmas, Logogriphs, Puzzles, Rebuses, Riddles, Transpositions, &c. Of these there are such a variety, that they are suited to every capacity; and they present this additional attraction, that ingenuity may be exercised in the *invention* of them, as well as in their solution. Many persons who have become noted for their literary compositions may date the origin of their success to the time when they attempted the composition of a trifling enigma or charade.

47. Acrostics.—The acrostic is a short poem in which the first letters of each line, read collectively, form a name, word, or sentence. The word comes from the Greek akros, extreme, and stichos, order or line. The acrostic was formerly in vogue for valentine and love verses. When employed as a riddle it is called a *Rebus*, which see.

48. Acrostics (Double).—This very fashionable riddle is a double Rebus, the initial and final letters of a word or words selected making two names or two words. The usual plan is to first suggest the foundation words, and then to describe the separate words, whose initials and finals furnish the answer to the question. Thus:—

A Party to charm the young and erratic— But likely to frighten the old and rheumatic.

- 1 The carriage in which the fair visitants came:
- 2 A very old tribe with a very old name;
- 3 A brave Prince of Wales free from scandal or shame.

The answer is Picnic.

1	P	Phaeton	N
---	---	---------	---

3 C Caradoc C

Sometimes the Double Acrostic is in prose, as in this brief example: A Briton supports his wig, his grandmother, his comfort, and his countrywomen. The answer is, Beef—Beer: Bob, Eve, Ease, Fair.

49. Acrostics (Triple) are formed on the same plan, three names being indicated by the initial, central, and final letters of the selected words.

50. Anagrams are formed by the transposition of the letters of words or sentences, or names of persons, so as to

produce a word, sentence, or verse, of pertinent or of widely different meaning. They are very difficult to discover, but are exceedingly striking when good. The following are some of the most remarkable :----

Words	Transpositions
Astronomers	No more stars.
Catalogues	Got as a cluc.
Elegant	Neat leg.
Impatient	Tim in a pet.
Immediately	I met my Della.
Masquerade	Queen as mad.
Matrimony	Into my arm.
Melodrama	Made moral.
Midshipman	Mind his map.
Old England	Golden land.
Parishioners	I hire parsons.
Parliament	Partial men.
Penitentiary	Nay I repent.
Presbyterians	Best in prayer.
Radical Reform	Rare mad frolic.
Revolution	To love ruin.
Sir Robert Peel	Terrible poser.
Sweetheart	There we sat.
Telegraphs	Great helps.

51. Arithmorems. — This class of riddle is of recent introduction. The Arithmorem is made by substituting figures in a part of the word indicated, for Roman numerals. The nature of the riddle—from the Greek arithmos, number, and the Latin remanere, back again—will be easily seen from the following example, which is a double Arithmorem :—

H 51 and a tub-a fine large fish.

A 100 and gore—a sprightly movement in music.

R 5 and be-a part of speech.

U 551 and as and-a Spanish province.

To 201 and ran,-a stupefying drug.

R 102 and nt-an acld.

OU 250 and pap-a Mexican town.

The answer is Havanna-Tobacco: Halibut, Allegro, Verb, Andalusia, Narcotic, Nitric, Acapulco.

52. Charades are compositions, poetical or otherwise, founded upon words, each syllable of which constitutes a noun, the whole of each word constituting another noun of a somewhat

different meaning from those supplied by its separate syllables. Words which fully answer these conditions are the best for the purposes of charades; though many other words are em-ployed. In writing, the first syllable is termed "My first," the second syllable "My second," and the complete word "My whole." The following is an example of a Poetical Charade :-

- The breath of the morning is sweet; The earth is bespangled with flowers; And buds in a countless array
- Have ope'd at the touch of the showers.
- The birds, whose glad voices are ever A music delightful to hear,
- Seem to welcome the joy of the morning. As the hour of the bridal draws near.
- What is that which now steals on my first, Like a sound from the dreamland of love.
- And seems wand'ring the valleys among, That they may the nuptials approve?
- 'Tis a sound which my second explains, And it comes from a sacred abode,
- And it merrily trills as the villagers throng To greet the fair bride on her road.
- How meek is her dress, how befitting a bride

So beautiful, spotless, and pure!

When she weareth my second, oh, long may it be

Ere her heart shall a sorrow endure.

See the glittering gem that shines forth from her hair-

"Tis my whole, which a good father gave ; 'Twas worn by her mother with honour be-

fore-

But she sleeps in peace in her grave.

- "Twas her earnest request, as she bade them adieu.
 - That when her dear daughter the altar drew near.
- She should wear the same gem that her mother had worn

When she as a bride full of promise stood there.

The answer is Ear-ring. The bells ring, the sound steals upon the ear, and the bride wears an ear-ring. Charades may be sentimental or humorous, in poetry or prose; they may also be acted, in which manner they afford considerable amusement.

53. Charades(Acted).--A drawing room with folded doors is the best for the purpose. Various household appliances are employed to fit up something like a stage, and to supply the fitting scenes. Characters dressed in costumes madeup of handkerchiefs, coats, shawls, table-covers, &c., come on and perform an extempore play, founded upon the parts of a word, and its whole, as indicated already. For instance, the events explained in the poem given might be acted-glasses might be rung for bells-something might be said in the course of the dialogues about the sound of the bells being delightful to the ear; there might be a dance of the villagers, in which a ring might be formed; a wedding might be performed; and so on: but for acting charades there are many better words, because Ear-ring could with difficulty be represented without at once betraying the meaning. There is a little work entitled " Philosophy and Mirth united by Pen and Pencil," and another work, "Our Charades; and How we Played Them,"* by Jean Francis, which supply a large number of these Charades. But the following is the most extensive list of words ever published upon which Charades may be founded :-

54. Words which may be converted into Acting or Written Charades :--

Aid-less	Bag-dad	Bird-lime
Air-pump	Bail-able	Birth-right
Ale-house	Bale-ful	Black-guard
Ann-onnce	Band-age	Blame-less
Arch-angel	Band-box	Block-head
Arm-let	Bane-ful	Boat-man
Art less	Bar-bed	Boot-jack
Ass-ail	Bar-gain	Book-worm
Ba-boon	Bar-rack	Bound-less
Back-bite	Bar-row	Bow-ling
Back-slide	Bat-ten	Brace-let
Bag-gage	Beard-less	Brain-less
Bag-pipe	Bid-den	Break-fast

* "Philosophy and Mirth, united by Pen and Pencil," One Shilling. "Our Charades; and How we played Them," by Jean Francis, One Shilling. Both published by Houlston and Sons, Petermeter Source London F.C.

Paternoster Square, London, E.C.

A FOOL'S BOLT IS SOON SHOT.

.

Breath-less	Ear-wig	Guard-ship	Hump-back	Load-stone	Oat-cake
Brick-bat	False-hood	Gun-powder	Hurri-cane	Log-book	Oat-meal
Brick-dust	Fan-atic	Had-dock	Ill-nature	Leg-wood	Off-end
Bride-groom	Fare-well	Hail-stone	Ill-usage	Loop-hole	Oil-man
Bride-cake	Far-thing	Hail-storm	In-action	Lord-ship	O-men
Brim-stone	Fear-less	Half-penny	In-born	Love-sick	On-set
Broad-cloth	Fee-ling	Ham-let	In-crease	Low-land	O-pen
Broad-sido	Field-fare	Ham-mock	In-justice	Luck-less	O-pinion
Broad-sword	Fire-lock	Hand-cuff	Ink-ling	Luke-warm	Over-act
Brow-beat	Fire-man	Hang-man	In-land	Ma-caw	Over-awe
Bug-bear	Fire-pan	Hap-pen	In-mate	Mad-cap	Over-bear
Bull-dog	Fire-ship	Hard-ship	In-no-cent	Mad-house	Over-board
Bump-kin	Fire-work	Hard-ware	In-sane	Mad-man	Over-boil
Buoy-ant	Fir-kin	Harts-horn	Iu-spirit	Mag-pie	Over-burden
But-ton	Fish-hook	Head-land	In-tent	Main-mast	Over-cast
Cab-in	Flag-rant	Head-less	Inter-meddle	Main-sail	Over-charge
Can-did	Flip-pant	Head-long	Inter-sect	Main-spring	Over-cloud
Can-ton	Flood-gate	Head-stone	Inter-view	Mam-moth	Over-come
Care-ful	Fond-ling	Head-strong	In-valid	Man-age	Over-court
Car-pet	Foot-ball	Hear-say	In-vent	Man-date	Over-do
Car-rot	Foot-man	Heart-less	In-vest	Marks-man	Over-due
Cart-ridge	Foot-pad	Heart-sick	In-ward	Mar-row	Over-eye
Chair-man	Foot-step	Heart-string	Iro-ful	Mass-acre	Over-feed
Chamber-maid	Foot-stool	Hedge-hog	Iron-mould	Match-less	Over-flow
Cheer-ful	For-age	Heir-less	I-sing-lass	May-game	Over-grown
Cheer-less	For-bear	Heir-loom	Jac(k)o-bite	Meat-man	Over-head
Christ-mas	For-bid	Hell-hound	Joy-ful	Mis-chance	Over-hear
Church-yard	Found-ling	Hell-kite	Joy-less	Mis-chief	Over-heard
Clans-men	Fox-glove	Heuce-forth	Justice-ship	Mis-count	Over-joy
Clerk-ship	Free-hold	Hen-roost	Key-stone	Mis-deed	Over-lade
Cob-web	Free-stone	Herb-age	Kid-nap	Mis-judge	Over-lay
Cock-pit	Fret-work	Herds-man	King-craft	Mis-quote	Over-leap
Cod-ling	Fri-day	Her-self	King-fisher	Moon-light	Over-load
Coin-ago	Friend-ship	Hid-den	Kins-man	Menks-hood	Over-look
Con-fined	Frost-bite	High-land	Kit-ten	Moon-beam	Over-mast
Cou-firm	Fur-long	High-way	Knight-hood	Muf-fin	Over-match
Con-form	Gain-say	Hind-most	Know-ledge	Name-sake	Over-right
Con-tent	Gang-way	Hoar-frost	Lace-man	Nan-keen	Over-pass
Con-test	Glow-worm	Hob-goblin	Lady-bird	Nap-kin	Over-pay
Con-tract	Glut-ton	Hogs-head	Lady-ship	Neck-lace	Over-peer
Con-verse	God-father	Home-bred	Lamp-black	Neck-cloth	Over-plus
Cork-screw	God-mother	Honey-bag	Land-lady	Nest-ling	Over-poise
Count-less	God-daughter	Honey-comb	Land-lord	News-paper	Over-power
Court-ship	God-son	Honey-moou	Land-mark	Nick-name	Over-press
Crab-bed	God-like	Honey-suckle	Land-scope	Night-cap	Over-rack
Cross-bow	God-child	Hood-wink	Land-tax	Night-gown	Over-rate
Cur-tail	Gold-finch	Horse-back	Lap-dog	Night-mare	Over-reach
Cut-throat	Gold-smith	Horse-shoe	Lap-pet	Night-watch	Over-ripen
Dark-some	Goose-berry	Host-age	Laud-able	Nine-fold	Over-rule
Day-break	Grand-father	Hot-bed	Law-giver	Noon-tide	Over-roast
Death-watch	Grate-ful	Hot-house	Law-suit	North-star	Over-run
Dog-ma	Grave-stone	Hot-epur	Lay-man	North-ward	Over-see
Don-key	Green-finch	Hounds-ditch	Leap-frog	Not-able	Over-seer
Drink-ablo	Grey-hound	Hour-glass	Leap-year	Not-ice	Over-set
Drug-get	Grim-ace	House-hold	Lee-ward	No-where	Over-shade
Duck-ling	Grind-stone	House-maid	Life-guard	Nut-gall	Over-shadow
Ear-ring	Ground-plot	House-wife	Like-wise	Nut-meg	Over-shoe
Earth-quake	Ground-sell	Hum-drum	Live-long	Oak-apple	Over-shou
dere are June 10	state scal	zed by N	licrosof	our appro	

A LIAR SHOULD HAVE A GOOD MEMORY.

Slip-slop Som-mary Over-sigut Pa-pa Pound-age Seam-stress Slope-wise Summer-set Pa-pal Prim-rose Sea-nymph Over-size Prior-ship Sea-piece Slow-worm Sun-beam Over-sleep Par-able Over-spread Pa-rent Prop-a-gate Sea-port Snip-snap Sun-burnt Punch-bowl Sea-sick Snip-pet Sun-day Over-stock Pa-ring Snow-ball Over-strain Par-suip Quad-rant Sea-son Sun-dry Par-son **Ouench-less** Sea-ward Snow-drop Sun-flower Over-sway Second-hand Snuff-box Over-swell Par-took Quick-lime Sun-less Part-ridge Quick-sand Seed-cake Sod-den Over-take Sup-plant Over-throw Pass-able Quick-set Seed-ling Sol-ace Sup-pliant Pass-over Quick-silver Seed-pearl So-lo Over-took Sup-port Pas-time Rain-bow Seeds-man Sol-vent Over-value Sup-port-able Ram-part Patch-work Seed-time Some-body Over-work Sup-position Some-time Our-selves Pa-tent. Ran-sack Sex-tile Sup-press Path-way Rap-a-city Sex-ton Some-how Swans-down Out-act Ont-bid Pat-ten Rasp-berry Shame-less Some-what Sweep-stake Ont-brave Peace-shle Rattle-snake Sham-rock Some-where Sweet-bread Red-breast Shape-less Out-brazen Pea-cock Song-stress Sweet-briar Pear-led Red-den Sharp-set Son-net Sweet-heart Out-cast Rid-dance Out-cry Peer-age Sheep-cot Sonthern-wood Sweet-william Ring-leader Peer-less Sheep-shearing Span-king Sweet-willow Ont-do Pen-knife Ring-let Sheep-walk Spare-rib Swine-herd Out-grow Pen-man Ring-tail Sheet-anchor Spar-row Swords-man Out-law Pen-man-ship Ring-worm Shell-fish Out-line Speak-able Tar-get Out-live Penny-worth Rolling-pin Shift-less Speech-less Tar-tar Out-march Per-jury Rose-water Ship-board Spite-ful Taw-dry Sports-man Out-rage Pert-in-a-city Rot-ten Ship-wreck Tax-able Round-about Pick-lock Shirt-less Spot-less Out-ride Tea-cup Round-house Shoe-maker Out-run Pick-pocket Spring-halt Teem-ful Pie-bald Run-a-gate Shoe-string Sprace-beer Teem-less Out-sail Pike-staff Rush-light Shop-board Stair-case Tell-tale Out-sell Safe-guard Shop-keeper Star-board Out-shine Pill-age Ten-able Pin-cushion Sal-low Shop-man Out-side Star-gazer Ten-a-city Pine-apple Sand-stone Shore-less Star-less Ten-ant Out-sit Short-hand Out-sleep Pip-kin Sat-in Star-light Ten-dance Pitch-fork Sat-ire Short-lived Out-spread Star-like Ten-don Pit-men Sauce-box Short-sighted Out-stare Star-ling Ten-dril Shot-free Plain-tiff Out-stretch Sauce-pan States-man Ten-or Shoulder-belt Play-fellow Saw-dust Out-talk Stead-fast Thank-ful Shrove-tide Out-vie Play-house Saw-pit Steel-yard Thank-less Ont-ward Play-mate Scare-crow Side-board Steer-age Them-selves Out-weigh Play-wright Scarf-skin Side-long Thence-forth Step-dame Out-wit Plough-man Scar-let Side-saddle Step-daughter There-after Out-work Plough-share School-fellow Side-ways Step-father There-at Out-worn Pole-cat School-master Sight-less Step-mother There-by Ox-gall Pol-lute School-mistress Silk-weaver Steward-ship There-fore Ox-lip Scot-free Silk-worm There-from Pop-gun Stiff-neck Pack-age Pop-in-jay Screech-owl Silver-smith Still-born There-in Pack-cloth Port-able Scul-lion Sin-less Stock-jobber There-on Pad-dork Port-hole Sea-born Six-fold Stone-fruit There-to Pad-lock Sea-calf Post-age Skim-milk Store-fruit There-with Pain-ful Post-chaise Sea-coal Skip-jack Store-house Thick-set Pain-less Post-date Sea-faring Sky-lark Stow-age Thought-ful Pil-aco Post-house Sea-girt Sky-light Strata-gem Thought-less Pal-ate Post-man Sea-gull Slap-dash Straw-berry Thread-bare Pal-let. Post-office Sea-maid Sleeve-less Three-fold Stream-let Pan-cake Pot-ash Sea-man Slip-board Three-score Strip-ling Pan-tiles Pot-book Seam-less Slip-shod Summer-house Thresh-old

Digitized by Microsoft®

BEGIN WELL AND END BETTER.

Through-out	Up-shot	Well-boru
Thunder-struc		Well-bred
Thunder-bolt	Up-start	Wheel-wright
Till-age	Up-ward	Where-at
Tip-pet	Use-less	Where-by
Tip-staff	Wag-on	Whet-stone
Tire-some	Wag-tail	Whip-cord
Title-page	Wain-scot	Whip-hand
Toad-stool	W ist-coat	Whirl-pool
Toil-some	Waxe-Iu.	Whirl-wind
Tom-boy	Wal-nut	White-wash
Tooth-ache	Wan-ton	Whit-low
Top-knot	Ward-robe	Whit-sun-tide
Top-most	Ward-ship	Who-ever
Top-sail	Ward-mote	Whole-sale
Touch-stone	Ware-house	Whole-some
Touch-wood	War-fare	Wil-low
Towns-man		Wild-fire
Contraction of the local division of the loc	War-like	Wind-lass
Toy-shop Track-less	War-raut Wash-ball	Wind-mill
The second		Wind-pipe
Trap_door Tre-foil	Waste-ful	Win-now
	Watch-ful	Win-some
Trip-thong Tri-let	Watch-man	Wise-acre
	Watch-word	A REAL PROPERTY OF THE REAL PR
Trod-den	Water-course	Wolf-dog
Turn-pike	Water-fall	Wood-cock
Turn-spit	Water-fowl	Wood-land
Turn-stile	Water-man	Wood-land Wood-lark
Tutor-age	Water-mark	
Twelfth-tide	Water-mill	Wood-man
Twelfth-night	Water-work	Wood-note
Two-fold	Way-lay	Wood-nymph
Two-peuce	Way-ward	Work-house
Vain-glory	Weather-coc	
Van-guard	Weather-glas	
Vault-age	Weather-wis	
Up-hill	Web-bed	Wrath-ful
Up-hold	Web-foot	Wrath-less
Up-braid	Wed-lock	Wrist-band
Up-land	Week-day	Writ-ten
Up-right	Wel-come	Year-ling Youth-ful
Up-roar	Wel-faro	Youth-ful

55. Chronograms or Chronographs are riddles in which the letters of the Roman notation in a sentence or series of words are so arranged as to make up a date. The following is a good example :---

My Day Closed Is In Immortality.

The initials MDCIII. give 1603, the year of Queen Elizabeth's death. Sometimes the Chronogram is employed to express a date on coins or medals; but oftener it is simply used as a riddle :-A poet who in blindness wrote; another lived in Charles's reign; a third called the father of English verse; a Spanish dramatist; the seolding wife of Soerates; and the Princo of Latin poets,their initials give the year of the Great Plague-MDCLXV.-1665: Milton, Dryden, Chaucer, Lope-de-Vega, Xantippe, Virgil. The word comes from Chronos, time, and gramma, a letter.

56. Conundrums. - These are simple catches, in which the sense is playfully cheated, and are generally founded upon words eapable of double meaning. The following are examples :--

Where did Charles the First's executioner dine, and what did he take ?

He took a chop at the King's Head.

When is a plant to be dreaded more than a mad dog?

When it's madder.

What is majesty stripped of its externals? It is a jest. [The m and the y, externals, are taken away.]

Why is hot bread like a caterpillar ?

Because it's the grub that makes the butter fly.

Why did the accession of Victoria throw a greater damp over England than the death of King William ?

Because the King was missed (mist) while the Queen was reigning (raining).

Why should a gouty man make his will? To have his legatees (leg at ease).

Why are bankrupts more to be pitied than idiots?

Because bankrupts are broken, while idiots are only cracked.

Why is the treadmill like a true convert? Because it's turning is the result of conviction.

When may a nobleman's property be said to be all feathers?

When his estates are all entails (hen-tails).

57. Cryptography, or secret writing-from the Greek cryptos, a secret, and graphein, to write-has been largely employed in state despatches, commercial correspondence, love epistles, and The telegraphic codes emriddles. ployed in the transmission of news by electric wire, partakes somewhat of the cryptographic character, the writer em-

ploying certain words or figures, the key to which is in the possession of his correspondent. The single-word despatch sent by Napier to the Government of India, was a sort of cryptographic conundrum - Peccavi, I have sinned (Scinde); and in the agony column of the Times there commonly appear paragraphs which look puzzling enough until we discover the key-letter or figure. Various and singular have been the devices adopted-as, for instance, the writing in the perforations of a card especially prepared, so as only to allow the real words of the message to be separated from the mass of writing by means of a duplicate card with similar perforations; the old Greek mode of writing on the edges of a strip of paper wound round a stick in a certain direction, and the substitution of figures or signs for letters or words. Where one letter is always made to stand for another, the secret of a crvptograph is soon discovered, but when, as in the following example, the same letter does not invariably correspond to the letter for which it is a substitute, the difficulty of deciphering the cryptograph is manifestly increased :---

Ohs ya h sych, oayarsa rr loucys syms Osrlı srore rrhmu h smsmsmah emshyr snms.

The translation of this can be made only by the possessor of the key.

a bod e fghijklmnopqrs hushmoneybycharlesh tuvwxyz rossesq

"Hush Money, by Charles H. Ross, Esq."—twenty-six letters which, when applied to the cryptograph, will give a couplet from Parnell's "Hermit":—

"Far in a wild, unknown to public view, From youth to age a reverend hermit grew."

9a62× 19a1 3a3 12 1 1 * 76	t
9521272a1;‡	
428*; ± (3 + 3, * 7820 × , 1 *	t
6*4×3a19 a21	
With the key-	

abcdefghlj klmnopqrs 945127683+ — × |a*() † 1 tuvwxyz ,::.05÷

it is easy to write and not very hard to read the entire speech. The whole correspondent possesses the key to the secret. To confound an outside inquirer the key is often varied. A good plan is to take a line from any ordinary book and substitute the first twenty-six of its letters for those of the alphabet. In your next cryptogram you take the letters from another page or another book. It is not necessary to give an example. Enough will be seen from what we have written to instruct an intelligent inquirer.

58. Decapitations and Curtailments are riddles somewhat of the nature of the Logogriph, which sec. In the first, the omission of the successive initials produces new words, as— Prelate, Relate, Elate, Late, Ate. In the curtailment the last letter of the word is taken away with a similar result, as—Patent, Paten, Pate, Pat, Pa. Of like kind are the riddles known as variations, mutilations, reverses, and counterchanges. A good example of the last-named is this:—

" Charge, Chester, Charge: on, Stanley, on!

Were the last words of Marmion. Had I but been in Stanley's place, When Marmion urged him to the chase,

A tear might come on every face." The answer is onion—On, I, on.

st usual form of m the following ion of Hamlet's simple catches, like Conundrums, in which form they are asually called RIDDLES, such as—

"Though you set me on foot, I shall be on my head."

The answer is, *A nail in a shoc*. The celebrated Enigma on the letter H, by Miss Catherine Fanshawe, but usually attributed to Lord Byron, commencing:—

- "'Twas whispered in heaven, 'twas muttered in hell,
 - And echo caught faintly the sound as it fell;"

and given elsewhere in this volume (See par, 215, page 77), is an admirable specimen of what may be rendered in the form of an Enigma.

60. Hidden Words .--- A riddle in which names of towns, persons, rivers, &c., are hidden or arranged, without transposition, in the midst of sentences which convey no suggestion of their presence. In the following sentence, for instance, there are hidden six Christian names :---Here is hid a name the people of Pisa acknowledge : work at each word, for there are worse things than to give the last shilling for bottled wine.-The names are Ida, Isaac, Kate, Seth, Ethel, Edwin. Great varieties of riddles, known as Buried Cities, Hidden Towns, &c., are formed on this principle, the words being sometimes placed so as to read backwards, or from right to left. The example given will, however, sufficiently explain the mode of operation.

61. Lipogram—from *leipein*, to leave out, and gramma, a letter—is a riddle in which a name or sentence is written without its vowels, as Thprffthpddngsthtng, — The proof of the pudding is in the eating.

> Whnhnorslst ts—rlfid, Dths bt—sr rtrt fm nfmy.

"When honour's lost 'tis a relief to die,

Death's but a sure retreat from infamy." This riddle sometimes appears as a pro-

verb. "Fear's the white feather all cowards wear."

62. Logogriph.—This is a riddle

(logos, a word, and griphos, a riddle) in which a word is made to undergo several changes. These changes are brought about by the addition, subtraction, omission, or substitution of a letter or letters. The following, by the late Lord Macaulay, is an excellent example :---

"Cut off my head, how singular I act!

- Cut off my tall, and plural I appear. Cut off my head and tail-most curious fact,
 - Although my middle's left, there's nothing there !
- What is my head cut off?—a sounding sea!
 - What is my tail cut off P-a flowing river !
- Amid their mingling depths I fearless play

The answer is cod. Cut off its head and it is od (odd, singular); its tail, and it is Co., plural, for company; head and tail, and it is o, nothing. Its head is a sounding C (sea), its tail a flowing D (river Dee), and amid their depths the cod may fearless play, parent of softest sounds yet mute for ever.

63. Metagram, a riddle in which the change of the initial letter produces a series of words of different meanings; from meta, implying change, and gramma, a letter. Thus:---

I cover your head; change my head, and I set you to sleep; change it again and again, and with every change comes a new idea.—Cap, Nap, Gap, Sap, Hap, Map, Lap, Pap, Rap, Tap. This kind of riddle is also known as word-capping.

64. Palindrome, from the Greek palin-dromos, running back again. This is a word, sentence, or verse that reads the same both forwards and backwards as, madam, level, reviver; live on ne evil; love your treasure and treasura your love; you provoked Harry before Harry provoked you; servants respect masters when masters respect servants. Numerons examples of Palindrome or reciprocal word-twisting exist in Latin and French; but in English it is

Parent of softest sounds, though mute for ever !

difficult to get a sentence which will be exactly the same when read either way. The best example is the unpleasant one from Gascoigne, the sixteenth century poet, the old spelling of the word dwell readily aiding the line :---

"Lewd did I live & evil I did dwel."

65. Puzzles vary much. One of the simplest that we know is this:-

Taken away half of thirteen and let eight remain.

Write XIII on a slate, or on a piece of paper—rub out the lower half of the figures, and VIII will remain.

Upon the principle of the squarewords, riddlers form Diagonals, Diamonds, Pyramids, Crosses, Stars, &c. These specimens will show their peculiarities:--

66. Oblique Puzzle.—Malice, eight, a polemical meeting, a Scottish river, what I write with, a decided negative, the capital of Ireland. The initials downward name a celebrated musician.

67. Diagonal Puzzle.—A direction, a singer, a little bird, a lady's ring, a sharp shaver. Read from left to right and right to left, the centrals show two famous novelists.

The following are answers to these two puzzles, and afford good examples of their construction to any one who wishes to try his hand at their manufacture.

OBLIQUE, DIAGONAL

the second s	and a set of of a state-ball
REVENGE	LABEL
OCTAVE	TENOR
SYNOD	DIVER
SPEY	JEWEL
INK	RAZOR
NO	
I	

68. Diamond Puzzle.—The head of a mouse, what the mouse lives in, the county of calves, the city of porcelain, a German town, a Transatlantic stream, a royal county, a Yorkshire borough. Eve's temptation, our poor relation, myself. Centrals down and across, show a wide, wide, long river.

The construction of the Diamond Puzzle is exhibited in the following diagram, which is, at the same time, the answer to it. DIAMOND. M AIR ESSEX DRESDEN GOTTINGEN MISSISSIPPI BERKSHIRE HALIFAX APPLE APE I

69. Rebuses are a class of Enigma generally formed by the first, sometimes the first and last, letters of words, or of transpositions of letters, or additions to words. Dr. Johnson, however, represents Rebus to be a word represented by a picture. And putting the Doctor's definition and our own explanation together, the reader may glean a good conception of the nature of the Rebus of which the following is an example:--

The father of the Grecian Jove ; A little boy who's blind ;

The foremost land in all the world; The mother of mankind:

The initial letters will declare

A blessing to the tired.

Answer-Saturn; Love; England; Eve; Plutarch. The initials form sleep.

The excellent little work mentioned at page 21, entitled "Philosophy and Mirth united by Pen and Pencil," has this novelty, that many of the Enigmas are accompanied by enigmatical pictures, so that the eye is puzzled as well as the ear.

70. Square Words.—A comparatively modern sort of riddle, in which the letters of each word selected reads both across and down. With four letters the making of the riddle is easy, but with five or six the difficulty increases. We give an example of each.

i. Inside, a thought, a liquid gem, a timid creature.

ii. To run out, odour, to boil, to loosen, unseen essence.

iii. Compensations, a court favourite, to assist, to bite slightly, Spanish money, sarcasms.

i.			I	i.
PIT	н		188	UE
IDE	A		SCE	NT
TEA	R		SEI	ETH
HAR	E		UN	TIE
			ETI	IER
		iii.		
	AM	EN	DS	
	MI	NI	ON	
	EN	AB	LE	
	NI	BB	LE	100
	DO	LL	AR	
	SN	EE	RS	
1.7				

With seven or eight letters the riddle becomes exceedingly difficult, especially if the selected words are of like character and syllables.

71. Chess, Laws of.—The rules given below are those which are now universally accepted by English players.

i. The board is to be so placed as to leave a white square at the right hand of the player.

ii. Any mistake in placing the board or the men may be rectified before the fourth move is completed, but not after.

iii. The players draw lots for the first move, and take the move alternately.

[When odds are given, the player giving them moves first. White generally moves first; therefore, if black win the move, the board is turned. It is usual to play with the white and black men'alternately.]

iv. The piece touched must be moved. When the fingers of the player have once left the man, it cannot be again removed from the square it occupies.

[Except the move be illegal, when the opponent can insist on the piece being moved in the proper manner, or for the opposing King to be moved.]

v. In touching a piece simply to adjust it, the player must notify to his adversary that such is his intention.

[It is usual, in such a case, to say *J*'adoube (I adjust); but he may not touch a piece with the intention of moving it, and then, when he discover his mistake, say, *J*'adoube,

The phrase is simply intended to be used when a plece is displaced or overturned by accident.]

vi. If a player take one of his own men by mistake, or touch a wrong man, or one of his opponent's men, or make an illegal move, his adversary may compel him to take the man, make the right move, move his King, or replace the piece, and make a legal move.

vii. A pawn may be played either one or two squares at a time when first moved.

[In the latter case it is liable to be taken en passant, with a pawn that could have taken it had it been played only one square.]

viii. A player cannot castle under any of the following circumstances :----1. If he has moved either King or Rook. 2. If the King be in cheek. 3. If there be any piece between the King and the Rook. 4. If the King, in moving, pass over any square commanded by any one of his adversary's forces.

[You cannot castle to get out of check.]

ix. If a player give a check without erying "check," the adversary need not take notice of the check. But if two moves only are made before the discovery of the mistake, the pieces may be replaced, and the game properly played.

x. If a player say check without actually attacking the King, and his adversary move his King or take the piece, the latter may elect either to let the move stand or have the pieces replaced and another move made.

xi. If, at the end of a game, the players remain, one with a superior to an inferior force, or even if they have equal forces, the defending player may call upon his adversary to mate in fifty moves on each side, or draw the game.

[If one player persist in giving perpetual check, or repeating the same move, his opponent may count the moves for the draw; In which case touching a piece is reckoned a move.]

xii. Stalemate, or perpetual check, is a drawn game.

xiii. Directly a pawn reaches its eighth square it must be exchanged for a piece.

[It is usual to change the pawn for a Queen, but it may be replaced by a Rook, Bishop, or Knight, without reference to the pieces already on the board. In practice it would be changed for a Queen or a Knight, seeing that the Queen's moves include those of the Rook and Bishop. Thus you may have two or more Queens, three or more Rooks, Bishops, or Knights on the board at the end of the game.]

xiv. Should any dispute arise, the question must be submitted to a bystander, whose decision is to be considered final.

*** For information as to the best modes of play, the Openings and Endings of Games, &c., read *The Book of Chess*, by G. H. Selkirk, published by Messrs. Houlston and Sons.

72. Draughts, Rules of the Game.—The accepted laws for regulating the game are as follows :—

i. The board is to be so placed as to have the white or black double corners at the right hand of the player.

ii. The first move is taken by chance or agreement, and in all the subsequent games of the same sitting, the first move is taken alternately. Black generally moves first.

iii. Any action which prevents your adversary from having a full view of the board is not allowed, and if persisted in, loses the game to the offending player.

iv. The man touched must be moved, but the men may be properly adjusted during any part of the game. After they are so placed, if either player, when it is his turn to play, touch a man, he must move it. If a man be so moved as to be visible on the angle separating the squares, the player so touching the man must move it to the square indicated.

[By this it is meant that a player may not move first to one square and then to another. Once moved on to a square, the mean must remain there.]

v. It is optional with the player either to allow his opponent to stand the huff, or to compel him to take the offered piece.

["Standing the huff" is when a player refuses to take an offered piece, but either intentionally or accidentally makes another move. His adversary then removes the man that should have taken the piece, and makes his own move—huff and move, as it is called.]

vi. Ten minutes is the longest time allowed to consider a move, which if not made within that time, forfeits the game.

vii. It is compulsory upon the player to take all the pieces he can legally take by the same series of moves. On making a King, however, the latter remains on his square till a move has been made on the other side.

viii. All disputes are to be decided by the majority of the bystanders present, or by an umpire.

ix. No player may leave the room without the consent of his adversary, or he forfeits the game.

x. A false move must be remedied as soon as it is discovered, or the maker of such move loses the game.

xi. When only a small number of men remain toward the end of the game, the possessor of the lesser number may call on his opponent to win in at least fifty moves, or declare the game drawn. With two Kings to one, the game must be won in at most twenty moves on each side.

xii. The player who refuses to abide by the rules loses the game. In the losing game a player must take all the men he can by his move.

73. Whist.—(Upon the principle of Hoyle's games.)—Great silence and attention should be observed by the players. Four persons cut for partners; the two highest are against the two lowest. The partners sit opposite to each other, and he who cuts the lowest card is entitled to the deal. The ace is the lowest in cutting.

i. Shuffling.—Each person has a right to shuffle the cards before the cards before the before the cards before the cards before the before the before the cards before the cards before the before the

1

deal; but it is usual for the elder hand only; and the dealer after.

ii. Gutting.—The pack is then cut by the right hand adversary; and the dealer distributes the cards, one by one, to each of the players, beginning with the player on his left, until he comes to the last card, which he turns up for trump, and leaves on the table till the first trick be played.

iii. First Play.—The elder hand, the player on the left of the dealer, plays first. The winner of the trick plays again; and so on, till all the cards are played out.

iv. Mistakes.—No intimations, or signs are permitted between the partners. The mistake of one party is the profit of the adversary.

v. Collecting Tricks.—The tricks belonging to each player should be turned and collected by one of the partners only. All above six tricks reckon towards game.

vi. Honours.—The ace, king, queen, and knave of trumps are called honours; and when either of the partners hold three separately, or between them, they count two points towards the game; and in case they have four honours, they count four points.

vii. Game.—Long Whist game consists of ten points, Short Whist of five points.

74. Terms used in Whist.

i. Finessing, is the attempt to gain an advantage; thus: — If you have the best and third best card of the suit led, you put on the third best, and run the risk of your adversary having the second best; if he has it not, which is two to one against him, you are then certain of gaining a trick.

ii. Forcing, is playing the suit of which your partner or adversary has not any, and which in order to win he must trump.

iii. Long Trump, the one or more trumps in your hand when all the rest are out.

iv. Loose Card, a card of no value, and the most proper to throw away.

v. Points .- Ten make the game;

as many as are gained by tricks of honours, so many points are set up to the score of the game.

vi. Quarte, four successive cards in suit.

vi. Quarte Major, a sequence of ace, king, queen, and knave.

viii. Quinte, five successive cards in suit.

ix. Quinte Major, is a sequence of ace, king, queen, knave, and ten.

x. See-saw, is when each partner trumps a suit, and when they play those suits to each other for that purpose.

xi. Score, is the number of points set up. The following is a good method of scoring with coins or counters :—

2	3	4	5	6	7	8	9
		00	0	0	00	000	0
00	000	00	00	000	0	0	0
-		3171					

For Short Whist there are regular markers.

xii. Slam, is when either side win every trick.

xiii. Tenace, is possessing the first last and third best cards, and being the player; you consequently catch the adversary when that suit is played: as, for instance, in case you have ace and queen of any suit, and your adversary leads that suit, you must win two tricks, by having the best and third best of the suit played, and being the last player.

xiv. *Tierce*, three successive cards in suit.

xv. Tierce Major, a sequence of ace, king, and queen.

75. Maxims for Whist.

i. Lead from your strong suit, be cautious how you change suits, and keep a commanding card to bring it in again.

i. Lead through the strong suit and up to the weak; but not in trumps; unless very strong in them.

iii. Lead the highest of a sequence ; but if you have a quarte or cinque to a king, lead the lowest.

iv. Lead through an honour, particularly if the game is against you.

v. Lead your best trump, if the adversaries be eight, and you have no

honour; but not if you have four trumps, unless you have a sequence.

vi. Lead a trump if you have four or five, or a strong hand; but not if weak.

vii. Having ace, king, and two or three small cards, lead ace and king if weak in trumps, but a small one if strong in them.

viii. If you have the last trump, with some winning cards, and one losing card only, lead the losing card.

ix. Return your partner's lead, not the adversaries'; and if you hold only three originally, play the best; but you need not return it immediately, when you win with a king, queen, or knave, and have only small ones, or when you hold a good sequence, a strong suit, or five trumps.

x. Do not lead from ace queen, or ace knave.

xi. Do not-as a rule-lead an ace, unless you have a king.

xii. Do not lead a thirteenth card, unless trumps be out.

xiii. Do not trump a thirteenth card, unless you be last player, or want the lead.

xiv. Keep a small card to return your partner's lead.

xv. Be cautious in trumping a card when strong in trumps, particularly if you have a strong suit.

xvi. Having only a few small trumps, make them when you can.

xvii. If your partner refuse to trump a suit, of which he knows you have not the best, lead your best trump.

xviii. When you hold all the remaining trumps, play one, and then try to put the lead in your partner's hand.

xix. Remember how many of each suit are out, and what is the best card left in each hand.

xx. Never force your partner if you are weak in trumps, unless you have a renounce, or want the odd trick.

xxi. When playing for the odd trick, be cautious of trumping out, especially if your partner be likely to trump a suit. Make all the tricks you tan early, and avoid finessing. **xxii**. If you take a trick, and have a sequence, win it with the lowest.

76. Laws of Whist, as accepted at the best Clubs.

i. The deal is determined by cutting-in. Cutting-in and entting-out must be by pairs.

[Less than three cards, above or below, is not a cut. Ace is lowest. Ties cut again. Lowest deals. Each player may shuffle, the dealer last. The right-hand adversary cuts to dealer.]

ii. If a card be exposed, a fresh deal may be demanded.

iii. Dealer must not look at bottom eard; and the trump-card must be left, face upwards, on the table till the first trick be turned, or opponents may call a fresh deal.

iv. Too many or too few cards is a misdeal—an exposed or face card. In either case, a fresh deal may be demanded.

[In cases of a misdeal, the deal passes to the next player.]

v. After the first round has been played, no fresh deal can be called.

[If the first player hold fewer than thir. teen cards, the other hands being right, the deal stands.]

vi. If two cards be dealt to the same player, the dealer may rectify his error before dealing another card.

[The dealer must not touch the cards after they have left his hands; but he may count those remaining in the pack if he suspect a misdeal, or he may ask the players to count their cards. One partner may not deal for another without the consent of opponents.]

vii. If the trump-card be not taken into the dealer's hand at the expiration of the first round, it may be treated as an exposed card, and called.

[After this, no one has a right to ask what was the trump-card, but he may ask "What are Trumps?"]

viii. If the third hand play before the second, the fourth has a right to play before his partner; or if the

fourth hand play before the second or third, the cards so played must stand, and the second be compelled to win the trick if he can.

ix. If a player lead out of his turn, or otherwise expose a card, that card may be called, if the playing of it does not cause a revoke.

[Calling a card is the insisting of its being played when the suit comes round, or when it may be played.]

x. If a player trump by mistake, he may recall his card, and play to the suit, if the card be not covered ; but he may be compelled to play the highest or lowest of the suit led, and to play the exposed trump when it is called by his adversaries.

xi. If, before a trick be turned, a player discover that he has not followed suit, he may recall his card; but the card played in error can be called when the suit is played.

xii. Before a trick is turned, the player who made it may see the preceding trick.

[Only one trick is to be shown ; not more, as is sometimes erroneously believed.]

xiii. Before he plays, a player may require his partner to "draw his card," or he may have each card in the trick claimed before the trick be turned.

xiv. When a player does not follow suit his partner is allowed to ask him whether he has any card of the suit led.

xv. The penalty for a revoke -either by wrongfully trumping the suit led, or by playing a card of another suitis the loss of three tricks; but no revoke can be claimed till the cards are abandoned, and the trick turned.

[Revokes forfeit three tricks from the hand or score ; or opponents may add three to their score; partner may ask and correct a trick if not turned; the revoking side cannot score out in that deal.]

xvi. No revoke can be claimed after the tricks are gathered up, or after the cards are cut for the next deal.

The wilful mixing up of the cards in such case loses the game.] Zed by 1 and arrange your cards into suits;

xvii. The proof of a revoke lies with the claimants, who may examine each trick on the completion of the round.

xviii. If a revoke occur on both sides, there must be a new deal.

xix. Honours cannot be counted unless they are claimed previous to the next deal.

[No omission to score honours can be rectified after the cards are packed ; but an overscore, if proved, must be deducted.]

xx. Honours can only be called at eight points (in Long Whist), and at nine they do not count.

[In some Clubs, eight, with the deal, cannot call against nine.]

77. Short Whist is the above game cut in half. Honours are not called at any part of the game; but, as in Long Whist, they are counted by their holders and secred—except at the score of four. All the maxims and Rules belonging to the parent game apply to Short Whist.

78. Points at Short Whist .- The Game consists of Five Points. One for a Single-5 to 3 or 4; Two for a Double -5 to 1 or 2; Three for a Triple-5 to love. A Rubber-two Games successively won, or the two best Games out of three—counts for Two Points. Thus, if the first Game be won by 5 to 4, the Points are 1 to love; the second Game won by the opposite side by 5 to 1, the Points are then 1 to 2; the third Game won by the side which won the first, by 5 to love. The Points are then 6 to 2-a balance of 4. This is arrived at thus : the Single in the first Game, 1; the Triple in the third Game, 3; the Rubber (two Games of three), 2; together, 6. From this deduct 2, for the Double gained by the opponents in the second Game, which leaves 4, as above. Short Whist is usually played for points - say, a shilling, or a penny, for each point; two for the Game, and two for the Rubber.

79. Advice to all Players .- i. Count,

but do not always place your trumps in one particular part of your hand, or youropponents will discover how many you have.

ii. Attend to the game, and play as though your hand consisted of twentysix instead of thirteen cards.

iii. In the second round of a suit, win the trick when you can, and lead out for your partner's high cards as soon as possible.

iv. Touch only the card you intend to play.

v. Retain a high trump as long as you can, to bring back your strong suit.

vi. With a weak hand, always try to secure the seventh or odd trick to save the game.

vii. Attend to the score, and play as if the whole fortune of the game depended on yourself.

viii. Remember the number of trumps out at every stage of the game. Note, also, the fall of every court-card in the other suits, so that you are never in doubt as to the card that will win the trick.

ix. Hold the turn-up as long as you can, as by tha. means you keep your adversaries from knowing your strength in trumps.

x. Do not force your partner unnecessarily, as by that means you sometimes become his adversary instead of his friend.

xi. When in doubt, play a trump. Play the game in its integrity, and recollect that Whist is full of inferences as well as facts.

e.D. Cribbage. — The game of Cribbage differs from all other games by its immense variety of chances. It is played with the full pack of cards, often by four persons, but it is a better game for two. There are also different modes of playing—with five, six, or eight cards; but the best games are those with five or six cards.

81. Terms Used in Gribbage. i. Grib. — The crib is composed of the cards thrown ont by each player, and the dealer is entitled to score whatever points 2⁻¹⁰ made by them. ii. Pairs are two similar cards, as two aces or two kings. Whether in hand or play they reckon for two points.

iii. Pairs-Royal are three similar eards, and reckon for six points, whether in hand or play.

iv. Double Pairs-Royal are four similar cards, and reckon for twelve points, whether in hand or play. The points gained by pairs, pairs-royal, and double pairs-royal, in playing, are thus effected:—Your adversary having played a seven and you another, constitutes a pair, and entitles you to score two points; your antagonist then playing a third seven, makes a pair-royal, and he marks six; and your playing a fourth is a double pair-royal, and entitles you to twelve points.

v. Fifteens. - Every fifteen reckons for two points, whether in hand or play. In hand they are formed either by two cards—as a five and any tenth card, a six and a nine, a seven and an eight, or by three cards, as a two, a five, and an eight, two sixes and a three. If in play, such cards as together make fifteen are played, the player whose card completes that number, scores two points.

vi. Sequences are three or four more successive cards, and reckon for an equal number of points, either in hand or play. In playing a sequence, it is of no consequence which card is thrown down first; as thus:- your adversary playing an ace, you a five, he a three, you a two, then he a four-he counts five for the sequence.

vii. Flush.—When the cards are all of one suit, they reckon for as many points as there are cards. For a flush in the crib, the turned-up card must be of the same sait as those put out.

viii. Nob.—The knave of the suit turned up reckons for one point; if a knave be turned up, the dealer marks two.

ix. End Hole.—The point scored by the last player, if he make under thirty-one; if he make thirty-one exactly, he marks two.

em. 1 x. Last.—Three points to ben at the Digitized by Microsoft ®

.

commencement of the game of fivecard cribbage by the non-dealer.

82.—The Accepted Laws of Cribbage.—i. The players cut for deal. The ace is lowest in cutting. In case of a tie, they cut again. The holder of the lowest card deals.

ii. Not fewer than four cards is a cut; nor must the non-dealer touch the pack after he has cut it.

iii. Too many or too few cards dealt constitutes a misdeal, the penalty for which is the taking of two points by the non-dealer.

iv. A faced card, or a card exposed during the act of dealing necessitates a new deal, without penalty.

v. The dealer shuffles the cards and the non-dealer cuts them for the "start."

vi. If the non-dealer touch the cards (except to cut them for the turn-up) after they have been cut for the start, he forfeits two points.

vii. In cutting for the start, not fewer than three cards must be lifted from the pack or left on the table.

viii. The non-dealer throws out for the crib before the dealer. A card once laid out cannot be recalled, nor must either party touch the crib till the hand is played out. Either player confusing the crib cards with his hand, is liable to a penalty of three points.

[In three and four-hand cribbage the lefthand player throws out first for the crib, then the next; the dealer last. The usual and best way is for the non-dealer to throw his crib over to the dealer's side of the board; on these two cards the dealer places his own, and hands the pack over to be cut. The pack is then at the right side of the board for the next deal.]

ix. The player who takes more points than those to which he is entitled, either in play or in reckoning hand or crib, is liable to be "pegged;" that is, to be put back as many points as he has over-scored, and have the points added to his opponent's side.

[In pegging you must not remove your

opponent's front peg till you have given him another. In order "to take him down," you remove your own back peg and place it where his front peg ought to be, you then take his wrongly placed peg and put it in front of your own front, as many holes as he has forfeited by wrongly scoring.]

x. No penalty attaches to the taking of too few points in play, hand, or crib.

xi. When a player has once taken his hand or crib, he cannot amend his score.

xii. When a knave is turned up, "two for his heels" must be scored before the dealer's own card be played, or they cannot be taken.

xiii. A player cannot demand the assistance of his adversary in reckoning hand and crib.

xiv. A player may not, except to "peg him," touch his adversary's pcgs, under a penalty of two points. If the foremost peg has been displaced by accident, it must be placed in the hole behind the peg standing on the board.

xv. The peg once holed cannot be removed by either player till another point or points be gained. xvi. The player who scores a game

xvi. The player who scores a game as won when, in fact, it is not won, loses it.

xvii. A *lurch*—scoring the whole sixty-one before your adversary has scored thirty-one—is equivalent to a double game, if agreed to previous to the commencement of the game.

xviii. A card that may be legally played cannot be withdrawn after it has been once thrown face upwards on the table.

xix. If a player neglect to score his hand, crib, or any point or points of the game, he cannot score them after the cards are packed or the next card played.

xx. The player who throws up his cards and refuses to score, forfeits the game.

xxi. If a player neglect to play when he can play a card within the prescribed thirty-one, he forfeits two holes.

xxii. Each player's hand and crib

must be plainly thrown down on the table and not mixed with the pack, under penalty of the forfeiture of the game.

The player who refuses to abide by the rules, loses the game. Bystanders must not interfere unless requested to decide any disputed point.

83. Five-Card Cribbage. - In this the sixty-one points or holes on the cribbage-board mark the game. The player cutting the lowest card deals; after which, each player lays out two of the five cards for the crib, which belongs to the dealer. The adversary cuts the remainder of the pack, and the dealer turns up and lays upon the crib the uppermost card, the turn-up. If it be a knave, he marks two points. The card turned up is reckoned by both in counting their hands or crib. After laying out, the eldest hand plays a card, which the other should endeavour to pair, or find one, the pips of which, reckoned with the first, will make fifteen ; then the non-dealer plays another card, and so on alternately, until the pips on the cards played make thirtyone, or the nearest possible number under that.

84. Counting for Game in Cribbage. -When he whose turn it is to play cannot produce a card that makes thirtyone, or comes under that number, he says, "Go," and his antagonist scores one, or plays any card or cards he may have that will make thirty-one, or under. If he can make exactly thirtyone, he takes two points; if not, one. Such cards as remain after this are not played, but each player then counts and scores his hand, the non-dealer first. The dealer then marks the points for his hand, and also for his crib, each reckoning the cards every way they can possibly be varied, and always including the turned-up card.

	Points.
For every fifteen	. 2
Pair, or two of a sort	. 2
Pair-royal, or three of a sort .	. 6
Double pair-royal, or four ditto	. 12
Knave of the turned-up suit .	en ¹ h
and indicate and in the second s	cu vj

and Sequences flushes, whatever their number.

85.-Examples of Hands in Cribbage.

Two sevens, two eights, and a nine

count	24
Two eights, a seven, and two nines ,,	20
Two nines, a six, seven, and eight ,,	16
Two sixes, two fives, and a four ,,	24
Two sixes, two fours, and a five "	24
Two fives, two fours, and a six ,,	24
Two threes, two twos, and an ace "	16
Two aces, two twos, and a nine "	16
Three fives and a tenth card . "	14
Three fours and a seven "	12
Three twos and a nine ,,	8
Six, seven, eight, and two aces	
the ragged	13

6 + 1 and 8 = 15-2; 6 + 1 and 8 = 15-4; 6 + 1 + 1 + 7 = 15-6; 7 + 8 = 15-8, the pair of aces and the sequence 5 = 13. Three sixes and a nine count 12 . 12 Three sevens and an eight ... 12 Three eights and a seven Three nines and a six Three threes and a nine ... Three sixes and a three ... Three sevens and an ace 12 ... Two tens (pair) and two fives • 1 Two tenth cards (not a pair) and two fives 10 Two nines and two sixes 12 93 Two eights and two sevens 12 ... 8 Two sixes and two threes 23 12 Two fives, a four, and a six ... 12 Two fours, a five, and a six 97 Two sixes, a four, and a five 12 79 8 Two threes and two nines Two nines, a seven, and an eight ... Two eights, a seven, and a nine 22 Two sevens, an eight, and a nine 12 Two sixes, a seven, and an eight 10 ... Two sixes, a three, and a nine . 8 22 7 A seven, eight, nine, ten, and knave ,, A six, seven, eight, nine, and ten 9 ... 8 A six, seven, eight, and nine 22 8 A six, five, and two sevens 22

Any double sequence of three cards and a pair (as knave, queen, and two kings) Any sequence of three cards and a

fifteen

MICrosoft

8

b

10

6

6

8

-6

Any seque	ence of i	four ca	ards an	nd a	in S
fifteen (as seven	, eigh	t, nine	and	1
ten)		•		co	unts
Any seque				•	**
Any seque	ence of f	our ca	rds an	da	
flush	-	-			39

Any flush of four cards and a fif-

Any flush of four cards and a pair "

The highest number that can be counted from five cards is 29—made from four fives and a knave; that is, three fives and a knave of the suit turned up, and a five on the pack—for the combinations of the four fives, 16; for the double pair-royal, 12; his nob, 1—29.

86. Maxims for laying out the Crib Cards .- In laying out cards for the erib, the player should consider not only his own hand, but also to whom the crib belongs, as well as the state of tho game; for what might be right in one situation would be wrong in another. Possessing a pair-royal, it is generally advisable to lay out the other eards for crib, unless it belongs to the Avoid giving him two adversary. fives, a deuce and a trois, five and six, seven and eight, five and any other tenth card. When he does not thereby materially injure his hand, the player should for his own erib lay out close cards, in hope of making a sequence; or two of a suit, in expectation of a flush; or cards that of themselves reckoned with others will count fifteen. When the antagonist be nearly up, and it may be expedient to keep such cards as may prevent him from gaining at play. The rule is to baulk your adversary's crib by laying out cards not likely to prove of advantage to him, and to lay out favourably for your own crib. This applies to a stage of the game when it may be of consequence to keep in hand cards likely to tell in play, or when the non-dealer would be either out by his hand, or has reason for thinking the crib of little moment. A king and a nine is the best baulk, as none can form a sequence beyond it; king or queen, with an aco, six, seven, eight, or nine, are good ones to put out. Low eards are generally the most likely to gain at play; the flushes and sequences, particularly if the latter be also flushes, are eligible hands, as thereby the player will often be enabled either to assist his own crib, or baulk that of the opponent; a knave should never be put out for his crib, if it can be retained in hand.

87. Three or Four-Hand Cribbage differs little from the preceding. They put out but one card each to the crib, and when thirty-one, or the nearest to that has been made, the next eldest hand leads, and the players go on again in rotation, with the remaining cards, till all are played out, before they proceed to show hands and crib. For three-handed cribbage triangular boards are used.

88. Three-Hand Cribbage is sometimes played, wherein one person sits out, not each game, but each deal in rotation. In this the first dealer generally wins.

89. Six-Card Cribbage.-The two players commence on an equality, without scoring any points for the last, retain four cards in hand, and throw out two for crib. At this game it is of advantage to the last player to keep as close as possible, in hope of coming in for fifteen, a sequence, or pair. besides the end hole, or thirty-one. The first dealer is thought to have some trifling advantage, and each player may, on the average, expect to make twentyfive points in every two deals. The first non-dealer is considered to have the preference, when he gains ten or more the first hand, the dealer not making more than his average number. 90. Eight-Card Cribbage is some-

times played. Six are retained in hand, and the game is conducted on the same plan as before.

91. All Fours is usually played by two persons; not unfrequently by four. Its name is derived from the four chances, called *high*, *low*, *Jack*, *game*, each making a point. It is played with a complete pack of cards, six of which are to be dealt to each player, three at a time; and the next card, the thirteenth, is turned up for the trump by the dealer, who, if it prove a knave, scores one point. The highest card cut deals first. The cards rank the same as at whist—the first to score ten points, wins.

92. Laws of All-Fours.—i. A new deal can be demanded for an exposed card, too few or too many cards deal; in the latter case, a new deal is optional, provided it be done before a card has been played, but not after, to draw from the opposing hand the extra card.

ii. No person can beg more than once in each hand, except by mutual agreement.

iii. Each player must trump or follow suit on penalty of the adversary scoring one point.

iv. If either player score wrongly it must be taken down, and the adversary either scores four points or one, as may have previously been agreed.

v. When a trump is played, it is allowable to ask your adversary if it be either high or low.

vi. One card may count all-fours; for example, the eldest hand holds the knare and stands his game, the dealer has neither trump, ten, ace, nor courtcard; it will follow that the knave will be both high, low, Jack, and game, as explained by—

93. Terms used in All-Fours.—i. High.—For the highest trump out, the holder scores one point.

ii. Low.—For the lowest frump out, the original holder scores one point, even if it be taken by the adversary.

iii. Jack.—For the knave of trumps the holder scores one. If it be won by the adversary, the winner scores the point.

iv. Game.—The greatest number that, in the tricks gained, are shown by either player, reckoning—

Four for an ace. Three for a king. Two for a queen.

The other cards do not count : thus it may happen that a deal may be

played without having any to reckon for game.

v. Begging is when the eldest hand, disliking his cards, uses his privilege, and says, "I beg;" in which case the dealer either suffers his adversary to score one point, saying, "Take one," or gives each player three cards more from the pack, and then turns up the next card, the seventh for trumps. If, however, the trump turned up to be of the same suit as the first, the dealer must go on, giving each three cards more, and turning up the seventh, until a change of suit for trumps shall take place.

94. Maxims for All-Fours.—i. Make your knave as soon as you can.

ii. Secure your tens by playing any small cards, by which you may throw the lead into you adversary's hand.

iii. Win your adversary's best cards when you can, either by trumping or with superior cards.

iv. If, being eldest hand, you hold either ace, king, or queen of trumps, without the knave or ten, play them immediately, as, by this means, you may chance to win the knave or ten.

95. Loo.— This game is played both Limited and Unlimited Loo; it is played two ways, both with five and three cards. Several may play, but five or seven make the better game.

96. Three-Card Loo.—i. This game is played by any number of persons, from three, but five or seven make the best game.

ii. The cards are cut for deal, the holder of the lowest card being dealer; after which the deal goes round, from left to right. In case of a tie, the players cut again. Ace is lowest, and the courtcards and tens are reckoned of the same value,—namely, ten.

iii. The left-hand adversary shuffles or makes the pack, and the player to the right of the dealer cuts previous to the deal.

iv. The cards take their usual value, ace highest; then king, queen, knave, ten, and so on, down to deuce. The dealer then gives three cards, one at a

time, face downwards, to each player; and also dealing an extra hand, or "miss," which may be thrown on the table either as the first or last card of each round.

v. A card too many or too few is a misdeal.

vi. The stakes being settled beforehand, the dealer puts into the pool his three halfpence, pence, or sixpences, and the game proceeds :---

vii. The first player on the left of the dealer looks at his hand, and declares whether he will play or take the miss. If he decide to play, he says, "I play," or "I take the miss;" but he may elect to do neither; in which case he places his cards on the pack, and has nothing further to do with that round. The next player looks at his hand, and says whether he will play or not; and so on, till the turn comes to the dealer, who, if only one player stand the chance of the loo, may either play or give up the stakes.

viii. In the first round it is usual either to deal a *single*; that is, a round without a *miss*, when all the players must play; or each player puts into the pool a sum equal to that staked by the dealer; in which latter case a miss is dealt.

97. Laws of Loo.—i. For a misdeal the dealer is looed.

ii. For playing out of turn or looking at the miss without taking it, the player is looed.

iii. If the first player possess two or three trumps, he must play the highest, or be looed.

iv. With ace of trumps only, the first player must lead it, or be looed.

v. The player who looks at his own cards, or the miss out of his turn, is looed.

vi. The player who looks at his neighbour's hand, either during the play or when they lie on the table, is looed.

vii. The player who informs another what cards he possesses, or gives any intimation that he knows such or such cards to be in the hand or the miss, is looed. viii. The player who throws up his cards after the leading card is played, is looed.

ix. Each player who follows the elder hand must head the trick if he can, or be looed.

x. Each player must follow suit if he can, or be looed.

The player who is looed pays into the pool the sum agreed.

98. Mode of Play. — i. When it is seen how many players stand in the round, the elder hand plays a card—his highest trump if he has two or more; if not, any card he chooses. The next plays, and, if he can, follows suit or heads the trick with a trump. If he can do neither, he throws away any/card.

ii. And so the round goes on; the highest card of the suit, or the highest trump, winning the trick. The winner of the trick then leads another card.

iii. The game consists of three tricks, and the pool is divided equally among the players possessing them. Thus, if there be three pence, shillings, or halfcrowns, in the pool, the tricks are a penny, sixpence, or half-a-crown each. The three tricks may of course be won by a single player, or they may be divided between two or three. Each player who fails to win a trick is looed, and pays into the next pool the amount determined on as the loo.

iv. When played for a determinate stake, as a penny for the deal and three pence for the loo, the game is called *Limited Loo*. When each player is looed for the sum in the pool, it is *Unlimited Loo*.

v. Caution is necessary in playing this game to win. As a general rule, the first player should not take the miss, as the dealer's stake is necessarily to be added to the loo. Nor the miss be taken after two players have "struck in" (declared to play), for the chances are that they posses good leading cards.

99. Club Law.—Another way of playing Loo is for all the parties to play whenever a club is turned up as trumps. It is merely another mode of increasing the pool.

100. Five-Card Loo.—i. In principle it is the same as the other game Loo, only instead of three, the dealer (having paid his own stake into the pool) gives five cards to each player, one by one, face downwards.

ii. After five cards have been dealt to each player, another is turned up for trump; the knave of clubs generally, or sometimes the knave of the trump suit, as agreed upon, is the highest card, and is styled Pam; the ace of trumps is next in value, and the rest on succession, as at Whist. Each player can change all or any of the five cards dealt, or throw up his hand, and escape being looed. Those who play their cards, either with or without changing, and do not gain a trick, are looed. This is also the case with all who have stood the game, when a flush or flushes occur; and each, except a player holding pam, of an inferior flush, must pay a stake, to be given to him who sweeps the board, or divided among the winners at the ensuing deal, according to the tricks made. For instance, if every one at dealing stakes half-a-crown, the tricks are entitled to sixpence a-piece, and whoever is looed must put down halfa-crown, exclusive of the deal; sometimes it is settled that each person looed shall pay a sum equal to what happens to be on the table at the time. Five cards of a suit, or four with pam, make a flush which sweeps the board, and yields only to a superior flush, or the elder hand. When the ace of trumps is led, it is usual to say, " Pam be civil;" the holder of which last-mentioned card must then let the ace pass.

iii. Any player with five cards of a suit (a flush) looes all the players who stand in the game.

iv. The rules in this game are the same as in Three-Card Loo.

101. Put.—The game of Put is played with an entire pack of cards, generally by two, but sometimes by four persons. At Put the cards have a value distinct from that in other games. The best card in the pack is a *trois*, or three; the next a *deuce*, or two; then the ace, king, queen, knave, ten, in rotation. The dealer distributes three cards to each player, by one at a time; whoever cuts the lowest card has the deal, and five points make the game, except when both parties say, "I put" —for then the score is at an end, and the contest is determined in favour of the player who may win two tricks out of three. When it happens that each player has won a trick, and the third is a tie—that is, covered by a card of equal value—the whole goes for nothing, and the game must begin anew.

102. Two-Handed Put.—The eldest hand plays a card; and whether the adversary pass it, win it, or tie it, has a right to say, "I put," or place his cards on the pack. If you accept the first and your opponent decline the challenge, you score one; if you prefer the latter, your adversary gains a point: but if, before he play, your opponent says, "I put," and you do not choose to see him, he is entitled to add one to his score. It is sometimes good play to say, "I put," before you play a card: this depends on the nature of your hand.

103. Four-Handed Put.—Each party has a partner, and when three cards are dealt to each, one of the players gives his partner his best card, and throws the other two face downwards on the table: the dealer is at liberty to do the same to his partner, and vice versi. The two who have received their partners' cards play the game, previously discarding their worst card for the one received from their partners. The game then proceeds as at two-handed Put.

104. Laws of Put.—i. When the dealer accidentally discovers any of his adversary's cards, the edversary may demand a new deal.

ii. When the dealer discovers any of his own cards in dealing, he must abide by the deal.

iii. When a faced card is discovered during the deal, the cards must be reshuffled, and dealt again.

iv. If the dealer give his adversary

39

more cards than are necessary, the adversary may call a fresh deal, or suffer the dealer to draw the extra cards from his hand.

v. If the dealer give himself more cards than are his due, the adversary may add a point to his game, and call a fresh deal, or draw the extra cards from the dealer's hand.

vi. No bystander must interfere, under penalty of paying the stakes.

vii. Either party saying, "I put" that is, "I play"—cannot retract, but must abide the event of the game, or pay the stakes.

105. Speculation is a lively round game, at which several may play, with a complete pack of cards, bearing the same value as at whist. A pool is made with fish or counters, on which such a value is fixed as the company may agree. The highest trump in each deal wins the pool; and should it happen that not one trump be dealt, then the company pool again, and the event is decided by the succeeding deal. After determining the deal, &c., the dealer pools six fish, and every other player four; then three cards are given to each, by one at a time, and another turned up for trump. The cards are not to be looked at, except in this manner: The eldest hand shows the uppermost card, which, if a trump, the company may speculate on, or bid for-the highest bidder buying and paying for it, provided the price offered be approved of by the seller. After this is settled, if the first card does not prove a trump, then the next eldest is to show the uppermost card, and so on-the company speculating as they please, till all are discovered, when the possessor of the highest trump, whether by purchase or otherwise, gains the pool. To vlay at speculation well, recollection is requisite of what superior cards of that particular suit have appeared in the preceding deals, and calculation of the probability of the trump offered proving the highest in the deal then undetermined.

106. Connexions. — Three or

four persons may play at this game. If the former number, ten cards each are to be given; but if the latter, only eight are dealt, which bear the same value as at whist, except that diamonds are always trumps. The connexions are formed as follows :—

i. By the two black aces.

ii. The ace of spades and king of hearts.

iii. The ace of clubs and king of hearts.

107. For the First Connexion, 2s. are drawn from the pool; for the second, 1s.; for the third, and by the winner of the majority in tricks, 6d. each is taken. These sums are supposing gold staked: when only silver is pooled, then pence are drawn. A trump played in any round where there is a connexion wins the trick, otherwise it is gained by the player of the first card of connexions; and, after a connexion, any following player may trump without incurring a revoke; and also, whatever suit may be led, the person holding a card of connexion is at liberty to play the same; but the others must, if possible, follow suit, unless one of them can answer the connexion, which should be done in preference. No money can be drawn till the hands are finished; then the possessors of the connexions are to take first, according to precedence, and those having the majority of tricks take last.

108. Matrimony.—This game is played with an entire pack of cards, by any number of persons from five to fourteen. It consists of five chances, usually marked on a board, or sheet of paper, as follows :—



counters, and the dealer puts what he pleases on each or any chance, the other players depositing each the same quantity, less one-that is, when the dealer stakes twelve, the rest of the company lay down eleven each. After this, two cards are dealt round to every one, beginning on the left; then to each person one other card, which is turned up, and he who so happens to get the ace of diamonds sweeps all. If it be not turned up, then each player shows his hand; and any of them having matrimony, intrigue, &c., takes the counters on that point; and when two or more people happen to have a similar combination, the oldest hand has the preference; and, should any chance not be gained, it stands over to the next deal.-Observe: The ace of diamonds turned up takes the whole pool, but when in hand ranks only as any other ace; and if not turned up, nor any ace in hand, then the king, or next superior card, wins the chance styled best.

109. Pope Joan .- A game somewhat similar to Matrimony. It is played by any number, with an ordinary pack of cards, and a marking or pool board, to be had of most fancy stationers. The eight of diamonds must first be taken from the pack. After settling the deal, shuffling, &c., the dealer dresses the board. This he does by putting the counters into its several compartments-one counter or other stake to Ace, one each to King, Queen, Knave, and Game; two to Matrimony, two to Intrigue, and six to the nine of diamonds, styled the Pope. This dressing is, in some companies, at the individual expense of the dealer, though, the players usually contribute two stakes each towards the pool. The cards are then dealt round equally to every player, one turned up for trump, and about six or eight left in the stock to form stops. For example, if the ten of spades be turned up, the nine becomes a stop. The four kings, and the seven of diamonds, are always fixed stops, and the dealer is the only person permitted, in the course of the

game, to refer occasionally to the stock for information what other cards are stops in their respective deals. If either ace, king, queen, or knave happen to be the turned-up-trump, the dealer may take whatever is deposited on that head; but when Pope be turned up, the dealer is entitled both to that and the game, besides a stake for every card dealt to each player. Unless the game be determined by Pope being turned up, the eldest hand begins by playing out as many cards as possible; first the stops, then Pope, if he have it, and afterwards the lowest card of his longest suit-particularly an ace, for that never can be led through. The other players follow, when they can, in sequence of the same suit, till a stop occurs. The player having the stop becomes eldest hand, and leads accordingly; and so on, until some player parts with all his cards, by which he wins the pool (game), and becomes entitled besides to a stake for every card not played by the others, except from any one holding Pope, which excuses him from paying. If Pope has been played, then the player having held it is not excused. King and Queen form what is called matrimony; queen and knave, when in the same hand, make intrigue; but neither these nor ace, king, queen, knave, or pope, entitle the holder to the stakes deposited thereon, unless played out; and no claim can be allowed after the board be dressed for the succeeding deal. In all such cases the stakes remain for future determination. Pope Joan needs only a little attention to recollect what stops have been made in the course of the play. For instance, if a player begin by laying down the eight of clubs, then the seven in another hand forms a stop, whenever that suit be led from any lower card; or the holder, when eldest, may safely lay it down, in order to clear his hand.

The four kings, onds, are always lealer is the only the course of the co

111. Terms used in Cassino.---i. Great Cassino, the ten of diamonds, which reckons for two points.

ii. Little Cassino, the two of spades, which reckons for one point.

iii. The Cards is when you have a greater share than your adversary, and reckons for three points.

iv. The Spades is when you have the majority of that suit, and reckons for one point.

v. The Aces : each of which reckons for ine point.

vi. Lurched is when your adversary has won the game before you have gained six points.

In some deals at this game it may so nappen that neither party win anything, as the points are not set up according to the tricks, &c., obtained, but the smaller number is constantly subtracted from the larger, both in cards and points; and if they both prove equal, the game commences again, and the deal goes on in rotation. When three persons play at this game, the two lowest add their points together, and subtract from the highest; but when their two numbers together either amount to or exceed the highest, then neither party scores.

112. Laws of Cassino.-i. The deal and partners are determined by cutting, as at whist, and the dealer gives four cards, one at a time, to each player, and either regularly as he deals, or by one, two, three, or four at a time, lays four more, face upwards, upon the board, and, after the first cards are played, four others are dealt to each person, until the pack be concluded; but it is only in the first deal that any cards are to be turned up.

ii. The deal is not lost when a card is faced by the dealer, unless in the first round, before any of the four cards are turned up upon the table; but if a card happen to be faced in the pack, before any of the said four be turned up, then the deal begins again.

iii. Any person playing with less than four cards must abide by the loss; and should a card be found

under the table, the player whose number is deficient takes the same.

iv. Each person plays one card at a time, with which he may not only take at once every eard of the same denomination upon the table, but likewise all that will combine therewith; as, for instance, a ten takes not only every ten, but also nine and ace, eight and deuce, seven and three, six and four, or two fives; and if he clear the board before the conclusion of the game, he is to score a point; and whenever any player cannot pair or combine, then he is to put down a card.

v. The tricks are not to be counted before all the cards are played; nor may any trick but that last won be looked at, as every mistake must be challenged immediately.

vi. After all the pack is dealt out, the player who obtains the last trick sweeps all the cards then remaining unmatched upon the table and wins the game.

113. Vingt-un. - Description of the Game .- The game of Vingt-un, or twenty-one, may be played by two or more persons; and, as the deal is advantageous, and often continues long with the same person, it is usual to determine it at the commencement by turning up the first ace, or knave.

114. Method of Playing Vingt-un. -The cards must all be dealt out in succession, unless a natural Vingt-un occur, and in the meantime the pone, or youngest hand, should collect those that have been played, and shuffle them together, ready for the dealer, against the period when he shall have distributed the whole pack. The dealer first gives two cards, one at a time, to each player, including himself; then he asks each player in rotation, beginning with the eldest hand on the left, whether he stands or chooses another card. If he need another card, it must be given from off the top of the pack, and afterwards another, or more, if desired, till the points of the additional card or cards, added to those dealt, exceed or make Digitized by Microsoft

twenty-one exactly, or such a number less than twenty-one as the player thinks fit to stand upon. When the points on the player's cards exceed twenty-one, he throws the cards on the table, face downwards, and pays the stake. The dealer is, in turn, entitled to draw additional cards; and, on taking a Vingt-un, receives double stakes from all who stand the game, except such other players, likewise having twenty-one, between whom it is thereby a drawn game. When any adversary has a Vingt-un, and the dealer not, then the opponent so having twenty-one, wins double stakes from him. In other cases, except a natural Vingt-un happen, the dealer pays single stakes to all whose numbers under twenty-one are higher than his own, and receives from those who have lower numbers; but nothing is paid or received by such players as have similar numbers to the dealer. When the dealer draws more than twenty-one, he pays to all who have not thrown up. In some companies ties pay the dealer.

115. Natural Vingt-un.—Twentyone, whensoever dealt in the first instance, is styled a Natural. It should be declared immediately, and entitles the possessor to the deal, and double stakes from all the players. If there be more than one natural Vingt-un, the younger hand or hands having the same, are excused from paying to the eldest, who takes the deal of course. Observe: An ace may be reckoned either as eleven or one; every courteard is counted as ten, and the rest of the pack according to their points.

116. The Odds of Natural Vingt-un depend upon the average number of cards likely to come under or exceed twenty-one; for example, if those in hand make fourteen exactly, it is seven to six that the one next drawn does not make the number of points above twenty-one; but if the points be fifteen, it is seven to six against that hand; yet it would not, therefore, nlways be prudent to stand at fifteen, for as the ace may be calculated both

ways, it is rather above an even bet that the adversary's first. two cards amount to more than fourteen. A natural Vingt-un may be expected once in seven coups when two, and twice in seven when four, people play, and so on, according to the number of players.

117. Quadrille.—This game, formerly very popular, has been superseded by Whist. Quadrille, the game referred to by Pope in his "Rape of the Lock," is now obsolete.

118. Ecarte .- This game, which has lately revived in popularity, is played by two persons with a pack of cards from which the twos, threes, fours, fives, and sixes have been discarded. In the clubs it is usual to play with two packs, used alternately. The players cut for deal, the lowest card deals. The pack is shuffled and the non-dealer cuts. The dealer then from the united pack gives five cards to each, beginning with his adversary, by twos and threes, or threes and twos; and always dealing in the same way throughout the game. The eleventh card is turned up for trump. If the turn-up be a king, the dealer marks one point; five points being game. The non-dealer looks at his cards, and if he be dissatisfied with them, he may propose-that is, change any or all of them for others from the stock, or remainder of the pack on the table. Should he propose, he says, "I pro-pose," or "cards," and it is in the option of the dealer to give or refuse cards. When he decides to give, he says, "I accept," or "How many?" Should he refuse to change he says, "I decline," or "Play." The dealer may, if he accept the proposal, change any or all the cards in his own hand. Sometimes a second discard is allowed, but that must be by previous agreement. Of course the non-dealer may play without discarding, in which case the dealer must play his own hand without changing any of his cards. When the hands are arranged the nondealer plays a card, which is won or

lost by the playing of a superior card of the suit led. The second must follow suit, or win the trick if he can; otherwise he may throw any card he chooses. The order in value of the cards is-king, queen, knave, ace, ten, nine, eight, seven. The winner of the trick leads for the next trick, and so on till the five cards on each side are played. The winner of three tricks scores one point; if he win the whole five tricks-the role-he scores two points; if he hold the king, he names it before playing his next card-" I mark king." Should the non-dealer play without proposing, and fail to make three tricks, his adversary marks two points; should the dealer refuse to accept and fail to win three tricks, his opponent scores two. The game is five up; that is, the player who first marks five points, wins. The score is marked by two cards, a three and a two, or by counters. The deal is taken alternately; but when the play is for rubbers it is usual to cut for deal at the end of each rubber.

119. Rules of Ecarté. — i. Each player has right to shuffle the cards above the table.

ii. The cut must not be fewer than two cards off the pack, and at least two cards must be left on the table.

iii. When more than one card is exposed in cutting, there must be a new deal.

iv. The highest ecarté card cut secures the deal, which holds good even though the pack be imperfect.

v. The dealer must give five cards to each by three and two, or by two and three, at a time, which plan must not be changed during the game.

vi. An incorrect deal, playing out of turn, or a faced card, necessitates a new deal.

vii. The eleventh card must be turned up for trumps; and the remaining cards placed, face downwards, on the table.

viii. The king turned up must be marked by the dealer before the trump of the next deal is turned up. ix. A king of trumps held in hand must be announced and marked before the player lays down his first card, or he loses his right to mark it. If played in the first trick, it must be announced before it is played to.

x. A proposal or acceptance cannot be retracted or altered.

xi. Before taking cards, the player must place his discarded cards, face downwards, on the table, and neither look at or touch them till the round be over.

xii. The player holding king marks one point; making three tricks, one point; five tricks, two points.

xiii. The non-dealer playing without proposing and failing to win the point, gives two tricks to his opponent.

xiv. The dealer who refuses the first proposal and fails to win the point (three tricks), gives his opponent two points.

 $\mathbf{x}\mathbf{v}$. An admitted overscore or underscore may be amended without penalty before the cards are dealt for the following round.

120. Euchre, which is founded on Ecarté, and is the national game of the United States, is played with a pack of cards from which the twos, threes, fours, fives, and sixes have been withdrawn. In the Euchre pack the cards rank as at Whist, with this exception - the knave of trumps, called the Right Bower, and the other knave of the same colour, known as the Left Bower take precedence over the rest of the trumps. Thus, when hearts are trumps, the cards rank thus :---Knave of hearts, knave of diamonds, ace, king, queen, ten, nine, eight, and seven of hearts. When diamonds are trumps, the knave is right bower, and the knave of hearts left bower; and in like manner the knaves of spades and clubs become right and left bower, when the black suits are trumps.-In Four-handed Euchre, two play against two, and the tricks taken by both partners count for points.

121. Rules for Euchre. - i. The

44

players cut for deal; the higher card cut dealing.

ii. The cards are dealt by twos and threes, each player having five.

iii. The eleventh card is turned up for trumps.

iv. Five points constitute game.

v. The player winning three or four tricks marks one point; winning five tricks, two points.

vi. When the first player considers his hand strong enough to score, he can order it up—that is, he can oblige the dealer to discard one of his cards and take up the trump in its stead.

vii. When the first player does not find his hand strong enough, he may pass—"I pass;" with the view of changing the suit.

viii. In case of the first player "ordering it up," the game begins by his playing a card, to which the dealer must follow suit or trump, or throw away. The winner of the trick then leads: and so on till all the five cards in each hand are played.

ix. If the player order up the trump and fail to make three tricks, he is euchred, and his opponent marks two tricks.

x. If the dealer, not being strong enough, passes, the dealer can say, "I play," and take the trump into his own hand; but, as before, if he fail to score, he is euchred.

xi. If both players pass, the first has the privilege of altering the trump, and the dealer is compelled to play. Should the first player fail to score, he is euchred.

xii. If he pass for the second time, the dealer can alter the trump, with the same penalty if he fail to score.

xiii. When trumps are led and you cannot follow suit, you must play the left bower if you have it, to win the trick.

The score is marked as in Ecarté, by each side with a two and three.

122. Bezique.—This fashionable game is played with two packs of cards, from which the twos, threes, fours, fives, and sixes, have been discarded. The sixty-four cards of both packs, shuffled well together, are then dealt out, eight to each player, by threes, twos, and threes; the seventeenth turned up for trump, and the rest left, face downwards, on the table. If the trump card be a seven, the dealer scores ten points. An incorrect deal or an exposed card necessitates a new deal, which passes to the other player. A trump card takes any card of another suit. Except trumping, the higher card, whether of the same suit or not, takes the trick-the ace ranking highest, the ten next, and then the king, queen, knave, nine, &c. When two cards of equal value are played, the first wins. Some players require the winning card to be of the same suit as that led, unless trumped. After each trick is taken. an additional card is drawn by each player from the top of the pack-the taker of the last trick drawing first, and so on till all the pack is exhausted, including the trump card. Players are not obliged to follow suit or trump until all the cards have been drawn from the pack. Tricks are of no value, except for the aces and tens they may contain. Tricks should not be looked at till the end of the deal, except by mutual consent. When a player plays without drawing, he must draw two cards next time, and his opponent When a player draws out scores ten. of turn, his opponent scores ten, if he has not drawn a card himself. When a player draws two cards instead of one, his opponent may decide which card is to be returned to the pack-it should not be placed at the top, but towards the middle of the pack. A player discovering his opponent holding more than eight cards, while he only holds eight, adds 100 to his score. Should both have more than their proper number there is no penalty, but each must play without drawing.

123. Mode of Playing. — i. Immediately after taking a trick, and then only, a player can make a Declaration; but he must do so before drawing another card. Only one Declaration can be made after each trick.

45

ii. If, in making a declaration, a player put down a wrong card or eards, either in addition to or in the place of any card or cards of that declaration, he is not allowed to score until he has taken another trick. Moreover, he must resume the cards, subject to their being called for as "faced" eards.

iii. The seven of trumps may be exchanged for the trump card, and for this exchange ten is scored. This exchange is made immediately after he has taken a trick, but he may make a declaration at the same time, the card exchanged not being used in such declaration.

iv. Whenever the seven of trumps is played, except in the last eight tricks, the player scores ten for it, no matter whether he wins the trick or not.

v. When all the cards are drawn from the pack, the players take up their eight cards. No more declarations can be made, and the play proceeds as at Whist, the ten ranking higher than the king, and the ace highest.

vi. In the last eight tricks the player is obliged to follow suit, and he must win the trick if possible, either by playing a higher eard, or, if he has not a card of the same suit, by playing a trump.

vii. A player who revokes in the last eight tricks, or omits to take when he can, forfeits the eight tricks to his opponent.

viii. The last trick is the thirtysecond, for which the winner scores ten.

The game may be varied by making the last trick the twenty-fourth—the next before the last eight tricks. It is an unimportant point, but one that should be agreed upon before the game is commenced.

ix. After the last eight tricks are played, each player examines his cards, and for each ace and ten that he holds he scores ten.

x. The non-dealer scores aces and tens first; and in case of a tie, the player scoring the highest number of points, less the aces and tens in the last deal, wins the game. If still a tie, the taker of the last trick wins.

xi. All cards played in error are liable to be called for as "faced" cards at

any period of the game, except during the last eight tricks.

xii. In counting forfeits a player may either add the points to his own score or deduct them from the score of his opponent.

1.24. Terms used in Bezique.—i. A Declaration is the exhibition on the table of any cards or combination of cards, as follows :—

ii. Bezique is the queen of spades and knave of diamonds, for which the holder scores 40 points.

A variation provides that when the trump is either spades or diamonds, Bezique may be queen of clubs and knave of hearts.

Bézique having been declared, may be again used to form Double Bézique two queens of spades and two knaves of diamonds. All four cards must be visible on the table together—500 points.

iii. Sequence is ace, ten, king, queen, and knave of trumps—250 points.

iv. Royal Marriage is the king and queen of trumps-40 points.

v. Common Marriage is the king and queen of any suit, except trumps— 20 points.

vi. Four accs are the accs of any suits -100 points.

vii. Four kings are the kings of any suits—80 points.

viii. Four Queens are the queens of any suits-60 points.

ix. Four knaves are the knaves of any suits-40 points.

125. Marriages, Sequences, &c.—i. The cards forming the declarations are placed on the table to show that they are properly scored, and the cards may thence be played into tricks as if in your hand.

ii. Kings and queens once married cannot be re-married, but can be used, while they remain on the table, to make up four kings, four queens, or a sequence.

iii. The king and queen used in a sequence cannot afterwards be declared as a royal marriage.

iv. If four knaves have been declared, the knave of diamonds may be used again for a bézique, or to complete a sequence. ∇ . If four aces have been declared, the ace of trumps may be again used to perfect a sequence.

vi. If the queen of spades has been married, she may be again used to form a bézique, and vice versa, and again for four queens.

vii. Playing the seven of trumps except in last eight tricks—10; exchanging the seven of trumps for the trump card—10; the last trick—10; each ace and ten in the tricks—at the end of each deal—10.

viii. The game is 1,000, 2,000, or 4,000 up. Markers are sold with the cards.

126. Forfeits at Bezique.—The following are Forfeits :—

i. For drawing out of turn, 10; for playing out of turn, 10; for playing without drawing, 10; for overdrawing, 100; for a revoke in the last eight tricks, all the eight tricks.

127. Cautions in Bezique. — In playing Bézique, it is best to keep your tens till you can make them count; to retain your sequence cards as long as possible; to watch your opponent's play; to declare a royal marriage previous to declaring a sequence or double bezique; to make sure of the last trick but one in order to prevent your opponent from declaring; to declare as soon as you have an opportunity.

128. Three-Handed Bezique.—i. The above rules hold good in the case of threehanded games—treble bézique counting 1,500. An extra pack of cards is required for the third other player; so that, in the case of three, the trump card is the twenty-fifth.

ii. The game is always played from left toright, the first player on the left of the dealer commencing. Three-handed bézique is sometimes played with two packs of eards, suppressing an eight, thus rendering them divisible by three.

129. Four-Handed Bezique.—I. Fourhanded Bézique may be played by partners decided either by choice or tutting. Partners sit opposite each other, one collecting the tricks of both, and the other keeping the score, or each may keep his own score, which is preferable.

ii. A player may make a declaration immediately after his partner has taken a trick, and may inquire of his partner if he has anything to declare, before drawing.

iii. Declarations must be made by each player separately, as in twohanded bézique.

iv. The above descriptions will serve to sufficiently acquaint the reader with the rules and modes of play adopted in this excellent game. Bézique is said to be of Swedish origin, and to have been introduced to English players through the medium of some Indian officers who had learned it of a Scandinavian comrade. Variations in the play occur in different companies. These, however, having been indicated above, need not be more particularly noted.

130. Napoleon.-This popular game is played by four, five, or six persons with a full pack of cards, which take the same value as in Whist. The object of the game is to make tricks, which are paid to or received from the dealer at a fixed rate, a penny or more a trick, as previously arranged. The deal being decided in the usual way, the pack is cut and five cards are dealt one at a time to each player, beginning at the left. After every round the deal passes. Each player looks at his cards, the one to the left of the dealer being the first to declare. When he thinks he can make two or three tricks he says, "I go two," or "I go three." The next may perhaps think he can make four tricks; and if the fourth believes he can do better he declares Napoleon, and undertakes to win the whole five tricks. The players declare or pass in the order in which they sit; and a declaration once made cannot be recalled. The game then proceeds. The first card played is the trump suit; and to win the trick, a higher card than that led in each suit must be played. The winner of the first trick leads for the second, and so on till each of the five

tricks are played out. Each player must follow suit, but he is not bound to head the trick or to trump. Each card as played remains face upwards on the table. Supposing the stake to be a penny a trick, the declarer, if he win all the tricks he declared, receives from each of his adversaries a penny for each of the declared tricks: but if he fail to win the required number, he pays to each of them a penny a trick. For Napoleon he receives double stakes from each player; but failing to win the five tricks, he pays them single stakes. The game, though simple, requires good judgment and memory to play it well. In some companies it is varied by the introduction of a Wellington, which is a superior call after the Napoleon, and takes triple stakes; or a Sedan, in which the player undertakes to lose all his tricks. This declaration takes precedence of all the others. Each player may Pass, or decline to make a declaration; and when all the players pass, the deal is Occasionally a pool or kitty void. is made by each dealer paying a half stake; or the players may purchase new cards from the pack. In either case, the pool is taken by the winner of the first Napoleon, or divided according to arrangement at the close of the play. The best play in Napoleon is not to win tricks, but to co-operate in defeating the declaring hand.

131. Picquet.—A game for two players, once very fashionable in France and of some repute in England; but now quite obsolete. Like Quadrille, it is encumbered with a vast number of rules and maxims, technical terms and calculations; all too long and tiresome for modern card-players.

132. Poker, or Draw Poker, a gambling game common in the United States. An elaboration of the old English game of Brag, which, like Blind Hookey and Baccarat, is purely one of chance, generally played by two or three sharpers opposed to three or four greenhorns. And, for these reasons, is unworthy a place in this volume.

133. Lansquenet. - This is a game for a large company, much played in France, where it is the custom to mix three, four, or more packs of cards together. In England it is played with one pack, after the following plan :- The dealer, who has rather an advantage, begins by shuffling the cards, and having them cut by any of He then deals two cards the party. on his left hand, turning them up; then one for himself, and a fourth, which he places in the middle of the table for the company, called the rejouissance. Upon this card any or all of the company, except the dealer, may stake their counter or money, either a limited or unlimited sum, as may be agreed on, which the dealer is obliged to answer, by staking a sum equal to the whole put upon it by different players. He continues dealing, and turning the cards upwards, one by one, till two of a sort appear: for instance, two aces, two deuces, &c., which, in order to separate, and that no person may mistake for single cards, he places on each side of his own carl; and as often as two, three, or the fourth card of a sort comes up, he always places them, as before, on each side of his own. Any single card the company have a right to take and put their money upon, unless the dealer's own card happens to be double, which often occurs by this eard being the same as one of the two cards which the dealer first of all dealt out on his left-hand. Thus he continues dealing till he brings either their cards, or his own. As long as his own card remains undrawn he wins; and whichever card comes up first, loses. If he draw or deal out the two cards on his left, which are called the handcards, before his own, he is entitled to deal again ; the advantage of which is no other than being exempted from losing when he draws a similar card to his own, immediately after he has turned up one for himself. This game is often played more simply without the rejouissance card, giving every person round the table a card to put his

48

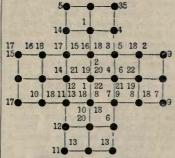
money on. Sometimes it is played by dealing only two cards, one for the dealer, and another for the company. -Generally Lansquenet is played with counters instead of money. With counters at (say) a penny a dozen, it is a lively and amusing game.

134. Quinze or Fifteen is played by two persons. The cards are shuffled by both players, and when they have cut for deal (which falls to the lot of him who cuts the lowest), the dealer has the liberty to shuffle them again. When this is done, the adversary cuts them; after which, the dealer gives one card to his opponent, and one to himself. Should the dealer's adversary not approve of his card, he is entitled to have as many cards given to him, one after the other, as will make fifteen, or come nearest to that number; which are usually given from the top of the pack: for example-if he should have a deuce, and draw a five, which amounts to seven, he must continue going on, in expectation of coming nearer to fifteen. If he draw an eight, which will make just fifteen, he, as being eldest hand, is sure of winning the game. But if he overdraw himself, and make more than fifteen, he loses, unless the dealer should happen to do the same; which circumstance constitutes a drawn game; and the stakes are consequently doubled. In this manner they persevere, until one of them has won the game, by standing and being nearest to fifteen. At the end of each game the cards are packed and shuffled, and the players again cut for deal. The advantage is invariably on the side of the elder hand.

135. Solitaire .- This is a game for one person, played on a board pierced with thirty-seven holes, in each one of which is placed a marble or peg The art or motive of the game is to remove one marble and then to shift the rest about, so as to bring the last marble to the hole whence the first was removed. One marble or man takes any other over which it can leap into a vacant hole beyond; or any number of | be fully informed as to its various

men in succession, so long as there is a hole into which it can go. An example of a game played will better explain the method, than any amount of verbal instruction.

Remove the marble from the centre hole; then bring the marble from 1 in the upper limb of the diagram, to the centre, jumping over and taking the piece between. By following the direction of the figures, it will be found that the last place arrived at will be the centre from which you started. With practice and patience the Solitaire player will be able to start from and return to any hole on the board.





Many variations of the game will suggest themselves as you proceed; but the above will suffice to show the plan and system of Solitaire.

136. Backgammon. - A game of mingled chance and skill, played on a board marked with points, and generally to be found inside the box draughtboard. The board has twenty-four points, coloured alternately red and blue; the implements of play are fifteen draught-men on each side, and the movements of the men are determined by the throw of two dice; each player being provided with a dice box and dies. It is an elaborate game to explain on paper, and would occupy too much space to be given in detail in this work. Those, however, who desire to Digitized by Microsoft

intricacies, may consult "Bohn's Handbook of Games," or the cheaper and more concise treatise by Captain Crawley.

137. Dominoes.—This game is played by two or four persons, with twenty-eight pieces of oblong ivory, plain at the back, but on the face divided by a black line in the middle, and indented with spots, from one to a double-six, which pieces are a doubleblank, acc-black, double-acce, deuceblank, deuce-ace, double-deuce, troisblank, trois-ace, trois-deuce, doubletrois, four-blank, four-ace, four-deuce, four-trois, double-four, five-blank, five-ace, five-deuce, five-trois, fivefour, double-five, six-blank, six-ace, six-deuce, six-trois, six-four, six-five, and double-six. Sometimes a double set is played with, of which double-nine is the highest.

138. Method of Play .- At the commencement of the game the dominoes are well mixed together, with their faces upon the table. Each player draws one, and if four play, those who choose the two highest are partners against those who take the two lowest. Drawing the latter also serves to determine who is to lay down the first piece-a Afterwards each great advantage. player takes seven pieces at random. The eldest hand having laid down one, the next must pair him at either end of the piece he may choose, according to the number of pips, or the blank in the compartment of the piece; but whenever any one cannot match the part, cither of the domino last put down, or of that unpaired at the other end of the row, then he says, "Go;" and the next is at liberty to play. Thus they play alternately, either until one party has played all his pieces, and thereby won the game, or till the game be blocked; that is, when neither party can play, by matching the pieces where unpaired at either end; then that player wins who has the smallest number of pips on the pieces remaining in his hand. It is to the advantage of every player to dispossess himself as early as possible of GIL.

the heavy pieces, such as a double-six, five, four, &c. Sometimes, when two persons play, they take each only three or five pieces, and agree to play or draw, i.e., when one cannot come in, or pair the pieces upon the board at the end unmatched, he draws from the pieces in stock till he find one to suit. There are various other ways of playing dominoes, but they are all dependent on the matching of the pips.

139. Quadrilles .- The First Set First Figure, Le Pantalon.-Right and Balancez to partners; turn left. partners. Ladies' chain. Half promenade; half right and left. (Four times.) - Second Figure, L'Eté. - Leading lady and opposite gentleman advance and retire; chassez to right and left: cross over to each other's places; chassez to right and left. Balancez and turn partners. (Four times.) Or Double L'Eté.-Both couples advance and retire at the same time; cross over: advance and retire again: cross to places. Balancez and turn partners. (Four times.) Third Figure, La Poule. -Leading lady and opposite gentleman cross over, giving right hands; recross, giving left hands, and fall in a line. Set four in a line; half promenade. Advance two, and retire (twice). Advance four, and retire; half right and left. (Four times.) Fourth Figure, Trenise.-The first couple advance and retire twice, the lady remaining on the opposite side ; the two ladies go round the first gentleman, who advances up the centre; balancez and turn hands. (Four times.) Fifth Figure, J.a Pastoralc.-The leading couple advance twice, leaving the lady opposite the The three advance and second time. rctire twice. The leading gentleman advance and set. Hands four half round; half right aud left.* (Four times) Sixth Figure, Galop Finale .--Top and bottom couples galopade quite round each other. Advance and retire; four advance again, and change the gentlemen. Ladies' chain. Ad-

* This or the Trenise must be omitted.

vance and retire four, and regain your partners in your places. The fourth time all galopade for an unlimited period. (Four times.) Or, All galopade or promenade, eight bars. Advar, four en galopade oblique, and retire, then half promenade, eight bars. Advancefour, retire, and return to places with the half promenade, eight bars. Ladies' chain, eight bars. Repeated by the side couples, then by the top and bottom, and lastly by the side couples, finishing with grand promenade.

In different companies the Quadrille varies slightly. For instance, in the last figure, sometimes called Flirtation, the four couples set in a circle, the gentlemen turn their partners, the ladies advance to the centre and retire; the gentlemen advance and retire; the gentlemen turn the ladies to the left and promenade: the whole figure being repeated four times.

140.-Lancers.-i. La Rose.-First gentleman and opposite lady advance and set-turn with both hands, retiring to places-return, leading outside ii. La -set and turn at corners. Lodoiska .- First couple advance twice, leaving the lady in the centre-set in the centre-turn to places-all advance in two lines-all turn partners. iii. La Dorset .- First lady advance and stop, then the opposite gentleman -both retire, turning round-ladies' hands across half round, and turn the opposite gentlemen with left handsrepeat back to places, and turn partners with left hands. iv. L'Etoile .-First couple set to couple at right - set to couple at left - change places with partners, and set, and pirouette to places-right and left with opposite couple. v. Les Lanciers.-The grand chain. The first couple advance and turn facing the top; then the couple at right advance behind the top couple; then the couple at left and the opposite couple do the same, forming two lines. All change places with partners and back again. The ladies turn in a line on the right, the gentlemen in a line on the left. Each

couple meet up the centre. Set in two lines, the ladies in one line, the gentlemen in the other. Turn partners to places. Finish with the grand chain.

141. The Caledonians.-First Figure.-The first and opposite couples hands across round the centre and back to places - set and turn partners. Ladies' chain. Half promenade — half right and left. Repeated by the side couples. Second Figure. - The first gentleman advance and retire twice. All set at corners, each lady passing into the next lady's place on the right. Promenade by all. Repeated by the other couples. Third Figure.-The first lady and opposite gentleman advance and retire, bending to each other. First lady and opposite gentleman pass round each other to places. First couple cross over, having hold of hands, while the opposite couple cross on the outside of themthe same reversed. All set at corners, turn, and resume partners. All ad-vance and retire twice, in a circle with hands joined - turn partners. Fourth Figure.- The first lady and opposite gentleman advance and stop; then their partners advance; turn partners to places. The four ladics move to right, each taking the next lady's place, and stop-the four gentlemen move to left, each taking the next gentleman's place, and stop-the ladies repeat the same to the right -then the gentlemen to the left. All join hands and promenade round to places, and turn partners. Repeated by the other couples. Fifth Figure .- The first couple promenade or waltz round inside the figure. The four ladies advance, join hands round, and retirethen the gentlemen perform the same -all set and turn partners. Chain figure of eight half round, and set. All promenade to places and turn partners. All change sides, join right hands at corners, and set-back again to places. Finish with grand promenade.-These three are the most admired of the quadrilles : the First Set invariably takes precedence of every other dance.

142. Spanish Dance.-Danced in a circle or a line by sixteen or twenty couples. The couples stand as for a Country Dance, except that the first gentleman must stand on the ladies' side, and the first lady on the gentlemen's side. First gentleman and second lady balancez to each other, while first lady and second gentleman do the same, and change places. First gentleman and partner balancez, while second gentleman and partner do the same, and change places. First gentleman and second lady balancez, while first lady and second gentleman do the same, and change places. First gentleman and second lady balancez to partners, and change places with them. All four join hands in the centre, and then change places, in the same order as the foregoing figure, four times. All four poussette, leaving the second lady and gentleman at the top, the same as in a Country Dance. The first lady and gentleman then go through the same figure with the third lady and gentleman, and so proceed to the end of the dance. This figure is sometimes danced in eight bars time, which not only hurries and inconveniences the dancers, but also ill accords with the music.

143. Waltz Cotillon. - Places the same as quadrille. First couple waltz round inside; first and second ladies advance twice and cross over, turning twice; first and second gentlemen do the same ; third and fourth couples the same; first and second couples waltz to places, third and fourth do the same ; all waltz to partners, and turn half round with both hands, meeting the next lady; perform this figure until in your places; form two side lines, all advance twice and cross over, turning twice; the same, returning; all waltz round ; the whole repeated four times.

144. La Galopade is an extremely graceful and spirited dance, in a continual chassez. An unlimited number may join; it is danced in couples, as waltzing.

145. The Galopade Quadrilles.-1st, Galopado.

sides the same. 3rd, Set and turn hands all eight. 4th, Galopade. 5th. Ladies' chain, sides the same. 6th, Set and turn partners all eight, 7th. Galopade. 8th, Tirois, sides the same, 9th, Set and turn partners all eight. 10th, Galopade. 11th, Top lady and bottom gentleman advance and retire. the other six do the same. 12th, Set and turn partners all eight. 13th. Galopade. 14th, Four ladies advance and retire, gentlemen the same. 15th, Double ladies' chain. 16th, Set and turn partners all eight. 17th, Galopade. 18th, Poussette, sides the same. 19th, Set and turn. 20th, Galopade waltz.

146. The Mazurka.-This dance is of Polish origin-first introduced into England by the Duke of Devenshire, on his return from Russia. It consists of twelve movements; and the first eight bars are played (as in quadrilles) before the first movement commences.

147. The Redowa Waltz is composed of three parts, distinct from each other. 1st, The Pursuit. 2nd, The waltz called Redowa. 3rd, The waltz à Deux Temps, executed to a peculiar measure, and which, by a change of the rhythm, assumes a new character. The middle of the floor must be reserved for the dancers who execute the promenade, called the pursuit, while those who dance the waltz turn in a circle about the room. The position of the gentleman is the same as for the waltz. The gentleman sets out with the left foot, and the lady with the right. In the pursuit the position is different, the gentleman and his partner face, and take each other by the hand. They advance or fall back at pleasure, and balance in advance and backwards. To advance, the step of the pursuit is made by a glissade forward, without springing, coupé with the hind foot, and jeté on it. You recommence with the other foot, and so on throughout. The retiring step is made by a sliding step of the foot backwards, without spring, jete with the front foot, and coupé with the one behind. It is ne-2nd, Right and left, cessary to advance well upon the siding

52

step, and to spring lightly in the two others, sur place, balancing equally in the pas de poursuite, which is executed alternately by the left in advance, and the right backwards. The lady should follow all the movements of her partner, falling back when he advances, and advancing when he falls back. Bring the shoulders a little forward at each sliding step, for they should always follow the movement of the leg as it advances or retreats; but this should not be too marked. When the gentleman is about to waltz, he should take the lady's waist, as in the ordinary waltz. The step of the Redowa, in turning, may be thus described. For the gentleman-jete of the left foot, passing before the lady. Glissade of the right foot behind to the fourth position aside—the left foot is brought to the third position behind-then the pas de basque is executed by the right foot, bringing it forward, and you recommence with the left. The pas de basque should be made in three very equal beats, as in the Mazurka. The lady performs the same steps as the gentleman, beginning by the pas de basque with the right foot. To waltz à deux temps to the measure of the Redowa, we should make each step upon each beat of the bar, and find ourselves at every two bars, the gentleman with his left foot forwards, and the lady with her right, that is to say, we should make one whole and one half step to every bar. The music is rather slower than for the ordinary waltz.

148. Valse Cellarius.—The gentleman takes the lady's left hand with his right, moving one bar to the left by glissade, and two hops on his left foot, while the lady does the same to the right, on her right foot; at the second bar they repeat the same with the other foot—this is repeated for sixteen bars; they then waltz sixteen bars, glssiade and two hops, taking care to occupy the time of two bars to get quite round. The gentleman now takes both hands of the lady, and makes the grand square—moving three bars to his left—at the fourth bar making two beats while turning the angle; his right foot is now moved forward to the other angle three bars—at the fourth, beat again while turning the angle; the same repeated for sixteen bars the lady having her right foot forward when the gentleman has his left foot forward; the waltz is again repeated; after which several other steps are introduced, but which must needs be seen to be understood.

149. Circular Waltz.—The dancers form a circle, then promenade during the introduction—all waltz sixteen bars —set, holding partner's right hand, and turn—waltz thirty-two bars—rest, and turn partners slowly—face partner and chassez to the right and left pirouette lady twice with the right hand, all waltz sixteen bars—set and turn—all form a circle, still retaining the lady by the right hand, and move round to the left, sixteen bars—waltz for finale.

150. Polka Waltzes .- The couples take hold of hands as in the usual waltz. First Waltz. The gentleman hops the left foot well forward, then back; and glissades half round. He then hops the right foot forward and back, and glissades the other half round. The lady performs the same steps, beginning with the right foot. Second. The gentleman, hopping, strikes the left heel three times against the right heel, and then jumps half round on the left foot; he then strikes the right heel three times against the left, and jumps on the right foot, completing the circle. The lady does the same steps with reverse feet. Third. The gentleman raises up the left foot, steps it lightly on the ground forward, then strikes the right heel smartly twice, and glissades half round. The same is then done with the other foot, The lady begins with the right foot.

151. Valse a Deux Temps.—This waltz contains, like the common waltz, three times, but differently divided. The first time consists of a gliding

53

54 AVERAGE WEIGHT OF MAN'S BRAIN, 31 LES. ; WOMAN'S, 2 LES. 11 OZ.

step; the second a chassez, including two times in one. A chassez is performed by bringing one leg near the other, then moving it forward, backward, right, left, and round. The gentleman begins by sliding to the left with his left foot, then performing a chassez towards the left with his right foot without turning at all during the first two times. He then slides backwards with his right leg, turning half round; after which he puts his left leg behind, to perform a chassez forward, turning then half round for the second The lady waltzes in the same time. manner, except that the first time she slides to the right with the right foot. and also performs the chassez on the right, and continues the same as the gentleman, except that she slides backwards with her right foot when the gentleman slides with his left foot to the left; and when the gentleman slides with his right foot backwards, she slides with the left foot to the left. To perform this waltz gracefully, care must be taken to avoid jumping, but merely to slide, and keep the knees slightly bent.

152. Circassian Circle.—The company is arranged in couples round the room—the ladies being placed on the right of the gentlemen,—after which, the first and second couples lead off the dance. Figure. Right and left, set and turn partners—ladies' chain, waltz. —At the conclusion, the first couple with fourth, and the second with the third couple, recommence the figure, and so on until they go completely round the circle, when the dance is concluded.

153. Polka.—In the polka there are but two principal steps, all others belong to fancy dances, and much mischief and inconvenience is likely to arise from their improper introduction into the ball-room. First step. The gentleman raises the left foot slightly behind the right, the right foot is then hopped with, and the left brought forward with a glissade. The lady commences with the right, jumps on the

left, and glissades with the right. The gentleman during his step has hold of the lady's left hand with his right. Second step. The gentleman lightly hops the left foot forward on the heel, then hops on the toe, bringing the left foot slightly behind the right. He then glissades with the left foot forward; the same is then done, commencing with the right foot. The lady dances the same step, only beginning with the right foot .- There are a variety of other steps of a fancy character, but they can only be understood with the aid of a master, and even when well studied, must be introduced with care. The polka should be danced with grace and elegance, eschewing all outre and ungainly steps and gestures, taking care that the leg is not lifted too high, and that the dance is not commenced in too abrupt a manner. Any number of couples may stand up, and it is the privilege of the gentleman to form what figure he pleases, and vary it as often as his fancy and taste may dictate. First Figure. Four or eight bars are devoted to setting forwards and backwards, turning from and towards your partner, making a slight hop at the commencement of each set, and holding your partner's left hand; you then perform the same step (forwards) all round the room. Second Figure. The gentleman faces his partner, and does the same step backwards all round the room, the lady following with the opposite foot, and doing the step forwards. Third Figure. The same as the second figure, only reversed, the lady stepping backwards, and the gentleman forwards, always going the same way round the room. Fourth Figure. The same step as figures two and three, but turning as in a waltz.

154. The Gorlitza is similar to the polka, the figures being waltzed through.

155. The Schottische.—The gentleman holds the lady precisely as in the polka. Beginning with the left foot, he

slides it forward, then brings up the right foot to the place of the left, slides the left foot forward, and springs or hops on this foot. This movement is repeated to the right. He begins with the right foot, slides it forward, brings up the left foot to the place of the right foot, slides the right foot forward again, and hops upon it. The gentleman springs twice on the left foot, turning half round; twice on the right foot; twice encore on the left foot, turning half round; and again twice on the right foot, turning half round. Beginning again, he proceeds as before. The lady begins with the right foot, and her step is the same in principle as the gentleman's. Vary, by a reverse turn; or by going in a straight fine round the room. Double, if you like, each part, by giving four bars to the first part, and four bars to the second part. The time may be stated as precisely the same as in the polka; but let it not be forgotten that La Schottische ought to be danced much slower.

156. Country Dances.—Sir Roger de Coverley.—First lady and bottom gentleman advance to centre, salute, and retire; first gentleman and bottom lady, same. First lady and bottom gentleman advance to centre, turn, and retire; first gentleman and bottom lady the same. Ladies promenade, turning off to the right down the room, and back to places, while gentlemen do the same, turning to the left; top couple remain at bottom; repeat to the end of dance.

157. La Polka Country Dances.— All form two lines, ladies on the right, gentlemen on the left. Figure. Top lady and second gentleman heel and toe (polka step) across to each other's place—second lady and top gentleman the same. Top lady and second gentleman retire back to places—second lady and top gentleman the same. Two couples polka step down the middle and back again—two first couples polka waltz. First couple repeat with the third couple, then with fourth, and so on to the end of dance. 158. The Highland Reel.—This dance is performed by the company arranged in parties of three, along the room in the following manner: a lady between two gentlemen, in double rows. All advance and retire—each lady then performs the reel with the gentleman on her right hand, and retires with the opposite gentleman to places—hands three round and back again—all six advance and retire then lead through to the next trio, and continue the figure to the end of the room. Adopt the Highland step, and music of three-part tune.

159. Terms used to Describe the Movements of Dances.

Balancez.-Set to partners.

Chaine Anglaise.—The top and bottom couples right and left.

Chaine Anglaise double.-The right and left double.

Chaine des Dames .- The ladies' chain.

Chaine des Dames double.—The ladies' chain double, which is performed by all the ladies commencing at the same time.

Chassez.—Move to the right and left.

Chassez croisez.—Gentlemen change places with partners, and back again.

Demie Chaine Anglaise.—The four opposite persons half right and left.

Demie Promenade.-All eight half promenade.

Dos-à-dos.—The two opposite persons pass round each other.

• Demie Moulinet.—The ladies all advance to the centre, giving hands, and return to places.

La Grande Chaine.—All eight chassez quite round, giving alternately right and left hands to partners, beginning with the right.

Le Grand Rond.—All join hands and advance and retire twice.

Pas d'Allemande. --- The géntlemen turn the partners under their arms.

Traversez.--- The two opposite persons change places.

of dance. Vis-â-vis.—The opposite partner.

160. Scandal-Live it down.

BHOULD envious tongues some malice frame, To soil and tarnish your good name, Live it down !

Grow not disheartened; 'tis the lot Of all men, whether good or not: Live it down !

Rail not in answer, but be calm ; For silence yields a rapid balm : Live it down !

Go not among your friends and say, Evil hath fallen on my way:

Live it down !

Far better thus yourself alone To suffer, than with friends bemoan The trouble that is all your own : Live it down !

What though men evil call your good ! So CHRIST Himself, misunderstood, Was nailed unto a cross of wood ! And now shall you for lesser pain, Your inmost soul for ever staln, By rendering evil back again ?

Live It down !

161. Errors in Speaking .--There are several kinds of errors in speaking. The most objectionable of them are those in which words are employed that are unsuitable to convey the meaning intended. Thus, a person wishing to express his intention of going to a given place, says, "I propose going," when, in fact, he purposes going. The following affords an amusing illustration of this class of error :---A venerable matron was speaking of her son, who, she said, was quite stage-struck. "In fact," remarked the old lady, "he is going to a premature performance this evening !" Considering that most amateur performances are premature, it cannot be said that this word was altogether misapplied; though, evidently, the maternal intention was to convey quite another meaning.

162. Other Errors Arise from the substitution of sounds similar to the words which should be employed; that is, spurious words instead of genuine ones. Thus, some people say "renumerative," when they mean "renumerative." A nurse, recommending her mistress to have a perambulator for her child, advised her to purchase a praemputator !

163. Other Errors are Oceasioned by imperfect knowledge of the Eng...... grammar: thus, many people say, "Between you and I," instead of "Between you and me." And there are numerous other departures from the rules of grammar, which will be pointed out hereafter.

164. By the Misuse of the Adjective: "What beautiful butter!" "What a nice landscape!" They should say, "What a beautiful landscape!" "What nice butter!" Again, errors are frequently occasioned by the following causes:—

165. By the Mispronunciation of Words. Many persons say pronounciation instead of pronunciation; others say pro-nun'-she-a-shun, instead of pro-nun-ce-a-shun.

166. By the Misdivision of Words and syllables. This defect makes the words an ambassador sound like a nambassador, or an adder like a nadder

167. By Imperfect Enunciation, as when a person says hebben for heaven, ebber for ever, jocholate for chocolate, &c.

168. By the Use of Provincialisms, or words retained from various dialects, of which we give the following examples :---

169. Cambridgeshire, Cheshire, Suffolk, &o.—Foyne, twoyne, for fine, twine; ineet for night; a-mon for man; poo for pull.

170. Cumberland, Scotland, &c.— Cuil, bluid, for *eool*, *blood*; spwort, seworn, whoam, for *sport*, *scorn*, *home*; a-theere for *there*; *ë*-reed, seeven, for *red*, *sceven*; bleedin' for *bleeding*; hawf for *half*; saumon for *salmon*.

for half; saumon for salmon. 171. Devonshire, Cornwall, &c.— F-vind for find; fet for fetch; wid for with; zee for see; tudder for the other; drash, droo, for thrash, and through; gewse for goose, &c.

172. Essex, London, &c.--V-wiew

for view; vent for went; vite for white; ven for when; vot for what. Londoners are also prone to say Toosday for Tuesday; noomerous for numerous; noospaper for newspaper, &c.

173. Hereford, &c. : — Clom for *climb*; hove for *heave*; puck for *pick*; rep for *reap*; sled for *sledge*.

174. Leicestershire, Lincolnshire, Lancashire, &c.-Housen for houses; a-loyne for lane; mon for man; thik for this; brig for bridge; thack, pick, for thatch, pitch.

175. Yorkshire, &c. — Foyt for foot; foight for fight; o-noite, foil, eoil, hoil, for note, foal, coal, hole; loyne for lane; o-nooin, gooise, fooil, tooil, for noon, goose, fool, tool; spwort, seworn, whoam, for sport, scorn, home; g-yet for gate.

for sport, scorn, home; g-yet for gate. 176. Examples of Provincial Dialects.— The following will be found very anusing :—

177. The Cornish Schoolboy .- An ould man found, one day, a young gentleman's portmantle, as he were a going to es dennar; he took'd et en and gived et to es wife, and said, "Mally, here's a roul of lither, look, see, I suppoase some poor ould shoemaker or other have los'en; tak'en, and put'en a top of the teaster of tha bed; he'll be glad to hab'en agin sum day, I dear say." The ould man, Jan, that was es neame, went to es work as before. Mally then opened the portmantle, and found en et three hunderd pounds. Soon after thes, the ould man not being very well, Mally said, "Jan, I'ave saaved away a little money, by the bye, and as thee caan't read or write, thee shu'st go to scool " (he were then nigh threescore and ten). He went but a very short time, and comed hoam one day and said, "Mally, I waint go to scool no more, 'caase the childer do be laffen at me: they can tell their letters, and I caan't tell my A, B, C, and I wud rayther go to work agen." "Do as thee wool," ses Mally. Jan had not been out many days, afore the young gentleman came by that lost the portmantle, and said, "Well, my ould man, did'ee see or hear tell o' sich a thing as a portmantle?" "Portmantle, sar, was't that un, sumthing like thickey?" (pointing to one behind es saddle). I vound one the t'othet day zackly like that." "Where es et?" "Come along, I carr'd'en and gov'ent o my ould'ooman, Mally; thee sha't av'en, nevr vear. —Mally, where es that roul of lither I broft en tould thee to put en a top o' the teaster of the bed, afore I go'd to scool?" "Drat thee emperance," said the young gentleman; "thee art bewattled; that were afore I were born." So he druv'd off, and left all the three hunderd pounds with Jan and Mally.

178. Yorkshire.—Men an' women is like so monny cards, played wi' be two oppoanents, Time an' Eternity: Time gets a gam' noo an' then, and hez t' pleasure o' keepin' his cards for a bit, bud Eternity's be far t'better hand, an' proves, day be day, an' hoor be hoor, 'at he's winnin incalcalably fast.—"Hoo sweet, hoo varry sweet is life!" as t' flee said when he wur stuck i' treacle!

179. Effect of Provincialisms. — Persons bred in these localities, and in Ireland and Scotland, retain more or less of their provincialisms; and, therefore, when they move into other districts, they become conspicuous for their peculiarities of speech. Often they appear vulgar and uneducated, when they are not so. It is, therefore, desirable for all persons to approach the recognised standard of correctness as nearly as possible.

180. Correction of Errors in Speaking.-To correct these errors by a systematic course of study would involve a closer application than most persons could afford, and require more space than we can devote to the subject. We will therefore give numerous Rules and Hints, in a concise and simple form, which will be of great assistance to inquirers. These Rules and Hints will be founded upon the authority of scholars, the usages of the bar, the pulpit, and the senate, and the authority of societies formed for the Digitized by Microsoft

purpose of collecting and diffusing knowledge pertaining to the language of this country.

181. Rules and Hints for Correct Speaking .- 1. Who and whom are used in relation to persons, and which in relation to things. But it was once common to say, "the man which." This should now be avoided. It is now usual to say, "Our Father who art in heaven," instead of "which art in heaven."

2. Whose is, however, sometimes applied to things as well as to persons. We may therefore say, "The country whose inhabitants are free." Grammarians differ in opinion upon this subject, but general usage justifies the rule.

3. Thou is employed in solemn discourse, and you in common language. Ke (plural) is also used in serious addresses, and you in familiar language.

4. The uses of the word It are various, and very perplexing to the uneducated. It is not only used to imply persons, but things, and even ideas, and therefore, in speaking or writing, its assistance is constantly required. The perplexity respecting this word arises from the fact that in using it in the construction of a long sentence, sufficient eare is not taken to ensure that when it is employed it really points out or refers to the object intended. For instance, "It was raining when John set out in his eart to go to the market, and he was delayed so long that it was over before he arrived." Now what is to be understood by this sentence? Was the rain over? or the market? Either or both might be inferred from the construction of the sentence, which, therefore, should be written thus :---" It was raining when John set out in his cart to go to the market, and he was delayed so long that the market was over before he arrived.

5. Rule.-After writing a sentence always look through it, and see that wherever the word It is employed, it refers to or earries the mind back to the object which it is intended to point out.

6. The general distinction between This and That may be thus defined : this denotes an object present or near, in time or place, that something which is absent.

7. These refers, in the same manner, to present objects, while those refers to things that are remote.

8. Who changes, under certain conditions, into whose and whom. But that and which always remain the same.

9. That may be applied to nouns or subjects of all sorts; as, the girl that went to school, the dog that bit me, the ship that went to London, the opinion that he entertains.

10. The misuse of these pronouns gives rise to more errors in speaking and writing than any other cause.

11. When you wish to distinguish between two or more persons, say, "Which is the happy man?"-not who-" Which of those ladies do you admire ?"

12. Instead of "Who do you think him to be?"-say, "Whom do you think him to be?"

13. Whom should I see?

14. To whom do you speak ?

15. Who said so ?

16. Who gave it to you ?17. Of whom did you procure them ?

18. Who was he?

19. Who do men say that I am?

20. Whom do they represent me to be?*

21. In many instances in which who is used as an interrogative, it does not become whom ; as " Who do you speak to ?" " Who do you expect ?" " Who is she married to ?" "Who is this reserved for?" "Who was it made by?" Such sentences are found in the writings of our best authors, and it would be presumptuous to consider them as ungrammatical. If the word

* Persons who wish to become well ac-quainted with the principles of English Grammar by an easy process, are recom-mended to procure "The Useful Gram-mar," price 3d., published by Houlston and Sons.

whom should be preferred, then it would be best to say, "For whom is this reserved?" &c.

22. Instead of "After which hour," say "After that hour."

23. Self should never be added to his, their, mine, or thine.

24. Each is used to denote every individual of a number.

25. Every denotes all the individuals of a number.

26. Either and or denote an alternative: "I will take either road, at your pleasure;" "I will take this or that."

27. Neither means not either; and nor means not the other.

28. Either is sometimes used for each—"Two thieves were crucified, on either side one."

29. "Let each esteem others as good as themselves," should be, "Let each esteem others as good as himself."

30. "There are bodies *each* of which *are* so small," should be, "each of which *is* so small."

31. Do not use double superlatives, such as most straightest, most highest, most finest.

32. The term *worser* has gone out of use; but *lesser* is still retained.

33. The use of such words as chiefest, extremest, &c., has become obsolete, because they do not give any superior force to the meanings of the primary words, chief, extreme, &c.

34. Such expressions as more impossible, more indispensable, more universal, more uncontrollable, more unlimited, &c., are objectionable, as they really enfeeble the meaning which it is the object of the speaker or writer to strengthen. For instance, impossible gains no strength by rendering it more impossible. This class of error is common with persons who say, "A great large house," "A great big animal," "A little small foot," "A tiny little hand."

35. Here, there, and where, originally denoting place, may now, by common consent, be used to denote other meanings; such as, "There I

agree with you," "Where we differ," "We find pain where we expected pleasure," "Here you mistake me."

36. Hence, whence, and thence, denoting departure, &c., may be used without the word from. The idea of from is included in the word whence therefore it is unnecessary to say "From whence."

37. Hither, thither, and whither, denoting to a place, have generally been superseded by here, there, and where. But there is no good reason why they should not be employed. If, however, they are used, it is unnecessary to add the word to, because that is implied—" Whither are you going?" "Where are you going?" Each of these sentences is complete. To say, "Where are you going to?" is redundant.

38. Two negatives destroyeach other, and produce an affirmative. "Nor did he not observe them," conveys the idea that he did observe them.

39. But negative assertions are allowable. "His manners are not unpolite," which implies that his manners are, in some degree, marked by politeness.

40. Instead of "I had rather walk," say "I would rather walk."

41. Instead of "I had better go," say "It were better that I should go."

42. Instead of "I doubt not but I shall be able to go," say "I doubt not that I shall be able to go."

43. Instead of "Let you and I," say "Let you and me."

44. Instead of "I am not so tall as him," say "I am not so tall as he."

45. When asked "Who is there?" do not answer "Me," but "I."

46. Instead of "For you and I," say "For you and me."

say "For you and me." 47. Instead of "Says I," say "I said."

48. Instead of "You are taller than me," say "You are taller than I."

49. Instead of "I ain't," or "I arn't," say "I am not."

50. Instead of "Whether I Le

present or no," say "Whether I be present or not."

51. For "Not that I know on," say "Not that I know."

52. Instead of "Was I to do so," say "Were I to do so."

53. Instead of "I would do the same if I was him," say "I would do the same if I were he.

54. Instead of "I had as lief go myself," say "I would as soon go myself," or "I would rather."

55. It is better to say "Bred and born," than "Born and bred."

56. It is better to say "Six weeks ago," than "Six weeks back."

57. It is better to say "Since which time," than "Since when."

58. It is better to say "I repeated it," than "I said so over again."

59. It is better to say "A physician," or"A surgeon," than "A medical man."

60. Instead of "He was too young to have suffered much," say "He was too young to suffer much."

61. Instead of "Less friends," say " Fewer friends." Less refers to quantity."

62. Instead of "A quantity of people," say "A number of people."

63. Instead of "He and they we know," say "Him and them."

64. Instead of "As far as I can see," say "So far as I can see."

65. Instead of "If I am not mis-

taken," say "If I mistake not." 66. Instead of "You are mistaken," say "You mistake."

67. Instead of "What beautiful tea!" say "What good tea!" 68. Instead of "What a nice pros-

pect ! " say "What a beautiful pros-pect ! "

69. Instead of "A new pair of gloves," say "A pair of new gloves."

70. Instead of saying "He belongs to the house," say "The house belongs to him."

71. Instead of saying "Not no such thing," say " Not any such thing."

72. Instead of "I hope you'll think nothing on it," say "I hope you'll think nothing of it."

73. Instead of "Restore it back to me," say "Restore it to me."

74. Instead of "I suspect the veracity of his story," say "I doubt the truth of his story."

75. Instead of "I seldom or ever see him," say "I seldom see him."

76. Instead of "Rather warmish," or "A little warmish," say "Rather warm."

77. Instead of "I expected to have found him," say "I expected to find him."

78. Instead of "Shay," say" Chaise."

79. Instead of "He is a very rising person," say "He is rising rapidly."

80. Instead of "Who learns you musie ?" say "Who teaches you music ?"

81. Instead of "I never sing whenever I can help it," say "I never sing when I can help it."

82. Instead of "Before I do that I must first ask leave," say "Before I do that I must ask leave."

83. Instead of "To get over the difficulty," say "To overcome the diffi-culty."

84. The phrase "get over" is in many cases misapplied, as, to "get over a person," to "get over a week," to "get over an opposition."

85. Instead of saying "The observation of the rule," say "The observance of the rule."

86. Instead of "A man of eighty years of age," say "A man eighty years old."

87. Instead of "Here lays his honoured head," say "Here lies his ho-

88. Instead of "He died from negligence," say "He died through neglect," or "in consequence of neglect."

89. Instead of "Apples are plenty," say "Apples are plentiful." 90. Instead of "The latter end of

the year," say "The end, or the close of the year."

91. Instead of "The then government," say "The government of that age, or century, or year, or time."

92. Instead of "For ought I know," say "For aught I know."

93. Instead of "A couple of chairs," say "Two chairs."

94. Instead of "Two couples," say "Four persons."

95. But you may say "A married couple," or, "A married pair," or, "A couple of fowls," &c., in any case where one of each sex is to be understood.

96. Instead of "They are united together in the bonds of matrimony," say "They are united in matrimony," or, "They are married."

97. instead of "We travel slow," say "We travel slowly."

'98. Instead of "He plunged down into the river," say "He plunged into the river."

99. Instead of "He jumped from off of the scaffolding," say "He jumped off from the scaffolding."

100. Instead of "He came the last of all," say "He came the last."

101. Instead of "universal," with reference to things that have any limit, say "general;" "generally approved," instead of "universally approved;" "generally beloved," instead of "universally beloved."

102. Instead of "They ruined one another," say "They ruined each other."

103. Instead of "If in case I succeed," say "If I succeed."

104. Instead of "A large enough room," say "A room large enough."

105. Instead of "This villa to let," say "This villa to be let."

106. Instead of "I am slight in comparison to you," say "I am slight in comparison with you."

107. Instead of "I went for to see him," say "I went to see him."

108. Instead of "The cake is all eat up," say "The cake is all eaten."

109. Instead of "It is bad at the best," say "It is very bad."

best," say "It is very bad." 110. Instead of "Handsome is as handsome does," say "Handsome is who handsome does."

111. Instead of "As I take it," say "As I see," or, "As I understand it."

112. Instead of "The book fell on the floor," say "The book fell to the floor."

113. Instead of "His opinions are approved of by all," say "His opinions are approved by all."

114. Instead of "I will add one more argument," say "I will add one argument more," or "another argument."

115. Instead of "Captain Reilly was killed by a bullet," say "Captain Reilly was killed with a bullet."

116. Instead of "A sad curse is war," say "War is a sad curse."

117. Instead of "He stands six foot high," say "He measures six feet," or "His height is six feet."

118. Instead of "I go every now and then," say "I go often, or frequently."

119. Instead of "Who finds him in clothes," say "Who provides him with clothes,"

120. Say "The first two," and "the last two," instead of "the *two first*," "the two last;" leave out all expletives, such as "of all," "first of all," "last of all," "best of all," &c., &c.

121. Instead of "His health was drank with enthusiasm," say "His health was drunk enthusiastically."

122. Instead of "*Except* I am prevented," say "Unless I am prevented."

123. Instead of "In its primary sense," say "In its primitive sense."

124. Instead of "It grieves me to see you," say "I am grieved to see you."

125. Instead of "Give me them papers," say "Give me those papers." 126. Instead of "Those papers I

126. Instead of "*Those* papers I hold in my hand," say "These papers I hold in my hand."

127. Instead of "I could scarcely imagine but what," say "I could scarcely imagine but that."

128. Instead of "He was a man notorious for his benevolence," say "He was noted for his benevolence."

129. Instead of "She was a woman celebrated for her crimes," say "She was notorious on account of her crimes."

130. Instead of "What may your name be?" say "What is your name?"

131. Instead of "Bills are requested not to be stuck here," say "Billstickers are requested not to stick bills here."

132. Instead of "By smoking it often becomes habitual," say "By smoking often it becomes habitual."

133. Instead of "I lifted it up," say "I lifted it."

134. Instead of "It is equally of the same value," say "It is of the same value," or "equal value." 135. Instead of "I knew it previous

135. Instead of "I knew it *previous* to your telling me," say "I knew it previously 'o your telling me."

136. Instead of "You was out when I called," say "You were out when I called."

137. Instead of "I thought I should have won this game," say "I thought I should win this game."

138. Instead of "*This* much is certain," say "Thus much is certain," or, "So much is certain."

139. Instead of "He went away as it may be yesterday week," say "He went away yesterday week."

140. Instead of "He came the Saturday as it may be before the Monday," specify the Monday on which he came.

141. Instead of "Put your watch in your pocket," say "Put your watch into your pocket."

142. Instead of "He has got riches," say "He has riches."

143. Instead of "Will you set down?" say "Will you sit down?"

144. Instead of "The hen is setting," say "The hen is sitting."

145. Instead of "It is raining very hard," say "It is raining very fast."

146. Instead of "No thankee," say "No thank you."

147. Instead of "I cannot do it without farther means," say "I cannot do it without further means."

148 Instead of "No sooner but," or "No other but," say "than."

149. Instead of "Nobody else but her," say "Nobody but her."

150. Instead of "He fell down from

the balloon," say "IIe fell from the balloon."

151. Instead of "He rose up from the ground," say "He rose from the ground."

152. Instead of "These kind of oranges are not good," say "This kind of oranges is not good."

153. Instead of "Somehow or another," say "Somehow or other."

154. Instead of "Undeniable references required," say "Unexceptionable references required."

155. Instead of "I cannot rise sufficient funds," say "I cannot raise sufficient funds."

156. Instead of "I cannot raise so early in the morning," say "I cannot rise so early in the morning."

157. Instead of "Well, I don't know," say "I don't know."

158. Instead of "*Will* I give you some more tea?" say "Shall I give you some more tea?"

159. Instead of "Oh dear, what will I do?" say "Oh dear, what shall I do?"

160. Instead of "I think indifferent of it," say "I think indifferently of it."

161. Instead of "I will send it conformable to your orders," say "I will send it conformably to your orders."

162. Instead of "Give me a few broth," say "Give me some broth."

163. Instead of "*Her* said it was hers," say "She said it was hers."

164. Instead of "To be given away gratis," say "To be given away."

165. Instead of "Will you enter in?" say "Will you enter?"

166. Instead of "*This* three days or more," say "These three days or more."

167. Instead of "He is a bad grammarian," say "He is not a grammarian."

168. Instead of "We accuse him for," say "We accuse him of."

169. Instead of "We acquit him from," say "We acquit him of."

170. Instead of "I am averse from that," say "I am averse to that."

171. Instead of "I confide on you," rom say "I confide in you."

62

172. Instead of "I differ with you," say "I differ from you."

173. Instead of "As soon as ever," say "As soon as."

174. Instead of "The very best," or "The very worst," say "The best or the worst."

175. Instead of "A winter's morning," say "A winter morning," or "A wintry morning."

176. Instead of "Fine morning, this morning," say "This is a fine morning."

177. Instead of "How do you do?" say "How are you?"

178. Instead of "Not so well as I could wish," say "Not quite well."

179. Avoid such phrases as "No great shakes," "Nothing to boast of," "Down in my boots," "Suffering from the blues." All such sentences indicate vulgarity.

180. Instead of "No one cannot prevail upon him," say "No one can prevail upon him."

181. Instead of "No one hasn't called," say "No one has called."

182. Avoid such phrases as "If I was you," or even, "If I were you." Better say, "I advise you how to act."

183. Instead of "You have a *right* to pay me," say "It is right that you should pay me."

184. Instead of "I am going on a tour," say "I am about to take a tour," or "going."

185. Instead of "I am going over the bridge," say "I am going across the bridge."

186. Instead of "He is coming here," say "He is coming hither."

187. Instead of "He lives opposite to the square," say "He lives opposite to the square."

188. Instead of "He belongs to the Reform Club," say "He is a member of the Reform Club."

189. Avoid such phrases as "I am up to you," "I'll be down upon you," "Cut," or "Mizzle."

190. Instead of "I should just think I could," say "I think I can."

191. Instead of "There has been a

good deal," say "There has been much."

192. Instead of "Following up a principle," say "Guided by a principle."

193. Instead of "Your obedient, humble servant," say "Your obedient," or, "Your humble servant."

194. Instead of saying "The effort you are making for meeting the bill," say "The effort you are making to meet the bill."

195. Instead of saying "It shall be submitted to investigation and inquiry," say "It shall be submitted to investigation," or "to inquiry."

196. Dispense with the phrase "Conceal from themselves the fact;" it suggests a gross anomaly.

197. Never say "Pure and unadulterated," because the phrase embodies a repetition.

198. Instead of saying "Adequate for," say "Adequate to."

199. Instead of saying "A surplus over and above," say "A surplus."

200. Instead of saying "A lasting and permanent peace," say "A permanent peace."

201. Instead of saying "I left you behind at London," say "I left you behind me at London."

202. Instead of saying "Has been followed by immediate dismissal," say "Wasfollowed by immediate dismissal."

203. Instead of saying "Charlotte was met with Thomas," say "Charlotte was met by Thomas." But if Charlotte and Thomas were walking together, "Charlotte and Thomas were met by," &c.

204. Instead of "It is strange that no author should *never* have written," say "It is strange that no author should ever have written."

205. Instead of "I won't never write," say "I will never write."

206. To say "Do not give him no more of your money," is equivalent to saying "Give him some of your money." Say "Do not give him any of your money."

207. Instead of saying "They are not what nature designed them," say "They are not what nature designed them to be."

208. Instead of "By this means," say "By these means."

209. Instead of saying "A beautiful seat and gardens," say "A beautiful seat and its gardens."

210. Instead of "All that was wanting," say "All that was wanted."

211. Instead of saying "I had not the pleasure of hearing his sentiments when I wrote that letter," say "I had not the pleasure of having heard," &c.

212. Instead of "The quality of the apples were good," say "The quality of the apples was good."

213. Instead of "The want of learning, courage, and energy are more visible," say "Is more visible." 214. Instead of "We are conversant

about it," say "We are conversant with it."

215. Instead of "We called at William," say "We called on William."

216. Instead of "We die for want," say "We die of want."

217. Instead of "He died by fever," say "He died of fever."

218. Instead of "I enjoy bad health," say "My health is not good."

219. Instead of "Either of the three," say "Any one of the three."

220. Instead of "Better nor that," say "Better than that."

221. Instead of "We often think on you," say "We often think of you."

222. Instead of "Though he came, I did not see him," say "Though he came, yet I did not see him."

223. Instead of "Mine is so good as yours," say " Mine is as good as yours."

224. Instead of "He was remarkable handsome," say "He was remarkably handsome."

225. Instead of "Smoke ascends up the chimney," say "Smoke ascends the chimney."

226. Instead of "You will some day be convinced," say "You will one day be convinced."

227. Instead of saying "Because I don't choose to," say " Because I would rather not."

228. Instead of "Because why?" say "Why?"

229. Instead of "That there boy," say "That boy."

230. Instead of "Direct your letter to me," say "Address your letter to me."

231. Instead of "The horse is not much worth," say "The horse is not worth much."

232. Instead of "The subject-matter of debate," say "The subject of debate."

233. Instead of saying "When he was come back," say "When he had come back."

234. Instead of saying "His health has been shook," say "His health has been shaken."

235. Instead of "It was spoke in my presence," say "It was spoken in my presence."

236. Instead of "Very right," or "Very wrong," say "Right," or "Wrong."

237. Instead of "The mortgager paid him the money," say "The mortgagce paid him the money." The mortgagee lends; the mortgager borrows.

238. Instead of "This town is not as large as we thought," say "This town is not so large as we thought."

239. Instead of "I took you to be another person," say "I mistook you for another person."

240. Instead of "On either side of the river," say "On each side of the river."

241. Instead of " There's fifty," say "There are fifty."

242. Instead of "The best of the two," say "The better of the two."

243. Instead of "My clothes have become too small for me," say "I have grown too stout for my clothes."

244. Instead of "Is Lord Lytton in ?" say "Is Lord Lytton within ?"

245. Instead of "Two spoonsful of physic," say "Two spoonfuls of physic." 246. Instead of "He must not do Instead of "Two spoonsful of

it." say "He need not do it."

247. Instead of "She said, says she," say "She said."

248. Avoid such phrases as "I said, says I," "Thinks I to myself, thinks I," &c.

249. Instead of "I don't think so," say "I think not."

250. Instead of "He was in eminent danger," say "He was in imminent danger."

251. Instead of "The weather is hot," say "The weather is very warm."

252. Instead of "I sweat," say "I perspire."

253. Instead of "I only want two shillings," say "I want only two shillings."

254. Instead of "Whatsomever," always take care to say "Whatever," or "Whatsoever."

255. Avoid such exclamations as "God bless me !" "God deliver me !" "By God ! "By Gor'!" "My Lor'!" "Upon my soul," &c., which are vulgar on the one hand, and savour of impiety on the other, for—

256. "Thou shalt not take the name of the Lord thy God in vain."

182. Pronunciation.—Accent is a particular stress or force of the voice upon certain syllables or words. This mark' in printing denotes the syllable upon which the stress or force of the voice should be placed.

183. A Word may have more than one Accent. Take as an instance aspiration. In uttering this word we give a marked emphasis of the voice upon the first and third syllables, and therefore those syllables are said to be accented. The first of these accents is less distinguishable than the second, upon which we dwell longer, therefore the second accent in point of order is called the primary, or chief accent of the word.

184. When the full Accent falls on a Vowei, that vowel should have a long sound, as in *vo'cal*: but when it falls on or after i consonant, the preceding vowel has a ghort sound, as in hab'it. 185. To obtain a Good Knowledge of Pronunciation, it is advisable for the reader to listen to the examples given by good speakers, and by educated persons. We learn the pronunciation of words, to a great extent, by *imitation*, just as birds acquire the notes of other birds which may be near them.

186. But it will be very important to bear in mind that there are many words having a double meaning or application, and that the difference of meaning is indicated by the difference of the accent. Among these words, nouns are distinguished from *verbs* by this means: nouns are mostly accented on the first syllable, and *verbs* on the last.

187. Noun signifies Name; nouns are the names of persons and things, as well as of things not material and palpable, but of which we have a conception and knowledge, such as courage, firmness, goodness, strength; and verbs express actions, movements, &c. If the word used signifies that anything has been done, or is being done, or is, or is to be done, then that word is a verb.

188. Thus, when we say that anything is "an in 'sult," that word is a noun, and is accented on the first syllable; but when we say he did it "to insult' another person," the word insult' implies acting, and becomes a rerb, and should be accented on the last syllable. The effect is, that, in speaking, you should employ a different pronunciation in the use of the same word, when uttering such sentences as these :--- "What an in'sult!" "Do you mean to insult' me?" In the first sentence the stress of voice must be laid upon the first syllable, in', and in the latter case upon the second syllable, sult'.

189. Meaning varied by Accentuation.—A list of nearly all the words that are liable to this variation is given in the following page. It will be noticed that those in the first column, having the accent on the first syllable, are mostly nouns; and that those in the second column, which have the accent on the second and final syllable, are mostly verbs :—

ALE USED AS A BEVERAGE 404 YEARS B.C.

Noun, Sc.	Verb, &c.	Noun, Se.	Verb, &c.	Noun, Sc.	Verb, Sc.
Ab' ject	abject	Con'trast	contrast'	In'lay	inlay
Ab'sent	absent'	Con'verse	converse'	In'sult	· Insult'
Ab'stract	abstract'	Con'vert	convert'	Ob'ject	object/
Ac'cent	accent'	Con'vict	convict'	Out'leap	outleap'
Af'fix	affix'	Con'voy	convoy'	Per'fect	perfect'
As'pect	aspect'	De'crease	decrease'	Per'fume	perfume'
At'tribute	attribute'	Des'cant	descant'	Per'mit	permit'
Aug'ment	augment"	Des'ert	desert'	Prc'fix	prefix'
Au'gust	august'	De'tail	detail'	Pre'mise	premise'
Bom'bard	bombard'	Di'gest	digest'	Pre'sage	presage'
Col'league	colleague'	Discord	discord'	Pres'ent	present'
Col'lect	collect'	Discount	discount'	Prod'uce	produce'
Com'ment	comment'	Ef'flux	efflux'	Proj'ect	project'
Com'pact	eompact'	Es'cort	escort'	Prot'est	protest'
Com'plot	complot'	Es'say	essay'	Reb'el	rebel'
Com'port	comport'	Ex'ile	exile'	Rec'ord	record'
Com'pound	compound'	Ex'port	export'	Ref'ure	refuse'
Com'press	compress'	Ex'tract	extract'	Re'tall	retail'
Con'cert	concert'	Fer'ment	ferment'	Sub'ject	subject'
Con'erete	concrete'	Fore'cast	forecast'	Su'pine	supine'
Con'duct	conduct'	Fore'taste	foretaste'	Sur'vey	survey'
Con'fine	confine'	Fre'quent	frequent'	Torment	torment'
Con'flict	conflict'	Im'part	impart'	Tra'ject	traject'
Con'serve	conserve'	Im'port	import'	Trans'fer	transfer'
Con'sort	consort'	Im'press	impress'	Trans'port	transport'
Con'test	contest'	Im'print	imprint'	Un'dress	undress'
Con'text	context'	In'cense	Incense'	Up'cast	upcast'
Con'tract	contract'	In'crease	increase'	Up'start	upstart'

190. Cement' is an Exception to the above rule, and should always be accented on the last syllable. So also the word Consols'.

66

191. Hints to "Cockney Speakers." —The most objectionable error of the Cockney, that of substituting the v for the w, and vice versá, is, we believe, pretty generally abandoned. Such sontences as "Are you going to Vest Vickkam?" "This is wery good weal," &c., were too intolerable to be retained. Moreover, there has been a very able schoolmaster at work during the past forty years. This schoolmaster is no other than the loquacious Mr. *Punch*, from whose works we quote a few admirable exercises :—

i. Low Cockney.—" Seen that party lately?" "What! the party with the wooden leg, as come with—" "No, no—not that party. The party, you know, as—" "Oh! ah! I know the party you mean, now." "Well, a party told me as he can't agree with that other party, and he says that if another party ean't be found to make it all square, he shall look out for a party as will."—(And so on for half an hour.)

ii. Police .- "Lor, Soosan, how's a

feller to eat meat such weather as this? Now, a bit o' pickled salmon and cowcumber, or a lobster salid, *might* do."

iii. Cockney Yachtsman. — (Example of affectation.) Scene: the Regatta Ball..."'I say, Tom, what's that little craft with the black velvet flying at the fore, close under the lee seuppers of the man-of-war?" "Why, from her fore-and-aft rig, and the cut of her mainsail, I should say she's down from the port of London; but I'll signal the commodore to come and introduce us !"

iv. Omnibus Driver.—Old acquaintance. "'Are a drop, Bill?" Driver. "Why, yer see, Jim, this 'ere young hoss has only been in 'arness once afore, and he's such a beggar to bolt, ten to one if I leave 'im he'll be a-runnin' hoff, and a smashin' into suthun. Howsoever—here—(handing reins to a timid passenger)—lay hold, sir, I'LL CHANCE IT!"

v. Costermonger (to extremely genteel person).—" I say, guv'ner, give us a hist with this 'ere bilin' o' greens !" (A large hamper of market stuff.)

vi. Genteel Cockney (by the seaside).-Blanche. "How grand, how

solemn, dear Frederick, this is! I really think the ocean is more beautiful under this aspect than under any other!" *Frederick*. — "H'm — ah! Per-waps. By the way, Blanche, there's a fella shwimping. S'pose we ask him if he can get us some pwawns for breakfast to-mowaw mawning?"

vii. Stuck-up Cockney. — (Small Swell enters a tailor's shop.) "A— Brown, A—want some more coats!" Snip. "Yes, sir. Thank you, sir. How many would you please to want?" Small Swell. "A—let me see; A—ll have eight. A—no, I'll have nine; and look here! A—shall want some trousers." Snip. "Yes, sir, thank you, sir. How many would you like?" Small Swell. — "A—I don't know exactly. S'pose we say twenty-four pairs; and look here! Show me some patterns that won't be worn by any snobs!"

viii. Cockney Flunkey. — (Country Footman meekly inquires of London Footman)—"Pray, sir, what do you think of our town? A nice place, ain't it?" London Footman (condescendingly). "Vell, Joseph, I likes your town well enough. It's clean: your streets are hairy; and you have lots of rewins. But I don't like your champagne, it's all gewsberry!"

ix. Cockney Cabby (with politeness). —" Beg pardon, sır; please don't smoke in the keb, sir; ladies do complain o' the 'bacca uncommon. Better let mo smoke it for ver outside, sir!"

x. Military Cockney. — Lieutenant Blazer (of the Phangers). — "Gwood gwacious! Here's a howible go! The infantwy's going to gwow a moustache !" Cornet Huffey (whose face is whiskerless). "Yaw don't mean that ! Wall! there's only one alternative for us. We must shave!"

xi. Juvenile Low Cockney. — "Jack ; Whereabouts i Amstid-am?" Jack. "Well, I can't say exackerley, but I know it's somewhere near 'Ampstid-'eath!"

xii. Cockney Domestic. — Servant girl. — "Well, mam — Heverythink

considered, I'm afraid you won't suit me. I've always bin brought up genteel: and I couldn't go nowheres where there ain't no footman kep'."

xiii. Another.—Lady. "Wish to leave! why, I thought, Thompson, you were very comfortable with me!" Thompson (who is extremely refined). "Ho yes, mum! I don't find no fault with you, mum—nor yet with master but the truth his, mum—the hother servants is so orrid vulgar and hignorant, and speaks so hungrammatical, that I reely cannot live in the same 'ouse with 'em—end I should like to go this day month, if so be has it won't illconvenience you!"

xiv. Cockney Waiter. —"'Am, sir? Yessir? Don't take anything with your 'am, do you, sir?" Gentleman. "Yes, I do; I take the letter H!"

xv. Cockney Hairdresser.—" They say, sin, the cholera is in the Hair, sir!" Gent (very uneasy). "Indeed! Ahem! Then I hope you're very particular about the brushes you use." *Hairdresser*. "Oh, I see you don't hunderstand me, sir; I don't mean the 'air of the 'ed, but the hair hof the hatmosphere?"

xvi. Cockney Sweep (sealed upon a donkey). — "Fitch us out another penn'orth o' strawberry hice, with a doll po' lemon water in it."

xvii. Feminine Cockney (by the scaside.)—"Oh, Harriet, dear, put on your hat and let us thee the stheamboat come in. The thea is the rough!—and the people will be the abthurdly thick !"

192. Londoners who desire to correct the defects of their utterance cannot do better than to exercise themselves frequently upon those words respecting which they have been in error.

193. Hints for the Correction of the Irish Brogue.—According to the directions given by Mr. B. H. Smart, an Irishman wishing to throw off the brogue of his mother country should avoid hurling out his words with a superfluous quantity of breath. It is not broadher and widder that he should say, but the d, and every other consonant, should be

neatly delivered by the tongue, with as little riot, clattering, or breathing as possible. Next let him drop the roughness or rolling of the r in all places but the beginning of syllables ; he must not say stor-rum and far-rum, but let the word be heard in one smooth syllable. He should exercise himself until he can convert plaze into please, plinty into plenty, Jasus into Jesus, and so on. He should modulate his sentences, so as to avoid directing his accent all in one manner-from the acute to the grave. Keeping his ear on the watch for good examples, and exercising himself froquently upon them, he may become master of a greatly improved ut rance.

194. Hints for Correcting the Scotch Brogue.—The same authority remarks that as an Irishman uses the closing accent of the voice too much, so a Scotchman has the contrary habit, and is continually drawling his tones from the grave to the acute, with an effect which, to southern ears, is suspensive in character. The smooth guttural r is as little heard in Scotland as in Ireland, the trilled r taking its place. The substitution of the former instead of the latter must be a matter of practice. The peculiar sound of the *u*, which in the north so often borders on the French *u*, must be compared with the several sounds of the letter as they are heard in the south; and the long quality which a Scotchman is apt to give to the vowels that ought to be essentially short, must be clipped. In fact, aural observation and lingual exercise are the only sure means to the end; so that a Scotchman going to a well for a bucket of water, and finding a countryman bathing therein, would not exclaim, "Hey, Colin, dinna ye ken the water's for drink, and nae for bathin'?"

195. Of Provincial Brogues it is scarcely necessary to say much, as the foregoing advice applies to them. One militiaman exclaimed to another, "Jim, you bain't in step ""Bain't I?" exclaimed the other; "well, change yourn!" Whoever desires knowledge must strive for it. It must not be dis-

..

pensed with after the fashion of Tummus and Jim, who held the following dialogue upon a vital question :— *Tummus.* "I zay, Jim, be you a purtectionist?" *Jim.* "E'as I be," *Tummus.* "Wall, I zay, Jim, what be purtection?" *Jim.* "Loa'r, Tummus, doan't ee knaw?" *Tummus.* "Naw, I doan't." *Jim.* "Wall, I doan't knaw as I can tell 'ee, Tummus, *vur I* doan't ezakerly knaw myse? !"

196. Rules of Pronunciation.

i. C before a, o, and u, and in some other situations, is a close articulation, like k. Before e, i, and y, c is precisely equivalent to s in same, this; as in cedar, civil, cypress, capacity.

ii. E final indicates that the preceding vowel is long; as in hate, mete, sire, robe, lyre, abate, recede, invite, remote, intrude.

iii. E final indicates that *c* preceding has the sound of *s*; as in *lace*, *lance*; and that *g* preceding has the sound of *j*, as in *charge*, *page*, *challenge*.

iv. E final, in proper English words, never forms a syllable, and in the mostused words, in the terminating unaccented syllable it is silent. Thus, motive, genuine, examine, granite, are pronounced motiv, genuin, examin, granit.

v. E final, in a few words of foreign origin, forms a syllable; as syneope, simile.

vi. E final is silent after *l* in the following terminations, —ble, ele, dle, fle, gle, kle, ple, tle, zle; as in able, manacle, cradle, ruffle, mangle, wrinkle, supple, rattle, puzzle, which are pronounced a'bl, mana'cl, cra'dl, ruf'fl, man'gl, wrin'kl, sup'pl, puz'zl.

vii. E is usually silent in the termination en; as in token, broken; pronounced tokn, brokn.

viii. OUS, in the termination of adjectives and their derivatives, is pronounced us; as in gracious, pious, pompously.

ix. CE, CI, TI, before a vowel, have the sound of sh; as in cetaceous, gracious, motion, partial, ingratiate; pro-

AUCTIONS COMMENCED IN BRITAIN A.D. 1779.

nounced cetashus, grashus, moshun, parshal, ingrashiate.

x. SI, after an accented vowel, is pronounced like *zh*; as in *Ephesian*, *confusion*; pronounced *Ephezhan*, *confucton*.

xi. When CI or TI precede similar combinations, as in pronunciation, negotiation, they should be pronounced ce instead of she, to prevent a repetition of the latter syllable; as pronunceashon instead of pronunsheashon.

xii. GH, both in the middle and at the end of words is silent; as in caught, bought, fright, nigh, sigh; pronounced caut, baut, frite, ni, si. In the following exceptions, however, gh are pronounced as f:-cough, chough, clough, enough, laugh, rough, slough, tough, trough.

xiii. When WH begins a word, the aspirate h precedes w in pronunciation; as in what, whiff, whale; pronounced hwat, hwiff, hwale, w having precisely the sound of oo, French ou. In the following words w is silent:--who, whom, whose, whoop, whole.

xiv. H after r has no sound or use; as in rheum, rhyme; pronounced reum, ryme.

xv. H should be sounded in the middle of words; as in forehead, abhor, behold, exhaust, inhabit, unhorse.

xvi. H should always be sounded except in the following words:—heir, herb, honest, honour, hospital, hostler, hour, humour, and humble, and all their derivatives,—such as humorously, derived from humour.

xvii. K and G are silent before n; as know, gnaw; pronounced no, naw.

xviii. W before r is silent; as in wring, wreath; pronounced ring, reath.

xix. B after m is silent; as in dumb, numb; pronounced dum, num.

xx. L before k is silent; as in balk, walk, talk; pronounced bank, wauk, tauk.

xxi. PH has the sound of f; as in philosophy; pronounced filosofy.

xxii. NG has two sounds, one as in singer, the other as in fin-ger.

xxiii. N after m, and closing a syllable, is silent; as in hymn, condemn.

xxiv. P before s and t is mute; as in psalm, pseudo, ptarmigan; pronounced sarm, sudo, tarmigan.

XXV. R has two sounds, one strong and vibrating, as at the beginning of words and syllables, such as *robber*, *reckon*, *error*; the other as at the terminations of words, or when succeeded by a consonant, as *farmer*, *morn*.

xxvi. Before the letter R there is a slight sound of *e* between the vowel and the consonant. Thus, *bare*, *parent*, *apparent*, *mire*, *mire*, *more*, *pure*, *pyre*, *are* pronounced nearly *baer*, *parent*, *appaerent*, *me-er*, *mier*, *mocr*, *puer*, *pyer*. This pronunciation proceeds from the peculiar articulation of *r*, and it occasions a slight change of the sound of *a*, which can only be learned by the ear.

xxvii. There are other rules of pronunciation affecting the combinations of vowels, &c.; but as they are more difficult to describe, and as they do not relate to errors which are commonly prevalent, we shall content ourselves with giving examples of them in the following list of words. When a syllable in any word in this list is printed in italics, the accent or stress of voice should be laid on that syllable.

197. Proper Pronunciations of Words often Wrongly Pronounced.

Again, usually pronounced a-gen, not as spelled.

Alien, a-li-en, not ale-yen.

Antipodes, an-tip-o-dees.

Apostle, as a-pos'l, without the t.

Arch, artch in compounds of our own language, as in archbishop, archduke; but ark in words derived from the Greek, as archaic, ar-kaik; archæology, ar-ke-ofo-gy; archangel, ark-ain-gel; archetype, ar-ke-type; archiepiscopal, ar-ke-psico-pal; archiepiago, ar-ke-psichives, ar-kivz, &c.

Asia, a sha.

Asparagus as spelled, not asparagrass.

Aunt, ant, not aunt.

Awkward, awk-wurd, not awk-urd. Bade, bad.

Because, be-caur, not be-cos.

70 PUBLICATION OF BANNS OF MARRIAGE COMMENCED A.D. 1210.

.

-

Leen, bin.	Epoch, e-pock, not ep-ock.
Beloved, as a verb, be-luvd ; as an adjective,	Equinox, e-qui-nox, not eq-kwe-nox.
be-luv ed. Blessed, cursed, &c., are subject	Europe, U-rope, not U-rup. Euro-pe-an,
to the same rule.	not Eu-ro-pean.
Beneath, with the th in breath, not with	Every, ev-er-y, not ev-ry.
the th in breathc.	Executor, egz-ec-utor, not with the sound
Biog'raphy, as spelled, not beography.	of x.
Buoy, boy, not bwoy.	Extraordinary, as spelled, not ex-tror-di-
Canal', as spelled, not ca-nel.	ner-i, or ex-traordinary, nor extrornarey.
Caprice, capreece.	February, as spelled, not Febuary.
Catch, as spelled, not ketch,	Finance, fo-nance, not finance.
Chaos, ka-oss.	Foundling, as spelled, not fond-ling.
Charlatan, shar-latan.	Garden, gar-dn, not gar-den, nor gard-ing.
Chasm, kazm.	Gauntlet, gawnt-let, not gant-let.
Chasten, chasn.	Geography, as spelled, not jography, or
Chivalry, shiv-alry.	gehography.
Chemistry, kem'-is-tre, not kim-is-tre.	Geometry, as spelled, not jom-etry.
Choir, kwire.	Haunt, hawnt, not hant.
Clerk, klark.	Height, hite, not highth.
Combat, kum-bat.	Heinous, hay-nus, not hee-nus.
Conduit, kun-dit.	Highland, hi-land, not hee-land.
Corps, kor : the plural corps is pronounced	Horizon, ho-ri-zn, not hor-i-zon.
korz.	Housewife, pronounced in the ordinary
Covetous, cuv-e-tus, not cuv-e-chus.	way when it means the mistress of a
Courteous, curt-yus.	house who is a good manager, but huz-wif,
Courtesy (politeness), cur-te-sey.	when it means a small case for needles.
Courtesy (a lowering of the body), curt-sey.	Hymeneal, hy-men-c-al, not hy-menal.
	Instead, in-sted, not instid.
Cresses, a. spelled, not cree-ses. Cu'riosity, cu-re-os-e-ty, not curosity,	Isolate, i-so-late, not iz-o-late, nor is-olate.
Cushion, coosh-un, not coosh-in.	Jalap, jal-ap, not jolup.
Daunt, dawnt, not dant or darnt, as some	January, as spelled, not Jenuary nor
	Janewary.
erroneously pronounce it. Design and desist have the sound of s, not	Leave, as spelled, not leaf.
of z.	Legend, lej-end, not le gend.
Desire should have the sound of z .	Lieutenant, lef-ten-ant, not leu-ten-aut.
Despatch, de-spatch, not dis-patch.	Many, men-ney, not man-ny.
Dew, due, not doo.	Marchioness, mar-shun-ess, not as spelled.
Diamond, as spelled, not di-mond.	Massacre, mas-sa-ker, not mas-sa-cre.
	Mattress, as spelled, not mat-trass.
Diploma, de-plo-ma, not dip-lo-ma.	Matron, ma-trun, not mat-ron.
Diplomacy, de-plo-ma-cy, not dip-lo-ma-cy.	Medicine, med-c-cin, not med-cin.
Direct, de-reckt, not di-rect.	Minute (sixty seconds), min-it.
Divers (several), di-verz ; but diverse (differ-	Minute (small), mi-nute.
ent), di-verse.	Miscellany, mis-cel·lany, not mis-cellany.
Dome, as spelled, not doom.	Mischlevous, mis-chiv-us, not mis-cheev-us.
Drought, drowt, not drawt.	Ne'er, for never, nare.
Duke, as spelled, not dook.	Neighbourhood, nay-bur-hood, not nay-bur-
Dynasty, dyn-as-te, not dy-nas-ty. Edict, e-dickt, not ed-ickt.	wood.
E'en and e'er, een and air.	
E en and e er, een and air. Egotism, eg-o-tizm, not e-go-tism.	Nephew, nev-u, not nef-u.
	New, nū, not noo.
Either, e-ther or i-ther.	Notable (worthy of notice), no-ta-bl.
Engine, <i>en</i> -jin, not <i>in</i> -jin.	Oblige, as spelled, not obleege.
Ensign, en-sign; ensigncy, en-sine-se.	Oblique, ob-leek, not o-blike.
Epistle, without the t.	Odorous, o-der-us, not od-ur-us.
Epitome, e-pit-o-mc. Igitized by M	Of, ov, except when compounded with there,

SILK FIRST BROUGHT FROM INDIA A.D. 274.

here, and where, which should be pro- nounced here-of, there-of, and where-of.	Than, as spelled, not thun.
Off, as spelt, not awf.	Tremor, trem-ur, not tre-mor.
	Twelfth, should have the th sounded.
Organization, or-gan-i-za-shun, not or-ga-	Umbrella, as spelled, not um-ber-el-la.
ne-za-shun.	Vase, vaiz or varz, not vawze.
Ostrich, os-trich, not os-tridge.	Was, woz, not wuz.
Pageant, paj-ent, not pa-jant.	Weary, weer-i, not wary.
Parent, pare-ent, not par-ent.	Were, wer, not ware.
Partisan, par-te-zan, not par-te-zan, nor	Wont, wunt, not as spelled.
par-ti-zan.	Wrath, rawth, not rath : as an adjective it
Patent, pa-tent, not pat-ent.	is spelled wroth, and pronounced with
Physiognomy, as fiz-i-og-nomy, not phy-	the vowel sound shorter, as wräth-ful,
sionnomy.	&c.
Pincers, pin-cerz, not pinch-erz.	Yacht, yot, not yat.
Plaintiff, as spelled, not plan-tiff.	Yeast, as spelled, not yest.
Pour, pore, not so as to rhyme with cur.	Zenith, zen-ith, not ze-nith.
Precedent (an example), pres-e-dent; prc-	Zodiac, zo-de-ak.
ce-dent (going before in point of time,	and the second of the second o
previous, former), is the pronunciation	Zoology should have both o's sounded, as
of the adjective.	zo-ol-o-gy, not zoo-lo-gy.
Prologue, pro-log, not prol-og.	NoteThe tendency of all good elocu-
Quadrille, ka-dril, not quod-ril.	tionists is to pronounce as nearly in ac-
Quay, key, not as spelled.	cordance with the spelling as possible.
the second state of the second state and the second state of the s	Deservation
Radish, as spelled, not red-ish.	Pronounce-
Raillery, rail'-er-y, or ral-er-y, not as	-acs net iss, as furnace, not furniss.
spelled.	-age, not idge, as cabbage, courage, post-
Rather, rar-ther, not ray-ther.	age, village.
Resort, re-sort.	-ain, ane, not in, as certain, certane, not
Resound, re-zound.	certin.
Respite, res-pit, not as spelled.	and the second se
Ront (a party; and to rout), should be pro-	-ate, not it, as moderate, not moderit.
nounced rowt. Route (a road), root.	-ect, not ec, as aspect, not aspec; subject,
Saunter, saun-ter, not sarn-ter or san-ter.	not subjec.
Sausage, saw-sage, not sos-sidge, nor sas-	-ed, not id, or ud, as wicked, not wickid,
sage.	or wickud.
Schedule, shed-ule, not shed-dle.	-el, not l, model, not modl; novel, not novl.
Seamstress is pronounced seem-stress, but	-en, not n, as sudden, not suddnBur-
semp-stress, as the word is now commonly	den, burthen, garden, lengthen, seven,
spelt, is pronounced sem-stress.	strengthen, often, and a few others, have
Sewer, soo-er or su-er, not shore, nor	the e silent.
shure.	-ence, not unce, as influence, not influ-unce.
Shire, as spelled, when uttered as a single	-es, not is, as pleases, not pleasis.
word, but shortened into shir in compo-	-ile should be pronounced il, as fertil, not
sition.	fertile, in all words except chamomile
Shone, shon, not shun, nor as spelled.	(cam), exile, gentile, infantile, reconcile,
Soldier, sole-jer.	and senile, which should be pronounced
Solecism, sol-e-cizm, not so-le-cizm.	ile.
Boot as spelled, not sut.	-in, not n, as Latin, not Latn.
Sovereign, sov-er-in, not suv-er-in.	-nd, not n, as husband, not husban; thou-
Specious, spe-shus, not spesh-us.	sand, not thousan.
Stomacher, stum-a-cher.	-ness, not niss, as carefulness, not careful-
Stone (weight), as spelled, not stun.	niss.
Synod, sin-od, not sy-nod.	-ng, not n, as singing, not singin; speak-
Tenure, ten-ure, not te-nure.	ing, not speakin.
Tanot ton at not to not	-ngth, not nth, as strength, not strenth.
Digitized	Dy Build of the strength, not strenth.

-son, the o should be silent ; as in treason, tre-zn, not tre-son.

-tal, not tle, as capital, not capitle; metal, not mettle; mortal, not mortle; periodical; not periodicle.

-xt, not x, as next, not nex.

198. Punctuation. - Punctuation teaches the method of placing *Points*, in written or printed matter, in such a manner as to indicate the pauses which would be made by the author if he were communicating his thoughts orally instead of by written signs.

199. Writing and Printing are substitutes for oral communication; and correct punctuation is essential to convey the meaning intended, and to give due force to such passages as the author may wish to impress upon the mind of the person to whom they are being communicated.

200. The Points are as follows :--

Comma,	Note of Interroga.		
Semicolon ;	tion P		
Colon :	Note of Exclama-		
Period, or Full Point.	tion !		
Apostrophe'	Parenthesis ()		
Hyphen -	Asterisk, or Star *		

As these are all the points required in simple epistolary composition, we will confine our explanations to the rules which should govern the use of them.

201. The Other Points, however, are the paragraph \P ; the section δ ; the dagger +; the double dagger ±; the parallel ||; the bracket []; and some These, however, are quite unothers. necessary, except for elaborate works, in which they are chiefly used for notes The rule or marginal references. is sometimes used as a substitute for the bracket or parenthesis.

202. The Comma, denotes the shortest pause; the semicolon; a little longer pause than the comma; the colon : a little longer pause than the semicolon; the period, or full point . the longest pause.

203. The Relative Duration of these pauses is described as-

Comma	While	e you	count	One.
Semicolon			,,	Two.
Colon	,,	,,	.,	Three.
Period	,,	,,	,,	Four.

This, however, is not an infallible rule, because the duration of the pauses should be regulated by the degree of rapidity with which the matter is being read. In slow reading the duration of the pauses should be increased.

204. The Other Points are rather indications of expression, and of meaning and connection, than of pauses, and therefore we will notice them separately.

205. The Misplacing of even so slight a point, or pause, as the comma, will often alter the meaning of a sen-The contract made for lighting tence. the town of Liverpool, during the year 1819, was thrown void by the misplacing of a comma in the advertisements, thus :--- "The lamps at present are about 4,050, and have in general two spouts each, composed of not less than twenty threads of cotton." The contractor would have proceeded to furnish each lamp with the said twenty threads, but this being but half the usual quantity, the commissioners discovered that the difference arose from the comma following instead of preceding the word each. The parties agreed to annul the contract, and a new one was ordered.

206. The Following Sentence shows how difficult it is to read without the aid of the points used as pauses :-

Death waits not for storm nor sunshine within a dwelling in one of the upper streets respectable in appearance and furnished with such conveniences as distinguish the habitations of those who rank among the higher classes of society a man of middle age lay on his last bed momently awaiting the final summons all that the most skilful medical attendance all that love warm as the glow that fires an angel's bosom could do had been done by day and night for many long weeks had ministering spirits such as a devoted wife and loving children are done all within their power to ward off the blow but there he lay his raven hair smoothed off from his noble Diaitized by Microsoft®

72

brow his dark eyes lighted with unnatural brightness and contrasting strongly with the pallid hue which marked him as an expectant of the dread messenger.

207. The Same Sentence, properly pointed, and with capital letters placed after full-points, according to the adopted rule, may be easily read and understood:---

Death waits not for storm nor sunshine. Within a dwelling in one of the upper streets, respectable in appearance, and furnished with such conveniences as distinguish the habitations of those who rank among the higher classes of society, a man of middle age lay on his last bed, momently awaiting the final summons. All that the most skilful medical attendance-all that love, warm as the glow that fires an angel's bosom, could do, had been done; by day and night, for many long weeks, had ministering spirits, such as a devoted wife and loving children are, done all within their power to ward off the blow. But there he lay, his raven hair smoothed off from his noble brow, his dark eyes lighted with unnatural brightness, and contrasting strongly with the pallid hue which marked him as an expectant of the dread messenger.

208. The Apostrophe ' is used to indicate the combining of two words in one, -as John's book, instead of John, his book; or to show the omission of parts of words, as Glo'ster, for Gloucester-tho' for though. These abbreviations should be avoided as much as possible. Cobbett says the apostrophe "ought to be called the mark of *laziness* and vulgarity." The first use, however, of which we gave an example, is a necessary and proper one.

209. The Hyphen, or conjoineris used to unite words which, though they are separate and distinct, have so close a connection as almost to become one word, as water-rat, wind-mill, &c. It is also used in writing and printing, at the end of a line, to show where a word is divided and continued in the next line. Look down the ends of the lines in this column, and you will active the hyphen in several places.

210. The Note of Interrogation ? indicates that the sentence to which it is put asks a question; as, "What is the meaning of that assertion? What am I to do?"

211. The Note of Exclamation or of admiration ! indicates surprise, pleasure, or sorrow; as "Oh! Ah! Goodness! Beautiful! I am astonished! Woe is me!"

Sometimes, when an expression of strong surprise or pleasure is intended, two notes of this character are employed, thus! !

212. The Parenthesis () is used to prevent confusion by the introduction to a sentence of a passage not necessary to the sense thereof. "I am going to meet Mr. Smith (though I am not an admirer of him) on Wednesday next." It is better, however, as a rule, not to employ parenthetical sentences.

213. The Asterisk, or S'ar * may be employed to refer from the text to a note of explanation at the foot of a column, or at the end of a letter. * Three stars are sometimes used to call particular attention to a paragraph.

214. Hints upon Stelling—The following rules will be found of great assistance in writing, because they relate to a class of words about the spelling of which doubt and hesitation are frequently felt :—

i. All words of one syllable ending in l, with a single vowel before it, have double l at the close; as, mill, sell.

ii. All words of one syllable ending in *l*, with a double vowel before it, have one *l* only at the close : as, mail, sail.

iii. Words of one syllable ending in *l*, when compounded, retain but one *l* each; as, *fulfil*, *skilful*.

iv. Words of more than one syllable ending in *l* have one *l* only at the close; as, delightful, faithful; except befall, downfall, recall, unvell, &c.

v. All derivatives from words ending in *l* have one *l* only; as, equality, from equal; fulness, from full; except they end in er or ly; as, mill, miller; full, fully.

several places. vi. All participles in ing from verba

ending in e lose the e final; as have, having; anuse, amusing; unless they come from verbs ending in double e, and then they retain both; as, see, seeing; agree, agreeing.

vii. All adverbs in ly and nouns in ment retain the e final of the primitives; as, brave, bravely; refine, refinement; except acknowledgment, judgment, &c...

viii. All derivatives from words ending in er retain the e before the r; as, refer, reference; except hindrance, from hinder; remembrance from remember; disastrous from disaster; monstrous from monster; wondrous from wonder; eumbrous from eumber, &c.

ix. Compound words, if both end not in l, retain their primitive parts entire; as, millstone, changeable, graceless; except always also, deplorable, although, almost, admurable, &cc.

x. All words of one syllable ending in a consonant, with a single vowel before it, double that consonant in derivatives; as, sin, sinner; ship, shipping; big, bigger; glad, gladder, &c.

xi. Words of one syllable ending in a consonant, with a double vowel before it, do not double the consonant in derivatives: as, *sleep*, *sleepy*; *troop*, *troopers*.

xii. All words of more than one syllable ending in a single consonant, preceded by a single vowel, and accented on the last syllable, double that consonant in derivatives; as, commit, committee; compel, compelled; appal, appalling; distil, distiller.

xiii. Nouns of one syllable ending in y preceded by a consonant, change y into ies in the plural; and verbs ending in y, preceded by a consonant, change y into ies in the third person singular of the present tense, and into ied in the past tense and past participle, as, fly, files; I apply, he applies; we reply, we replied, or have replied. If the y be preceded by a vowel, this rule is not applicable; as key, keys; I play, he plays; we have enjoyed ourselves.

xiv. Compound words whose primitives end in y change y into i; as, heauty, beautiful; lovely, loveliness.

215. H or no H? That is the Question.-Few things point so directly to the want of *cultivation* as the misuse of the letter H by persons in conversa-We hesitate to assert that this tion. common defect in speaking indicates the absence of education-for, to our surprise, we have heard even educated persons frequently commit this common and vulgar error. Now, for the purpose of assisting those who desire to improve their mode of speaking, we intend to tell a little story about our next door neighbour, Mrs. Alexander Hitching, -or, as she frequently styled herself, with an air of conscious dignity, HALEXANDER 'ITCHING. Her Mrs. husband was a post-captain of some distinction, seldom at home, and therefore Mrs. A. II. (or, as she rendered it, Mrs. H. I.) felt it incumbent upon herself to represent her own dignity, and the dignity of her husband also. Well, this Mrs. Hitching was a nextdoor neighbour of ours-a most agreeable lady in many respects, middle aged, good looking, uncommonly fond of talking, of active, almost of fussy habits, very good tempered and good natured, but with a most unpleasant habit of misusing the letter H to such a degree that our sensitive nerves have often been shocked when in her society. But we must beg the reader, if Mrs. H. should be an acquaintance of his, not to breathe a word of our having written this account of her-or there would be no limit to her "hindignation." And, as her family is very numerous, it will be necessary to keep the matter as quiet as can be, for it will searcely be possible to mention the subject anywhere, without "'orrifying" some of her relations, and instigating them to make Mrs. H. become our "henemy," instead of remaining, as we wish her to do, our intimate friend.

One morning, Mrs. II. called upon me, and asked me to take a walk, saying that it was her hobject to look out for an 'ouse, as her lease had nearly terminated; and as she had often heard her dear 'Itching say that he would like to settle in the neighbourhood of 'Ampstead 'Eath, she should like me to assist her by my judgment in the choice of a residence.

"I shall be most happy to accom-

pany you," I said. "I knew you would," said she; "and I am sure a hour or two in your society will give me pleasure. It's so long since we've 'ad a gossip. Besides which, I want a change of hair."

I glanced at her peruke, and for a moment laboured under the idea that she intended to call at her hairdresser's: but I soon recollected.

"I suppose we had better take the homnibus," she remarked, "and we can get out at the foot of the 'ill."

I assented, and in a few minutes we were in the street, in the line of the omnibus, and one of those vehicles soon appearing-

"Will you 'ail it?" inquired she.

So I hailed it at once, and we got Now Mrs. H. was so fond of in. talking that the presence of strangers never restrained her-a fact which I have often had occasion to regret. She was no sooner within the omnibus than she began remarking upon hinconvenience of such vehicles, because of their smallness, and the hinsolence of many of the conductors. She thought that the proprietors ought only to 'ire men upon whose civility they could depend. Then she launched out into larger topics-said she thought that the Hemperor of Haustria-(here I endeavoured to interrupt her by asking whether she had any idea of the part of Hampstead she would like; but she would complete her remarks by saying)-must be as 'appy as the days are long, now that the Hempress had presented him with a hare to the throne ! (Some of the passengers smiled, and turning round, looked out of the windows.)

I much wished for our arrival at the spot where we should alight, for she commenced a story about an 'andsome young nephew of hers, who was a dis-

tinguished hofficer of the harmy. This was suggested to her, no doubt, by the presence in the omnibus of a fine-looking young fellow, with a moustache. She said that at present her nephew was stationed in Hireland; but he expected soon to be hordered to South Hafrica.

The gentleman with the moustache seemed much amused, and smilingly asked her whether her nephew was at all hambitious? I saw that he (the gentleman with the moustache) was jesting, and I would have given anything to have been released from the unpleasant predicament I was in. But what was my annoyance when Mrs. H. proceeded to say to this youth, whose face was radiant with humour. that it was the 'ight of her nephew's hambition to serve his country in the hour of need; and then she proceeded to ask her fellow-traveller his opinion of the hupshot of the war-remarking that she 'oped it would soon be hover !

At this moment I felt so nervous that I pulled out my handkerchief, and endeavoured to create a diversion by making a loud nasal noise, and remarking that I thought the wind very cold. when an accident happened which took us all by surprise : one of the large wheels of the oninibus dropped off, and all the passengers were jostled down into a corner; but, fortunately, without serious injury. Mrs. H., however, happening to be under three or four persons, raised a loud cry for "'elp! 'elp!'' She was speedily got out, when she assured us that she was not 'urt ; but she was in such a state of hagitation that she wished to be taken to a chemist's shop, to get some Haromatic vinegar, or some Hoe de Cologne ! The chemist was exceedingly polite to her, for which she said she could never express her hobligations-an assertion which seemed to me to be literally true. It was some time before she resumed her accustomed freedom of conversation: but as we ascended the hill she explained to me that she should like to take the house as tenant from 'edr to

'car '---but she thought landlords would hobject to such an agreement, as when they got a good tenant they liked to 'old 'im as long as they could. She expressed an opinion that 'Amstead must be very 'ealthy, because it was so 'igh hup.

We soon reached the summit of the hill, and turned through a lane which led towards the Heath, and in which villas and cottages were smiling on each side. "Now, there's a helegant little place!" she exclaimed, "just suited to my hideas—about height rosms and a horiel hover the hentrance." But it was not to let—so we passed on.

Presently, she saw something likely to suit her, and as there was a bill in the window, "To be let—Enquire Within," she gave a loud rat-a-tat-tat at the door.

The servant opened it.

"I see this 'ouse is to let."

"Yes, ma'am, it is; will you walk in?"

"Ow many rooms are there?"

"Eleven, ma'am; but if you will step in, mistress will speak to you."

A very graceful lady made her appearance at the parlour door, and invited us to step in. I felt exceedingly nervous, for I at once perceived that the lady of the house spoke with that accuracy and taste which is one of the best indications of refinement.

"The house is to let-and a very pleasant residence we have found it."

"'Ave you hoccupied it long ?"

"Our family has resided here for more than nine years."

"Then, I suppose, your lease 'as run hout !"

"No! we have it for five years longer: but my brother, who is a clergyman, has been appointed to a living in Yorkshire, and for his sake, and for the pleasure of his society, we desire to remove."

"Well-there's nothing like keeping families together for the sake of 'appiness. Now there's my poor dear 'Itching ''-[here she paused, as if some-

what affected, and some young ladies who were in the room drew their heads together, and appeared to consult about their needlework; but I saw, by dimples upon their cheeks, which they could not conceal, that they were smiling], "'e's 'itherto been hat 'ome so seldom, that I'ye 'ardly hever known what 'appiness his."

I somewhat abruptly broke in upon the conversation, by suggesting that she had better look through the house, and inquire the conditions of tenancy. We consequently went through the various rooms, and in every one of them she had "an hobjection to this," or "a 'atred for that," or would give "an 'int which might be useful " to The the lady when she removed. young ladies were heard tittering very much whenever Mrs. II. broke out, in a loud voice, with her imperfect elocution, and I felt so much annoyed, that I determined to cure her of her defective speaking.

In the evening, after returning home, we were sitting by the fire, feeling comfortable and chatty, when I proposed to Mrs. Hitching the following enigma from the pen of the late Henry Mayhew :—

The Vide Vorld you may search, and my fellow not find;

I dwells in a Wacuum, deficient in Vind;

- In the Wisage I'm seen—in the Woice I am heard,
- And yet I'm inwisible, gives went to no Vurd.
- I'm not much of a Vag, for I'm vanting in Vit:
- But distinguished in Werse for the Wollums I've writ.
- I'm the head of all Willains, yet far from the Vurst-
- I'm the foremost in Wice, though in Wirtue the first.

I'm not used to Veapons, and ne'er goes to Vor;

Though in Walour inwincible-in Wictory sure:

The first of all Wiands and Wictuals is

- Rich in Wen'son and Weal, but deficient in Vine.
- To Wanity given, I in Welwets abound;
- But in Voman, in Vife, and in Vidow ain't found :
- Yet conspicuous in Wirgins, and I'll tell you, between us,
- To persons of taste I'm a bit of a Wenus;
- Yet none take me for Veal-or for Voe in its stead.
- For I ranks not among the sweet Voo'd, Vun, and Ved!

Before the recital of the enigma was half completed, Mrs. Hitching laughed heartily—she saw, of course, the meaning of it—that it was a play upon the Cockney error of using the V instead of the W, and the latter instead of the V. Several times, as I proceeded, she exclaimed "Hexcellent! hexcellent!" and when I had finished, she remarked that is was very "hingenious," and enough to "hopen the heyes" of the Cockneys to their stupid and vulgar manner of speaking.

A more difficult and delicate task lay before me. I told her that as she was so much pleased with the first enigma, I would submit another by the same author. I felt very nervous, but determined to proceed :--

- I dwells in the Herth, and I breathes in the Hair;
- If you searches the Hocean, you'll find that I'm there.
- The first of all Hangels, in Holympus am Hi,
- Yet I'm banished from 'Eaven, expelled from on 'Igh.
- But though on this Horb I am destined to grovel,
- I'm ne'er seen in an 'Ouse, in an 'Ut, nor an 'Ovel;
- Not an 'Oss nor an 'Unter e'er bears me, alas!

But often I'm found on the top of a Hass. I resides in a Hattic, and loves not to roam, And yet I'm Invariably absent from 'Ome. Though 'ushed in the 'Urricane, of the

Hatmosphere part,

I enters no 'Ed, I creeps into no 'Art.

- Only look, and you'll see in the Heye I appear,
- Only 'ark, and you'll 'ear me just breathe in the Hear;
- Though in sex not an 'E, I am (strange paradox!)
- Not a bit of an 'Eifer, but partly a Hox.
- Of Heternity Hi'm the beginning ! And, mark,
- Though I goes not with Noah, I am first in the Hark.
- I'm never in 'Ealth-have with Fysic no power;
- I dies in a Month, but comes back in a Hour!

I noticed during the progress of this enigma, in reciting which I ventured to emphasise the misplaced h's as much as possible, that occasional blushes and smiles passed over Mrs. Hitching's face. After it was finished, there was a pause of some minutes. At last she said, "Very good, very clever." She carefully avoided using any word in which the h, hard or soft, was required. I saw she was timid, and I then determined to complete the task I had begun by repeating the following enigma by Miss Catherine Fanshawe, upon the same letter :—

'Twas whispered in heaven, 'twas muttered in hell,

And echo caught faintly the sound as it fell; On the confines of earth 'twas permitted to rest,

And the depths of the ocean its presence confessed.

'Twill be found in the sphere when 'tis riven asunder,

- Be seen in the lightning, and heard in the thunder.
- Twas allottel to man with his carliest breath,
- Attends at his birth, and awaits him in death:

It presides o'er his happiness, honour, and health,

Is the prop of his house, and the end of his wealth.

Without It the soldier and seaman may roam,

Digitized by Microsoft®

- But woe to the wretch who expels it from . home.
- In the whispers of conscience its volce will be found,
- Nor e'en in the whirlwind of passion be drowned.
- Twill not soften the heart, and though deaf to the ear,

"Twill make it acutely and Instantly hear.

But in shade let it rest, like a delicate flower-

Oh, breathe on it softly-it dies In an hour.

She was much pleased, but seemed thoughtful, and once or twice in conversation checked herself, and corrected herself in the pronunciation of words that were difficult to her.

A few days afterwards, I called upon her, and upon being introduced to the parlour to wait for her appearance, I saw lying upon her table the following

MEMORANDUM ON THE USE OF THE LETTER H.

Pronounce-	-Herb,	'Erb.
,,	Heir,	'Eir.
**	Honesty,	'Onesty.
	Honour,	'Onour.
,,	Hospital,	'Ospital.
,,	Hostler,	'Ostler.
**	Hour,	'Our.
,,	Humour,	'Umour.
,,,	Humble,	'Umble.
12	Humility,	'Umility.

In all other cases the 11 is to be sounded when it begins a word.

Mem.—Be careful to sound the H slightly in such words as where, when, what, why don't say were, wen, wat, wy.

I am happy to say that it is now a pleasure to hear Mrs. Hitching's conversation. I only hope that others may improve as she has done.

216. Conversation.—There are many talkers, but few who know how to converse agreeably. Speak distinetly, neither too rapidly nor too slowly. Accommodate the pitch of your voice to the hearing of the person with whom you are conversing. Never speak with your mouth full. Tell your

jokes, and laugh afterwards. Dispense with superfluous words—such as, "Well, I should think," etc.

217. The Woman who wishes her conversation to be agreeable will avoid conceit or affectation, and laughter which is not natural and spontaneous. Her language will be easy and unstudied, marked by a graceful carelessness, which, at the same time, never oversteps the limits of propriety. Her lips will readily yield to a pleasant smile; she will not love to hear herself talk; her tones will bear the impress of sincerity, and her eyes kindle with animation as she speaks. The art of pleasing is, in truth, the very soul of good breeding; for the precise object of the latter is to render us agreeable to all with whom we associate-to make us, at the same time, esteemed and loved.

218. We need scarcely advert to the rudeness of interrupting any one who is speaking, or to the impropriety of pushing, to its full extent, a discussion which has become unpleasant.

219. Some Men have a Mania for Greek and Latin quotations: this is peculiarly to be avoided. It is like pulling up the stones from a tomb wherewith to kill the living. Nothing is more wearisome than pedantry.

220. If you feel your Intellectual Superiority to any one with whom you are conversing, do not seek to bear him down: it would be an inglorious triumph, and a breach of good manners. Beware, too, of speaking lightly of subjects which bear a sacred character.

221. It is a Common Idea that the art of writing and the art of conversation are one; this is a great mistake. A man of genius may be a very dull talker.

222. The Two Grand Modes of making your conversation interesting, are to enliven it by recitals calculated to affect and impress your hearers, and to intersperse it with anecdotes and smart things. Count Antoine Rivarol, who lived from 1757 to 1801, was a master in the latter mode.

223. Composition .- If you would

Digitized by Microsoft®

write to any purpose, you must be perfectly free from without, in the first place, and yet more free from with-Give yourself the natural rein; in. think on no pattern, no patron, no paper, no press, no public; think on nothing, but follow your own impulses. Give yourself as you are, what you are, and how you see it. Everyman sees with his own eyes, or does not see at all. This is incontrovertibly true. Bring out what you have. If you have nothing, be an honest beggar rather than a respectable thief. Great care and attention should be devoted to epistolary correspondence, as nothing exhibits want of taste and judgment so much as a slovenly letter. Since the establishment of the penny postage it is recognised as a rule that all letters should be prepaid ; indeed, many persons make a point of never taking in an unpaid letter. The following hints may be worthy of attention :--

224. Always put a Stamp on your envelope, at the top, in the right-hand corner.

225. Let the Direction be written very plain; this will save the postman trouble, and facilitate business by preventing mistakes.

226. If the Address be in London add the letters of the postal district in which it happens to be, for this also saves trouble in the General Post Office. Thus in writing to the publishers of "Enquire Within," whose house of business is in the East Central (E.C.) postal district, address your letter to Messrs. Houlston and Sons, Faternoster Square, London, E.C.

227. At the head of your Letter, in the right-hand corner, put your address in full, with the day of the month underneath; do not omit this, though you may be writing to your most intimate friend for the third or even the fourth time in the course of a day.

228. What you have to Say in your Letter, say as plainly as possible, as if you were speaking; this is the best rule. Do not revert three or four 'imes to one circumstance, but finish as you go on. 229. Let your Signature be written as plainly as possible (many mistakes will be avoided, especially in writing to strangers), and without any flourishes, as these do not add in any way to the harmony of your letter. We have seen signatures that have been almost impossible to decipher, being a mere mass of strokes, without any form to indicate letters. This is done chiefly by the ignorant, and would lend one to suppose that they were ashamed of signing what they had written.

230. Do not Cross your Letters: surely paper is cheap enough now to admit of using an extra half-sheet, in case of necessity.

231. If you write to a Stranger for information, or on your own business, be sure to send a stamped envelope with your address plainly written; this will not fail to procure you an answer.

232. If you are not a Good Writer it is advisable to use the best ink, paper, and pens. For although they may not alter the character of your handwriting, yet they will assist to make your writing look better.

233. The paper on which you write should be clean, and neatly folded.

234. There should not be Stains on the envelope; if otherwise, it is only an indication of your own slovenliness.

235. Care must be taken in giving titled persons, to whom you write, their proper designations.

236. Addresses of Letters. —As this branch of epistolary correspondence is one of the most important, we subjoin a few additional hints which letter writers generally would do well to attend to.

i. When writing several letters, place each in its envelope, and address it as soon as it is written. Otherwise awkward mistakes may eccur, your correspondents receiving letters not intended for them. If there be a town of the same name as that to which you are writing existing in another county, specify the county which you mean on the address. Thus, Richmond, Yorkshire.

79

ii. When the person to whom you are writing is visiting or residing at the house of another person, it is considered vulgar to put "at Mr. So-and-So's," but simply "Mr. So-and-So's," at being understood.

iii. It is more respectful to write the word "Esquire" in full. The ----- substituted for initials is vulgar, and pardonable only in extreme cases; if the Christian name or initials of your correspondent do not occur to you at the moment, endeavour to ascertain them by inquiry.

iv. When addressing a gentleman with the prefix "Mr.," the Christian name or initials should always follow, being more polite, as well as avoiding confusion where persons of the same surname may reside in one house.

v. In addressing a letter to two or more unmarried ladies, write "The Misses Johnson," and not "The Miss Johnsons ;" and, lastly, always write an address clearly and legibly, so that it may not be delayed in delivery, nor be missent.

237. Addresses of Persons of Rank and Distinction*:-

238. The Royal Family. - Superscription.-To the Queen's (King's) Most Excellent Majesty.

Commencement. — Most vereign ; May it p Gracious Sovereign ; please your Majesty.

Conclusion .- I remain, with the profoundest veneration, Your Majesty's most faithful subject and dutiful servant.

239.-Princes of the Blood Roval.i. The Sons and Daughters, Brothers and Sisters, Uncles and Aunts of the Sovereign.—Sup.—To His (Her) Royal Highness the Prince of Wales (Princess Beatrice).

Comm.-Your Royal Highness.

Con.-I remain, with the greatest

* Adapted from the "Dictionary of Daily Wants," published by Houlston and Sons, Paternoster Square, E.C., in one volume, half bound, at 7s. 6d., or in three separate volumes, eloth, each 2s .6d. Digitized by Microsoft ®

respect (I have the honour to be), your Royal Highness's most obedient servant.

ii. Other branches of the Royal Family .- Sup.- To His Royal Highness the Duke of Cambridge.

Comm.—Your Royal Highness. Con.—I remain, with the greatest respect, your Royal Highness's most humble and obedient servant.

240.-Nobility and Gentry. - i. Duke or Duchess .- Sup. - To His Grace the Duke (Her Grace the Duchess) of Northumberland.

Comm. - My Lord Duke (Madam).

Con.-I have the honour to be, My Lord Duke (Madam), Your Grace's most devoted and obedient servant.

ii. Marquis or Marchioness.—Sup. -To the Most Noble the Marquis (Marchioness) of Salisbury.

Comm. - My Lord Marquis (Madam). Con.-I have the honour to be, My Lord Marquis, Your Lordship's (Madam, Your Ladyship's) most obedient and most humble servant.

iii. Earl or Countess .- Sup.- To the Right Honourable the Earl (Countess) of Aberdeen.

Comm.-My Lord (Madam).

Con .- I have the honour to be, My Lord, Your Lordship's (Madam, Your Ladyship's) most obedient and very humble servant.

iv. Viscount or Viscountess .- Sup. -To the Right Honourable Lord Viscount (Lady Viscountess) Gough.

Comm. and Con. same as Earl's.

v. Baron or Baroness .- Sup. - To the Right Honourable Lord (Lady) Rowton.

Comm. and Con. same as Earl's.

vi. Younger Sons of Farls, and all the Sons of Viscounts and Barons. -Sup.-To the Honourable Arthur Hamilton Gordon.

Comm .- Honoured Sir.

Con.-I have the honour to be, Honoured Sir, Your most obedient and very humble servant.

vii. Baronet and His Wife.-Sup. -To Sir Stafford Northcote, Bart. (Lady Northcote).

Comm .- Sir (Madam).

Con.-I have the honour to be, Sir, Your most humble and obedient (Madam, Your Ladyship's most obedient and very humble) servant.

viii. Knight and his Wife.-Sup.-To Sir Francis Wyatt Truscott (Lady Truscott).

Comm. and Con. as preceding.

ix. Esquire.—This title is now accorded to every man of position and respectability, but persons entitled to superior consideration are distinguished by "&c., &c., &c.," added to their superscriptior.

The wives of Gentlemen, when several of the same rame are married, are distinguished by the Christian name of their husbands, as Mrs. John Harvey, Mrs. William Temple.

x. Privy Councillors.—These have the title of Right Honourable, which is prefixed to their name thus :

Sup.-To the Right Honourable William Ewart Gladstone, M.P.

Comm.-Sir.

Con.--I have the honour to be, Sir, Your most obedient very humble servant.

241. The Clergy.—i. Archbishop.— Sup.—To His Grace the Archbishop of Canterbury.

Comm.-Your Grace.

Con.-I remain, Your Grace's most devoted obedicnt servant.

ii. Bishop.—Sup.— To the Right Reverend the Bishop of Winchester.

Comm .-- Right Reverend Sir.

Con.-I remain, Right Reverend Sir, Your most obedient humble servant.

iii. Doctor of Divinity.-Sup.-To the Reverend James William Vivian, D.D., or, To the Reverend Dr. Vivian. Comm.-Reverend Sir.

Con.-I have the honour to be, Reverend Sir, Your most obedient servant.

iv. Dcan.—Sup.—To the Very Reverend The Dean of St. Paul's: or, To the Very Reverend Richard William Church, M.A., D.C.L., D.D., Dean of St. Paul's.

Comm.-Mr. Dean; or, Reverend Sir. Con.-I have the honour to be, Mr. Dean (or Reverend Sir), Your most obedient servant.

v. Archdeacon. — Sup. — To the Venerable Archdeacon Hessey, D.C.L. Comm.— Reverend Sir.

Con.—I have the honour to remain, Reverend Sir, Your most obedient servant.

vi. Clergymen. — Sup. — To the Reverend Thomas Dale.

Comm. and Con. same as the preceding.

vii. Clergymen with Titles.—When a Bishop or other Clergyman possess the title of Right Honourable and Honourable, it is prefixed to his Clerical title, and Baronets and Knights have their clerical title placed first, as in the

following examples :-- \mathcal{S}_{tpp} .--To the Right Honourable and Right Reverend the Lord Bishop of Bath and Wells.

Sup.—To the Right Honourable and Reverend the Lord Bishop of Carlisle.

Sup.—To the Right Honourable and Reverend Lord Wriothesley Russell, M.A.

Sup.-To the Honourable and Reverend Baptist Wriothesley Noel, M.A.

Sup.-To the Reverend Sir Henry R. Dukinfield, Bart, M.A.

No elerical dignitary confers title or rank on the wife of the dignitary, who is simply addressed *Mistress*, unless possessing a title in her own right, or through her husband, independently of his elerical rank.

242. Judges, &c.-i. Lord Chancellor. - Sup. - To the Right Honourable Roundell Palmer, Lord Selborne, Lord High Chancellor of Great Britain.

ii. Master of the Rolls.-Sup.-To the Right Honourable the Master of the Rolls.

iii. Chief Justice.—Sup.—To the Right Honourable the Lord Chief Justice; or, the Right Honourable Lord Coleridge, Lord Chief Justice of England.

The Chief Justice of the Court of Common Pleas is addressed in the same form, and are all styled My Lord.

iv. Lords Justices of Appeal.-The

Lords Justices of Appeal are Knights, and should be addressed thus :

Sup.-To the Right Honourable Sir W. Milbourne James, Knt.

v. Judge of County Courts.-Sup.-To John James Jeffreys, Esquire, Judge of County Courts.

243. Officers of the Navy and Army. -i. Naval Officers.-Admirals have the rank of their flag added to their own name and title thus :-

Sup. -To the Honourable Sir Richard Dundas, Admiral of the Saunders White.

If untitled, they are simply styled Sir.

Commodores are addressed in the same way as admirals.

Captains are addressed either to "Captain William Smith, R.N.;" or if on service, "To William Smith, Esquire, Commander of H.M.S.-"

Lieutenants are addressed in the same way.

ii. Military Officers .- All officers in the army above Lieutenants, Cornets, and Ensigns, have their military rank prefixed to their name and title.

Sup.-To General Sir Frederick Roberts.

Subalterns are addressed as Esquire, with the regiment to which they belong, if on service.

244. Municipal Officers.-i. Lord Mayor .- Sup. -To the Right Honourable the Lord Mayor (The Lady Mayoress) of London, York, Dublin; The Lord Provost (The Lady Provost) of Edinburgh.

Comm.-.- My Lord (Madam).

Con.-I have the honour to be, my Lord, Your Lordship's (Madam, Your Ladyship's) most obedient humble servant.

ii. The Mayors of all Corporations, with the Sheriffs, Aldermen, and Recorder of London, are styled Right Worshipful; and the Aldermen and Recorder of other Corporations, as well as Justices of the Peace, Worshipful.

245. Ambassadors. — Ambassadors have Excellency prefixed to their other titles, and their accredited rank added.

Sup.-To His Excellency Count Karolyi, Ambassador Extraordinary and Plenipotentiary from H.I.M. (His Imperial Majesty) The Emperor of Austria.

Sup.-To His Excellency The Right Honourable Earl of Dufferin, K.P., G.C.M.G., K.C.B., Her Britannic Majesty's Ambassador Extraordinary and Plenipotentiary to the Sublime Ottoman Porte.

Comm.-My Lord.

Con .- I have the honour to be, My Lord, Your Excellency's Most humble obedient servant.

The wives of Ambasssadors have also Excellency added to their other titles.

Envoys and Chargés d'Affaires are generally styled Excellency, but by courtesy only.

Consuls have only their accredited rank added to their names or titles, if they have any.

246. Addresses of Petitions, &c.-i. Queen in Council.-All applications to the Queen in Council, the Houses of Lords and Commons, &c., are by Petition, as follows, varying only the title :

To the Queen's most Excellent Majesty in Council,

The humble Petition of M. N., &c., showeth That your Petitioner

Wherefore Your Petitioner humbly prays that Your Majesty will be graciously pleased to

And Your Petitioner, as in duty bound, will ever pray.

ii. Lords and Commons. - To the Right Honourable the Lords Spiritual and Temporal (To the Honourable the Commons) of the United Kingdom of Great Britain and Ireland, in Parliament assembled.

The humble Petition, &c.

And your Petitioner [or Petitioners] will ever pray, &c.

247. To those who Writefor the Press.-It would be a great service to editors and printers if all who write for the press would observe the following

rules. They are reasonable, and correspondents will regard them as such : -i. write with black ink, on white paper, wide ruled. ii. Make the pages or folios small, one-fourth of a foolscap sheet is large enough. iii. Leave the second page of each leaf blank; or, in other words, write on one side of the paper only. iv. Give to the written page an ample margin all round ; or fold down the left hand side to the extent of one-fourth the width of the entire paper so as to leave a broad margin on the left side of the paper. v. Number the pages in the order of their succession. vi. Write in a plain, bold, legible hand, without regard to beauty of appearance. vii. Use no abbreviations which are not to appear in print. viii. Punctuate the manuscript as it should be printed. ix. For italics underscore one line; for small capitals, two; capitals, three. x. Never interline without the caret (A) to show its place. xii. Take special pains with every letter in proper names. xii. Review every word, to be sure that none is illegible. xiii. Put directions to the printer at the head of the first page. xiv. Never write a private letter to the editor on the printer's copy, but always on a separate sheet.

248. — Hints to those who have Pianofortes.—i. Damp is very injurious to a pianoforte; it ought therefore to be placed in a dry place, and not exposed to draughts.

ii. Keep your piano free from dust, and do not allow needles, pins, or bread to be placed upon it, especially if the kcy-board is exposed, as such articles are apt to get inside and produce a jarring or whizzing sound.

iii. Do not load the top of a piano with books, music, &c, as the tone is thereby deadened, and the disagreeable noise alluded to in the last paragraph is often produced likewise.

iv. Have your piano tuned about every two months; whether it is used or not, the strain is always upon it, and if it is not kept up to concert pitch it will not stand in tune when required, which it will do if it be attended to regularly.

v. An upright instrument sounds better if placed about two inches from the wall.

vi. When not in use keep the piano locked.

vii. To make the polish look nice, rub it with an old silk handkerchief, being careful first of all to dust off any small particles, which otherwise are apt to scratch the surface.

vili. Should any of the notes keep down when struck, it is a sure sign that there is damp somewhere, which has caused the small note upon which the key works to swell.

249. Gardening Operations for the Year.

250. January.—Flowers of the Month.— Christmas Rose, Crocus, Winter Aconite, Alyssum, Primrose, Snowdrop.

251. Gardening Operations.-Indoor preparations for future operations must be made, as in this month there are only five hours a day available for out-door work, unless the season be unusually mild. Mat over tulip-beds, begin to force roses. Place pots over seakale and surround them with manure. litter, dried leaves, &c. Plant dried roots of border flowers in mild weather. Take strawberries in pots into the greenhouse. Take cuttings of chrysanthemums and strike them under glass. Prune and plant gooseberry, currant, fruit, and deciduous trees and shrubs. Cucumbers and melons to be sown in the hot-bed. Apply manures to the soil.

252. Fetruary. — Flowers of the Month.—Snowdrop, Violet, Alyssum, Primrose.

253. Gardening Operations. — Transplant pinks, carnations, sweetwilliams, candy-tuft, campanulas, &c. Sow sweet and garden peas and lettuces, for succession of crops, covering the ground with straw, &c. Sow also Savoys, leeks, and cabbages. Prune and nail fruit trees, and towards the end of the mcrth plant stocks for next year's grafting; also cuttings of poplar, elder, willow trees, for ornamental shrubbery. Sow fruit and forest tree seeds.

254. — March. — Flowers of the Month.—Primrose, Narcissus, Hyacinth, Wallflower, Hepatica, Daisy, Polyanthus.

255. Gardening Operations. — Seeds of "spring flowers" to be sown. Border flowers to be planted out. Tender annuals to be potted out under glasses. Mushroom beds to be made. Sow artichokes, Windsor beans, and cauliflowers for autumn; lettuces and peas for succession of crops, onions, parsley, radishes, Savoys, asparagus, ted and white cabhages, and beet; turnips, early brocoli, parsnips and carrots. Plant slips and parted roots of perennial herbs. Graft trees and protect early blossoms. Force rose-tree euttings under glasses.

256. April.—Flowers of the Month. —Cowslip, Anemone, Ranunculus, Tulip, Polyanthus, Aurieula, Nareissus, Jonquil, Wallflower, Lilac, Laburnum.

257. Gardening Operations.—Sow for succession peas, beans, and carrots; parsnips, celery, and seakale. Sow more seeds of "spring flowers." Plant evergreens, dahlias, chrysanthemums, and the like, also potatoes, slips of thyme, parted roots, lettuces, cauliflowers, cabbages, onions. Lay down turf, remove caterpillars. Sow and graft camelias, and propagate and graft fruit and rose trees by all the various means in use. Sow cucumbers and vegetable marrows for planting out. This is the most important month in the year for gardeners.

258. May.—Flowers of the Month.— Hawthorn, Gentianella, Anemone, Ranunculus, Columbine, Honeysuckle, Laburnum, Wistaria.

259. Gardening Operations.—Plant out your seedling flowers as they are ready, and sow again for succession larkspur, mignonette, and other spring flowers. Pot out tender annuals. Remove auriculas to a north-east aspect. Take up bulbous roots as the leaves decay. Sow kidney beans, brocoli for spring use, cape for autamn, cauliflowers for December; Indian corn, cress, onions to plant out as bulbs next year, radishes, aromatic herbs, turnips, cabbages, savoys, lettuces, &c. Plant celery, lettuces, and annuals; thin spring crops; stick peas, &c. Earth up potatoes, &c. Moisten mushroom beds.

260. June.—Flowers of the Month —Water-lily, Honeysuckle, Sweetwilliam, Pinks, Syringa, Rhododendron, Delphinium, Stock.

261. Gardening Operations.-Sow giant stocks to flower next spring. Take slips of myrtles to strike, pipings of pinks, and make layers of carnation. Put down layers and take cuttings of roses and evergreens. Plant annuals in borders, and place auriculas in pots in shady places. Sow kidney beans, pumpkins, cucumbers for pickling, and (late in the month) endive and lettuces. Plant out cucumbers, marrows, leeks, celery, broccoli, cauliflowers, savoys, and seedlings, and plants propagated by slips. Earth up potatoes, &c. Cut herbs for drying when in flower.

262. July.—Flowers of the Month. —Rose, Carnation, Picotee, Asters, Balsams.

263. Gardening Operations .- Part auricula and polyanthus roots. Take up summer bulbs as they go out of flower, and plant saffron crocus and autumn bulbs. Gather seeds. Clip evergreen borders and edges, strike myrtle slips under glasses. Net fruit trees. Finish budding by the end of the month. Head down espaliers. Sow early dwarf cabbages to plant out in October for spring; also endive, onions, kidney beans for late crop, and turnips. Plant celery, endive, lettuces, cabbages, leeks, strawberries, and cauliflowers. Tie up lettuces. Earth celery. Take up onions, &c., for drying.

264. August. — Flowers of the Month.—Geranium, Verbena, Calceolaria, Hollyhock.

move auriculas to a north-east aspect. 265. Gardening Operations.—Sow Take up bulbous roots as the leaves annuals to bloom indoors in winter, and pot all young stocks raised in the greenhouse. Sow early red cabbages, cauliflowers for spring and summer use, cos and eabbage lettuce for winter crop. Plant out winter crops. Dry herbs and mushroom spawn. Plant out strawberry roots, and net currant trees, to preserve the fruit through the winter.

266. September.—Flowers of the Month.—Clematis, or Traveller's Joy, Jasmine, Passion Flower, Arbutus.

267. Gardening Operations. - Plant crocuses, scaly bulbs, and evergreen shrubs. Propagate by layers and cuttings of all herbaceous plants, currant, gooseberry, and other fruit trees. Plant out seedling pinks. Sow onions for spring plantation, carrots, spinach, and Spanish radishes in warm spots. Earth up celery. House potatoes and edible bulbs. Gather pickling eucumbers. Make tulip and mushroom beds.

268. October. — Flowers of the Month.—Asters, Indian Pink, Chrysanthemum, Stock.

269. Gardening Operations.—Sow fruit stones for stocks for future grafting, also larkspurs and the hardier annuals to stand the winter, and hyacinths and smooth bulbs in pots and glasses. Plant young trees, cuttings of jasmine, honeysuckle, and evergreens. Sow mignonette for pots in winter. Plant cabbages, &c., for spring. Cut down asparagus, separateroots of daisies, irises, &c. Trench, drain, and manure.

270. November. — Flowers of the Month. — Laurestinus, Michaelmas Daisy, Chrysanthemum.

271. Gardening Operations.—Sow sweet peas and garden peas for early flowers and crops. Take up dahlia roots. Complete beds for asparagus and artichokes. Plant dried roots of border flowers, daisies, &c. Take potted mignonette indoors. Make new plantations of strawberries, though it is better to do this in October. Sow peas, leeks, beans, and radishes. Plant rhubarb in rows. Prune hardy trees, and plant stocks of fruit trees. Store carrots, &c. Shelter from frost where it may be required. Plant shrubs for foreing. Continue to trench and manure vacant ground.

272 December. -- Flowers of the Month. -- Cyclamen and Winter Aconite. Holly berries are now available for floral decoration.

273. Gardening Operations. — Continue in open weather to prepare vacant ground for spring, and to protect plants from frost. Cover bulbous roots with matting. Dress flower borders. Prepare forcing ground for cucumbers, and force asparagus and seakale. Plant gooseberry, currant, apple, and pear trees. Roll grass-plats if the season be mild and not too wet. Prepare poles, stakes, pea-sticks, &c., for spring.

274. Kitchen Garden.-This is one of the most important parts of general domestic economy, whenever the situation of a house and the size of the garden will permit the members of a family to avail themselves of the advantages it offers. It is, indeed, much to be regretted that small plots of ground, in the immediate vicinity of the metropolis more especially, are too often converted into flower gardens and shrubberies, or used as mere playgrounds for children, when they might more usefully be employed in raising vegetables for the family. With a little care and attention, a kitchen garden, though small, might be rendered not only useful, but, in fact, as ornamental as a modern grass lawn; and the same expense incurred to make the ground a laboratory of sweets, might suffice to render it agreeable to the palate as well as to the olfactory nerves, and that even without offending the most delicate optics. It is only in accordance with our plan to give the hint, and to put before the reader such novel points as may facilitate the proposed arrangement. It is one objection to the formation of a kitchen garden in front of the dwelling, or in sight of the drawing-room and parlour, that its very nature makes it rather an eyesore than otherwise at all seasons. This, however, may be readily got over by a little attention to neatness

and good order, for the vegetables themselves, if properly attended to, may be made really ornamental; but then, in cutting the plants for use, the business must be done neatly-all useless leaves cleared from the ground, the roots no longer wanted taken up, and the ravages of insects guarded against by sedulous extirpation. It will also be found a great improvement, where space will admit of it, to surround the larger plots of ground, in which the vegetables are grown, with flower borders stocked with herbaceous plants and others, such as annuals and bulbs in due order of succession, or with neat espaliers, with fruit trees, or even gooseberry and currant bushes, trained along them, instead of being suffered to grow in a state of ragged wildness, as is too often the case.

275. Artificial Mushroom Beds .- Mushrooms may be grown in pots, boxes, or hampers. Each box may be about three feet long, one and a half broad, and seven inches in depth. Let each box be half filled with manure in the form of fresh horse-dung from the stables, the fresher the better, but if wet, it should be allowed to dry for three or four days before it is put into the boxes. When the manure has been placed in the box it should be well beaten down. After the second or third day, if the manure has begun to generate heat, break each brick of mushroom spawn (which may be obtained from any seedsman) into pieces about three inches square, then lay the pieces about four inches apart upon the surface of the manure in the box; here they are to lie for six days, when it will probably be found that the side of the spawn next to the manure has begun to run in the manure below; then add one and a half inch more of fresh manure on the top of the spawn in the box, and beat it down as formerly. In the course of a fortnight, when you find that the spawn has run through the manure, the box will be ready to receive the mould on the top; this mould must be two and a half Diaitized by R

inches deep, well beaten down, and the surface made quite even. In the space of five or six weeks the mushrooms will begin to come up; if the mould then seems dry, give it a gentle watering with lukewarm water. The box will continue to produce from six weeks to two months, if duly attended to by giving a little water when dry, for the mushrooms need neither light nor free air. If cut as button mushrooms each box will yield from twenty-four to forty-eight pints, according to the season and other circumstances. They may be kept in dry dark cellars, or any other places where the frost will not reach them. By preparing in succession of boxes, mushrooms may be had all the year through .- They may be grown without the manure, and be of a finer flavour. Take a little straw, and lay it carefully in the bottom of the mushroom box, about an inch thick, or rather more. Then take some of the spawn bricks and break them downeach brick into about ten pieces, and lay the fragments on the straw, as close to each other as they will lie. Cover them up with mould three and a half inches deep, and well pressed down. When the surface appears dry give a little tepid water, as directed for the mode of raising them described above; but this method needs about double the quantity of water that the former does, owing to having no moisture in the bottom, while the other has the manure. The mushrooms will begin to start in a month or five weeks, sometimes sooner, sometimes later, according to the heat of the place where the boxes are situated.

276. Dwarf Plants.—The following method of producing miniature trees is taken from an article on this subject in *Gardening Illustrated*. "Take an orange, and having cut a hole in the peel about the size of a shilling, take out the juice and pulp. Fill the skin thus emptied with some coccoa-nut fibre, fine moss, and charceal, just stiffened with a little loam, and then put an acorn or a date stone, or the seed or

86

kernel of any tree that it is proposed to obtain in a dwarfed form in this mixture, just about the centre of the hollow orange peel. Place the orange peel in a tumbler or vase in a window, and occasionally moisten the contents with a little water through the hole in the peel, and sprinkle the surface apparent through the hole with some fine woodashes. In due time the tree will push up its stem through the compost and the roots will push through The roots must then the orange peel. be cut off flush with the peel, and this process must be repeated at frequent intervals for about two years and a half. The stem of the tree will attain the height of four or five inches and then assume a stunted gnarled appearance, giving it the appearance of an old tree. When the ends of the roots are cut for the last time, the orange peel, which, curiously enough, does not rot, must be painted black and varnished." The writer of the article saw this process carried out by a Chinaman that he had in his service, and the trees thrived and presented a healthy appearance for eight years, when the Chinaman left his employ and took the trees with him. He tried the plan which has been described but failed, but he was successful with an acorn and a datestone which were planted each in a thumb-pot in a mixture of peat and loam. The dwarfing was effected by turning the plants out of the pots at intervals of six weeks and pinching off the ends of the roots that showed themselves behind the compost. This shows that the production of dwarf plants is chiefly due to a constant and systematic checking of the root growth.

277. To clear Rose Trees from Blight. — Mix equal quantities of sulphur and tobacco dust, and strew the mixture over the trees of a morning when the dew is on them. The insects will disappear in a few days. The trees should then be syringed with a decoction of elder leaves.

278. To prevent Mildew on all sorts of Trees.—The best preventive against mildew is to keep the plant subject to it occasionally syringed with a decoction of elder leaves, which will prevent the fungus growing on them.

279. Toads are among the best friends the gardener has; for they live almost exclusively on the most destructive kinds of vermin. Unsightly, therefore, though they may be, they should on all accounts be encouraged; they should never be touched nor molested in any way; on the contrary, places of shelter should be made for them, to which they may retire from the burning heat of the sun. If you have none in your garden, it will be quite worth your while to search for them in your walks, and bring them home, taking care to handle them tenderly, for although they have neither the will nor the power to injure you, a very little rough treatment will injure them; no cucumber or melon frame should be without one or two.

280. Slugs and Snails are great enemies to every kind of garden plant, whether flower or vegetable; they wander in the night to feed, and return at daylight to their haunts. In order to catch them lay cabbage leaves about the ground, especially on the beds which they frequent. Every morning examine these leaves, and you will find a great many taking refuge beneath, and these may be killed by sprinkling them with a little lime or salt. These minerals are very annoying to snails and slugs; a pinch of salt kills them, and they will not touch fresh lime. It is a common practice to sprinkle lime over young crops, and along the edges of beds, about rows of peas and beans, lettuces and other vegetables; but when it has been on the ground some days, or has been moistened by rain, it loses its strength.

281. Traps for Snails.—Snails are particularly fond of bran; if a little is spread on the ground, and covered over with a few cabbage-leaves or tiles, they will congregate under them in great numbers, and by examining them every

Digitized by Microsoft ®

morning, and destroying them, their numbers will be materially decreased.

282. Grubs on orchard trees, and gooseberry and currant bushes, will sometimes be sufficiently numerous to spoil a crop; but if a bonfire be made with dry sticks and weeds on the windward side of the orchard, so that the smoke may blow among the trees, you will destroy thousands; for the grubs have such an objection to smoke, that very little of it makes them roll themselves up and fall off: they must be swept up afterwards and destroyed.

283. Caterpillars and Aphides. -A garden syringe or engine, with a cap on the pipe full of very minute holes, will wash away these disagreeable visitors very quickly. You must bring the pipe close to the plant, and pump hard, so as to have considerable force on, and the plant, however badly infested, will soon be cleared, without receiving any injury. Afterwards rake the earth under the trees, and kill the insects that have been dislodged, or many will recover and elimb up the stems of the plants. Aphides may also he cleared by means of tobacco smoke, but after this has been applied the plant should be well syringed.

284. Butterflies and Moths, however pretty, are the worst enemies one can have in a garden; a single insect of this kind may deposit eggs enough to overrun a tree with caterpillars, therefore they should be destroyed at any cost of trouble.

285. To prevent Destruction of Fruit Buds by Birds.—Just before the buds are ready to burst, and again when they have begun to expand, give them a plentiful dusting with chimney soot. The soot is unpalatable to the birds, and they will attack no -bush that is thus sprinkled. It in no way injures the nascent blossom or leaf, and is washed off in due course of time by the rain.

286. Wasps destroy a good deal of fruit, but every pair of wasps killed in spring saves the trouble and annoyance of a swarm in autumn.

287. Cure for Sting of Wasp or Bee .- A little ammonia applied to the puncture will speedily relieve the pain, and so will the juice of an onion obtained by cutting an onion in half and rubbing the cut part over the part affected. It is necessary, however, to be very careful in any attempt upon a wasp, for its sting, like that of the bee, causes much pain and frequently induces considerable swell-In case of being stung, get the ing. blue-bag from the laundry, and rub it well into the wound as soon as possible. Later in the season, it is customary to hang vessels of beer, or water and sugar, in the fruit-trees, to entice them to drown themselves. A wasp in a window may be killed almost instantaneously by the application of a little sweet oil on the tip of a feather.

288. To protect Dahlias from Earwigs .- Dip a piece of wool or cotton in oil, and slightly tie it round the stalk, about a foot from the earth. The stakes which you will put into the ground to support your plants must also be surrounded by the oiled cotton or wool, or the insects will climb up them to the blossoms and tender tops of the stems. Insects may be prevented from climbing up stakes, trees, &c., by encircling them with a broad ring of tar, which may be renewed as often as may be necessary. Small pots inverted and placed on the top of stakes form a useful trap for slugs, snails, earwigs, &c., which crawl into them for shelter in the early morning, and may thus be caught and destroyed. When it is sought to take earwigs by this means, the bottom of each pot should be filled with a wisp of hay or dried grass, or a little cotton wool.

289. To free Plents from Leaf-Lice.—The following is re commended as a cheap and easy mode of getting rid of this pest:—Mix one ounce of flowers of sulphur with one bushel of sawdust; scatter this over the plants infected with these insects: they will soon be freed, though a second application may possibly be necessary.

83

290. A Moral.

I HAD a little spot of ground, Where blade nor blossom grew, Though the bright sunshine all around Life-giving radiance threw. I mourned to see a spot so bare Of leaves of healthful green, And thought of bowers, and blossoms fair, I frequently had seen. Some seeds of various kinds lay by---I knew not what they were--But, rudely turning o'er the soil, I strewed them thickly there; And day by day I watched them spring

From out the fertile earth, And hoped for many a lovely thing

Of beauty and of worth.

But as I marked their leaves unfold As weeds before my view,

And saw how stubbornly and bold The thorns and nettles grew—

I sighed to think that I had done, Unwittingly, a thing

That, where a beauteous bower should thrive,

But worthless weeds did spring.

And thus I mused ; the things we do, With little heed or ken,

May prove of worthless growth, and strew With thorns the paths of men; For little deeds, like little seeds, May flowers prove, or noxlons weeds !

291. Taking a House.-Before taking a house, be careful to calculate that the rent is not too high in proportion to your means ; for remember that the rent is a claim that must be paid with but little delay, and that the landlord has greater power over your property than any other creditor. It is difficult to assign any fixed proportion between income and rental to suit all cases, but a reasonable basis for the settlement of this point may be found in the assertion that while not less than one-tenth of a man's entire income need be set apart for rent, not more than a sixth, or at the very utmost a fifth should be devoted to this purpose, and this amount ought to include parochial rates and taxes. frized b

292. Having determined the Amount of Rent which you can afford to pay, be careful to select the best and most convenient house which can bo obtained for that sum. And in making that selection let the following matters be carefully considered :

293. First-Carefully regard the Healthfulness of the Situation. Find out the nature of the sub-soil on which the house stands-for example, a gravel on chalk subsoil is better than a subsoil of clay, because the former admits of a speedy escape of the surplus water in time of heavy and continuous rain, while the latter does not. Avoid the neighbourhood of graveyards, and of factories giving forth unhealthy vapours. Avoid low and damp districts. the course of canals, and localities of reservoirs of water, gas works, &c. Make inquiries as to the drainage of the neighbourhood, and inspect the drainage and water supply of the premises. A house standing on an incline is likely to be better drained than one standing upon the summit of a hill, or on a level below a hill. Endeavour to obtain a position where the direct sunlight falls upon the house, for this is absolutely essential to health; and give preference to a house the openings of which are sheltered from the north and east winds.

294. Second — Consider the Distance of the House from your place of occupation : and also its relation to provision markets, and shops in the neighbourhood.

295. Having considered these Material and Leading Features, examine the house in detail, carefully looking into its state of repair; notice the windows that are broken; whether the chimneys smoke; whether they have been recently swept; whether the paper on the walls is damaged, especially in the lower parts, and the corners, by the skirtings; whether the locks, bolts, handles of doors, and window fastenings are in proper condition; make a list of the fixtures; ascertain whether all rent and taxes have been paid by the previous tenant, and whether the person from whom you take the house is the original landlord, or his agent or tenant. And do not commit yourself by the signing of any agreement until you are satisfied upon all these points, and see that all has been done which the landlord may have undertaken to do, before you take possession of the house.

296. If you are about to Furnish a House, buy merely enough to get along with at first, and add other things by degrees. It is only by experience that you can tell what will be the wants of your family. If you spend all your money, you will find you have purchased many things you do not actually want, and have no means left to get many things which you do want. If you have enough, and more than enough, to get everything suitable to your situation, do not think you must spend all, you may be able to lay out in furniture, merely because you happen to have it. Begin humbly. As riches increase, it is easy and pleasant to increase in comforts; but it is always painful and inconvenient to decrease. Neatness, tastefulness, and good sense may be shown in the management of a small household, and the arrangement of a little furniture, as well as upon a larger seale. The consideration which many purchase by living beyond their income, and, of course, living upon others, is not worth the trouble it costs. It does not, in fact, procure a man valuable friends, or extensive influence.

297. Carpets.—In buying carpets, as in everything else, those of the best quality are cheapest in the end. As it is extremely desirable that they should look as clean as possible, avoid buying carpeting that has any white in it. Even a very small portion of white interspersed through the pattern will in a short time give a dirty appearance to the whole.

298. A Carpet in which all the Colours are Light never has a clean, bright effect, from the want of dark tints to contrast and set off the light ones.

299. For a Similar Reason, carpets whose colours are all of what artists call middle tint (neither dark nor light), eannot fail to look dull and dingy, even when quite new.

300. For a Carpet to be really Beautiful and in good taste, there should be, as in a picture, a judicious disposal of light and shadow, with a gradation of very bright and of very dark tints; some almost white, and others almost or quite black.

301. The most truly chaste, rich, and elegant earpets are those which are of one colour only, the pattern, if pattern it may be ealled, being formed by a judicious arrangement of every variety of shade of this colour. For instance, a Brussels carpet entirely red : the pattern formed by shades or tints varying from the deepest erimson (almost a black), to the palest pink (almost a white). Also one of green only, shaded from the darkest bottle-green, in some parts of the pattern, to the lightest pea-green in others. Or one in which there is no colour but brown. in all its various gradations, some of the shades being nearly black, others of a light buff.

302. The Curtains, Sofas, &c., must be of corresponding colours, that the effect of the whole may be satisfactory to the eye.

303. Carpets of many gaudy colours are much less in demand than formerly. Two or three colours only, with the dark and light shades of each, make a very handsome earpet.

304. If you cannot obtain a Hearthrug that exactly corresponds with the carpet, get one entirely different; for a decided contrast looks better than a bad match. The hearth-rug, however, should reflect the colour or colours of the carpet if possible.

305. Large Rugs of Sheepskin, in white, crimson, or black, form comfortable and effective hearth-rugs for a drawing-room or dining-room. In the winter these may be removed and an ordinary woollen rug laid down as long as fires are kept up.

306. In Choosing Paper for a Room, avoid that which has a variety of colours, or a large showy figure, as no furniture can appear to advantage with such. Large figured papering makes a small room look smaller, but, on the contrary, a paper covered with a small pattern makes a room look larger, and a striped paper, the stripes running from ceiling to floor, makes a low room look higher.

307. The best Covering for a Kitchen Floor is a thick unfigured oil-cloth, of one colour. Linoleum or kamptulicon is warmer to the feet than the ordinary painted oilcloth.

308. Family Tool Chests.— Much increvenience and considerable expense might be saved if it were the general custom to keep in every house certain tools for the purpose of performing at home what are called small jobs, instead of being always obliged to send for a mechanic and pay him for executing little things that, in most cases, could be sufficiently well done by a man or boy belonging to the family, if the proper instruments were at hand.

309. The Cost of these Articles is very trifling, and the advantages of having them always in the house are far beyond the expense.

310. For instance, there should be an axe, a hatchet, a saw (a large wood saw also, with a buck or stand, if wood is burned), a hammer, a tackhammer, a mallet, three or four gimlets and bradawls of different sizes, two screw-drivers, a chisel, a small plane, one or two jack-knives, a pair of large scissors or shears, and a carpet fork or stretcher.

311. Also an Assortment of Nails of various sizes, from large spikes down to small tacks, not forgetting some large and small brass-headed nails.

312. An Assortment of Screws, likewise, will be found very convenient, and iron hooks of different sizes on which to hang things.

313. The Nails and Screws should be kept in a wooden box, made with divisions to separate the various sorts and sizes, for it is very troublesome to have them mixed.

314. And let care be taken to keep up the supply, lest it should run out unexpectedly, and the deficiency cause delay and inconvenience at a time when some are wanted.

315. It is well to have somewhere, in the lowerpart of the house, a roomy light closet, appropriated entirely to tools, and things of equal utility, for executing promptly such little repairs as may be required from time to time, without the delay or expense of procuring an artisan. This closet should have at least one large shelf, and that about three feet from the floor.

316. Beneath this Shelf may be a deep drawer, divided into two compartments. This drawer may contain cakes of glue, pieces of chalk, and balls of twine of different size and quality.

317. There may be Shelves at the sides of the closet for glue-pots, pastepots and brushes, pots for black, white, green, and red paint, cans of oil and varnish, paint-brushes, &c.

318. Against the Wall, above the large shelf, let the tools be suspended, or laid across nails or hooks of proper size to support them.

319. This is much better than keeping them in a box, where they may be injured by rubbing against each other, and the hand may be hurt in feeling among them to find the thing that is wanted.

320. But when hung up against the back wall of the closet, of course each tool can be seen at a glance.

821. There is an excellent and simple contrivance for designating the exact places allotted to all these articles in a very complete tool closet.

322. On the Closet Wall, directly under the large nails that support the tools, is drawn with a small brush dipped in black point or ink, a representation in outline of the tool or instrument belonging to that particular place.

323. For instance, under each Saw is sketched the outline of that saw, under each gimlet a sketch of that gimlet, under the screw-drivers are slight drawings of screw-drivers.

324. So that when any Tool that has been taken away for use is brought back to the closet, the exact spot to which it belongs can be found in a moment; and the confusion which is occasioned in putting tools away in a box and looking for them again when they are wanted, is thus prevented.

§25. Wrapping Paper may be piled on the floor under the large shelf. It can be bought at a low price by the ream, at the large paper warehouses; and every house should keep a supply of it in several varieties. For instance, coarse brown paper for common purposes, which is strong, thick, and in large sheets, is useful for packing heavy articles; and equally so for keeping silks, ribbons, blondes, &c., as it preserves their colours.

326. Printed Papers are unfit for wrapping anything, as the printing ink rubs off on the articles enclosed in them, and also soils the gloves of the person that carries the parcel.

327. Waste Newspapers had best be used for lighting fires and singeing poultry. If you have accumulated more than you can use, your butcher or grocer will generally buy them of you if they are clean.

328. Waste Paper that has been written on, cut into slips, and creased and folded, makes very good allumettes or lamp-lighters. These matters may appear of trifling importance, but order and regularity are necessary to happiness.

329. Beds for the Poor.— Beech-tree leaves are recommended for filling the beds of poor persons. They should be gathered on a dry day in the autumn, and perfectly dried. It is said that the smell of them is pleasant and that they will not harbour vermin. They are also very springy. **330.** To Preserve Tables.—A piece of oilcloth (about twenty inches long) is a useful appendage to a comimon sitting-room. Kept in the closet, it can be available at any time, in order to place upon it jars, lamps, &c., whose contents are likely to soil your table during the process of emptying or filling them. A wing and duster are harmonious accompaniments to the oilcloth.

331. Gilt Frames may be protected from flies and dust by pinning tarlatan over them. Tarlatan fit for the purpose may be purchased at the draper's. It is an excellent material for keeping dust from books, vases, wool work, and every description of household ornament.

332. Damp Walls.—The following method is recommended to prevent the effect of damp walls on paper in rooms:—Line the damp part of the wall with sheet lead, rolled very thin, and fastened up with small copper nails. It may be immediately covered with paper. The lead is not to be thicker than that which is used to line teachests.

333. Another mode of preventing the ill effects of damp in walls on wall-paper, is to cover the damp part with a varnish formed of naphtha and shellac,'in the proportion of 4lb. of the latter to a quart of the former. The smell of the mixture is unpleasant, but it wears off in a short time, and the wall is covered with a hard coating utterly impervious to damp, and to which the wall paper can be attached in the usual way.

334. Bedrooms should not be scoured in the winter time, as colds and sickness may be produced thereby. Dry scouring upon the French plan, which consists of scrubbing the floors with dry brushes, may be resorted to, and will be found more effective than can at first be imagined. If a bedroom is wet scoured, a dry day should be chosen—the windows should be opened, the linen removed, and a fire should be lit when the operation is finished. 335. To get rid of a Bad Smell in a Room newly painted.— Place a vessel full of lighted charcoal in the middle of the room, and throw on it two or three handfuls of juniper berries, shut the windows, the chimney, and the door close; twenty-four hours afterwards, the room may be opened, when it will be found that the sickly, unwholesome smell will be entirely gone. The smoke of the juniper berry possesses this advantage, that should anything be left in the room, such as tapestry, &c., none of it will be spoiled.

336. Smell of Paint.—To get rid of the smell of oil paint, let a pailful of water stand in the room hewly painted.

337. If a Larder, by its Position, will not admit of opposite windows, a current of air should be admitted by means of a flue from the outside.

338. To keep a Door open, place a brick covered neatly with a piece of carpeting against it, when opened sufficiently.

339. To Ascertain whether a Bed be Aired.—Introduce a drinking glass between the sheets for a minute or two, just when the warming-pan is taken out; if the bed be dry, there will only be a slight cloudy appearance on the glass, but if not, the damp of the bed will collect in and on the glass and assume the form of drops—a warning of langer.

340. To prevent the Smoking of a Lamp. — Soak the wick in strong vinegar, and dry it well before you use it; the flame will then burn clear and bright.

341. Water of every kind, except rain water, will speedily cover the inside of a tea-kettle with an unpleasant crust; this may easily be guarded against by placing a clean oyster-shell or a piece of stone or marble in the teakettle. The shell or stone will always keep the interior of the kettle in good order, by attracting the particles of earth or of stone.

342. To Soften Hard Water, or purify river water, simply boil it,

and then leave it exposed to the atmosphere.

343. Cabbage Water should be thrown away immediately it is done with, and the vessel rinsed with clean water, or it will cause unpleasant smells.

844. A little Charcoal mixed with clear water thrown into a sink will disinfect and deodorize it. Chloride of lime and carbolic acid considerably diluted, if applied in a liquid form, are good disinfectants, and carbolic powder—a pink powder with a smell resembling tar, and sold at about 2d. per lb.—is both useful and effective. The air of a bedroom may be pleasantly sweetened by throwing some ground coffee on a fire shovel previously heated.

345. Where a Chimney smokes only when a fire is first lighted, it may be guarded against by allowing the fire to kindle gradually, or by heating the chimney by burning straw or paper in the grate previous to laying in the fire.

346. Ground Glass. — The frosted appearance of ground glass may be very nearly imitated by gently dabbing the glass over with a paint brush dipped in white paint or any other oil colour. The paint should be thin, and but very little colour taken up at one time on the end of the bristles. When applied with a light and even touch the resemblance is considerable.

347. Family Clocks ought only to be oiled with the very purest oil, purified by a quart of lime water to a gallon of oil, in which it has been well shaken, and suffered to stand for three or four days, when it may be drawn off.

348. Neat Mode of Soldering.—Cut out a piece of tinfoil the size of the surfaces to be soldered. Then dip a feather in a solution of sal ammoniac, and wet over the surfaces of the metal, then place them in their proper position with the tinfoil between. Put the metals thus arranged on a piece of iron hot enough to melt the foil. When cold the surfaces will be found firmly soldered together.

349. Maps and Charts.—Maps, charts, or engravings may be effectually varnished by brushing a very delicate coating of gutta-percha solution over their surface. It is perfectly transparent, and is said to improve the appearance of pictures. By coating both sides of important documents they can be kept waterproof and preserved perfectly.

350. Furniture made in the winter, and brought from a cold warehouse into a warm apartment, is very liable to crack.

351. Paper Fire-Screens should be sized and coated with transparent varnish, otherwise they will soon become soiled and discoloured.

352. Pastilles for Burning.— Cascarilla bark, eight drachms; gum benzoin, four drachms; yellow sanders, two drachms; styrax, two drachms; olibanum, two drachms; charcoal, six ounces; nitre, one drachm and a half; mueilage of tragacanth, sufficient quantity. Reduce the substances to a powder, and form into a paste with the mueilage, and divide into small cones; then put them into an oven until quite dry.

353. Easy Method of Breaking Glass to any required Figure.—Make a small notch by means of a file on the edge of a piece of glass, then make the end of a tobaccopipe, or of a rod of iron of the same size, red hot in the fire, apply the hot iron to the notch, and draw it slowly along the surface of the glass in any direction you please: a crack will follow the direction of the iron.

354. Bottling and Fining.— Corks should be sound, clean; and sweet. Beer and porter should be allowed to stand in the bottles a day or two before being corked. If for speedy use, wiring is not necessary. Laying the bottles on their sides will assist the ripening for use. Those that are to be kept should be wired, and put to stand upright in sawdust. Wines should be bottled in spring. If not fine enough, draw off a jugful and dissolve isinglass in it, in the proportion of half an ounce to ten gallons, and then pour back through the bung-hole. Let it stand a few weeks. Tap the cask above the lees. When the isinglass is put into the cask, stir it round with a stick, taking great care not to touch the lees at the bottom. For white wine only, mix with the isinglass a quarter of a pint of milk to each gallon of wine, some whites of eggs, beaten with some of the wine. One white of an egg to four gallons makes a good fining.

355. To Sweeten Casks.—Mix half a pint of vitriol with a quart of water, pour it into the barrel, and roll it about; next day add one pound of chalk, and roll again. Bung down for three or four days, then rinse well with hot water.

356. Oil Paintings hung over the mantel-piece are liable to wrinkle with the heat.

357. To Loosen Glass Stoppers of Bottles.-With a feather rub a drop or two of salad oil round the stopper, close to the mouth of the bottle or decanter, which must then be placed before the fire, at the distance of about eighteen inches; the heat will cause the oil to insinuate itself between the stopper and the neck. When the bottle has grown warm, gently strike the stopper on one side, and then on the other, with any light wooden instrument; then try it with the hand: if it will not yet move, place it again before the fire, adding another drop of oil. After a while strike again as before; and, by persevering in this process, however tightly it may be fastened in, you will at length succeed in loosening it.

858. The Best Oil for Lamps, whether animal, vegetable, or mineral, is that which is clear and nearly colourless, like water.

859. China Teapots are the safest, and, in many respects, the most pleasant. Wedgwood ware is very apt, after a time, to acquire a disagreeable taste.

Digitized by Microsoft®

360. Care of Linen. — When linen is well dried and laid by for use, nothing more is necessary than to secure it from damp and insects. It may be kept free from the latter by a judicious mixture of aromatic shrubs and flowers, cut up and sewed in silken bags, which must be interspersed among the drawers and shelves. The ingredients used may consist of lavender, thyme, roses, cedar shavings, powdered sassafras, eassia, &c., into which a few drops of otto of roses, or other strong-scented perfume may be thrown.

361.—Repairing Linen. — In all eases it will be found more consistent with economy to examine and repair all washable articles, more especially linen, that may stand in need of it, previous to sending them to the laundry. It will also be prudent to have every article carefully numbered, and so arranged, after washing, as to have their regular turn and term in domestic use.

362. Mending. - When you make a new article always save the pieces until "mending day," which may come sooner than expected. It will be well even to buy a little extra quantity for repairs. Read over repeatedly the "Domestic Hints" (pars. 1783-1807). These numerous paragraphs contain most valuable suggestions, that will be constantly useful if well remembered. They should be read frequently that their full value may be secured. Let your servants also read them, for nothing more conduces to good housekeeping than for the servant to understand the "system" which her mistress approves of.

363. Cleansing of Furniture. —The cleaning of furniture forms an important part of domestic economy, not only in regard to neatness, but also in point of expense.

364. The Readiest Mode indeed consists in good manual rubbing, or the application of a little elbow-grease, as it is whimsically termed; but our finest edbinet work requires something more, '

where brilliancy of polish is of importance.

² 365. The Italian Cabinet-Work in this respect excels that of any other country. The workmen first saturate the surface with olive oil, and then apply a solution of gum arabic dissolved in boiling alcohol. This mode of varnishing is equally brilliant, if not superior, to that employed by the French in their most elaborate works.

366. But another Mode may be substituted, which has less the appearance of a hard varnish, and may always be applied so as to restore the pristine beauty of the furniture by a little manual labour. Heat a gallon of water, in which dissolve one pound and a half of potash; and a pound of virgin wax, boiling the whole for half an hour, then suffer it to cool, when the wax will float on the surface. Put the wax into a mortar, and triturate it with a marble pestle, adding soft water to it until it forms a soft paste, which, laid neatly on furniture, or even on paintings, and earefully rubbed when dry with a woollen rag, gives a polish of great brilliancy, without the harshness of the drier varnishes.

367. Marble Chimney-Pieces may also be rubbed with it, after cleaning the marble with diluted muriatic acid, or warm soap and vinegar; but the iron or brass work connected with them requires other processes.

368. Polished Iron Work may be preserved from rust by an inexpensive mixture, consisting of copal varnish intimately mixed with as much olive oil as will give it a degree of greasiness, adding thereto nearly as much spirit of turpentine as of varnish.

369. Cast Iron Work is best preserved by the common method of rubbing with black-lead.

370. If Rust has made its appearance on grates or fire-irons, apply a mixture of two parts of tripoli to one of sulphur, intimately mingledon a marble slab, and laid on with a piece of soft leather. Or emery and oil may be applied with excellent effect; not laid on

Digitized by Microsoft®

in the usual slovenly way, but with a spongy piece of fig wood fully saturated with the mixture. This will not only clean but impart a polish to the metal as well.

S71. Brass Ornaments, when not gilt or lackered, may be cleaned in the same way, and a fine colour given to them, by two simple processes.
372. The First is to beat sal ammo-

372. The First is to beat sal ammoniac into a fine powder, then to moisten it with soft water, rubbing it on the ornaments, which must be heated over charcoal, and rubbed dry with bran and whiting.

373. The Second is to wash the brasswork with roche alum boiled in strong ley, in proportion of an ounce to a pint; when dry, rub it with fine tripoli. Either of these processes will give to brass the brilliancy of gold.

374. Carpets.-If the corner of a carpet becomes loose and prevents the door opening, or trips every one up that enters the room, nail it down at once. A dog's-eared carpet marks the sloven as well as the dog's-eared book. An. English gentleman, travelling some years ago in Ireland, took a hammer and tacks with him, because he found dog's-eared carpets at all the inns where he rested. At one of these inns he tacked down the carpet, which, as usual, was loose near the door, and soon afterwards rang for his dinner. While the carpet was loose the door could not be opened without a hard push; so when the waiter came up, he just unlatched the door, and then going back a couple of yards, he rushed against it, as his habit was, with a sudden spring, to force it open. But the wrinkles of the carpet were no longer there to stop it, and not meeting with the expected resistance, the unfortunate waiter fell full length into the room. It had never entered his head that so much trouble might be saved by means of a hammer and half a dozen tacks, until his fall taught him that makeshift is a very unprofitable kind of shift. There are a good many houses in England where a similar practical lesson might be of service.

375. Cleaning Carpets.-Take a pail of cold water, and add to it three gills of ox-gall. Rub it into the carpet with a soft brush. It will raise a lather, which must be washed off with clear cold water. Rub dry with a clean cloth. Before nailing down a carpet after the floor has been washed, be certain that the floor is quite dry, or the nails will rust and injure the carpet. Fuller's earth is used for cleaning carpets, and weak solutions of alum or soda are used for reviving the colours. The crumb of a hot wheaten loaf rubbed over a carpet has been found effective.

376. Beat a Carpet on the wrong side first; and then more gently on the right side. Beware of using sticks with sharp points, which may tear the carpet.

377. Sweeping Carpets.—Persons who are accustomed to use tealeaves for sweeping their carpets, and find that they leave stains, will do well to employ fresh cut grass instead. It is better than tea-leaves for preventing dust, and gives the carpets a very bright, fresh look.

378. A Half-worn Carpet may be made to last longer by ripping it apart, and transposing the breadths.

379. A Stair Carpet should never be swept down with a long broom, but always with a shorthandled brush, a dust-pan being held closely under each step of the stairs during the operation of sweeping.

380. Cilcloth should never be scrubbed with a brush, but, after being first swept, it should be cleansed by washing with a large soft cloth and lukewarm or cold water. On no account use soap or hot water, as either will injure the paint, and in time remove it.

381. Straw Matting may be cleaned with a large coarse cloth dipped in salt and water, and then wiped dry. The salt prevents the matting from turning yellow.

382. Method of Cleaning Paper-Hangings.—Cut into eight half quarters a quartern loaf, two days old; it must be neither newer nor staler. With one of these pieces, after having blown off all the dust from the paper to be cleaned, by the means of a good pair of bellows, begin at the top of the room, and, holding the crust in the hand, wipe lightly downward with the crumb, about half a yard at each stroke, till the upper part of the hangings is completely cleaned all round. Then go round again, with the like sweeping stroke downwards, always commencing each successive course a little higher than the upper stroke had extended, till the bottom be finished. This operation, if carefully performed, will frequently make very old paper Great care look almost equal to new. must be taken not to rub the paper hard, nor to attempt cleaning it the cross or horizontal way. The surface of the bread, too, must be always cut away as soon as it becomes dirty, and the pieces renewed as often as may be necessary.

383. Rosewood Furniture should be rubbed gently every day with a clean soft cloth to keep it in order.

384. Ottomans and Sofas, covered with cloth, damask, or chintz, will look better for being eleaned occasionally with bran and flannel.

385. Dining Tables may be polished by rubbing them for some time with a soft cloth and a little linseed oil.

386. Mahogany Frames of Sofas, Chairs, &c., should be first well dusted, and then cleaned with a flannel dipped in sweet oil or linseed oil.

387. To Clean Cane-bottom Chairs.—Turn the chair bottom upwards, and with hot water and a sponge wash the canework well, so that it may become completely soaked. Should it be very dirty you must add soap. Let it dry in the open air, or in a place where there is a thorough draught, and it will become as tight and firm as when new, provided none of the strips are broken.

388. Alabaster.—Stains may be removed by washing with soap and water, then whitewashing the stained

part, letting it stand some hours, then washing off the whitewash, and rubbing the stained part with a flannel moistened with lukewarm soap and water.

389. To Clean Marble.—Take two parts of common soda, one part of pumice stone, and one part of finely powdered chalk; sift it through a fine sieve, and mix it with water. Rub the marble well all over with the mixture, and the stains will be removed; then wash the marble with soap and water, and it will be as clean as it was at first.

390. Glass should be washed in cold water, which gives it a brighter and clearer look than when cleansed with warm water; or, what is better, wash in warm water and rinse in cold water.

391. Glass Vessels, and other utensils, may be purified and cleaned by rinsing them out with powdered charcoal.

392. Bottles.—There is no easier method of cleaning glass bottles than putting into them fine coal-ashes, and well shaking, either with water or not, hot or cold, according to the substance that fouls the bottle. Charcoal left in a bottle or jar for a little time will take away disagreeable smells.

Japanned 393. Cleaning Waiters, Urns, &c.-Rub on with a sponge a little white soap and some lukewarm water, and wash the waiter or urn quite clean. Never use hot water, as it will cause the japan to scale off. Having wiped it dry, sprinkle a little flour over it ; let it remain untouched for a short time, and then rub it with a soft dry cloth, and finish with a silk handkerchief. White heat marks on the waiters are difficult to remove; but rubbing them with a flannel dipped in sweet oil, and afterwards in spirits of wine, may be tried. Waiters of papier maché should be washed with a sponge and cold water only, and dredged with flour while danip. After the lapse of a few minutes the flour must be wiped off,

and the article polished with a silk handkerchief.

394. Papier Maché articles of all kinds should be washed with a sponge and cold water, without soap, dredged with flour while damp, and polished with a flannel or a silk handkerchief.

395. Brunswick Black for Varnishing Grates. — Melt four pounds of common asphaltum, and add two pints of linseed oil, and one gallon of oil of turpentine. This is usually put up in stoneware bottles for sale, and is used with a paint brush. If too thick, more turpentine may be added.

396. Blacking for Stoves may be made with half a pound of blacklead finely powdered, and (to make it stick) mix with it the whites of three eggs well beaten; then dilute it with sour beer or porter till it becomes as thin as shoe-blacking; after stirring it, set it over hot coals to simmer for twenty minutes; when cold it may be kept for use.

397. To Clean Knives and Forks.—Wash the blades in warm (but not hot) water, and afterwards rub them lightly over with powdered rottenstone mixed to a paste with a little cold water; then polish them with a clean cloth.

398. For Cleaning Painted Wainscot or other woodwork, fuller's earth will be found cheap and useful: on wood not painted it forms an excellent substitute for soap.

399. To Scour Boards.—Lime, one part; sand, three parts; soft soap, two parts. Lay a little on the boards with the scrubbing brush, and rub thoroughly. Rinse with clean water, and rub dry. This will keep the boards of a good colour, and keep away vermin.

400. Charcoal.—All sorts of glass vessels and other utensils may be purified from long-retained smells of evey kind, in the easiest and most perfect manner, by rinsing them out well with charcoal powder, after the grosser impurities have been scoured

off with sand and potash. Rubbing the teeth and washing out the mouth with fine charcoal powder, will render the teeth beautifully white, and the breath perfectly sweet, where an offensive breath has been owing to a scorbutic disposition of the gums. Putrid water is immediately deprived of its bad smell by charcoal. When meat, fish, &c., from intense heat, or long keeping, are likely to pass into a state of corruption, a simple and pure mode of keeping them sound and healthful is by putting a few pieces of charcoal, each about the size of an egg, into the pot or saucepan wherein the fish or flesh is to be boiled. Among others, an experiment of this kind was tried upon a turbot, which appeared to be too far gone to be eatable; the cook, as advised, put three or four pieces of charcoal, each the size of an egg, under the strainer in the fish-kettle; after boiling the proper time, the turbot came to the table sweet and firm.

401. To take Stains cut of Mahogany Furniture.— Stains and spots may be taken out of mahogany with a little aquafortis or oxalic acid and water, rubbing the part with a cork dipped in the liquid till the colour is restored. Then wash the wood well with water, and dry and polish as usual.

402. To take Ink-Stains out of Mahogany.—Put a few drops of spirits of nitre in a teaspoonful of water; touch the spot with a feather dipped in the mixture, and as soon as the ink disappears, rub it over with a rag wetted in cold water, or there will be a white mark, which will not be easily effaced.

ards ververs of s of s of s of s of s of most out the tops and other portions of silver inkstands may be completely eradicated by making a little chloride of line into a paste with water, and rubbing it upon the stains. Chloride of lime has been misnamed "The general bleacher," but it is a great enemy to all metallie surfaces.

DISEASE IS THE PUNISHMENT OF NEGLECT.

404. To take Ink-Stains out of a Coloured Table-Cover.— Dissolve a teaspoonful of oxalic acid in a teacup of hot water; rub the stained part well with a flannel or linen rag dipped in the solution.

405. Ink Stains.—Very frequently, when logwood has been used in manufacturing ink, a reddish stain still remains, after the use of oxalic acid, as in the former directions. To remove it, procure a solution of the chloride of lime, and apply it in the same manner as directed for the oxalic acid.

406. To take Ink out of Boards.—Apply strong muriatic acid, or spirits of salts, with a piece of cloth ; afterwards wash well with water.

407. Cil or Grease may be removed from a hearth by covering it immediately with hot ashes, or with burning coals.

408. Marble may be Cleaned by mixing up a quantity of the strongest scap-lees with quick-lime, to the consistence of milk, and laying it on the marble for twenty-four hours; clean it afterwards with scap and water.

409. Silver and Plated Ware should be washed with a sponge and warm soapsuds every day after using, and wiped dry with a clean soft towel.

410. Bronzed Chandeliers, Lamps, &c., should be merely dusted with a feather-brush, or with a soft cloth, as washing them will take off the bronzing.

411. To clean Brass Ornaments.—Wash the brasswork with roche alum boiled to a strong ley, in the proportion of an ounce to a pint. When dry it must be rubbed with fine tripoli.

412. For Cleaning Brasses belonging to mahogany furniture, use either powdered whiting or scraped rotten-stone, mixed with sweet oil and rubbed on with chamois leather.

413. Brasses, Britannia they cannot be conveniently Metal, Tins, Coppers, &c., may have a pair of steps to stand up be cleaned with a mixture of rotten- mind that they stand steady

stone, soft soap, and oil of turpentine, mixed to the consistency of stiff putty. The stone should be powdered very fine and sifted. The articles should first be washed with hot water, to remove grease; then a little of the above mixture, mixed with water, should be rubbed over the metal; then rub off briskly with dry, clean rag or leather, and a beautiful polish will be obtained.

414. To preserve Steel Goods from Rust.—After bright grates have been thoroughly cleaned, they should be dusted over with unslacked lime, and thus left until wanted. Coils of piano wires, thus sprinkled, will keep from rust for many years. Tableknives which are not in constant use ought to be put in a case in which sifted quicklime is placed, about eight inches deep. They should be plunged to the top of the blades, but the lime should not touch the handles.

415. To keep Iron and Steel Goods from Rust.—Dissolve half an ounce of camphor in one pound of hog's lard; take off the scum: mix as much black lead as will give the mixture an iron colour. Iron and steel goods, rubbed over with this mixture, and left with it on twenty-four hours, and then dried with a linen cloth, will keep clean for months. Valuable articles of cutlery should be wrapped in zine foil, or be kept in boxes lined with zine. This is at once an easy and most effective method.

416. Iron Wipers. — Old soft towels, or pieces of old sheets or tablecloths, make excellent wipers for iron and steel goods.

417. To Clean Looking-Glasses.—First wash the glass all over with lukewarm soapeuds and a sponge. When dry, rub it bright with a chamois leather on which a little prepared chalk, finely powdered, has been sprinkled.

418. To Clean Mirrors, &c.— If they should be hung so high that they cannot be conveniently reached, have a pair of steps to stand upon; but mind that they stand steady Then take a piece of soft sponge, well washed, and cleaned from everything gritty, dip it into water and squeeze it almost dry, dip it into some spirit of wine, and then rub it over the glass. Next, dust the glass over with some powder blue or whiting sifted through muslin; wipe the powder lightly and quickly off again with a cloth; then take a clean cloth, and rub the glass well once more, and finish by rubbing it with a silk handkerchief. If the glass be very large, clean one-half at a time, as otherwise the spirit of wine will dry before it can be rubbed off. If the frames are not varnished, the greatest care is necessary to keep them quite dry, so as not to touch them with the sponge, as this will discolour or take off the gilding. To clean the frames, take a little raw cotton in the state of wool, and rub the frames with it; this will take off all the dust and dirt without injuring the gilding. If the frames are well varnished, rub them with spirit of wine, which will take out all spots, and give them a fine polish. Varnished doors may be done in the same manner. Never use any cloth to frames or drawings, or oil paintings, when cleaning and dusting them.

419. China and Glass.-The best material for cleansing either porcelain or glass, is fuller's earth : but it must be beaten into a fine powder, and carefully cleared from all rough or hard particles, which might endanger the polish of the surface.

420. In Cleaning porcelain, it must also be observed that some species require more care and attention than others, as every person must have observed that china-ware in common use frequently loses some of its colours.

421. The Red, especially of vermilion, is the first to go, because that colour, together with some others, is laid on by the Chinese after burning.

422. The Modern Chinese Porcelain is not, indeed, so susceptible of this rubbing or wearing off, as vegetable reds are now used by them instead of the mineral colony tized by Mic 430. Clothes Closets that have

423. It ought to be taken for granted that all china or glass ware is well tempered: yet a little careful attention may not be misplaced, even on that point; for though ornamental china or glass-ware is not exposed to the action of hot water in common domestic use, yet it may be injudiciously immersed therein for the purpose of cleaning; and as articles intended solely for ornament are not so highly annealed as others, it will be proper never to apply water beyond a tepid temperature.

424. An ingenious and simple mode of annealing glass has been some time in use by chemists. It consists in immersing the vessel in cold water, gradually heated to the boiling point, and suffered to remain till cold, when it will be fit for use. Should the glass be exposed to a higher temperature than that of boiling water, it will be necessary to immerse it in oil.

425. To take Marking-Ink out of Linen.-Use a solution of cyanide of potassium applied with a camel-hair brush. After the marking ink disappears, the linen should be well washed in cold water.

426. To take Stains of Wine out of Linen .- Hold the articles in milk while it is boiling on the fire, and the stains will soon disappear.

427. Fruit Stains in Linen.-To remove them, rub the part on each side with yellow soap, then tie up a piece of pearlash in the cloth, &c., and soak well in hot water, or boil ; afterwards expose the stained part to the sun and air until the stain is removed.

428. Mildewed Linen may be restored by soaping the spots while wet, covering them with fine chalk scraped to powder, and rubbing it well in.

429. To keep Moths, Beetles, &c., from Clothes.-Put a piece of camphor in a linen bag, or some aromatic herbs, in the drawers, among linen or woollen clothes, and no insects will come near them.

100

become infested with moths, should be well rubbed with a strong decoction of tobacco, and repeatedly sprinkled with spirits of camphor.

431. To remove Stains from Floors. - For removing spots of grease from boards, take fuller's earth and pearlash, of each a quarter of a pound, and boil in a quart of soft water. While hot lay the mixture on the greased parts, allowing it to remain on them from ten or twelve hours ; after which it may be scoured off with sand and water. A floor much spotted with grease should be completely washed over with this mixture the day before it is scoured. Fuller's earth and ox-gall, boiled together, form a very powerful cleansing mixture for floors or carpets. Stains of ink are removed by the application of strong vinegar, or salts of lemon.

432. Scouring Drops for removing Grease.—There are several preparations of this name; one of the best is made as follows:—Camphine, or spirit of turpentine, three ounces: essence of lemon, one ounce; mix and yut up in a small phial for use when required.

433. To take Grease out of Velvet or Cloth. — Pour some turpentine over the part that is greasy; rub it till quite dry with a piece of clean flannel; if the grease be not quite removed, repeat the application, and when done, brush the part well, and hang up the garment in the open air to take away the smell.

434. Medicine Stains may be removed from silver spoons by rubbing them with a rag dipped in sulphuric acid, and washing it off with scapsuds.

435. To Extract Grease Spots from Books or Paper. — Gently warm the greased or spotted part of the book or paper, and then press upon it pieces of blotting-paper, one after another, so as to absorb as much of the grease as possible. Have ready some fine clear essential oil of turpentine heated almost to a boiling state, warm

the greased leaf a little, and then, with a softclean brush, apply the heated turpentine to both sides of the spotted part. By repeating this application, the grease will be extracted. Lastly, with another brush dipped in rectified spirit of wine, go over the place, and the grease will no longer appear, neither will the paper be discoloured.

436. Stains and Marks from Books.—A solution of oxalic acid, citric acid, or tartaric acid, is attended with the least risk, and may be applied to paper and prints without fear of damage. These acids, which take out writing ink, and do not touch the printing, can be used for restoring books where the margins have been written upon, without injuring the text.

437. To take Writing Ink out of Paper.—Solution of muriate of tin, two drachms; water, fourdrachms. To be applied with a camel-hair brush. After the writing has disappeared, the paper should be passed through water, and dried.

438. A Hint on Household Management.-Have you ever observed what a dislike servants have to anything cheap? They hate saving their master's money. I tried this experiment with great success the other day. Finding we consumed a vast deal of soap, I saf down in my thinking chair, and took the soap question into consideration, and I found reason to suspect we were using a very expensive article, where a much cheaper one would serve the purpose better. I ordered half a dozen pounds of both sorts, but took the precaution of changing the papers on which the prices were marked before giving them into the hands of Betty. "Well, Betty, which soap do you find washes best ?" "Oh, please sir, the dearest, in the blue paper; it makes a lather as well again as the other." "Well, Betty, you shall always have it then ;" and thus the unsuspecting Betty saved me some pounds a year, and washed the clothes better -Rev. Sydney Smith.

439. Domestic Rules.-Mrs.

Digitized by Microsoft®

Hamilton, in her "Coltagers of Glenburnie," gives three simple rules for the regulation of domestic affairs, which deserve to be remembered, and which would, if carried into practice, be the means of saving time, labour, and patience, and of making every house a "well-ordered" one. They are as follows:—i. Do everything in its proper time. ii. Keep everything to its proper use. iii. Put everything in its proper place.

440. An Ever-dirty Hearth, and a grate always choked with cinders and ashes, are infallible evidences of bad housekeeping.

441. Economy.—If you have a strip of land, do not throw away soapsuds. Soapsuds are good manure for bushes and young plants.

442. Woollen Clothes should be washed in very hot suds, and not rinsed. Lukewarm water shrinks them.

443. Do not let coffee and tea stand in tin.

444. Scald your wooden-ware often, and keep your tin-ware dry.

and keep your tin-ware dry. 445. Preserve the backs of old letters to write upon.

446. If you have Children who are learning to write, buy coarse white paper by the quantity, and make it up into writing-books. This does not cost half so much as it does to buy them ready made at the stationer's.

447. See that nothing is thrown away which might have served to nourish your own family or a poorer one.

448. As far as possible, have pieces of bread eaten up before they become hard: spread those that are not eaten, and let them dry, to be pounded for puddings, or soaked for brewis.

449. Brewis is made of crusts and dry pieces of bread, soaked a good while in hot milk, mashed up, and eaten with salt. Above all, do not let crusts accumulate in such quantities that they eannot be used. With proper care, there is no need of losing a particle of bread.

450. All the Mending in the house should be done once a week if possible.

451. Never put out Sewing. If it be not possible to do it in your own family, hire some one to come to the house and work with them.

452. A Warming-Pan full of coals, or a shovel of coals, held over varnished furniture, will take out white spots. Care should be taken not to hold the pan near enough to scorch; the place to which heat has thus been applied, should be rubbed with a flannel while warm.

453. Sal-Volatile or hartshorn will restore colours taken out by acid. It may be dropped upon any garment without doing harm.

454. New Iron should be very gradually heated at first. After it has become inured to the heat, it is not so likely to crack.

455. Clean a Brass Kettle, before using it for cooking, with salt and vinegar.

456. Shaking Carpets.—The oftener carpets are shaken the longer they wear; the dirt that collects under them grinds out the threads.

457. All Linen Rags should be saved, for they are useful in sickness. If they have become dirty and worn by cleaning silver, &c., wash them and scrape them into lint.

458. If you are troubled to get Soft Water for Washing, fill a tub or barrel halffull of wood ashes, and fill it up with water, so that you may have ley whenever you want it. A gallon of strong ley, put into a great kettle of hard water, will make it as soft as rain water. Some people use pearlash, or potash; but this costs something, and is very apt to injure the texture of the cloth.

459. Do not let Knives be dropped into hot dish-water. It is a good plan to have a large tin pot to wash them in, just high enough to wash the blades *without wetting* the handles.

460. It is better to accomplish perfectly a very small amount of work, than to half do ten times as much.

461. Charcoal Powder will be found a very good thing to give knives a first-rate polish.

Digitized by Microsoft®

462. A Bonnet and Trimmings may be worn a much longer time, if the dust be brushed well off after walking.

463. Much Knowledge may be obtained by the good housewife observing how things are managed in well-regulated families.

464. Apples intended for dumplings should not have the core taken out of them, as the pips impart a delicious flavour to the dumpling.

465. A Rice Pudding is excellent without either eggs or sugar, if baked gently: it keeps better without eggs.

466. "Wilful Waste makes Woful Want."-Do not cook a fresh joint whilst any of the last remains uneaten -hash it up, and with gravy and a little management, eke out another day's dinner.

467. The Shanks of Mutton make a good stock for nearly any kind of gravy, and they are very cheap a dozen may be had for a penny, enough to make a quart of delicious soup.

468. Thick Curtains, closely drawn around the bed, are very injurious, because they not only confine the effluria thrown off from our bodies whilst in bed, but interrupt the current of pure air.

469. Regularity in the payment of accounts is essential to housekeeping. All tradesmen's bills should be paid weekly, for then any errors can be detected whilst the transactions are fresh in the memory.

470. Allowing Children to Talk incessantly is a mistake. We do not mean to say that they should be restricted from talking in proper seasons, but they should be taught to know when it is proper for them to cease.

471. Blacking for Leather Seats, &c.—Beat well the yolks of two eggs and the white of one: mix a tablespoonful of gin and a teaspoonful of sugar, thicken it with ivory black, add it to the eggs, and use as common blacking; the seats or cushions being left a day or two to harden. This is good for dress boots and shoes. 472. Black Beviver for Black Cloth.—Bruised galls, one pound; logwood, two pounds; green vitricl, half a pound; water, five quarts. Boil for two hours, and strain. Use to restore the colour of black cloth.

473. A Green Paint for Garden Stands, &c., may be obtained by mixing a quantity of mineral green and white lead, ground in turpentine, with a small portion of turpentine varnish for the first coat; for the second, put as much varnish in the colour as will produce a good gloss.

474. Hints for Home Comfort.

i. Eat slowly and you will not overeat.

ii. Keeping the feet warm will prevent headaches.

iii. Late at breakfast—hurried for dinner—cross at tea.

iv. A short needle makes the most expedition in plain sewing.

v. Between husband and wife little attentions beget much love.

vi. Always lay your table neatly, whether you have company or not.

vii. Put your balls or reels of cotton into little bags, leaving the ends out.

viii. Whatever you may choose to give away, always be sure to keep you temper.

ix. Dirty windows speak to the passer-by of the negligence of the inmates.

x. In cold weather a leg of mutton improves by being hung three, four, or five weeks.

xi. When meat is hanging, change its position frequently, to equally distribute the juices.

xii. There is much more injury done by admitting visitors to invalids than is generally supposed.

xiii. Matches, out of the reach of children, should be kept in every bedroom. They are cheap enough.

xiv. Apple and suet dumplings are lighter when boiled in a net than a cloth. Skim the pot well.

xv. When sheets or chamber towels get thin in the middle, cut them in

Digitized by Microsoft ®

two, sew the selvedges together, and hem the sides.

xvi. When you are particular in wishing to have precisely what you want from a butcher, go and buy it yourself.

xvii. A flannel petticoat will wear as nearly as long again, if turned hind part before, when the front begins to wear thin.

xviii. People in general are not aware how very essential to the health of the inmates is the free admission of light into their houses.

xix. When you dry salt for the table, do not place it in the salt cellars until it is cold, otherwise it will harden into a lump.

xx. Never put away plate, knives and forks, &c., uncleaned, or great inconvenience will arise when the articles are wanted.

xxi. Feather beds should be opened every third year, the ticking well dusted, soaped, and waxed, the feathers dressed and returned.

xxii. Persons of defective sight, when threading a needle, should hold it over something white, by which the sight will be assisted.

xxiii. In mending sheets and shirts, put in pieces sufficiently large, or in the first washing the thin parts give way, and the work done is of no avail.

xxiv. When reading by candlelight, place the candle behind you, that the rays may pass over your shoulder, on to the book. This will relieve the eyes.

xxv. A wire fire-guard, for each fire-place in a house, costs little, and greatly diminishes the risk to life and property. Fix them before going to bed.

xxvi. In winter, get the work forward by daylight, to prevent running about at night with candles. Thus you escape grease spots, and risks of fire.

xxvii.—Be at much pains to keep your children's feet dry and warm. Don't bury their bodies in heavy flannels and wools, and leave their arms and legs naked. **xxviii.** Apples and pears, cut into quarters and stripped of the rind, baked with a little water and sugar, and eaten with boiled rice, are capital food for children.

xxix. A leather strap, with a buckle to fasten, is much more commodious than a cord for a box in general use for short distances; cording and uncording is a tedious job.

xxx. After washing, overlook linen, and stitch on buttons, hooks and eyes, &c.; for this purpose keep a "housewife's friend," full of miscellaneous threads, cottons, buttons, hooks, &c.

xxxi. For ventilation open your windows both at top and bottom. The fresh air rushes in one way, while the foul escapes the other. This is letting in your friend and expelling your enemy.

xxxii. There is not any real economy in purchasing cheap calico for night-shirts. Cheap calico soon wears into holes, and becomes discoloured in washing.

xxxiii. Sitting to sew by candlelight at a table with a dark cloth on it is injurious to the eyesight. When no other remedy presents itself, put a sheet of white paper before you.

xxxiv. Persons very commonly complain of indigestion; how can it be wondered at, when they scem, by their habit of swalloying their food wholesale, to forget for what purpose they are provided with teeth.

XXV. Never allow your servants to put wiped knives on your table, for, generally speaking, you may see that that have been wiped with a dirty cloth. If a knife is brightly cleaned, they are compelled to use a clean cloth.

XXVI. There is not anything gained in economy by having very young and inexperienced servants at low wages; the cost of what they break, waste, and destroy, is more than an equivalent for higher wages, setting aside confort and respectability.

xxxvii. No article in dress tarnishes so readily as black crape trimmings, and few things injure it more than damp ;

Digitized by Microsoft®

therefore, to preserve its beauty on bonnets, a lady in nice mourning should in her evening walks, at all seasons of the year, take as her companion an old parasol to shade her erape.

475. Domestic Pharmacopœia.

In compiling this part of our hints, we have endeavoured to supply that kind of information which is so often wanted in the time of need, and cannot be obtained when a medical man or a druggist is not near. The doses are all fixed for adults, unless otherwise specified. The various remedies are arranged in sections, according to their uses, as being more easy for reference.

476. Collyria, or Eye Washes.

477. Alum. — Dissolve half a drachm of alum in eight ounces (half a pint) of water. Use as ascringent wash. When twice as much alum and only half the quantity of water are used, it acts as a discutient, but not as an eye-water. Note that this and the following washes are for outward application only.

478. Common.—Add half an ounce of diluted acetic acid to three ounces of decoction of poppy heads. Use as anodyne wash.

479. Compound Alum. — Dissolve alum and white vitriol, of each one drachm, in one pint of water, and filter through paper. Use as astringent wash.

480. Zine and Lead.-Dissolve white vitriol and acetate of lead, of each seven grains, in four ounces of elder-flower water : add one drachm of laudanum (incture of opium), and the same quantity of spirit of camphor, then strain. Use as detergent wash.

481. Acetate of Zinc. — Dissolve half a drachm of white vitriol in five ounces of water. Dissolve two scruples of acetate of lead in five ounces of water. Mix these solutions, then set aside for a short time, and afterwards filter. Use as astringent wash; this forms a most valuable collyrium.

482. Sulphate of Zinc.-Dissolve twenty grains of white vitriol in a pint

E 2

of water or rose water. Use for weak eves.

483. Zinc and Camphor. — Dissolve a scruple of white vitriol in ten ounces of water; add one drachm of spirit of camphor, and strain. Use as a stimulant.

484. Compound Zinc. — Dissolve fifteen grains of white vitriol in eight ounces of camphor water (*Mistura* camphoræ), and the same quantity of decoction of poppy heads. Use as anodyne and detergent wash: it is useful for weak eyes.

485. Confections and Electuaries.

486. Confections are used as vehicles for the administration of more active medicines, and *Electuaries* are made for the purpose of rendering some remedies palatable. Both should be kept in closely covered jars.

487. Almond Confection.—Remove the outer coat from an ounce of sweet almonds, and beat them well in a mortar with cne drachm of powdered gum arabic, and half an ounce of white sugar. Use to nake a demulcent mixture known as "almond emulsion."

488. Alum Confection.—Mix two scruples of powdered alum with fourscruples of treacle. *Dose*, half a druchm. *Use* as astringent in soro throat, relaxed uvula, and ulcerations of mouth.

489. Orange Confection.—Take one ounce of the freshly rasped rind of orange, and mix it with three ounces of white sugar, and beat together till perfectly incorporated. *Dose*, from one drachm to one ounce. *Use* as a gentle stomachic and tonic, and as a vehicle for administering tonic powders.

for administering tonic powders. **490.** Elack Pepper Confection.— Take of black pepper and elecampane root, each one ounce; fennel seeds, three ounces; honey and sugar, of each two ounces. Rub the dry ingredients to a fine powder, and when the confection is wanted, add the honey, and mix well. *Dose*, from one to two drachms. *Use* in hæmorrhoids, or piles. 491. Cowhage. — Mix in treacle as much of the fine hairs or spiculæ of cowhage as the treacle will take up. *Dose*, a teaspoonful every morning and evening. *Use* as an anthelmintic.

492. Senna Confection. No.1.-Take of senna, powdered, four ounces; figs, half a pound, cassia pulp, tamarind pulp, and the pulp of prunes, each four ounces; coriander seeds, powdered, two ounces; liquorice root, one ounce and a half; sugar, one pound and a quarter; water, one pint and a half. Rub the senna with the coriander, and separate, by sifting, five ounces of the mixture. Boil the water, with the figs and liquorice added, until it is reduced to one half; then press out and strain the liquor. Evaporate the strained liquor in a jar by boiling until twelve fluid ounces remain ; then add the sugar, and make a syrup. Now mix the pulps with the syrup, add the sifted powder, and mix well. Use as a purgative.

493. Senna Confection. No. 2.-A more simple confection, but equally efficacious, may be made in the following manner. Infuse an ounce of senna leaves in a pint of boiling water, pouring the water on the leaves in a covered mug or jug, or even an old carthenware teapot. Let the infusion stand till it is cold, then strain off the liquor, and place it in a saucepan or stewpan, adding to it one pound of prunes. Let the prunes stew gently by the side of the fire till the liquor is entirely absorbed. Use as a purgative or laxative, giving half a teaspoonful to little children and a teaspoonful to children over ten years of age.

494. Castor Oil and Senna Confection.—Take one drachm of powdered gum arabic, and two ounces of confectien of senna, and mix, by gradually rubbing together in a mortar, with half an ounce of castor oil. *Dose*, from half an ounce to an ounce. *Use* as a purgative.

495. Sulphur and Sonna Confection. — Take of sulphur and sulphate of potash, each half an ounce; confection of senna, two ounces; oil of anisced, twenty minims; mix well. Dose, from one to two drachms. Use as a purgative.

496. Cream of Tartar Confection.— Take one ounce of cream of tartar, one drachm of jalap, and half a drachm of powdered ginger; mix into a thick paste with treacle. *Dose*, two drachms. *Use* as a purgative.

497. Antispasmodic Electuary. — Take six drachms of powdered valerian and orange leaves, mixed and made into an electuary, with a sufficient quantity of syrup of wormwood. *Dose*, from one to two drachms, to be taken two or three times a day.

498. Decoctions.

These should only be made as they are wanted; pipkins or tin saucepans should be used for the purpose; and no decoction should be boiled longer than ton minutes.

499. Chimaphila.—Take one ounce of pyrola (chimaphila, or winter-green), and boil it in a pint and a half of water until the water is reduced to one pint; then strain. *Dose*, from one to two ounces, four times a day. *Uss* in dropsies, as a diuretic.

500. Logwood.—Boil one ounce and a half of bruised logwood in two pints of water until the water is reduced to one pint; then add one drachm of bruised cassia, and strain. *Dose*, from one to two ounces. *Use* as an astringent.

501. Dandelion.—Take two ounces of the freshly-sliced root, and boil in a quart of water until it comes to a pint. *Dose*, from two to four ounces, that is to say, from an eighth of a pint to a quarter of a pint. *Use* for sluggish state of the liver.

502. Embrocations and Liniments.

These remedies are used externally as local stimulants, to relievo deepseated inflammations when other means cannot be employed, as they are more easily applied locally.

503. Anodyne and Discutient .--

Take two drachms of scraped white soap, half a drachm of extract of henbane, and dissolve them by a gentle heat in six ounces of olive oil. Use for glandular enlargements which are painful and stubborn; about half an ounce to be well rubbed into the part twice a day.

504. Strong Ammoniated. — Add one ounce of strong liquid ammonia to two ounces of olive oil; shake well together until properly mixed. Use as a stimulant in rheumatic pains, paralytic numbnesses, chronic glandular enlargements, lumbago, sciatica, &c. Note that this embrocation must be used with care, and only employed in very obstinate cases.

505. Compound Ammoniated. — Add six drachms of oil of turpentine to the strong ammoniated liniment above. Use for the diseases mentioned in the preceding paragraph, and chronic affections of the knee and ankle joints.

506. Lime and 0il.—Take equal parts of common linseed oil and lime water and shake well. Use for burns, scalds, sun peelings, &c.

507. Camphorated.—Take half an ounce of camphor and dissolve it in two ounces of olive oil. Use as a stimulating and soothing application for stubborn breasts, glandular enlargements, dropsy of the belly, and rheumatic pains.

508. Scap Liniment with Spanish Flies.—Take three ounces and a half of scap liniment, and half an ounce of tincture of Spanish flies; mix and shake well. Use as stimulant to ehronic bruises, sprains, rheumatic pains, and indolent swellings.

509. Turpentine.—Take two ounces and a half of resin cerate, and melt it by standing the vessel in hot water, then add one ounce and a half of oil of turpentine, and mix. Use as stimulant to ulcers, burns, scalds, &c.

510. Enemas.

These are a peculiar kind of medicines, administered by injecting them into the rectum or outlet of the body. The intention is either to empty the bowels, kill worms, protect the lining membrane of the intestines from injury, restrain copious discharges, allay spasms in the bowels, or to nourish the body. These clysters, or glysters, are administered by means of bladders and pipes, or a proper apparatus.

511. Laxative.—Take two ounces of Epsom salts, and dissolve in three quarters of a pint of gruel, or thin broth, with an ounce of olive oil.

512. Nutritive. — Take twelve ounces of strong beef tea, and thicken with hartshorn shavings or arrowroot.

513. Turpentine. — Take half an ounce of oil of turpentine, the yolk of one egg, and half a pint of gruel. Mix the turpentine and egg, and then add the gruel. Use as an anthelmintic.

514. Common.—Dissolve one ounce of salt in twelve ounces of gruel.

515. Castor Oil.—Mix two ounces of castor oil with one drachm of starch, then rub them together, and add fourteen ounces of thin gruel. Use as a purgative.

516. Opium.—Rub three grains of opium with two ounces of starch, then add two ounces of warm water. Use as an auodyne in colic, spasms, &e.

517. Oil.—Mix four ounces of olive oil with half an ounce of mucilage and half a pint of warm water. Use as a demulcent.

518. Asafortida.—Mix one drachm of the tincture of asafortida in a pint of barley water. Use as an anthelmintic, or in convulsions from teething.

519. Gargles.

These are remedies used to stimulate chronic sore throats, or a relaxed state of the swallow, or uvula.

520. Acidulated.—Mix one part of white vinegar with three parts of honey of roses, and twenty-four of barley water. Use in chronic inflammation of the throat, malignant sore throat, &c.

521. Astringent. — Take two drachms of roses and mix with eight ounces of boiling water, infuse for one hour, strain, and add one drachm of

alum and one ounce of honey of roses. Use for severe sore throat, relaxed uvula, &c.

522. For Salivation.—Mix from one to four drachms of bruised gall-nuts with a pint of boiling water, and infuse for two hours, then strain and sweeter.

523. Tonic and Stimulant.—Mix six ounces of decoction of bark with two ounces of tincture of myrrh, and half a drachm of diluted sulphuric acid. Use in scorbutic affections.

524. Alum.—Dissolve one drachm of alum in fifteen ounces of water, then add half an ounce of treacle, and one drachm of diluted sulphuric acid. Use as an astringent.

525. Myrrh.—Add six drachms of tincture of myrrh to seven ounces of infusion of linseed, and then add one drachm of diluted sulphuric acid. Use as a detergent.

526. For Slight Inflammation of the Throat.—Add one drachm of sulphuric ether to half an ounce of syrup of marsh-mallows, and six ounces of barley water. This may be used frequently.

527. Lotions.

Lotions are usually applied to the parts required by means of a piece of linen rag or piline, wetted with them, or by wetting the bandage itself. They are for outward application only.

528. Emollient.---Use decoction of marsh-mallow or linseed.

529. Elder Flowers. — Add two drachms and a half of elder flowers to one quart of boiling water, infuse for one hour, and strain. Use as a discutient.

530. Sedative. — Dissolve one drachm of extract of henbane in twenty-four drachms of water.

531. Opium.—Mix two drachms of bruised opium with half a pint of boiling water. Use, when cold, for painful ulcers, bruises, &c.

532. Stimulant. — Dissolve one drachm of caustic potash in one pint of water, and then gradually pour it upon twenty-four grains of camphor and one drachm of sugar, previously bruised together in a mortar. Use for fungoid and flabby ulcers.

533. Ordinary.—Mix one drachm of salt with eight ounces of water. Use for foul ulcers and flabby wounds.

534. Cold Evaporating.—Add two drachms of Goulard's extract, and the same quantity of sulphuric ether to a pint of cold water. Use as lotion for contusions, sprains, inflamed parts, &c.

535. Hydrochlorate of Ammonia. —Dissolve two drachms of sal ammoniac in six ounces of water, then add an ounce of distilled vinegar and the same quantity of rectified spirit. Use as a refrigerant.

536. Yellow Lotion.—Dissolve one grain of corrosive sublimate in an ounce of lime water, taking care to bruise the crystals of the salt in order to assist its solution. Use as a detergent. Note, that corrosive sublimate is a violent and deadly poison.

537. Black Wash.—Add half a drachm of calounel to four ounces of lime water, or eight grains to an ounce of lime water; shake well. Use as a detergent.

538. Acetate of Lead with Opium. —Take twenty grains of acetate of lead, and a drachm of powdered opium, mix, and add an ounce of vinegar and four ounces of warm water, set aside for an hour, then filter. Use as an astringent.

539. Greesote.—Add a drachm of creesote to a pint of water, and mix by shaking. Use as an application in cutaneous diseases.

540. Galls.—Boil one drachm of bruised galls in twelve ounces of water until only half a pint remains, then strain, and add one ounce of laudanum. Use as an astringent and sedative.

541. Ointments and Cerates.

These remedies are used as local applications to parts, generally ulcers. They are usually spread upon linen or other materials.

542. Camphorated. — Mix half an ounce of camphor with one ounce of lard, having, of course, previously

powdered the camphor, by adding a few drops of spirits of wine. Use as a discutient and stimulant in indolent tumours.

543. Chalk. — Mix as much prepared chalk as you can into some lard, so as to form a thick ointment. Use as an application to burns and sealds.

544. For Itch.—Mix four drachms of sublimed sulphur, two ounces of lard, and half a drachm of diluted sulphuric acid together. Use as an ointment to be rubbed into the body.

545. For Scrofulous Ulcerations.— Mix one drachm of ioduret of zinc and one ounce of lard together. Use twice a day to the ulcerations.

546. Catechu. — Mix one ounce of powdered catechu, two drachms and a half of powdered alum, one ounce of powdered white resin, and two ounces and a half of olive oil, together. Use for flabby and indolent ulcerations.

547. Tartar Emetic. — Mix twenty grains of tartar emetic and ten grains of white sugar with one drachm and a half of lard. Use as a counter-irritant in white swellings, &c.

548. Pills.

549. Strong Purgative.—Take of powdered aloes, scammony, and gamboge, each fifteen grains, mix, and add sufficient Venice turpentine to make into a mass, then divide into twelve pills. *Dose*, one or two occasionally.

550. Milder Purgative. — Take four grains of powdered scammony and the same quantity of compound extract of colocynth, and two grains of calomel; mix well, and add two drops of oil of cloves, or thin gum-water, to enable the ingredients to combine properly, and divide into two pills. *Dose*, one or two when necessary.

551. Common Purgative.—Take of powdered jalap and compound extract of colocynth each four grains, of calomel two grains, mix as usual, and divide into two pills. *Dose*, one or two occasionally.

552. Tonic. — Mix twenty-four grains of extract of gentian and the

same of purified green vitriol (*sulphate* of *iron*) together, and divide into twelve pills. *Dose*, one or two when necessary. *Use* in debility.

553. Cough.—Mix one drachm of compound powder of ipecacuanha with one scruple of gum ammoniacum and one of dried squill bulb in powder. Make into a mass with mucilage, and divide into twenty pills. *Dose*, one, three times a day.

554. Astringent. — Mix sixteen grains of acetate of lead (sugar of lead) with four grains of opium, and make into a mass with extract of dandelion, so as to make eight pills. Dose, from one to two. Use as an astringent in obstinate diarrhœa, dysentery, and spitting of blood.

555. Mixtures.

556. Fever, Simple.—Add three ounces of spirit of mindererus (Liquor ammoniæ acetatis), three drachms of spirits of sweet nitre, four drachms of antimonial wine, and a drachm of syrup of saffron, to four ounces of water, or medicated water, such as cinnamon, aniseed, &c. Dose, for an adult, one or two tablespoonfuls every three hours. Use as a diaphoretic.

557. Aromatic. — Mix two drachms of aromatic confection with two drachms of compound tincture of cardamons, and eight ounces of peppermint water. *Dose*, from one ounce to one and a half. *Use* in flatulent colic and spasms of the bowels.

558. Cathartic. — Dissolve two ounces of Epsom salts in six ounces of compound infusion of senna, then add two ounces of peppermint water. *Dose*, from one and a half to two ounces. *Use* as a warm and active cathartic.

559. Diuretic. — Dissolve one drachm of powdered nitre in three ounces of camphor mixture; add five ounces of the decotion of broom, with six drachms of sweet spirits of nitre, and three drachms of tincture of squills; mix. *Dose*, one teaspoonful every two hours, or two tablespoonfuls every three hours. *Use*, excellent in dropsies. 560. Cough.—Dissolve three grains of tartar emetie and fifteen grains of opium in once pint of boiling water, then add four ounces of treacle, two ounces of vinegar, and one pint more of boiling water. *Dose*, from two teaspoonfuls to two tablespoonfuls, according to circumstances, every three hours, or three times a day. *Use* in common catarrh, bronchitis, and irritable cough.

561. Cough (for Children).—Mix three drachms of ipecacuanha wine with half an ounce of oxymel of squills, the same quantity of spirits of tolu, one ounce of mucilage, and two ounces of water. *Dose*, one teaspoonful for children under one year, two teaspoonfuls from one to five years, and a tablespoonful from five years, every time the cough is troublesome.

562. Antispasmodic. - Dissolve fifty grains of camphor in two drachms of chloroform, and then add two drachms of compound tincture of lavender, six drachms of mucilage of gum arabic, eight ounces of aniseed, cinnamon, or some other aromatic water, and two ounces of distilled water ; mix well. Dose, one tablespoonful every half hour if necessary. Use in cholera in the cold stage, when cramps are severe, or exhaustion very great; and as a general antispasmodic in doses of one dessert spoonful when the spasms are severe.

563. Tonic and Stimulant.—Dissolve one drachm of extract of bark, and half a drachm of powdered gum arabic, in six ounces of water, and then add one ounce of syrup of marshmallow, and the same quantity of syrup of tolu. *Dose*, one tablespoonful every three hours. *Use* after fevers and catarrhs.

564. Stomachic. — Take twenty grains of powdered rhubarb, and rub it down in three ounces and a half of peppermint water, then add sal volatile and compound tincture of gentian, each one drachm and a half; mix. Dose, from one to one ounce and a half. Use this mixture as a tonic, stimulant, and stomachie.

565. Drinks.

566. Tamarind.—Boil two ounces of the pulp of tamarinds in two pints of milk, then strain. Use as cooling drink.

567. Tamarind.—Boil two ounces of the pulp in two pints of warm water, and allow it to get cold, then strain. Use as cooling drink.

568. Powders.

• 569. Compound Soda.—Mixtwentyfour grains of calomel, thirty-six grains of sesquicarbonate of soda, and one drachm of compound chalk powder, together. Divide into twelve powders. One of the powders to be given for a dose when required. Use as a mild purgative for children during teething.

570. Tonic.—Mix one drachm of powdered rhubarb with the same quantity of dried carbonate of soda, then add two drachms of powdered calumba root. *Dose*, from ten to twenty grains as a tonic after fevers, in all cases of debility, and dyspepsia attended with acidity.

571. Rhubarb and Magnesia.— Mix one drachm of powdered rhubarb with two drachms of carbonate of magnesia, and half a drachm of ginger. *Dose*, from fifteen grains to one drachm. *Use* as a purgative for children.

572. Sulphur and Potash.—Mix one drachm of sulphur with four scruples of bicarbonate of potash, and two scruples of nitre. *Dose*, from half a drachm to one drachm. *Use* as a purgative, diurctic, and refrigerant.

573. Anti-Diarrheal. — Mix one grain of powdered ipecacuanha, 'and one grain of powdered opium, with the same quantity of camphor. *Dose*, ono of these powders to be given in jam, treacle, &c., once or twice a day; but to adults only.

574. Antispasmodic. — Mix four grains of subnitrate of bismuth, fortyeight grains of carbonate of magnesia, and the same quantity of white sugar, and then divide in four equal parts. *Dose*, one-fourth part. Use in obstinate pain in the stomach with cramps, unattended by inflammation.

575. Antipertussal, or against Hooping-Cough .- Mix one drachm of powdered belladonna root, and two ounces Dose, six of white sugar, together. grains morning and evening for children under one year; nine grains for those under two and three years of age; fifteen grains for those between five and ten; and thirty grains for adults. Caution, this should be prepared by a chemist, as the belladonna is a poison, and occasional doses of castor oil should be given while it is being taken.

576. Purgative (Common). - Mix ten grains of calomel, with one drachm of powdered jalap, and twenty grains of sugar. Dose, one-half of the whole for adults.

577. Sudorific. - Mix six grains of compound antimonial powder, two grains of ipecacuanha, and two grains of sugar together. Dose, as mixed, to be taken at bed-time. Use in catarrh and faver.

578. Miscellaneous.

579. Anthelmintic, or Vermifuge. -For ridding the bowels of tape-worms, an excellent medicine exists in the male fern-Aspidium felix mas. A decoction may be made of the fresh roots, or the root may be dried and powdered. Dose, of the powdered root, from ten to thirty grains; of the decoction, from a tablespoonful to a wineglassful, according to age. Use to kill tape-worm.

580. Another Anthelmintio .- For thread-worms, which infest the rectum and especially the lower portion, near the orifice of the body, an injection of salt and water, in the proportion of one ounce and a half of salt to a pint, or twenty ounces of water, or of quassia chips, will generally prove effectual, and obviate the necessity of administering medicine.

581. Emulsion, Laxative. - Rub down an ounce of castor oil in two drachms of mucilage of gum arabic, add three ounces of dill water, and a

Dese, as prepared, the whole to be taken while fasting in the morning.

582. Emulsion, Purgative.-Rub down six grains of scammony with six drachms of white sugar in a mortar, and gradually add four ounces of almond emulsion, and two drops of oil of cloves. Dose, as prepared, early in the morning.

583. To Prevent Pitting after Small-Pox.-Spread a sheet of thin leather with the ointment of ammoniacum with mercury, and cut out a place for the mouth, eyes, and nostrils. This forms what is called a mask, and, after anointing the eyelids with a little blue ointment, it should be applied to the face, and allowed to remain for three days for the distinct kind, and four days for the running variety. Apply before the spots fill with matter, although it will answer sometimes even after they have become pustulous. It may be applied to any part in the same way.

584. Another Method, and one more reliable, is that of touching every pustule, or poc, on the face or bosom with a camel-hair pencil dîpped in a weak solution of lunar caustic (nitrate of silver), made in the proportion of two grains of nitrate of silver to one ounce of distilled water. The time for application is about the seventh day, while each pustule is filled with a limpid fluid, or before suppuration takes place, the lotion arresting that action, and by preventing the formation of matter, saving the skin from being pitted; a result that follows from the conversion of the adipose tissue into pus.

585. A Third Method of effecting the same purpose is by passing a fine needle through each poc, when fully distended with lymph; the escape of the fluid averting, as in the other mode, the suppuration which would otherwise ensue.

586. Another Method.-A fourth and much more simple method of preventing pitting from small-pox is to lightly touch every part of the face with a feather dipped in sweet oil. It also trachm of tincture of jalap, gradually. | tends to prevent this disfigurement to

cause the light in the patient's apartment by day to assume a yellow tinge or colour, which may be easily managed by fitting the room with yellow or brownish yellow linen blinds.

587. Mucilage of Gum Arabic.— Rub one ounce of gum arabic in a mortar, with four ounces of warm water. Use for coughs, &c.

588. Mucilage of Starch.—Rub one drachm of starch with a little water, and gradually add five ounces of water, then boil until it forms a mucilage. Use for enemas, topical applications, and demulcents.

589. Diseases.

For the proper Remedies and their Doses see " Prescriptions" (par. 650).

590. It should be clearly understood, that in all cases of disease, the advice of a skilful physician is of the first importance. It is not, therefore, intended by the following information to supersede the important and necessary practice of the medical man; but rather, by exhibiting the treatment required, to show in what degree his aid is imperative. In cases, however, where the disorder may be simple and transient, or in which remote residence, or other circumstances, may deny the privilege of medical attendance, the following particulars will be found of the utmost value. Moreover, the hints given upon what should be AVOIDED will be of great service to the patient, since the physiological is no less important than the medical treatment of discase.

591. Apoplexy. — Immediate and large bleeding from the arm, cupping at the back of the neck, leeches to the temples, aperients Nos. 1 and 7, one or two drops of croton oil rubbed or dropped on the tongue. Avoid excesses, intemperance, animal food.

592. Bile, Bilious, or Liver Complaints.—Abstinence from malt liquors, cool homœopathic cocca for drink, no tea or coffee, few vegetables, no broths or soups; lean juicy meat not overcooked for dinner, with stale bread

occasionally and a slice of toasted bacon for breakfast. Nos. 44 and 45.

593. Chicken Pox.—Mild aperients, No. 4, succeeded by No. 7, and No. 8, if much fever accompany the eruption.

594. Chilblains. — Warm, dry woollen clothing to exposed parts in cold weather, as a preventive. In the first stage, friction with No. 48, used cold. When ulcers form they should be poulticed with bread and water for a day or two, and then dressed with calamine cerate. Or, chilblains in every stage, whether of simple inflammation or open ulcer, may always be successfully treated by Goulard's extract, used pure or applied on lint twice a day.

595. Common Continued Fever.— Aperients in the commencement, No. 1, followed by No. 7, then diaphoretics, No. 8, and afterwards tonics, No. 13, in the stage of weakness. Avoid all excesses.

596. Common Cough.—The linetus, No. 42 or No. 43, abstinence from malt liquor, and protection from cold damp air. Avoid cold, damp, and draughts.

597. Constipation.—The observance of a regular period of evacuating the bowels, which is most proper in the morning after breakfast. The use of mild aperients, No. 47, and brown bread instead of white. There should be an entire change in the dietary for a few days while taking opening medicine.

598. 'onsumption. — The disease may be complicated with various morbid conditions of the lungs and heart, which require appropriate treatment. To allay the cough, No. 42 is an admirable remedy. Avoid cold, damp, excitement, and over exertion.

599. Convulsions (Children). — If during teething, free lancing of the gums, the warm bath, cold applications to the head, leeches to the temples, an emetic, and a laxative clyster, No. 20.

600. Croup.—Leeches to the throat, with hot fomentations as long as the attack lasts; the emetic, No. 16, afterwards the aperient, No. 5. Avoid cold and damp.

601. Dropsy.-Evacuate the water

by means of No. 10, and by rubbing camphorated oil into the body night and morning.

602. Epilepsy.—If accompanied or produced by fulness of the vessels of the head, leeches to the temples; blisters, and No. 1 and No. 7. If from debility or confirmed epilepsy, the mixture, No. 18. Avoid drinking and excitement.

603. Eruptions on the Face.—The powder, No. 30, internally, sponging the face with the lotion, No. 31. Avoid excesses in dict.

604. Erysipelas.—Aperients, if the patient be strong, No. 1, followed by No. 7, then tonics, No. 27. No. 27 may be used from the commencement for weak subjects.

605. Faintness.—Effusion of cold water on the face, stimulants to the nostrils, pure air, and the recumbent position; afterwards, avoidance of the exciting cause. Avoid excitement.

606. Frost-Bite and Frozen Limbs. —No heating or stimulating liquors must be given. Rub the parts affected with ice, cold, or snow water, and lay the patient on a cold bed.

607. Gout.—The aperients No. 1, followed by No. 24, bathing the parts with gin-and-water; for drink, weak tea or coffee. Warmth by flannels. Abstain from wines, spirits, and animal food.

608. Gravel.—No. 5, followed by No. 7, the free use of magnesia as an aperient. The pill No. 22. Abstain from fermented drinks and hard water. Another form of gravel must be treated by mineral acids, given three times a day.

609. Hooping Congh. — Hooping cough may be complicated with congestion or inflammation of the lungs, or convulsions, and then becomes a serious disease. If uncomplicated, No. 43.

610. Hysterics.—The fit may be prevented by the administration of thirty drops of laudanum, and as many of ether. When it has taken place open the windows, loosen the tight parts of the dress, sprinkle cold water on the

face, &c. A glass of wine or cold water when the patient can swallow. Avoid excitement and tight lacing.

611. Indigestion.—The pills No. 2, with the mixture No. 18, at the same time abstinence from veal, pork, mackerel, salmon, pastry, and beer; for drink, homeopathic cocoa, a glass of cold spring water the first thing every morning. Avoid excesses.

612. Inflammation of the Bladder. --Bleeding, aperients No. 5 and No. 7, the warm bath, afterwards opium; the pill No. 11, three times a day till relieved. Avoid fermented liquors, &c.

613. Inflammation of the Bowels. —Leeches, blisters, fomentations, hot baths, iced drinks, the pills No. 19; move the bowels with clysters, if necessary, No. 20. Avoid cold, indigestible food, &c.

614. Inflammation of the Brain.— Application of cold to the head, bleeding from the temples or back of the neck by leeches or cupping; aperients No. 1, followed by No. 7; mercury to salivation, No. 15. Avoid excitement, study, intemperance.

615. Inflammation of the Kidneys. —Bleeding from the arm, leeches over the seat of pain, aperients No. 5, followed by No. 49, the warm bath. Avoid violent exercise, rich living.

616. Inflammation of the Liver.— Leeches over the right side, the seat of pain, blisters, aperients No. 1, followed by No. 7, afterwards the pills No. 19, till the gums are slightly tender. Avoid cold, damp, intemperance, and anxiety.

617. Inflammation of the Lungs. —Bleeding from the arm or over the painful part of the chest by leeches, succeeded by a blister; the demulcent mixture, No. 14, to allay the cough, with the powders No. 15. Avoid cold, damp, and draughts.

618. Inflammation of the Stomach. Leeches to the pit of the stomach, followed by fomentations, cold iced water for drink, bowels to be evacuated by clysters; abstinence from all food except cold gruel, milk and water, or tea. Avoid excesses, and condiments.

619. Inflammatory Sore Throat.— Leeches and blisters externally, aperients No. 1, followed by No. 7, gargle to clear the throat, No. 17. Avoid cold, damp, and draughts.

620. Inflamed Eyes.—The bowels to be regulated by No. 5, a small blister behind the ear or on the nape of the neck—the eye to be bathed with No. 35.

621. Influenza.—No 4 as an aperient and diaphoretic. No. 14 t allay fever and cough. No. 28 as Ω tonic, when weakness only remains. Avoid cold and damp, use clothing suited to the changer of temperature.

622. Intermittent Fever, or Ague. — Take No. 13 during the intermission of the paroxysm f the fever; keeping the bowels free with a wine-glass of No. 7. Avoid bad air, stagnant pools, &c.

623. Itch.—The ointment of No. 28, or lotion No. 29.

624. Jaundice.—The pills No. 1, afterwards the mixture No. 7, drinking freely of dandelion tea.

625. Looseness of the Bowels (English Cholera).—One pill No. 19, repeated if necessary; afterwards the mixture No. 21. Avoid unripe fruits, acid drinks, ginger beer; wrap flannel around the abdomen.

626. Measles. — A well-ventilated room, aperients No. 4, with No. 14 to allay the cough and fever.

627. Menstruation (Excessive). — No. 40 during the attack, with rest in the recumbent position; in the interyals, No. 39.

628. Menstruation (Scanty). — In strong patients, cupping the loins, exercise in the open air, No. 40, the feet in warm water before the expected period, the pills No. 33; in weak subjects, No. 39. Gentle and regular exercise. Avoid hot rooms, and too much sleep. In cases of this description it is desirable to apply to a medical man for advice. It may be useful to many to point out that pennyroyal tea is a simple and useful medicine for inducing the desired result.

629. Menstruation (Painful).—No. 41 during the attack; in the intervals, No. 38 twice a week, with No. 39. Avoid cold, mental excitement, &c.

630. Mumps. — Fomentation with a decoction of camomiles and poppy heads; No. 4 as an aperient, and No. 9 during the stage of fever. Avoid cold, and attend to the regularity of the bowels.

631. Nervousness. — Cheerful society, early rising, exercise in the open air, particularly on horseback, and No. 12. Avoid excitement, study, and late meals.

632. Palpitation of the Heart.— The pills No. 2, with the mixture No. 12.

633. Piles.—The paste No. 34, at the same time a regulated dict. When the piles are external, or can be reached, one or two applications of Goulard's extract, with an occasional dose of lenitive electuary, will generally sucdeed in euring them.

634. Quinsey. — A blister applied all round the throat: an emetic, No. 16, commonly succeeds in breaking the abscess; afterwards the gargle No. 17. Avoid fold and damp.

635. Rheumatism.—Bathe the affected parts with No. 23, and take internally No. 24, with No. 25 at bedtime, to ease pain, &c. Avoid damp and cold, wear flannel. -

636. Rickets.—The powder No. 33, a dry, pure atmosphere, a nourishing diet.

637. Ringworm.—The lotion No. 32, with the occasional use of the powder No. 5. Fresh air and cleanliness.

638. Scarlet Fever.—Well-ventilated room, sponging the body when hot with cold or tepid vinegar, or spirit and water; aperients, No. 4; diaphoreties, No 8. If dropsy succeed the disappearance of the cruption, frequent purging with No. 5, succeeded by No. 7

639. Scrofula.—Pure air, light but warm clothing, diet of fresh animal food; bowels to be regulated by No. 6 and No. 26, taken regularly for a considerable time.

640. Scurvy. - Fresh animal and vegetable food, and the free use of ripe fruits and lemon juice. Avoid cold and damp.

641. Small Pox.—A well-ventilated apartment, mild aperients; if fever be present, No. 7, succeeded by diaphoretics No. 8, and tonics No. 13 in the stage of debility, or decline of the eruption.

642. St. Vitus's Dance.—The occasional use, in the commencement, of No. 5, followed by No. 7, afterwards No. 46.

643. Thrush.—One of the powders No. 6 every other night; in the intervals a dessertspoonful of the mixture No. 18 three times a day; white spots to be dressed with the honey of borax.

644. Tic Doloroux.—Regulate the bowels with No. 3, and take in the intervals of pain, No. 27. Avoid cold, damp, and mental anxiety.

645. Toothache.—Continue the use of No. 3 for a few alternate days. Apply liquor ammonize to reduce the pain, and when that is accomplished, fill the decayed spots with silver succedaneum without delay, or the pain will return. A drop of creosote, or a few drops of chloroform on cotton, applied to the tooth, or a few grains of camphor placed in the decayed opening, or camphor moistened with turpentine, will often afford instant relief.

646. Typhus Fever.—Sponging the body with cold or tepid water, a wellventilated apartment, cold applications to the head and temples. Aperients No. 4, with refrigerants No. 9, tonics No. 13 in the stage of debility.

647. Water on the Brain.-Local bleeding by means of leeches, blisters, aperients No. 5, and mercurial medicines, No. 15.

648. Whites.—The mixture No.36, with the injection No. 37. Clothing light but warm, moderate exercise in the open air, country residence.

649. Worms in the Intestines.— The aperient No. 5, followed by No. 7,

afterwards the free use of lime water and milk in equal parts, a pint daily. Avoid unwholesome food.

650. Prescriptions.

To be used in the Cases enumerated under the head " Diseases " (page 112).

651. The following prescriptions, originally derived from various prescribers' Pharmacopoias, embody the favourite remedies employed by the most eminent physicians :---

1. Take of powdered aloes, nine grains; extract of colocynth, compound, eighteen grains; calomel, name grains; tartrate of antimony, two grains; mucilage, sufficient to make a mass, which is to be divided into six pills; two to be taken every twentyfour hours, till they act thoroughly on the bowels: in cases of inflammation, apoplexy, &c.

2. Powdered rhubarb, Socotrine aloes, and gum mastic, each one scruple; make into twelve pills : one before and one after dinner.

3. Compound extract of colocynth, extract of jalap, and Castile soap, of each one scruple; make into twelve pills.

4. James's powder, five grains; calomel, three grains: in fevers, for adults. For children, the following: —Powdered camphor, one scruple; calomel and powdered scammony, of each nine grains; James's powder, six grains; mix, and divide into six powders. Half of one powder twice a day for an infant a year old; a whole powder for two years: and for four years, the same three times a day.

5. James's powder, six grains; powdered jalap, ten grains; mix, and divide into three or four powders, according to the child's age: in one powder if for an adult.

6. Powdered rhubarb, four grains; mercury and chalk, three grains; ginger in powder, one grain : an alterative aperient for children.

7. Dried sulphate of magnesia, six drachms; sulphate of sola, three drachms; infusion of senna, seven ounces; tincture of jalap, and compound tincture of cardamoms, each half an ounce: in acute diseases generally; take two tablespoonfuls every four hours till it operates freely.

8. Nitrate of potass, one drachm and a half; spirits of nitric ether, half an ounce; camphor mixture, and the spirit of mindererus, each four ounces: in fevers, &c.; two tablespoonfuls, three times a day, and for children a dessertspoonful every four hours.

9. Spirit of nitric ether, three drachms; dilute nitric acid, two drachms; syrup, three drachms; camphor mixture, seven ounces; in fevers, &c., with debility; dose as in preceding prescription.

10. Decoction of broom, half a pint; cream of tartar, one ounce, tincture of squills, two drachms: in dropsies; a third part three times a day.

11. Pills of soap and opium, five grains for a dose, as directed.

12. Ammoniated tincture of valerian, six drachms; camphor mixture, seven ounces; a fourth part three times a day; in spasmodic and hysterical disorders.

13. Disulphate of quina, half a drachm; dilute sulphuric acid, twenty drops; compound infusion of roses, eight ounces: two tablespoonfuls every four hours, in intermittent and other fevers, during the absence of the paroxysm.

14. Almoud mixture seven onnees and a half; wine of antimony and ipecacuanha, of each one drachm and a half: a tablespoonful every four hours; in cough with fever, &c.

15. Calomel, one grain; powdered white sugar, two grains; to make a powder to be placed on the tongue every two or three hours. Should the calomel act on the bowels, powdered kino is to be substituted for the sugar.

16. Antimony and ipecacuanha wines, of each an ounce; a teaspoonful every ten minutes for a child till vomiting is produced; but for an adult a large tablespoonful should be taken.

17. Compound infusion of roses,

seven ounces; tincture of myrrh, one ounce.

18. Infusion of orange peel, seven ounces; tincture of hops, half an ounce; and a drachm of carbonate of soda: two tablespoonfuls twice a day. Or, infusion of valerian, seven ounces; carbonate of ammonia, two scruples; compound tincture of bark, six drachms; spirits of ether, two drachms: ono tablespoonful every twenty-four hours.

19. Blue pill, four grains; opium, half a grain: to be taken three times a day.

20. For a Clyster.—A pint and a half of gruel or fat broth, a tablespoonful of castor oil, one of common salt, and a lump of butter; mix, to be injected slowly. A third of this quantity is enough for an infant.

21. Chalk mixture, seven ounces; aromatic and opiate confection, of each one drachm; tincture of catechu, six drachms: two tablespoonfuls every two hours.

22. Carbonate of soda, powdered rhubarb, and Castile soap, each one drachm; make thirty-six pills; three twice a day.

23. Lotion. — Common salt, one ounce; distilled water, seven ounces; spirits of wine, one ounce: mix.

24. Dried sulphate of magnesia, six drachms; heavy carbonate of magnesia, two drachms; wine of colchicum, two drachms; water, eight ounces: take two tablespoonfuls every four hours.

25. Compound powder of ipecaeuanha, ten grains; powdered guaiacum, four grains : in a powder at bedtime.

26. Brandish's solution of potash; thirty drops twice a day in a wineglass of beer.

27. Disulphate of quina, half a drachm; dilute sulphuric acid, ten drops; compound infusion of roses, eight ounces: two tablespoonfuls every four hours, and as a tonic in the stage of weakness succeeding fever.

28. Flowers of sulphur, two ounces; hog's lard, four ounces; white hellebore powder, half an ounce; oil of lavender, s, sixty drops. 29. Hydriodate of potass, two drachms; distilled water, eight ounces.

30. Flowers of sulphur, half a drachm; carbonate of soda, a scruple; tartarized antimony, one-eighth of a grain: one powder, night and morning, in cruptions of the skin or face.

31. Milk of bitter almonds, seven ounces; bichloride of mercury, four grains; spirits of rosemary, one ounce: bathe the eruption with this lotion three times a day.

32. Sulphate of zinc, two scruples; sugar of lead, fifteen grains; distilled water, six ounces: the parts to be washed with the lotion two or three times a day.

33. Carbonate of iron, six grains; powdered rhubarb, four grains: one powder night and morning.

34. Elecampane powder, two ounces; sweet fennel-seed powder, three ounces; black pepper powder, one ounce; purified honey, and brown sugar, of each two ounces; the size of a nutmeg, two or three times a day.

35. Sulphate of zinc, twelve grains; wine of opium, one drachm; rose water, six ounces.

36. Sulphate of magnesia, six drachms; sulphate of iron, ten grains; diluted sulphuric acid, forty drops; tincture of cardamoms (compound), half an ounce; water, seven ounces: a fourth part night and morning.

37. Decoction of oak bark, a pint; dried alum, half an ounce: for an injection, a syringeful to be used night and morning.

38 Compound gamboge pill, and a pill of assafeetida and aloes, of each half a drachm: make twelve pills; two twice or three times a week.

39. Griffiths' mixture — one tablespoonful three times a day.

40. Ergot of rye, five grains; in a powder, to be taken every four hours. This should only be taken under medical advice and sanction.

41. Powdered opium, half a grain; camphor, two grains in a pill; to be taken every three or four hours whilst in pain.

42. Syrup of balsam of tolu, two

ounces; the muriate of morphia, two grains; muriatic acid, twenty drops: a teaspoonful twice a day.

43. Salts of tartar, two scruples, twenty grains of powdered cochineal; 4 lb. of honey; water, half a pint; boil, and give a tablespoonful three times a day.

44. Calomel, ten grains; Castile soap, extract of jalap, extract of colocynth, of each one scruple; oil of juniper, five drops: make into fifteen pills; one three times a day.

45. Infusion of orange peel, eight ounces; carbonate of soda, one drachm; and compound tincture of cardamoms, half an ounce: take a tablespoonful three times a day, succeeding the pills.

46. Carbonate of iron, three ounces; syrup of ginger, sufficient to make an electuary: a teaspoonful three times a day.

47. Take of Castile soap, compound extract of colocynth, compound rhubarb pill, and the extract of jalap, each one scruple; oil of caraway, ten drops; make into twenty pills, and take one after dinner every day whilst necessary.

48. Spirit of rosemary, five parts; spirit of wine, or spirit of turpentine, one part.

49. Take of thick mucilage, one ounce; castor oil, twelve drachms; make into an emulsion: addmint water, four ounces; spirit of nitre, three drachms; laudanum, one drachm; mixture of squills, one drachm; and syrup, seven drachms; mix; two tablespoonfuls every six hours.

652. Medicines (Aperient) .--

In the spring time of the year, the judicious use of aperient medicines is much to be commended.

653. Spring Aperients.—For children, an excellent medicine is

i. Brimstone and treacle, prepared by mixing an ounce and a half of sulphur, and half an ounce of cream of phur, and half an ounce of cream of tartar, with eight ounces of treacle; and, according to the age of the child, giving from a small tespoonful to a dessertspoonful, early in the morning, two or three times a week.

As this sometimes produces sickness, the following may be used :---

ii. Take of powdered Rochelle salts one drachm and a half, powdered jalap and powdered rhubarb each fifteen grains, ginger two grains, mix. *Dose*, for a child above five years, one *small* teaspoonful; above ten years, a *large* teaspoonful; above fifteen, half the whole, or two teaspoonfuls: and for a person above twenty, three teaspoonfuls, or the whole, as may be required by the habit of the person.

This medicine may be dissolved in warm water, mint, or common tea. The powder can be kept for use in a wide-mouthed bottle, and be in readiness for any emergency. The druggist may be directed to treble or quadruple the quantities, as convenient.

654. Aperient Pills. — To some adults all liquid medicines produce such nausea that pills are the only form in which aperients can be exhibited; the following is a useful formula:

i. Take of compound rhubarb pill a drachm and one scruple, of powdered ipecacuanha ten grains, and of extract of hyoscyamus one scruple; mix, and beat into a mass, and divide into twentyfour pills; take one or two, or if of a very costive habit, *three* at bedtime.

ii. For persons requiring a more powerful aperient, the same formula, with twenty grains of compound extract of colocynth, will form a good purgative pill. The mass receiving this addition must be divided into thirty, instead of twenty-four pills.

655. Black Draught.—Thecommon aperient medicine known as black draught is made in the following manner:—

i. Take of senna leaves six drachms, bruised ginger half a drachm, sliced liquorice root four drachms, Epsom salts two and a half ounces, boiling water half an imperial pint. Keep this standing on the hob or near the fire for three hours, then strain, and after allowing it to grow cool, add of sal volatile one drachm and a half, of tincture of senna, and of tincture of cardamoms, each half an ounce. This mixture will keep a long time in a cool place. *Dose*, a wineglassful for an adult; and two tablespoonfuls for young persons about fifteen years of age. It is not a suitable medicine for children.

656. Ton's Aperient.—The following will be found a useful medicine for persons of all ages.

i. Take of Epsom salts one ounce, diluted sulphuric acid one drachm, infusion of quassia chips half an *imperial* pint, compound tincture of rhubarb two drachms. *Dose*, half a wineglassful twice a day.

657. Infants' Aperient.—The following may be used with safety for young children.

i. Take of rhubarb five grains, magnesia three grains, white sugar a scruple, grey powder five grains; mix. *Dose*, for an infant from twelve to eighteen months of age, from one-third to one-half of the whole.

ii. A useful laxative for children is composed of calomel five grains, and sugar a scruple, made into five powders. *Dose*, half of one of these for a child from birth to one year, and a whole one from that age to three years.

658. Flour of Brimstone is a mild aperient in doses of about a quarter of an ounce; it is best taken in milk. Flour of brimstone, which is also called sublimed sulphur, is generally put up in ounce packets at 7d.; its wholesale price is 4d. per pound.

659. Medicines. — Preparations of them. — The following directions are of the utmost value in connection with the DOMESTIC FLARMACOPCELA, DIS-EASES, PRESCRIPTIONS, and POISONS. They will be found most important to emigrants, attendants upon the sick, and persons ucho reside out of the reach of medical aid, sailors, §c., §c. They contain instructions not only for the compounding of medicines, but most useful hints and cautions upon the application of leeches, blisters, poullices, §c.

Digitized by Microsoft®

\$18

660. Articles required for mixing Medicines.—Three glass measures, one to measure ounces, another to measure drachms, and a measure for minims, drops, or small doses. A pestle and mortar, both of glass and Wedgwoodware, a glass funnel, and glass stirring rods. A spatula, or flexible knife, for spreading ointments, making pills, &c. A set of scales and weights. A small slab of marble, or porcelain, for making pills upon, mixing ointments, &c.

661. Medicine Weights and Measures. — Weights. — When you open your box containing the scales and weights, you will observe that there are several square pieces of brass, of different sizes and thicknesses, and stamped with a variety of characters. These are the weights, which may now be explained.

662. Medicines are made up by troy weight, although drugs are bought by avoirdupois weight. There are twelve ounces to the pound troy, which is marked lb.; the ounce, which contains eight drachms, is marked \tilde{z}_{i} .; the drachm, containing three scruples, is marked 3i.; and the scruple of twenty grains is marked \Im i. The grain weights are marked by little circles, thus :--

Five Grains,

Each of the grain weights, in addition to the circles denoting their several weights, bears also the stamp of a crown. Care must be taken not to mistuke this for one of the numerals. Besides these weights there are others marked 9s, which means half ascruple; 5ss, meaning half a drachm; and $\overline{3}$ es, meaning half an ounce. When there are ounces, drachms, or scruples, the number of them is shown by Roman figures, thus:--i. ii. iii. iv. v., &c., and prescriptions are written in this style.

663. Measures.—Liquid medicines are always measured by the following table :—

60 minims 8 fluid drachms 16 fluid ounces	- tained -	1 pint.
8 pints	The second	1 gallon.

And the signs which distinguish each are as follows:—c. means a gallon; oa pint; \mathcal{H} 5, a fluid ounce; \mathcal{H} 5, a fluid drachm; and m, a minim, or drop. Formerly drops used to be ordered, but as the size of a drop must necessarily vary, minims are always directed to be employed now for any particular medicine, although for such medicines as oil of cloves, essence of ginger, &c., drops are frequently ordered.

664. In order that Medicines may be measured Accurately, there are graduated lass vessels for measuring ounces, drachms, and minims.

665. When proper measures are not at hatd, it is necessary to adopt some other method of determining the quantities required, and therefore the following table has been drawn up for that purpose :--

A tumbler)		10 ounces.
A teacup	usually	6 ,,
A wineglass	- contains -	2 ,,
A tablespoon	about	4 drachms.
A dessertspoon	about	2 ,,
A teaspoon)	TO PARTIE	1 ,,

These quantities refer to ordinary sized spoons and vessels. Some cups hold half as much more, and some tablespoons contain six drachms. A medicine glass, which is graduated so as to show the number of spoonfuls it contains, should be kept in every family.

666. Process of Making Medicincs.—To Powder Substances.— Place the substance in the mortar, and strike it gently with direct perpendicular blows of the pestle, until it separates into several pieces, then remove all but a small portion, which bruise gently at first, and rub tho pestle round and round the mortar, observing that the circles described by the pestle should gradually decrease in diameter, and then increase again.

because by this means every part of the powder is subjected to the process of pulverization. In powdering substances, making emulsions, and whenever using a mortar, the pestle should always travel from the right to the left.

667. Some Substances require to be prepared in a particular manner before they can be powdered, or to be assisted by adding some other body. For example, camphor powders more easily when a few drops of spirits of wine are added to it; mace, nutmegs, and such oily aromatic substances are better for the addition of a little white sugar; resins and gum-resins should be powdered in a cold place, and if they are intended to be dissolved, a little fine well-washed white sand mixed with them assists the process of powdering. Tough roots, like gentian and calumba, should be cut into thin slices; and fibrous roots, like ginger, cut slanting, otherwise the powder will be full of small fibres. Vegetable matter, such as peppermint, loosestrife, senna, &c., requires to be dried before it is powdered.

668. Be careful not to pound too hard in glass, porcelain, or Wedgwood-ware mortar; they are intended only for substances that pulverize easily, and for the purpose of mixing or incorporating medicines. Never use acids in a marble mortar, and be sure that you do not powder galls or any other astringent substances in any but a brass mortar.

669. Sifting is frequently required for powdered substances, and this is usually done by employing a fine sieve, or tying the powder up in a piece of muslin, and striking it against the left hand over a piece of paper.

670. Filtering is frequently required for the purpose of obtaining clear fluids, such as infusions, eyewashes, and other medicines; and it is, therefore, highly important to know how to perform this simple operation. First of all take a square piece of white blotting paper, and double it over so as to form an angular cup. Open out this

filter paper very carefully, and having placed it in a funnel, moisten it with a little water. Then place the funnel in the neck of the bottle, and pour the liquid gently down the side of the paper, otherwise the fluid is apt to burst the paper.

671. Maceration is another process that is frequently required to be performed in making up medicines, and consists simply in immersing the medicines in *cold water* or spirits for a certain time.

672. Digestion resembles maceration, except that the process is assisted by a gentle heat. The ingredients are placed in a flask, such as salad oil is sold in, which should be fitted with a plug of tow or wood, and have a piece of wire twisted round the neck. The flask is held by means of the wire over the flame of a spirit lamp, or else placed in some sand warmed in an old iron saucepan over the fire, care being taken not to place more of the flask below the sand than the portion occupied by the ingredients.

673. Infusion is one of the most frequent operations required in making up medicines, its object being to extract the aromatic and volatile principles of substances, that would be lost by decoction or digestion; and to extract the soluble from the insoluble parts of bodies. Infusions may be made with cold water, in which case they are The weaker, but more pleasant. general method employed consists in slicing, bruising, or rasping the ingredients first, then placing them in a common jug (which should be as globular as possible), and pouring boiling water over them. Cover the jug with a cloth folded six or eight times, but if there be a lid to the jug so much the When the infusion has stood better. the time directed, hold a piece of very coarse linen over the spout, and pour the liquid through it into another jug.

674. Decoction, or boiling, is employed to extract the mucilaginous or gummy parts of substances, their bitter, astringent, or other qualities, and is

nothing more than boiling the ingredients in a saucepan with the lid slightly raised. Be sure never to use an iron saucepan for astringent decoctions, such as oak-bark, galls, &c., as they will turn the saucepan black, and spoil the decoction. The enamelled saucepans are very useful for decoctions, but an excellent plan is to put the ingredients into a jar and boil the jar, thus preparing it by a water bath, as it is technically termed; or by using a common pipkin, which answers still better. No decoction should be allowed to boil for more than ten minutes.

675. Extracts are made by evaporating the liquors obtained by infusion or decoction, but these can be bought much cheaper and better of chemists and druggists, and so can tinctures, confections, cerates and plasters, and syrups : but as every one is not always in the neighbourhood of druggists, we shall give recipes for those most generally useful, and the method of making them.

676. Precautions to be observed in Giving Medicines.-

677. Sex.—Medicines for females should not be so strong as those for males, therefore it is advisable to reduce the doses about one-third.

678. Temperament.—Persons of a phlegmatic temperament bear stimulants and purgatives better than those of a sanguino temperament, therefore the latter require smaller doses.

679. Habits.—Purgatives never act so well upon persons accustomed to take them as upon those who are not, therefore it is better to change the form of purgative from pill to potion, powder to draught, or aromatic to saline. Purgatives should never be given when there is an irritable state of the bowels.

680. Stimulants and Narcotics never act so quickly upon persons accustomed to use spirits freely as upon those who live abstemiously.

681. Climate.—The action of medicines is modified by climate and seasons. In summer, certain medicines act more powerfully than in winter, and the same person cannot bear the dose in July that he could in December.

682. General Health. — Persons whose general health is good bear stronger doses than the debilitated and those who have suffered for a long time.

683. Idiosyncrasy. — By this is meant a peculiar temperament or disposition not common to people generally. For example, some persons cannot take calomel in the smallest dose without being salivated, or rhubarb without having convulsions; others cannot take squills, opium, senna, &c.; and this peculiarity is called the patient's idiosyncrasy, therefore it is wrong to *insist* upon their taking these medicines.

684. Forms best suited for Administration.—Fluids act quicker than solids, and powders sooner than pills.

685. Best Method of Preventing the Nauseous Taste of Medicines.-Castor oil may be taken in milk, coffee, or spirit, such as brandy; but the best method of covering the nauseous flavour is to put a table spoonful of strained orange juice in a wineglass, pour the castor oil into the centre of the juice, and then squeeze a few drops of lemon juice upon the top of the oil. The wineglass should first be dipped, rim downwards, into water, so that the interior may be wetted. Cod liver oil may be taken, like castor oil, in orange juice. Peppermint water neutralizes, to a great extent, the nauseous taste of Epsom salts; a strong solution of extract of liquorice, that of aloes; milk, that of cinchona bark; and cloves that of senna.

686. An Excellent Way to Prevent the Taste of Medicines is to have the medicine in a glass, as usual, and a tumbler of water by the side of it; take the medicine, and retain it in the mouth, which should be kept closed, and if drinking the water be then commenced, the taste of the medicine is washed away. Even the bitterness of quinine and aloes may be prevented by this means. If the nostrils are firmly

compressed by the thumb and finger of the left hand, while taking a nauseous draught, and so retained till the mouth has been washed out with water, the disagreeable taste of the medicine will be almost imperceptible.

687. Giving Medicines to Persons. -Medicines should be given in such a manner that the effect of the first dose shall not have ceased when the next dose is given, therefore the intervals between the doses should be regulated accordingly.

688. Doses of Medicine for Different Ages.—It must be plain to every one that children do not require such powerful medicine as adults or old people, and therefore it is desirable to have some fixed method of determining or regulating the administration of doses of medi-Now let it be supposed that the cine. dose for a full-grown person is one drachm, then the following proportions will be suitable for the various ages given; keeping in view other circumstances, such as sex, temperament, habits, climate, state of general health, and idiosyncrasy.

Age.	Proportion.	Proportionate Dose.
7 weeks 7 months Under 2 years ,, 3 ,, ,, 4 ,, ,, 7 ,, ,, 14 ,, ,, 20 ,, ,, 65 ,,	onc-fifteenth one-twelfth one-sighth one-fourth one-third one-half two-fifths the full dose The inverse	or grains 4 or grains 5 or grains 71 or grains 10 or grains 15 or scruple 1 or drachm 1 or scruples 2 or drachm 1 gradation

689. Drugs, with their Properties and Doses.

The various drugs have been arranged according to their properties, and the doses of each have been given. Many, however, have been necessarily omitted from each class, because they cannot be employed except by a medical man. The doses are meant for adults.

690. Medicines have been divided into four grand classes-1. General stimulants; 2. Local stimulants; 3.

Chemical remedies; 4. Mechanical remedies.

691. General Stimulants.

General stimulants are subdivided into two classes, diffusible and permanent stimulants: the first comprising narcotics and antispasmodies, and the second tonics and astringents.

692. Narcotics.

Narcotics are medicines which stupefy and diminish the activity of the nervous system. Given in small doses, they generally act as stimulants, but an increased dose produces a sedative effect. Under this head are included alcohol, camphor, ether, the hop, and opium.

693. Alcohol, or rectified spirit, is a very powerful stimulant, and is never used as a remedy without being diluted to the degree called proof spirit; and even then it is seldom used internally. It is used externally in restraining bleeding, when there is not any vessel of importance wounded. It is also used as a lotion to burns, and is applied by dipping a piece of lint into the spirit, and laying it over the part. Freely diluted (one part to eighteen) with water, it forms a useful eye-wash in the last stage of ophthalmia. Used internally, it acts as a very useful stimulant when diluted and taken moderately, increasing the general excitement, and giving energy to the muscular fibres; hence it becomes very useful in certain cases of debility, especially in habits disposed to create acidity; and in the low stage of typhus fevers. Dose.-Itis impossible to fix anything like a dose for this remedy, as much will depend upon the individual; but diluted with water and sweetened with sugar, from half an ounce to two ounces may be given three or four times a day. In cases of extreme debility, however, much will depend upon the disease. Caution .- Remember that alcohol is an irritant poison, and that daily indulgence in its use originates dyspepsia, or indigestion, and many other serious complaints. Of all kinds Digitized by Microsoft ®

of spirits the best as a tonic and stomachic is brandy.

694. Camphor is not a very steady stimulant, as its effect is transitory ; but in large doses it acts as a narcotic, abating pain and inducing sleep. In moderate doses it operates as a diaphoretic, diuretic, antispasmodic, increasing the heat of the body, allaying irritation and spasm. It is used externally as a liniment when dissolved in oil, alcohol, or acetic acid, being employed to allay rheumatic pains; and it is also useful as an embrocation in sprains, bruises, chilblains, and, when combined with opium, it has been advantageously employed in flatulent colic, and severe diarrhœa, being rubbed over the bowels. When reduced to a fine powder, by the addition of a little spirit of wine and friction. it is very useful as a local stimulant to indolent ulcers, especially when they discharge a foul kind of matter; a pinch is taken between the finger and thumb, and sprinkled into the ulcer, which is then dressed as usual. When dissolved in oil of turpentine, a few drops placed in a hollow tooth and covered with jeweller's wool, or scraped lint, give almost instant relief to toothache. Used internally, it is apt to excite nausea, and even vomiting, especially when given in the solid form. As a stimulant it is of great service in all low fevers, malignant measles, malignant sore throat, and confluent small-pox; and when combined with opium and bark. it is extremely useful in checking the progress of malignant ulcers, and gangrene. As a narcotic it is very useful, because it allays pain and irritation, without increasing the pulse When powdered and very much. sprinkled upon the surface of a blister, it prevents the cantharides acting in a peculiar and painful manner upon the bladder. Combined with senna, it increases its purgative properties; and it is also used to correct the nausea produced by squills, and the irritating effects of drastic purgatives and mezereon. Dose, from four grains to half a scruple, repeated at short intervals when

used in small doses, and long intervals when employed in large doses. Doses of the various preparations. - Camphormixture, from half an ounce to three ounces: compound tincture of camphor (paregoric elixir), from fifteen minims to two drachms. Caution .- When given in an overdose it acts as a poison, producing vomiting, giddiness, delirium, convulsions, and sometimes death. Opium is the best antidote for camphor, whether in excess or taken as a poison. Mode of exhibition .- It may be rubbed up with almond emulsion, or mucilage, or the yolk of eggs, and by this means suspended in water, or combined with chloroform as a mixture, in which form. it is a valuable stimulant in cholera and other diseases. (See Mixtures, 556-564).

695. Ether is a diffusible stimulant, narcotic and antispasmodic.

696. Sulphuric Ether is used externally both as a stimulant and a refrigerant. In the former case its evaporation is prevented by covering a rag moistened with it with oiled silk, in order to relieve headache; and in the latter case it is allowed to evaporate. and thus produce coldness: hence it is applied over scalded surfaces by means of rags dipped in it. As a local application, it has been found to afford almost instant relief in earache, when combined with almond oil, and dropped into the ear. It is used internally as a stimulant and narcotic in low fevers and cases of great exhaustion. Dose. from fifteen minims to half a drachm. repeated at short intervals, as its effects soon pass off. Give in a little camphor julep, or water. 697. Nitric Ether is a refrigerant,

697. Nitric Ether is a refrigerant, diurctic, and antispasmodic, well known as "sweet spirit of nitre." Used externally, its evaporation relieves headache, and it is sometimes applied to burns. It is used internally to relieve nausea, flatulence, and thirst in fevers; also as a diurctic. Dose, from ten minims to one drachm. The smaller dose taken in a little warm water or gruel is useful as a sudorific in cases of

cold and chill, to induce and promote the proper action of the skin which has been checked. If a larger dose be taken, it acts as a diuretic and not as a sudorific, and so fails to produce the

desired effect. 698. Compound Spirit of Sulphurio Ether is a very useful stimulant, narcotic, and antispasmodic. Used internally in cases of great exhaustion, attended with irritability. Dose, from half a drachm to two drachms, in camphor julep. When combined with laudanum, it prevents the nauseating effects of the opium, and acts more beneficially as a narcotic.

699. The Hop is a narcotic, tonic, and diuretic; it reduces the frequency of the pulse, and does not affect the head, like most anodynes. Uscd.externally, it acts as an anodyne and discutient, and is useful as a fomentation for painful tumours, rheumatic pains in the joints, and severe contusions. A pillow stuffed with hops acts as a narcotic. When the powder is mixed with lard, it acts as an anodyne dressing in painful ulcers. Dose, of the extract, from five grains to one scruple; of the tineture, from half a drachm to two drachms; of the powder, from three grains to one scruple; of the infusion, half an ounce to one and a half ounce.

700. Opium is a stimulant, narcotic, and anodyne. Used externally it acts almost as well as when taken into the stomach, and without affecting the head or causing nausea. Applied to irritable ulcers in the form of tincture. it promotes their cure, and allays pain. Cloths dipped in a strong solution, and applied over painful bruises, tumours, or inflamed joints, allay pain. A small piece of solid opium stuffed into a hollow tooth relieves toothache. A weak solution of opium forms a valuable collyrium in ophthalmia. Two arops of the wine of opium dropped into the eye acts as an excellent stimulant in bloodshot eye ; or after longcontinued inflammation, it is useful in strengthening the eye. Applied as a liniment, in combination with anunonia

and oil, or with camphorated spirit, it relieves muscular pain. When combined with oil of turpentine, it is useful as a liniment in spasmodic colic. Used internally, it acts as a very powerful stimulant: then as a sedative, and finally as an anodyne and narcotic, allaying pain in the most extraordinary manner, by acting directly upon the nervous system. In acute rhoumatism it is a most excellent medicine when combined with calomel and tartrate of antimony; but its exhibition requires the judicious care of a medical man. Doses of the various preparations .-Confection of opium, from five grains to half a drachm; extract of opium, from one to five grains (this is a valuable form, as it does not produce so much after derangement of the nervous system as solid opium); pills of soap and opium, from five to ten grains; compound ipecaenanha powder ("Dover's Powder "), from ten to fifteen grains ; compound kino powder, from five to fifteen grains; wine of opium, from ten minims to one drachm. Caution. -Opium is a powerful poison when taken in too large a quantity (Sce POISONS, (pars. 1340-1367), and thus should be used with extreme caution. It is on this account that we have omitted some of its preparations. The best antidote for opium is camphor.

701. Antispasmodics.

Antispasmodics are medicines which possess the power of overcoming the spasms of the muscles, or allaying any severe pain which is not attended by inflammation. The class includes a great many, but the most safe and serviceable are ammonia, assafoctida, galbanam, valerian, bark, other, camphor, opium, and chloroform; with the minerals, exide of zine and calemel.

702. Ammonia, or Sal Volatile, is an antispasmodic antacid, stimulant, and diaphoretic. Used externally, combined with oil, it forms a cheap and useful liniment, but it should be dissolved in proof spirit before the oil is added. One part of this salt, and three

parts of extractof belladonna, mixed and spread upon leather, makes an excellent plaster for relieving rheumatic pains. As a local stimulant it is well known, as regards its effects in hysterics, faintness, and lassitude, when applied to the nose, as common smelling salts. It is used *internally* as an adjunct to infusion of gentian in dyspepsia or indigestion, and in moderate doses in gout. *Dose*, from five to fifteen grains.- *Caution*.--Overdoses act as a narcotic and irritant poison.

703. Bicarbonate of Ammonia is used internally the same as sal volatile. *Dose*, from six to twelve grains. It is frequently combined with Epson salts.

704. Solution of Sesquicarbonate of Ammonia, used the same as sal volatile. Dose, from half a drachm to one drachm, combined with some milky fluid, like almond emulsion.

705. Assafætida isan antispasmodic, expectorant, excitant, and anthelmintic. Used internally, it is extremely useful in dyspepsia, flatulent colic, hysteria, and nervous diseases; and where there are no inflammatory symptoms, it is an excellent remedy in hooping cough and asthma. Used locally as an enema, it is useful in flatulent colic, and convulsions that come on through teething. Doses of various preparations .- Solid gum, from five to ten grains as pills; mixture, from half an ounce to one ounce; tincture, from fifteen minims to one drachm : ammoniated tincture, from twenty minims to one drachm. Caution. -Never give this drug when inflammation exists.

706. Galbarum is stimulant, antispasmodic, expectorant, and deobstruent. Used externally, it assists in dispelling tumours when spread upon indolent leather as a plaster, and is useful in weakness of the legs from rickets, being applied as a plaster to the loins. Employed internally, it is useful in chronic or old-standing rheumatism and hysteria. Doses of preparations.—Of the gum, from ten to fitteen grains as pills; tincture, from fifteen minims to one drachm. It may be made into an emulsion with mucilage and water.

707. Valerian is a powerful antispasmodic, tonic, and excitant, acting chiefly on the nervous centres. Used internally, it is employed in hysteria, nervous languors, and spasmodic complaints generally. It is useful in low fevers. Doses of various preparations. —Powder, from ten grains to half a drachm, three or four times a day; tincture, from two to four drachms; ammoniated tincture, from one to two drachms; infusion, from two to three ounces, or more.

708. Bark, or, as it is commonly called, Peruvian bark, is an antispasmodic, tonic, astringent, and stomachic. Used externally, it is an excellent detergent for foul ulcers, and those that heal slowly. Used internally, it is particularly valuable in intermittent fever or ague, malignant measles, dysentery, diarrhœa, intermittent rheumatism, St. Vitus's dance, indigestion, nervous affections, malignant sore throat, and ervsipelas; its use being indicated in all cases of debility. Doses of its preparations.-Poweder, from five grains to two drachms, mixed in wine, water, milk, syrup, or solution of liquorice; infusion, from one to three ounces; decoction, from one to three ounces ; tincture and compound tincture, each from one to three drachms. Caution .- If it causes oppression at the stomach, combine it with an aromatic; if it causes vomiting, give it in wine or soda water; if it purges, give opium; and if it constipates give rhubarb.

709. Sulphuric Ether is given internally as an antispasmodic in difficult breathing and spasmodic asthma; also in hysteria, cramp of the stomach, hiccough, locked jaw, and cholera. It is useful in checking sea-sickness. Dase, from twenty minims to one drachm. Caution.—An overdose produces apoplectic symptoms.

the gum, from ten as as pills; tincture, ims to one drachm. To an antispasmodic in hysteria, cramp in the stomach, flatulent colic, and St. Vitus's dance. Dose, from two to twenty grains.

711. Opium is employed internally in spasmodic affections, such as cholera, spasmodic asthma, hooping cough, flatulenteolic, and St. Vitus's dance. *Dosc*, from one-sixth of a grain to two grains of the solid opium, according to the disease.

712. Oxide of Zino is an antispasmodie, astringent, and tonie. Used externally, as an ointment, it forms an excellent astringent in affections of the eyelids, arising from relaxation; or as a powder, it is an excellent detergent for unhealthy ulcers. Used internally, it has proved efficacious in St. Vitus's dance, and some other spasmodie affections. Dose, from one to six grains twice a day.

713. Calomel is an antispasmodic, alterative deobstruent, purgative, and errhine. Used internally, combined with opium, it acts as an antispasmodie in locked jaw, cholera, and many other spasmodic affections. As an alterative and deobstruent, it has been found useful in leprosy and itch, when combined with antimonials and guaiacum, and in enlargement of the liver and glandular affections. It acts beneficially in dropsies, by producing watery motions. In typhus it is of great benefit when combined with antimonials; and it may be given as a purgative in almost any disease, provided there is not any inflammation of the bowels, irritability of the system, or great debility. Dosc, as a deobstruent and alterative, from one to five grains, daily; as a cathartic, from five to fifteen grains; to produce ptyalism, or salivation, from one to two grains, in a pill, with a quarter of a grain of opium, night and morning. Caution. -When taking calomel, exposure to cold or dampness should be guarded against, as such an imprudence would bring out an eruption of the skin. attended with fever. When this does occur, leave off the calomel, and give bark, wine, and purgatives; take a warm bath twice a day, and powder the surface of the body with powdered starch.

714. Tonics.

Tonics are given to improve the tone of the system, and restore the natural energies and general strength of the body. They consist of bark, quassia, gentian, camomile, wormwood, and angostura bark.

715. Quassia is a simple tonie, and can be used with safety by any one, as it does not increase the animal heat, or quicken the circulation. Used internally, in the form of infusion, it has been found of great benefit in indigestion and nervous irritability, and is useful after bilious fevers and diarthesa. Dose, of the infusion, from one and a half to two ounces, three times a day.

716. Gentian is an excellent tonic and stomachic; but when given in large doses, it acts as an aperient. It is used internally in all cases of general debility, and when combined with bark is used in intermittent fevers. It has also been employed in indigestion, and it is sometimes used, combined with sal volatile, in that disease; but at other times alone, in the form of infusion. After diarrhœa, it proves a useful tonic. Its infusion is sometimes applied externally to foul ulcers. Dose, of the infusion, one and a half to two ounces; of the tineture, one to four drachms; of the extract, from ten to thirty grains.

717. Camomile.-The flowers of the camomile are tonic, slightly anodyne, antispasmodic, and emetic. They are used externally as fomentations, in colic, faceache, and tumours, and to unhealthy ulcers. They are used internally in the form of infusion, with carbonate of soda, ginger, and other stomachic remedies, in dyspepsia, flatulent colic, debility following dysentery and gout. Warm infusion of the flowers acts as an emetic; and the powdered flowers are sometimes combined with opium or kino, and given in intermittent fevers. Dose, of the powdered flowers, from ten grains to one drachm, twice or thrice a day; of the infusion, from one to two ounces, as a tonie, three times a day: and from six ounces to one pint as an

emetic; of the *extract*, from five to twenty grains.

718. Wormwood is a tonic and anthelmintic. It is used externally as a discutient and antiseptic. It is used internally in long-standing cases of dyspepsia, in the form of infusion, with or without aromatics. It has also been used in intermittents. Dose, of the infusion, from one to two ounces, three times a day; of the powder, from one to two scruples.

719. Angostura Bark, or Cusparia, is a tonic and stimulant. It expels flatulence, increases the appetite, and produces a grateful warmth in the stomach. It is used internally in intermittent fevers, dyspepsia, hysteria, and all cases of debility, where a stimulating tonic is desirable, particularly after bilious diarrhœa. Dose, of the powder, from ten to fifteen grains, combined with cinnamon powder, magnesia, or rhubarb; of the extract, from three to ten grains; of the infusion, from one to two ounces. Caution. -This drug should never be given in inflammatory diseases or hectic fever.

720. Astringents.

Astringents are medicines given for the purpose of diminishing excessive discharges, and to act indirectly as tonics. This class includes catechu, kino, oak bark, log wood, rose leaves, chalk, and white vitriol.

721. Catechu is a most valuable astringent. It is used externally, when powdered, to promote the contraction of flabby ulcers. As a local astringent it is useful in relaxed uvula, a small piece being dissolved in the mouth; small, spotty ulcerations of the mouth and throat, and bleeding gums, and for these two affections it is used in the form of infusion to wash the parts. It is given internally in diarrhea, dysentery, and hemorrhage from the bowels. Dose, of the infusion, from one to three ounces; of the tincture, from one to four drashms; of the powder, from ten to thirty grains. Caution .- It must not be given with soda or any alkali; nor metallic salts, albumen, or gelatine, as its property is destroyed by this combination.

722. Kino is a powerful astringent. It is used externally to ulcers, to give tone to them when flabby, and discharging foul and thin matter. It is used internally in the same diseases as catechu. Dose, of the powder, from ten to fifteen grains; of the tincture, from one to two drachms; of the compound powder, from ten to twenty grains; of the infusion, from a half to one and a half ounce. Caution .- Kino is used in combination with calomel, when salivation is intended, to prevent, by its astringency, the action of the calomel on the bowels, and thereby insure its affecting the constitution .--(See CATECHU).

723. Oak Éark is an astringent and tonic. It is used externally in the form of decoction, to restrain bleeding from lacerated surfaces. As a local astringent, it is used in the form of decoction, as a gargle in sore throat and relaxed uvula. It is used internally in the same diseases as catechu, and when combined with aromatics and bitters, in intermittent fevers. Dose of the powder, from fifteen to thirty grains; of the decoetion, from two to eight drachms.

724. Logwood is not a very satisfactory astringent. It is used internally in diarrhea, the last stage of dysentery, and a lax state of the intestines. Dose, of the extract, from ten grains to one drachm; of the decoction from one to three ounces, three or four times a day.

725. Rose Leaves are stringent and tonic. They are used internally in spitting of blood, hemorrhage from the stomach, intestines, &c., as a gargle for sore throat, and for the night sweats of consumption. The infusion is frequently used as a tonic with diluted sulphuric acid (oil of vitriol), after low fevers, or in combination with Epsom salts and sulphuric acid in certain states of the bowels. *Dose* of *infusion*, from two to four ounces.

726. Chalk, when prepared by

Digitized by Microsoft ®

washing, becomes an astringent as well as antacid. It is used internally in diarrhœa, in the form of mixture, and externally as an application to burns, scalds, and excoriations. Dose of the mixture, from one to two ounces.

727. White Vitriol, or Sulphate of Zine, is an astringent, tonic, and emetic. It is used externally as a collyrium for ophthalmia (See DOMESTIC PHARMACO-PGLA, par 475 et seq.), and as a detergent for serofulous ulcers, in the proportion of three grains of the salt to one ounce of water. It is used internally in indigestion, and many other diseases; but it should not be given unless ordered by a medical man, as it is a poison.

728. Local Stimulants.

Local stimulants comprise emetics, cathartics, diurctics, diaphoretics, expectorants, sialogogues, errhines, and epispastics.

729. Emetics.

Emetics are medicines given for the purpose of causing vomiting, as in cases of poisoning. They consist of ipecacuanha, camomile, antimony, copper, zinc, and several others.

730. Ipecacuanha is an emetic, diaphoretic, and expectorant. It is used internally to excite vomiting, in doses of from ten to twenty grains of the powder, or one to one and a half ounce of the infusion, every half hour until vomiting takes place. To make it act well and easily, the patient should drink half pints of warm water after each dose of the infusion. As a diaphoretie, it should be given in doses of three grains, mixed with some soft substance, such as crumbs of bread, and repeated every four hours. Dose of the wine, from twenty minims to one drachm as a diaphoretic, and from one drachm to one and a half ounces as an emetic. Caution .- Do not give more than the doses named above, because, although a safe emetic, yet it is an acrid narcotic poison.

731. Mustard is too well known to require describing. It is an emetic,

diuretic, stimulant, and rubefacient. It is used externally as a poultice. Mustard poultices are made of the powder, bread crumbs, and water; or of one part of mustard to two of flour : or, especially for children, of linseed meal, mixed with a little of the powder, or having some of the powder slightly sprinkled on the surface. Sometimes a little vinegar is added under the idea that it increases the strength of the poultice, but this is not necessary. In all cases where a stimulant is required, such as sore throats, rheumatic pains in the joints, cholera, cramps in the extremities, diarrhœa, and many other diseases. When applied it should not be left on too long, as it is apt to cause ulceration of the part. From ten to thirty minutes is quite long enough. When used internally as an emetic, a large teaspoonful mixed with a tumbler of warm water generally operates quickly and safely, frequently when other emetics have failed. In dropsy it is sometimes given in the form of whey, which is made by boiling half an ounce of the bruised seeds in a pint of milk, and straining off the curd. From three to four ounces of this is to be taken for a dose three times a day.

732. Cathartics.

Catharties are divided into laxatives and purgatives. Manna, tamarinds, castor oil, sulphur, and magnesia are *laxatives*; senna, rhubarb, jalap, colocynth, buckthorn, aloes, eream of tartar, scammony, calomel, Epsom salts, Glauber's salts, sulphate of potash, and Venice turpentine are purgatives.

733. Manna is a very gentle laxative, and therefore used for children and delicate persons. *Dose* for *children*, from one to two drachms; and for *adults*, from one to two ounces, combined with rhubarb and cinnamon water.

734. Tamarinds are generally laxative and refrigerant. As it is agreeable, this medicine will generally be eaten by children when they will not take other medicines. *Dose*, from half to

one ounce. As a refrigerant beverage in fevers it is extremely grateful.

735. Castor Oil is a most valuable medicine, as it generally operates quickly and mildly. It is used externally, combined with citron ointment, as a topical application in common leprosy. It is used internally as an ordinary purgative for infants, as a laxative for adults, and in diarrheea and dysentery. In colic it is very useful and safe; and also after delivery. Dose for infants, from forty drops to two drachms; for adults, from half an ounce to one and a half ounces.

736. Sulphur.—Sublimed sulphur is laxative and diaphoretic. It is used externally in skin diseases, especially itch, both in the form of ointment and as a vapour bath. It is used internally in hemorrhoids, combined with magnesia, as a laxative for children, and as a diaphoretic in rheumatism. Dose, from one scruple to two drachms, mixed in milk or with treacle. When combined with an equal proportion of cream of tartar, it acts as a purgative.

737. Magnesia. — Culcined magnesia possesses the same properties as the earbonate. Dose, from ten to thirty grains, in milk or water. Carbonate of magnesia is an antacid and laxative, and is very useful for children when teething, and for heartburn in adults. Dose, from a half to two drachms, in water or milk. Fluid Magnesia is a useful preparation by whose use is avoided the grittiness that is inseparable from magnesia when taken in the form of powder.

738. Senna is a purgative, but is apt to gripe when given alone; therefore it is combined with some aromatic, such as cloves or ginger, and the infusion should be made with cold instead of hot water. It usually acts in about four hours, but its action should be assisted by drinking warm fluids. Dose, of the confection, commonly called "lemitive electuary," from one to three or four drachms at bedtime; of the infusion, from one to two ounces; of the tineture, from one to two drachms; of the syrup (used for children), from one drachm

to one ounce. *Caution*.—Do not give senna, in any form except confection, in hemorrhoids, and never in irritability of the intestines.

739. Rhubarb is a purgative, astringent and stomachic. It is used externally in the form of powder to ulcers, to promote a healthy action. It is given internally in diarrhœa, dyspepsia, and a debilitated state of the bowels. Combined with a mild preparation of calomel, it forms an excellent purgative for children. Dose, of the infusion, from one to two ounces; of the powder, from one scruple to half a drachm as a purgative, and from six to ten grains as a stomachic; of the tincture and compound tincture, from one to four drachms; of the compound pill, from ten to twenty grains.

740. Jalap is a powerful cathartie and hydrogogue, and is therefore apt to gripe. *Dose*, of the *powder*, from ten to thirty grains, combined with a drop or two of aromatic oil; of the *compound powder*, from fifteen to forty grains; of the *timeture*, from one to three drachms; of the *extract*, from ten to twenty grains. The watery extract is better than the alcoholic.

741. Colocynth is a powerful drastic cathartic, and should never be given alone, unless ordered by a medical man, as its action is too violent for some constitutions. *Dose*, of the *extract*, from five to fifteen grains; of the *compound extract*, from five to fifteen grains; of the *compound colocynth pill*, the best of all its preparations, from ten to twenty grains.

742. Buckthorn is a brisk purgative for children in the form of syrup. *Dose* of the *syrup*, from one to six drachms.

743. Aloes is a purgative and cathartic in large, and tonic in smaller doses. *Dose*, of *powder*, from two to ten grains, combined with soap, bitter extracts, or other purgative medicines, and given in the form of pills; of the *compound pill*, from five to twenty grains; of the *pill of aloes* and *myrrh*, from five to twenty grains; of the

tincture, from four drachms to one ounce; of the compound tineture, from one to four drachms; of the extract, from six to ten grains; of the compound decoction, from four drachms to two ounces.

744. Gream of Tartar is a purgative and refrigerant. It is used internally in dropsy, especially of the belly, in doses of from one scruple to one drachm. As a refrigerant drink it is dissolved in hot water, and sweetened with sugar, and is used in febrile diseases, eare being taken not to allow it to rest too much upon the bowels. Dose, as a purgative, from two to four drachms, as a hydrogogue, from four to six drachms, mixed with honey or treacle. Caution.—Its use should be followed by tonies, especially gentian and angostura.

745. Seammony is a drastic purgative, generally acting quickly and powerfully; sometimes producing naueea, and even vomiting, and being very apt to gripe. It is used internally, to produce watery evacuations in dropsy, to remove intestinal worms, and correct the slimy motions of children. Dose, of the powder, from five to sixteen grains, given in liquorice water, treacle, or honey; of the confection, from twenty to thirty grains. Caution.— Do not give it in an irritable or inflamed state of the bowels.

746. Epsom Salts is a purgative and diuretie. This medicine generally operates quickly, and therefore is extremely useful in acute diseases. It is found to be beneficial in dyspepsia when combined with infusion of gentian and a little ginger. It forms an excellent enema with olive oil. Dosc, from a half to two ounces, dissolved in warm tea or water. Infusion of roses partially covers its taste and assists its action. Note, that with regard to Epsom salts, the larger in reason is the amount of water in which they are taken, the smaller the dose of salts required : thus, half an ounce properly dissolved may be made a strong dose. The action and efficacy of Epsom salts

may be greatly increased by adding one grain of tartar emetic to a dose of salts.

747. Glauber's Salt is a very good purgative. *Dose*, from a half to two ounces, dissolved in warm water.

748. Sulphate of Potash is a eathartic and deobstruent. It is used internally, combined with aloes or rhubarb, in obstructions of the bowels, and is an excellent saline purgative in dyspepsia and jaundice. Dose, from ten grains to one drachm.

749. Venice Turpentine is eathartic, diuretic, stimulant, and anthelmintic. It is used externally as a rubefacient, and is given internally in flatulent colic, in tapeworm, rheumatism, and other diseases. Dose, as a diurctic, from ten grains to one drachin; as a cathartic, from ten to twelve drachms; as an anthelmintie, from one to two onnces every eight hours, till the worm be ejected.

750. Diuretics.

Diurctics are medicines which promote an increased secretion of urine. They consist of nitre, acetate of potassa, squills, juniper, oil of turpentine, and others, vegetable and mineral.

751. Nitre is a diuretic and refrigerant. It is used externally as a detergent when dissolved in water, and as a lotion to inflamed and painful rheumatic joints. It is given intermally in doses of from ten grains to half a drachm, or even one drachm; in spitting blood it is given in one drachm doses with great benefit. It is beneficial in sore throat, a few grains being allowed to dissolve in the mouth.

752. Acctate of Potassa is diuretic and cathartic. It is given *internally* as a diuretic, in combination with mfusion of quassia; in dropsy, in doses of from one scruple to one drachm, every three or four hours. Dose, as a *cathartic*, from two to three drachms.

753. Squills is diuretic and expectorant when given in small doses; and emetic and purgative when given in large doses. It is used internally in dropsy, in combination with calomel and opium; in asthma, with ammoniacum; in catarrh, in the form of oxymel. Dose, of the dried bulb powdered, from one to two grains every six hours; of the compound pill, from ten to fifteen grains; of the timeture, from ten minims to half a drachm; of the oxymel, from a half to two drachms; of the einegar, from twenty minims to two drachms.

754. Juniper is diuretic and stomachic. It is given *internally* in dropsy. *Dose*, of the *infusion*, from two to three ounces every four hours, of the oil, from one to five minims.

755. Oil of Turpentine is a diuretic, anthelmintic, and rubefacient. It is used externally in flatulent colic, sprinkled over flannels dipped in hot water and wrung out dry. It is used internally in the same diseases as Venice turpentine. Dosc, from five minims to two drachms.

756. Diaphoretics.

Diaphoretics are medicines given to increase the secretion from the skin by sweating. They comprise acetate of anmonia, calomel, antimony, opium, camphor, sarsaparilla.

757. Solution of Acetate of Ammonia is a most useful diaphoretic. It is used externally as a discutient, as a lotion to inflamed milk-breasts, as an eye-wash, and a lotion in scald head. It is given internally to promote perspiration in febrile diseases, which it does most effectually, especially when combined with camphor mixture. This is the article so frequently met with in prescriptions, and called spirits of mindererus. Dose, from a half to one and a half ounces every three or four hours.

758. Antimony.—Tartar emetic is diaphoretic, emetic, expectorant, alterative, and rubefacient. It is used externally as an irritant in white swellings and deep-seated inflammations, in the form of an ointment. It is given internally in pleurisy, bilious fevers, and many other diseases, but its exhibition requires the skill of a medical man, to watch its effects. *Dose*, from onesixth of a grain to four grains. *Caution*. —It is a *poison*, and therefore requires great care in its administration.

759. Antimonial Powder is a diaphoretic, emetic, and alterative. It is given *internally*, in febrile diseases, to produce determination to the skin, and is useful in rheumatism, when combined with opium or calomel. *Dose*, from three to ten grains every four hours, taking plenty of warm fluids between each dose.

760. Sarsaparilla is diaphoretic, alterative, diuretic, and tonic. It is given internally in cutaneous diseases, old-standing rheumatism, scrofula, and debility. Dose, of the decoetion, from four to eight ounces; of the compound decoetion, from four to eight ounces; of the extract, from five grains to one drachm.

761. Expectorants.

Expectorants are medicines given to promote the secretion from the windpipe, &c. They consist of antimony. ipecaeuanha, squills, ammoniacum, and tolu.

762. Ammoniacum is an expectorant, antispasmodic, diuretic, and deobstruent. It is used externally as a discutient, and is given internally, with great benefit in asthma, hysteria, and chronic catarrh. Dose, from ten to twenty grains.

763. Tolu is an excellent expectorant, when there are no inflammatory symptoms. It is given internally in asthma and chronic catarth. Dose, of the balsam, from five to thirty grains, combined with mucilage and suspended in water; of the tincture, from a half to one drachm; of the syrup, from a half to four drachms.

764. Sialogogues.

These are given to increase the flow of saliva or spittle. They consist of ginger and ealomel, pellitory of Spain, tobacco, the acids, and some others.

765. Ginger is a sialogogue, carmi-

native, and stimulant. It is used internally in flatulent colic, dyspepsia, and to prevent the griping of medicines. When chewed, it acts as a sialogogue, and is therefore useful in relaxed uvula. *Dose*, from ten to twenty grains of the powder; of the tineture, from ten minims to one drachm.

766. Epispastics and Rubefacients.

These are remedies which are applied to blister and cause redness of the surface. They consist of cantharides, ammonia, Burgundypitch, and mustard.

767. Cantharides, or Spanish flies, when used internally, are diuretic and stimulant; and epispastic and rubefacient when applied externally. Mode of application. - A portion of the blistering plaster is spread with the thumb upon brown paper, linen, or leather, to the size required; its surface then slightly moistened with olive oil and sprinkled with camphor, and the plaster applied by a light bandage: or it is spread on adhesive plaster, and attached to the skin by the adhesive margin of the plaster. Caution .- If a blister is to be applied to the head, shave it at least ten hours before it is put on; it is better to place a thin piece of gauze, wetted with vinegar, between the skin and the blister. If a distressing feeling be experienced about the bladder, give warm and copious draughts of linseed tea, milk, or decoction of quince seeds, and apply warm fomentations of milk and water to the blistered surface. The period required for a blister to remain on varies from eight to ten hours for adults, and from twenty minutes to two hours for children : as soon as it is removed, if the blister is not raised, apply a "spongio-piline" poultice, and it will then rise properly. When it is required to act as a rubefacient. the blister should remain on from one to three hours for adults, and from fifteen to forty minutes for children. To dress a blister .- Cut the bag of cuticle containing the serum' at the lowest part, by snipping it with the

scissors, so as to form an opening like this-V; and then apply a piece of calico, spread with spermaceti or some other dressing. Such is the ordinary method; but a much better and more expeditious plan, and one that prevents all pain and inconvenience in the healing, is, after cutting the blister as directed above, to immediately cover it with a warm bread and water poultice for about an hour and a half, and on the removal of the poultice to dust the raw surface with violet powder ; apply a handkerchief to retain the powder, and lastly dust the part every two It will be healed in twelve hours. Caution .- Never attempt to hours. take cantharides internally, except under the advice of a medical man, as it is a poison, and requires extreme caution in its use.

768. Burgundy Pitch is warmed and spread upon linen or leather, and applied over the chest in cases of catarrh, difficult breathing, and hooping cough; over the loins in debility or lumbago; and over any part that it is desirable to excite a mild degree of inflammation in.

769. Chemical Remedies.

These comprise refrigerants, antacids, antalkalies, and escharotics.

770. Refrigerants.

These are medicines given for the purpose of suppressing an unnatural heat of the body. They are Seville oranges, lemons, tamarinds, nitre, and cream of tartar.

771. Sevil'e Oranges and sweet oranges are formed into a refrigerant beverage, which is extremely grateful in febrile diseases. The *rind* is an agreeable mild tonic, carminative, and stomachic. *Dose*, of the *lineture*, from one to four drachms; of the *infusion*, from one to two ounces.

772. Lemons are used to form a refrigerant beverage, which is given to quench thirst in febrile and inflammatory diseases. Lemon *juice* given with carbonate of potash (half an ounce of

the juice to twenty grains of the salt), and taken while effervescing, allays vomiting; a tablespoonful, taken occasionally, allays hysterical palpitations of the heart. It is useful in seurvy caused by eating too much salt food, but requires to be taken with sugar. The rind forms a nice mild tonic and stomachic in certain forms of dyspepsia. *Dose* of the *infusion* (made the same as orange peel), from one to two ounces.

773. Antacids.

These are given to correct acidity in , the system. They are soda, ammonia, chalk, and magnesia.

774. Soda, Carbonate of, and Sesquicarbonate of Soda, are antacids and deobstruents. They are used internally in acidity of the stomach and dyspepsia. Dose of both preparations, from 10 grains to half a drachm.

775. Antalkalies.

These are given to neutralize an alkaline state of the system. They are citric acid, lemon juice, and tartaric acid.

776. Citric Acid is used to check profuse sweating, and as a substitute for lemon juice when it cannot be procured. *Dose*, from ten to thirty grains.

777. Tartaric Acid, when largely diluted, forms an excellent refrigerant beverage and antalkali. It enters into the composition of extemporaneous soda and Seidlitz waters. *Dose*, from ten to thirty grains.

778. Escharotics.

These are remedies used to destroy the vitality of a part. They comprise hunar caustic, bluestone, and solution of chloride of zinc.

779. Bluesione, or Sulphate of Copper, is used in a solution of from four to fifteen grains to the ounce of water, and applied to foul and indolent ulcers, by means of rag dipped in it. It is rubbed in substance on fungous growths, warts, &c., to destroy them. *Caution.*—It is a poison.

780. Lunar Caustic, or Nitrate of

Silver, is an excellent remedy in erysipelas when applied in solution (one drachm of the salt to one ounce of water), which should be brushed all over the inflamed part, and for an inch beyond it. This blackens the skin, but it soon peels off. To destroy warts, proud flesh, and unhealthy edges of ulcers, &c., it is invaluable; and as an application to bed sores, pencilled over with a solution of the same strength, and in the same manner as for erysipelas. *Camtion.*—It is a poison.

781. Solution of Chloride of Zinc, more commonly known as Sir William Burnett's "Disinfecting Fluid," is a valuable escharotic in destroying the parts of poisoned wounds, such as the bite of a nad dog. It is also very useful in restoring the hair after the scalp has been attacked with ringworm; but its use requires extreme caution, as it is a powerful escharotic. In itch, diluted (one part to thirty-two) with water, it appears to answer very well. *Caution.*—It is a most powerful poison.

782. Mechanical Remedies.

These comprise anthelmintics, demulcents, diluents, and emollients.

783. Anthelmintics.

These are medicines given for the purpose of expelling or destroying worms. They are cowhage, scammony, male fern root, calomel, gamboge, tin, and turpentine.

784. Cowhage is used to expel the round worm, which it does by wounding it with the fine prickles. Dose of the confection, for a child three or four years old, a teaspoonful early, for three mornings, followed by a dose of castor oil. (See par 491.) The mechanical anthelmintics are strictly confined to those agents which kill the worm in the body by piercing its cuticle with the sharp darts or spiculæ of the cowhage hairs, or the fine metallic points of powdered tin (pulvis stanni). When these drops are employed, they should be given in honey or treacle for ten or fifteen days, and an aperient powder

every fourth morning, to expel the killed worms.

785. Male Fern Root is a powerful anthelmintie, and an astringent. It is used to kill tapeworm. *Dose*, three drachms of the powdered root mixed in a teacupful of water, to be taken in the morning while in bed, and followed by a brisk purgative two hours afterwards; or from a tablespoonful to a wineglassful, according to age, to be taken early in the morning. (*See par* 579)

786. Gamboge is a powerful drastic and anthelmintie. It is used internally in dropsy, and for the expulsion of tapeworm; but its use requires caution, as it is an irritant poison. Dose, from two to six grains, in the form of pills, combined with colocynth, soap, rhubarb, or bread-crumbs.

787. Demulcents.

These are used to diminish irritation, and soften parts by protecting them with a viscid matter. They are tragacanth, linseed, marsh-mallow, mallow, liquorice, arrowroot, isinglass, suct, wax, and almonds.

788. Tragacanth is used to allay tickling cough, and lubricate abraded parts. It is usually given in the form of mucilage. *Dose*, from ten grains to one drachun, or more.

789. Linseed is emollient and demulcent. It is used externally, in the form of powder or "meal," as a poultice; and the oil, combined with lime water, is applied to burns and scalds. It is used internally as an infusion in diarnhea, dysentery, and irritation of the intestines after certain poisons, and in catarrh. The best form of linseed meal is that which is obtained from seed from which the oil has not been extracted. Dose, of the infusion, as much as the patient pleases.

790. Marsh-Mallow is used internully in the same diseases as linkeed. The leaves are used externally as a fomentation, and the boiled roots are bruised and applied as an emollient poultice. Dose, the same as for linkeed.

791. Mallow is used externally as a fomentation and poultice in inflammation, and the infusion is used internally in dysentery, diseases of the kidneys, and the same diseases as marsh-mallow and linseed. It is also used as an enema. Dose, same as for linseed and marsh-mallow.

792. Liquorice is an agreeable demuleent, and is given in the form of decoction in catarrh, and some forms of dyspepsia, and the extract is used in catarrh. *Dose*, of the *extract*, from ten grains to one drachm; of the *decoction*, from two to four ounces.

793. Arrowroot, islinglass, almonds, suet, and wax, are too well known to require descriptions. (See par 487, for "Almond Confection" for preparations.)

794. Diluents.

These are chiefly watery compounds, such as weak tea, water, thin broth, gruel, weak infusions of balm, horehound, pennyroyal, ground ivy, mint, and sage.

795. Emollients.

These consist of unctuous remedies, such as cerates and ointments, and any materials that combine heat with moisture,—poultices of bread, bran, linseed meal, carrots, and turnips. (See par 809.)

796. Domestic Surgery.

This will comprise such hints and advice as will enable any one to act on an emergency, or in ordinary trivial accidents requiring simple treatment : and also to distinguish between serious and simple accidents, and the best means to adopt in all cases that are likely to fall under a person's notice. These hints will be of the utmost value to heads of families, to emigrants, and to persons who are frequently called upon to attend the sick. We strongly recommend the Parent, Emigrant, and Nurse, to read over these directions occasionally, -- to regard it as a duty to do so at least three or four times a year, so as to

be prepared for emergencies whenever they may arise. When accidents occur, people are too excited to acquire immediatelya knowledge of what they should do; and many lives have been lost for want of this knowledge. Study, therefore, at moderate intervals, the Domestic Surgery, Treatment of Poisons, Rules for the Prevention of Accidents, How to Escape from Fires, the Domestic Pharmacopæia, &c., which will be found in various pages of Enquire Within. And let it be impressed upon your mind that THE INDEX will enable you to refer to anything you may require IN A MO-MENT. Don't trouble to hunt through the pages; but when you wish to ENQUIRE WITHIN, remember that the INDEX is the knocker, by which the door of knowledge may be opened.

797. Dressings.

These are substances usually applied to parts for the purpose of soothing, promoting their reunion when divided, protecting them from external injuries, absorbing discharges, protecting the surrounding parts, insuring cleanliness, and as a means of applying various medicines.

798. Certain Instruments are required for the application of dressings in domestic surgery, viz.—scissors, a pair of tweezers or simple forceps, a knife, needles and thread, a razor, a lancet, a piece of lunar caustic in a quill, and a sponge.

799. Materials for dressings. These consist of lint, scraped linen, carded cotton, tow, ointment spread on calico, adhesive plaster, compresses, pads, bandages, poultices, old rags of linen or calico, and water.

i. Always prepare the new dressing before removing the old one.

ii. Always have hot and cold water at hand, and a vessel to place the foul dressings in.

iii. Have one or more persons at hand ready to assist, and, to prevent confusion, tell each person what they

are to do before you commence; thus, one is to wash out and hand the sponges, another to heat the adhesive plaster, or hand the bandages and dressings, and, if requisite, a third to support the limb, &c.

iv. Always stand on the outside of a limb to dress it.

v. Place the patient in as easy a position as possible, so as not to fatigue him.

vi. Arrange the bed *after* changing the dressings; but in some cases you will have to do so before the patient is placed on it.

vii. Never be in a hurry when applying dressings, do it quietly.

viii. When a patient requires moving from one bed to another, the best way is for one person to stand on each side of the patient, and each to place an arm behind his back, while he passes his arms over their necks, then let their other arms be passed under his thighs, and by holding each other's hands, the patient can be raised with ease, and removed to another bed. If the leg is injured, a third person should steady it; and if the arm, the same precaution should be adopted. Sometimes a stout sheet is passed under the patient, and by several people holding the sides, the patient is lifted without any fatigue or much disturbance.

801. Lint, how made. This may be quickly made by nailing a piece of old linen on a board, and scraping its surface with a knife. It is used either alone or spread with ointment. Scraped lint is the fine filaments from ordinary lint, and is used to stimulate ulcers and absorb discharges; it is what the French call charpie.

802. Uses of Soraped Lint. This is made into various shapes for particular purposes. When it is screwed up into a conicalor wedge-like shape, it is called a *tent*, and is used to dilate fistulous openings, so as to allow the matter to escape freely; and to plug wounds, so as to promote the formation of a clot of blood, and thus arrest bleeding. When rolled into little balls, called

boulettes, it is used for absorbing matter in cavities, or blood in wounds. Another useful form is made by rolling a mass of scraped lint into a long roll, and then tying it in the middle with a piece of thread ; the middle is then doubled and pushed into a deep-seated wound, so as to press upon the bleeding vessel, while the ends remain loose and assist in forming a clot: or it is used in deepseated ulcers to absorb the matter and keep the edges apart. This form is called the bourdonnet. Another form is called the pelote, which is merely a ball of scraped lint tied up in a piece of linen rag, commonly called a dabber. This is used in the treatment of protrusion of the navel in children.

803. Carded Cotton is used as a dressing for superficial burns, and care should be taken to free it from specks, as flies are apt to lay their eggs there, and generate maggots.

804. Tow is chiefly employed as a padding for splints, as a compress, and also as an outer dressing where there is much discharge from a surface.

805. Ointments are spread on calicoes, lint, or even thin layers of tow, by means of a knife; they should not be spread too thick. Sometimes ointment is applied to discharging surfaces on a piece of linen, folded over on itself several times, and then cut at the corners with scissors, in order to make small holes in it. The matter discharged passes out freely through these holes, and is received in a layer of tow spread over the linen.

806. Adhesive Plaster is cut into strips, ranging in width, according to the nature of the wound, &c., but the usual width is about three-quarters of an inch. Isinglass plaster is not so irritating as diachylon, and is more easily removed.

807. Compresses are made of pieces of linen, calico, lint, or tow, doubled or cut into various shapes, according to the purposes for which they are required. They are used to confine dressings in their places, and to apply an equal pressure on parts. They should be free

from darns, hems, and knots. Ordinary compresses are square, oblong, and triangular. Compresses are also graduated by placing square pieces of folded cloth on one another, so arranged that they decrease in size each time. They are used for keeping up pressure upon certain parts.

808. Pads are made by sewing tow inside pieces of linen, or folding linen and sewing the pieces together. They are used to keep off pressure from parts such as that caused by splints in fractures.

809. Poultices are usually made of linseed meal, oatmeal, or bread, either combined with water or other fluids; sometimes they are made of carrots, charcoal, potatoes, yeast, and linseed meal, mustard, &c., but the best and most economical kind of poultice is a fabric made of sponge and wool felted together, and backed by Indian rubber, called "spongio piline." The method of using this poultice is as follows :-A piece of the material of the required form and size is cut off, and the edges are pared or bevelled off with a pair of scissors, so that the caoutchouc may come in contact with the surrounding skin, in order to prevent evaporation of the fluid used ; for, as it only forms the vehicle, the various poultices generally used can be employed with much less expenditure of time and money, and increased cleanliness. For example,—a vinegar poultice is made by moistening the fabric with distilled vinegar; an alum poultice, by using a strong solution of alum; a charcoal poultice, by sprinkling powdered charcoal on the moistened surface of the material; a yeast poultive, by using warmed yeast, and moistening the fabric with bot water, which is to be well squeezed out previous to the absorption of the yeast ; a beer poultice, by employing warm porter-dregs or strong beer as the fluid; and a carrot poultice, by using the expressed and evaporated liquor of boiled carrots. Spongio-piline costs about one farthing a square inch, and may be obtained of the chemist. As a fomentation it is

most invaluable, and by moistening the material with compound camphor liniment or hartshorn, it acts the same as a mustard poultice.

810. Mustard Poultices. - These may be made of the mustard powder alone, or in combination with bread crumbs, or linseed meal. When mustard only is used, the powder should be moistened with water, and the paste thus produced spread on a piece of linen, and covered with muslin to intervene between the mustard and the skin. When mixed with linseed the powder and the meal may be incorporated before water is added, or the meal may be moistened and spread on linen for application, and the mustard be then strewn on the surface, more or less thickly according to the age of the patient. Rigollot's Mustard leaves, which can be procured from any chemist, are now much used in the place of mustard poultices. They only require wetting before application, and are both clean and economical.

811. Bandages.

Bandages are strips of calico, linen, flannel, muslin, clastic webbing, bunting, or some other substance, of various lengths, and from one to six inches wide, free from hems or darns, soft and unglazed. They are better after they have been washed. Their uses are to retain dressings, apparatus, or parts of the body in their proper positions, support the soft parts, and maintain equal pressure.

812. Bandages are simple and Compound; the former are simple slips rolled up tightly like a roll of ribbon. There is also another simple kind, which is rolled from both ends—this is called a double-headed bandage. The compound bandages are formed of many pieces.

813. Bandages for the Head should be two inches wide and five yards long; for the neck, two inches wide, and three yards long; for the arm, two inches wide, and seven yards long; for the leg, two inches and a half wide

Dialtized by Vicrosoft ®

and seven yards long; for the thigh three inches wide, and eight yards long; and for the body, four or six inches wide and ten or twelve yards long.

814. To Apply a Single-Headed Bandage, lay the outside of the end next to the part to be bandaged, and hold the roll between the little, ring and middle fingers, and the palm of the left hand, using the thumb and forefinger of the same hand to guide it, and the right hand to keep it firm, and pass the bandage partly round the leg towards the left hand. It is sometimes necessary to reverse this order, and therefore it is well to be able to use both hands. Particular parts require a different method of applying bandages, and therefore it is necessary to describe the most useful separately; and there are different ways of putting on the same bandage, which consist in the manner the folds or turns are made. For example, the circular bandage is formed by horizontal turns, each of which overlaps the one made before it; the spiral consists of spiral turns; the oblique follows a course oblique or slanting to the centre of the limb; and the recurrent folds back again to the part whence it started.

815. Circular Bandages are used for the neck, to retain dressings on any part of it, or for blisters, setons, &c.; for the head, to keep dressings on the forehead or any part contained within a circle passing round the head; for the arm, previous to bleeding; for the leg, above the knee; and for the fingers, &c.

816. To Confine the Ends of Bandages some persons use pins, others slit the end for a short distance, and tie the two strips into a knot, and some use a strip of adhesive plaster. Always place the point of a pin in such a position that it cannot prick the patient, or the person dressing the limb, or be liable to be drawn out by using the limb; therefore, as a general rule, turn the head of the pin from the free end of the bandege, or towards the upper part of

the limb. The best mode is to sew the bandage on. A few stitches will hold it more securely than pins can.

817. The Oblique Bandage is generally used for arms and legs, to retain dressings.

818. The Spiral Bandage is generally applied to the trunk and extremities, but is apt to fall off even when very carefully applied; therefore the recurrent bandage, which folds back again, is generally used. 819. The Recurrent Bandage is the

best kind of bandage that we can employ for general purposes. The method of putting it on the leg is as follows: -Apply the end of the bandage that is free, with the outside of it next the skin, and hold this end with the finger and thumb of the left hand, while some one supports the heel of the patient; then with the right hand pass the bandage over the piece you are holding, and keep it crossed thus, until you can place your right forefinger upon the spot where it crosses the other bandage, where it must be kept firm. Now hold the roll of the bandage in your left hand, with the palm turned upwards, and taking care to keep that part of the bandage between your right forefinger, and the roll in your left hand, quite slack ; turn your left hand over, and bring the bandage down upon the leg; then pass the roll under the leg towards your right hand, and repeat this until the leg is bandaged up to the knee, taking care not to drag the bandage at any time during the process of bandaging. When you arrive at the knee, pass the bandage round the leg in circles just below the knee, and pin it as usual. Bandaging is very easy, and if you once see any one apply a bandage properly, and attend to these rules, there will not be any difficulty; but bear one thing in mind, without which you will never put on a bandage even decently; and that is, never to drag or pull at a bandage, but make the turns while it is slack, and you have your right forefinger placed upon the point where it is to be folded down.

When a limb is properly bandaged, the folds should run in a line corresponding to the shin-bone. Use, to retain dressings, and for varicose veins.

820. A Bandage for the Chest is always placed upon the patient in a sitting posture; and it may be put on in circles, or spirally. Use, in fractures of the ribs, to retain dressings, and after severe contusions.

821. A Bandage for the Belly is placed on the patient as directed for the chest, carrying it spirally from above downwards. Use, to compress belly after dropsy, or retain dressings.

822. The Hand is Bandaged by crossing the bandage over the back of the hand Use, to retain dressings.

823. For the Head, a bandage may be circular, or spiral, or both; in the latter case, commence by placing one circular turn just over the ears; then bring down from left to right, and round the head again, so as to alternate a spiral with a circular turn. Use, to retain dressings on the head or over the eye; but this form soon gets slack. The circular bandage is the best, crossing it over both eyes.

824. For the Foot.—Place the end just above the outer ankle, and make two circular turns, to prevent its slipping; then bring it down from the inside of the foot over the instep towards the outer part; pass it under the sole of the foot, and upwards and inwards over the instep towards the inner ankle, then round the ankle and repeat again. Use, to retain dressings to the instep, heel, or ankle.

825. For the Leg and Foot, commence and proceed as directed in the preceding paragraph; then continue it up the leg as ordered in the *Recurrent Bandage*.

826. As it semetimes happens that it is necessary to apply a bandage at once, and the materials are not at hand, it is desirable to know how to substitute something else that any one may apply with ease. This can be readily done with handkerchiefs.

827. Any Ordinary Handkerchief

will do; but a square of linen folded into various shapes answers better. The shapes generally required are as follows:—The triangle, the long square, the eravat, and the cord.

828. The Triangular Handkerchief is made by folding it from corner to corner. Use, as a bandage for the head. Application.—Place the base round the head, and the short part hanging down behind, then tie the long ends over it.

829. The Long Square is made by folding the handkerchief in three. Use, as a bandage to the ribs, belly, &c. If one handkerchief is not long enough, sew two together.

830. The Cravat is folded as usual with cravats. Use, as a bandage for the head, arms, legs, feet, neck, &c.

831. The Cord is used to compress vessels, when a knot is made in it, and placed over the vessel to be compressed. It is merely a handkerchief twisted in its diagonal.

832. Two or more Handkerchiefs must sometimes be applied, as in a broken collar-bone, or when it is necessary to keep dressings under the arm. The bandage is applied by knotting the opposite corners of one handkerchief together, and passing the left arm through it, then passing another handkerchief under the right arm, and tying it. By this means we can brace the shoulders well back, and the handkerchief will press firmly over the broken collar-bone: besides, this form of bandage does not readily slip or get slack, but it requires to be combined with the sling, in order to keep the arm steady.

833. For an Inflamed Breast that requires support, or dressings to be kept to it, pass one corner over the shoulder, bring the body of it over the breast, and pass it upwards and backwards under the arm of that side, and tie the opposite corners together.

834. An Excellent Sling is formed by placing one handkerchief around the neck, and knotting opposite corners over the breast bone, then placing the other in triangle under the arm, to be supported with the base near to the hand; tie the ends over the handkerchief, and pin the top to the other part, after passing it around the elbow.

835. Apparatus.-When a per son receives a severe contusion of the leg or foot, or breaks his leg, or has painful ulcers over the leg, or is unable from some cause to bear the pressure of the bedelothes, it is advisable to know how to keep them from hurting the leg. This may be done by bending up a fire-guard, or placing a chair, resting upon the edge of its back and front of the seat, over the leg, or putting a box on each side of it, and placing a plank over them; but the best way is to make a cradle, as it is called. This is done by getting three pieces of wood, and three pieces of iron wire, and passing the wire or hoop through the wood. This can be placed to any height, and is very useful in all cases where Wooden pressure cannot be borne. hoops cut in halves answer better than the wire.

836. When a Person Breaks his Leg, and splints cannot be had directly, get bunches of straw or twigs, roll them up in handkerchiefs, and placing one on each side of the leg or arm, bind another handkerchief firmly around them; or make a long bag about three inches in diameter, or even more, of coarse linen duck, or carpet, and stuff this full of bran, sawdust, or sand, sew up the end, and use this the same as the twigs. It forms an excellent ex-Another good temporaneous splint. plan is to get a hat-box made of chip, and cut it into suitable lengths; or for want of all these, take some bones out of a pair of stays, and run them through a stout piece of rug, protecting the leg with a fold of rug, linen, &c. A still better splint or set of splints can be extemporized by cutting a sheet of thick pasteboard into proper sized slips, then passing each piece through a basin of hot water to soften it. It is then applied to the fractured limb like an ordinary splint, when it hardens as it dries, taking the exact shape of the part to which it is applied

837. When dry Warmth is required to be applied to any part of the body, fry a flour pancake and lay it over the part; or warm some sand and place in the patient's socks, and lay it to the part; salt put into a paper bag does as well; or warm water put into a stone jar, and rolled up in flannel.

838. Minor Operations.

839. Bleeding is sometimes necessary at once in certain accidents. such as concussion, and therefore it is well to know how to do this. First of all, bind up the arm above the elbow with a piece of bandage or a handkerchief pretty firmly, then place your finger over one of the veins at the bend of the arm, and feel if there is any pulsation; if there is, try another vein, and if it does not pulsate or beat, choose that one. Now rub the arm from the wrist towards the elbow, place the left thumb upon the vein, and hold the lancet as you would a pen, and nearly at right angles to the vein, taking care to prevent its going in too far, by keeping the thumb near to the point, and resting the hand upon the little finger. Now place the point of the lancet on the vein, push it suddenly inwards, depress the elbow, and raise the hand upwards and outwards, so as to cut obliquely across the vein. When sufficient blood is drawn off, which is known by feeling the pulse at the wrist, and near the thumb, bandage the arm. If the pulse feel like a piece of cord, more blood should be taken away, but if it is soft, and can be easily pressed, the bleeding should be stopped. When you bandage the arm, place a piece of lint over the opening made by the lancet, and pass a bandage lightly but firmly around the arm, so as to cross it over the bend of the elbow, in form of a figure 8.

840. Dry Cupping is performed by throwing a piece of paper dipped into spirit of wine, and ignited, into a wineglass, and placing it over the part, such as the neck, temples, &c. It thus draws the flesh into the glass, and

causes a determination of blood to the part, which is useful in headache, and many other complaints. This is an excellent method of extracting the poison from wounds made by adders, mad dogs, fish, &c.

841. Ordinary Cupping is performed the same as dry cupping, with this exception, that the part is scarified or scratched with a lancet, so as to cause the blood to flow; or by the application of a scarificator, which makes by one action from soven to twentyone light superficial cuts. Then the glass is placed over it again with the lighted paper in it, and when sufficient blood has been taken away, the parts are then sponged, and a piece of sticking plaster placed over them.

842. Leeches and their Application.—The leech used for medical purposes is called the *hirudo medicinalis*, todistinguish it from other varieties, such as the horse-leech and the Lisbon leech. It varies from two to four inches in length, and is of a blackish brown colour, marked on the back with six yellow spots, and edged with a yellow line on each side. Formerly leeches were supplied by Lincolnshire, Yorkshire, and other fenny countries, but latterly most of the leeches are procured from France, where they are now becoming scarce.

843. When Leeches are Applied to a part, it should be thoroughly freed from down or hair by shaving, and all liniments, &c., carefully and effectually eleaned away by washing. If the leech is hungry it will soon bite, but sometimes great difficulty is experienced in getting them to fasten. When this is the case, roll the leech into a little porter, or moisten the surface with a little blood, or milk, or sugar and water. Leeches may be applied by holding them over the part with a piece of linen cloth, or by means of an inverted glass, under which they must be placed.

844. When applied to the Gums, care should be taken to use a leech glass, as they are apt to creep down the patient's throat: a large swan's quill will answer

the purpose of a leech glass. When leeches are gorged they will drop off themselves; never *tear* them off from a person, but just dip the point of a moistened finger into some salt and touch them with it.

845. Leeches are supposed to abstract about two drachms of blood, or six leeches draw about an ounce; but this is independent of the bleeding after they have come off, and more blood generally flows then than during the time they are sucking. The total amount of blood drawn and subsequently lost by each leech-bite, is nearly half an ounce.

846. After Leeches come away, encourage the bleeding by flannels dipped in hot water and wrung out dry, and then apply a warm spongiopiline poultice. If the bleeding is not to be encouraged, cover the bites with a rag dipped in olive oil, or spread with spermaceti ointment, having previously sponged the parts clean.

847. When Bleeding continues from leech-bites, and it is desirable to stop it, apply pressure with the fingers over the part, or dip a rag in a strong solution of alum and lay over them, or use the tincture of sesquichloride of iron, or apply a leaf of matico to them, placing the under surface of the leaf next to the skin, or touch each bite with a finely-pointed piece of lunar caustic, or lav a piece of lint soaked in the extract of lead over the bites; and if all these tried in succession fail, pass a fine needle through a fold of the skin so as to include the bite, and twist a piece of thread round it. Be sure never to allow any one to go to sleep with leechbites bleeding, without watching them carefully; and never apply too many to children; or place them where their bites can be compressed if necessary. In other words, never apply leeches to children except over a bone.

848. After Leeches have been used they should be placed in water containing sixteen per cent. of salt, which facilitates the removal of the blood they contain; and they should afterwards be placed one by one in warm water, and the blood forced out by gentle pressure. The leeches should then be thrown into fresh water, which is to be renewed every twenty-four hours: they may then be re-applied after an interval of eight or ten days, and be disgorged a second time. The best plan, however, is to empty the leech by drawing the thumb and forefinger of the right hand along its body from the tail to the mouth, the leech being firmly held at the sucker extremity by the fingers of the left hand. By this means, with a few minutes' rest between each application, the same leech may be used four or five times in succession.

849. If a Leech be accidentally swallowed, or by any means should get into the body, employ an emetic, or enema of salt and water.

850. Scarification is useful in severe contusions, and inflammation of parts. It is performed by scratching or slightly cutting through the skin with a lancet, holding the lancet as you would a pen when you are ruling lines on paper.

851.—Terms used to express the Properties of Medicines.

852. Absorbents are medicines which destroy acidity in the stomach and bowels, such as magnesia, prepared chalk, &c.

853. Alteratives are medicines which restore health to the constitution, without producing any sensible effect, such as sarsaparilla, sulphur, &c.

854. Analeptics are medicines that restore the strength which has been lost by sickness, such as gentian, bark, &c.

855. Anodynes are medicines which relieve pain, and they are divided into three kinds, *sedatives*, *hypnotics*, and *narcotics* (see these terms); camphor is anodyne as well as narcotic.

856. Antacids are medicines which destroy acidity, such as lime, magnesia, soda, &c.

857. Antalkalies are medicines given to neutralize alkalies in the

system, such as eitric, nitric, and sulphuric, acids, &c.

858. Anthelminitics are medicines used to expel and destroy worms from the stomach and intestines, such as turpentine, cowhage, male fern, &c.

859. Antibilious are medicines which are useful in bilious affections, such as calomel, &c.

860. Antirhoumatics are medicines used for the cure of rheumatism, such as colchicum, iodide of potash, &c.

861. Antiscorbutics are medicines against scurvy, such as citric acid, &c.

862. Antiseptics are substances used to correct putrefaction, such as bark, camphor, charooal, vinegar, and creosote.

863. Antispasmodics are medicines which possess the power of overcoming spasms of the muscles, or allaying severe pain from any cause unconnected with inflammation, such as valerian, ammonia, opium, and camphor.

864. Aperients are medicines which move the bowels gently, such as rhubarb, manna, and grey powder.

865. Aromatics are cordial, spicy, and agreeably-flavoured medicines, such as cardamoms, cinnamon, &c.

866. Astringents are medicines which contract the fibres of the body, diminish excessive discharges, and act indirectly as tonics, such as oak bark, galls, &c.

867. Attenuants are medicines which are supposed to thin the blood, such as ammoniated iron, &c.

868. Balsamics are me icines of a soothing kind, such as tolu, Peruvian balsam, &c.

869. Carminatives are medicines which allay pain in the stomach and bowels, and expel flatulence, such as aniseed water, &c.

'870. Catharties are strong purgative medicines, such as jalap, &c.

871. Cordials are exhibitrating and warming medicines, such as aromatic confection, &c.

872. Corroborants are medicines and food which increase the strength, such as iron, gentian. meat, and wine,

873. Demulcents correct acrimony, diminish irritation, and soften parts by covering their surfaces with a mild and viscid matter, such as linseed-tea, gum, mucilage, honey, and marsh-mallow.

874. Deobstruents are medicines which remove obstructions, such as iodide of potash, &c.

875. Detergents clean the surfaces over which they pass, such as soap, &c.

876. Diaphoretics produce perspiration, such as tartrate of antimony, James's powder, and camphor.

877. Digestives are remedies applied to ulcers or wounds, to promote the formation of matter, such as resin, ointments, warm poultices, &c.

878. Discutients possess the power of repelling or resolving tumours, such as galbanum, mercury, and iodine.

879. Diuretics act upon the kidneys and bladder, and increase the flow of urine, such as nitre, squills, cantharides, camphor, antimony, and juniper.

880. Drastics are violent purgatives, such as gamboge, &c.

881. Emetios produce vomiting, or the discharge of the contents of the stomach, such as mustard and hot water, tartar-emetic, ipecacuanha, sulphate of zinc, and sulphate of copper.

882. Emmenagogues are medicines which exercise a direct action on the uterus or womb, provoking the natural periodical secretion, such as castor, asafœtida, galbanum, iron, mercury, aloes, hellebore, savine, ergot of rye, juniper, and pennyroyal.

883. Emollients are remedies used externally to soften the parts they are applied to, such as spermaceti, palm oil, &c.

884. Epispastics are medicines which blister or cause effusion of serum under the cuticle, such as Spanish flies, Burgundy pitch, rosin, and galbanum.

885. Errhines are medicines which produce sneezing, such as tobacco, &c.

886. Escharotics are medicines which corrode or destroy the vitality of the part to which they are applied, such as lugar caustic, &c. 887. Expectorants are medicines which increase expectoration, or the discharge from the bronchial tubes, such as ipecacuanha, squills, opium, ammoniacum.

888. Febrifuges are remedies used in fevers, such as all the antimonials, bark, quinine, mineral acids, arsenic.

'889. Hydragogues are medicines which have the effect of removing the fluid of dropsy, by producing watery evacuations, such as gamboge, calomel, &c.

890. Hypnotics are medicines that relieve pain by procuring sleep, such as hops, henbane, morphia, poppy.

891. Laxatives are medicines which cause the bowels to act rather more than natural, such as manna, &c.

892. Narcotics are medicines which cause sleep or stupor, and allay pain, such as opium, &c.

893. Nutrients are remedies that nourish the body, such as sugar, sago, &c.

894. Paregorics are medicines which actually assuage pain, such as compound tincture of camphor, henbane, hops, opium.

895. Prophylactics are remedies employed to prevent the attack of any particular disease, such as quinine, &e.

896. Purgatives are medicines that promote the evacuation of the bowels, such as senna, aloes, jalap, salts.

897. Refrigerants are medicines which suppress an unusual heat of the body, such as wood-sorrel, tamarind, &c.

898. Rubefacients are medicaments which cause redness of the skin, such as mustard, &c.

899. Sedatives are medicines which depress the nervous energy, and destroy rensation, so as to compose, such as foxglave. (See Paregorics.)

900. Sialogogues are medicines which promote the flow of saliva or spittle, such as salt, calomel, &c.

901. Soporifics are medicines which induce sleep, such as hops, &c.

902. Stimulants are remedies which increase the action of the heart and arteries, or the energy of the part to

which they are applied, such as food, wine, spirits, ether, sassafras, which is an internal stimulant, and savine, which is an external one.

903. Stomachics restore the tone of the stomach, such as gentian, &c.

904. Styptics are medicines which constrict the surface of a part, and prevent the effusion of blood, such as kino, Friar's balsam, extract of lead, and ice.

905. Sudorifics promote profuse perspiration or sweating, such as ipecacuanha, antimony, James's powder, ammonia.

906. Tonics give general strength to the constitution, restore the natural energies, and improve the tone of the system, such as all the vegetable bitters, most of the minerals, also some kinds of food, wine, and beer.

907. Vesicants are medicines which blister, such as strong liquid ammonia, &c.

908. Special Rules for the Prevention of Cholera.

i. It is impossible to urge too strongly the necessity, in all cases of cholera, of instant recourse to medical aid, and also in every form and variety of indisposition; for all disorders are found to merge in the dominant disease.

ii. Let immediate Relief be sought under disorder of the bowels especially, however slight. The invasion of cholera may thus be readily prevented.

iii. Let every Impurity, animal and vegetable, be quickly removed to a distance from the habitation, such as slaughterhouses, pig-sties, cesspools, necessaries, and all other domestic nuisances.

iv. Let all Uncovered Drains be carefully and frequently cleansed.

v. Let the Grounds in and around the habitation be drained, so as effectually to carry off moisture of every kind.

vi. Let all Partitions be removed from within and without habitations, which unnecessarily impede ventilation.

vii. Let every Room be daily thrown open for the admission of fresh air; this should be done about noon, when the atmosphere is most likely to be dry.

viii. Let Dry Scrubbing be used in domestic cleansing in place of water cleansing.

ix. Let excessive Fatigue, and exposure to damp and cold, especially during the night, be avoided.

x. Let the Use of Cold Drinks and acid liquors, especially under fatigue, be avoided, or when the body is heated.

xi. Let the Use of Cold Acid Fruits and vegetables be avoided.

xii. Let Excess in the use of ardent and fermented liquors and tobacco be avoided.

xiii. Let a Poor Diet, and the use of impure water in cooking, or for drinking, be avoided.

xiv. Let the Wearing of wet and insufficient clothes be avoided.

xv. Let a Flannal or woollen belt be worn round the belly.

xvi. Lot Personal Cleanliness be carefully observed.

xvii. Let every cause tending to depress the moral and physical energies be carefully avoided. Let exposure to extremes of heat and cold be avoided.

xviii. Let Crowding of persons within houses and apartments be avoided.

xix. Let Sleeping in low or damp rooms be avoided.

xx. Let Fires be kept up during the night in sleeping or adjoining apartments, the night being the period of most danger from attack, especially under exposure to cold or damp.

xxi. Let all Bedding and clothing be daily exposed during winter and spring to the fire, and in summer to the heat of the sun.

xxii. Let the Dead be buried in places remote from the habitations of the living. By the timely adoption of simple means such as these, cholera, or other epidemic, will be made to lose its venom.

909. Rules for the Preservation of Health.

910. Pure Atmospheric Air is composed of nitrogen, oxygen, and a very small proportion of carbonic acid gas. Air once breathed has lost the chief part of its oxygen, and acquired a propartionate increase of carbonic acid gas. *Therefore*, health requires that we breathe the same air once only.

911. The Solid Part of our Bodies is continually wasting, and requires to be repaired by fresh substances. *Therefore*, food which is to repair the loss, should be taken with due regard to the exercise and waste of the body.

912. The Fluid Part of our Bodies also wastes constantly; there is but one fluid in animals, which is water. *Therefore*, water only is necessary, and no artifice can produce a better drink.

913. The Fluid of our Bodies is to the solid in proportion as nine to one. *Therefore*, a like proportion should preval in the total amount of food taken.

914. Light exercises an important influence upon the growth and vigour of animals and plants. *Therefore*, our dwellings should freely admit the solar rays.

915. Decomposing Animal and Vegetable Substance yield various noxious gases which enter the lungs and corrupt the blood. *Therefore*, all impurities should be kept away from our abodes, and every precaution be observed to secure a pure atmosphere.

916. Warmth is essential to all the bodily functions. *Therefore*, an equal bodily temperature should be maintained by exercise, by clothing, or by fire.

917. Exercise warms, invigorates and purifies the body; clothing preserves the warmth the body generates; fire imparts warmth externally. *Therefore*, to obtain and preserve warmth, exercise and clothing are preferable to fire.

918. Fire consumes the Oxygen of the air, and produces noxious gases. *Therefore*, the air is less pure in the

presence of candles, gas, or coal fire, than otherwise, and the deterioration should be repaired by increased ventilation.

919. The Skin is a highly-organized Membrane, full of minute pores, cells, bloodvessels, and nerves; it imbibes moisture or throws it off, according to the state of the atmosphere and the temperature of the body. It also "breathes," as do the lungs (though less actively). All the internal organs sympathize with the skin. Therefore, it should be repeatedly cleansed.

920. Late Hours and Anxious Pursuits exhaust the nervous system, and produce disease and premature death. *Therefore*, the hours of labour and study should be short.

921. Mental and Bodily Exercise are equally essential to the general health and happiness. *Therefore*, labour and study should succeed each other.

922. Man will live most Healthily upon simple solids and fluids, of which a sufficient but temperate quantity should be taken. *Therefore*, over indulgence in strong drinks, tobacco, snuff, opium, and all mere indulgences, should be avoided.

923. Sudden Alternations of Heat and Gold are dangerous (especially to the young and the aged). Therefore, clothing, in quantity and quality, should be adapted to the alternations of night and day, and of the seasons; and drinking cold water when the body is hot, and hot tea and soups when cold, are productive of many evils.

cold, are productive of many evils. 924. Moderation in Eating and drinking, short hours of labour and study, regularity in exercise, recreation, and rest, cleanliness, equanimity of temper and equality of temperature, —these are the great essentials to that which surpasses all wealth, health of mind and body.

925. Homeopathy.

926. Principle of Homcopathy. As homcopathy is now practised so widely and, indeed, preferred to the older system in many families, the Domestic Pharmacopœia could scarcely lay claim to be considered complete without a brief mention of the principal remedies used and recommended by homeopathic practitioners, and the disorders for which these remedies are specially applicable. The principle of homeopathy is set forth in the Latin words "similia similibus curantur," the meaning of which is "likes are cured by likes." The meaning of this is simply that the homeopathist in order to cure a disease, administers a medicine which would produce in a perfectly healthy subject, symptoms like, but not identical with or the same as, the symptoms to counteract which the medicine is given. The homeopathic practitioner, therefore, first makes himself thoroughly acquainted with the symptoms that are exhibited by the sufferer; having ascertained these, in order to nentralize them and restore the state of the patient's health to a state of equilibrium, so to speak, he administers preparations that would produce symptoms of a like character in persons in good health. It is not said, be it remembered, that the drug can produce in a healthy person the disease from which the patient is suffering: it is only advanced by homeopathists that the drug given has the power of producing in a person in health, symptoms similar to those of the disease under which the patient is languishing, and that the correct mode of treatment is to counteract the disease symptoms by the artificial production of similar symptoms by medicinal means, or in other words, to suit the medicine to the disorder, by a previously ac-quired knowledge of the effects of the drug, by experiment on a healthy person.

927. Allopathy is the name given to the older treatment of disorders, and the name is obtained from the fact, that the drugs given do not produce symptoms corresponding to those of the disease for whose relief they are administered as in homeopathy. The introduction of the term is contemporary with homeopathy itself. It was merely given to define briefly the distinction that exists between the rival modes of treatment, and it has been accepted and adopted by all medical men who have no faith in homeopathy, and the treatment that its followers prescribe.

928. Allopathic Treatment is said to be experimental, while Homeopathic treatment is based on certainty, resulting from experience. The allopathist tries various drugs, and if one medicine or one combination of drugs fails, tries another; but the homeopathist administers only such medicaments as may be indicated by the symptoms of the patient. If two drugs are given, as is frequently, and perhaps generally, the case, it is because the symptoms exhibited are of such a character that they cannot be produced in a healthy person by the action of one and the same drug, and, consequently cannot be counteracted or neutralized by the action of a single drug.

929. Homeopathic Medicines are given in the form of globules or tinetures, the latter being generally preferred by homeopathic practitioners. When contrasted with the doses of drugs given by allopathists, the small doses administered by homeopathists must at first sight appear wholly inadequate to the purpose for which they are given ; but homeopathists, whose dilution and trituration diffuse the drug given throughout the vchicle in which it is administered, argue that by this extension of its surface the active power of the drug is greatly increased; and that there is reason in this argument is shown by the fact that large doses of certain drugs administered for certain purposes will pass through the system without in any way affecting those organs, which will be acted on most powerfully by the very same drugs when administered in much smaller doses. Thus a small dose of sweet spirit of nitre will act on the skin and promote perspiration, but a large dose will act as a diuretic only, and exert no influence on the skin.

930. Treatment of Ailments

by Homceopathy.—Great stress is laid by homeopathists on attention to diet, but not so much so in the present day as when the system was first introduced. The reader will find a list of articles of food that may and may not be taken in par. 961. For complete direction on this point, and on diseases and their treatment and remedies, he must be referred to works on this subject by Dr. Richard Epps and All that can be done here is to others. give briefly a few of the more common ailments "that flesh is heir to," with the symptoms by which they are indicated, and the medicines by which they may be alleviated and eventually cured.

931. Asthma, an ailment which should be referred in all cases to the medical practitioner. *Symptoms*. Difficulty of breathing, with cough, either spasmodic and without expectoration, or accompanied with much expectoration. *Medicines*. Aconitum napellus, especially with congestion or slight spitting of blood; Antimonium tartaricam for wheezing and rattling in the chest; Arsenicum for chronic asthma; jpecacuanha; Nux vomica.

932. Bilious Attacks, if attended with diarnhora and copious evacuations of a bright yellow colour. *Medicines*. Bryonia, if arising from sedentary occupations, or from eating and drinking too freely; or Nux vomica and Mercurius in alternation, the former correcting constipation and the latter nausca, fulness at the pit of the stomach, and a foul tongue.

933. Bronchitis. Symptoms. Catarth accompanied with fever, expectoration dark, thick, and sometimes streaked with blood; urine dark, thick, and seanty. Medicines. Aconitum napellus, especially in earlier stages; Bryonia for pain in coughing and difficulty of breathing; Antimonium tartaricum, loese cough with much expectoration and a feeling of, and tendency to, suffocation; Ipecaeuanha, accumulation of phlegm in bronchial tubes and for children.

934. Bruises and Wounds. For

146

all bruises, black eyes, etc., apply Arnica lotion; for slight wounds, after washing well with cold water, apply Arnica plaster; to stop bleeding when ordinary means fail, and for larger wounds, apply concentrated tincture of Calendula.

935. Cold in the Head or Catarrh. Symptoms. Feverish feeling generally, and especially about the head, eyes, and nose, running from, and obstruction of, nose; soreness and irritation of the throat and bronchial tubes. *Medicines*. Aconitum napellus for feverish symptoms; Belladonna for sore throat and headache with inclination to cough; Mercurius for running from nose and sneezing; Nux vomica for stoppage of nostrils; Chamomilla for children and women, for whom Pulsatilla is also useful in such cases.

936. Chilblains. Symptoms. Irritation and itching of the skin, which assumes a bluish red colour. Medieines. Arnica montana, taken internally or used as outward application, unless the chilblain be broken, when arsenicum should be used. If the swelling and irritation do not yield to these remedies use Belladona and Rhus toxicodendron.

937. Cholera. i. Bilious or English cholera. Symptoms. Nausea. proceeding to vomiting, griping of the bowels, watery and offensive evacuations, in which much bile is present, accompanied with weakness and depression. Medicines. Bryonia, with ipecacuanha at commencement of attack. ii. Malignant or Asiatic cholera. Symptoms as in English cholera, but in a more aggravated form, followed by what is called the "cold stage," marked by great severity of griping pain in the stomach, accompanied with frequent and copious watery evacuations, and presently with cramps in all parts of the body; after which the extremities become chilled, the pulse scarcely discernible, the result of which is stupor and ultimately death. Medicines. Camphor, in the form of tincture, in frequent doses, until the

sufferer begins to feel warmth returning to the body, and perspiration ensues. In the later stages, Cuprum and Veratrum.

938. Tincture of Camphor is one of the most useful of the homeopathic remedies in all cases of colic, diarrheea, etc. In ordinary cases fifteen drops on sugar may be taken every quarter of an hour until the pain is allayed. In more aggravated cases, and in cases of cholera, a few drops may be taken at intervals of from two to five minutes. A dose of fifteen drops of camphor on sugar tends to counteract a chill if taken soon after premonitory symptoms show themselves, and act as a prophylactic against cold.

Colio or Stomach-Ache .---939. This disorder is indicated by griping pains in the bowels, which sometimes extends upwards into and over the region of the chest. Sometimes the pain is attended with vomiting and cold perspiration. A warm bath is useful, and hot flannels, or a jar or bottle filled with hot water should be applied to the abdomen. Medicines. Aconitum napellus, especially when the abdomen is tender to the touch, and the patient is feverish; Belladonna for severe griping and spasmodic pains; Bryonia for bilions colic and diarrhœa; Chamomilla for children.

940. Constipation .-- Women are more subject than men to this confined state of the bowels, which will, in many cases yield to exercise, plain nutritious diet, with vegetables and cooked fruit, and but little bread, and an enema of milk and water, or thin gruel if it is some time since there has been any action of the bowels. Medicines. Bryonia, especially for rheumatic patients, and disturbed state of the stomach; Nux vomica, for persons of sedentary habits, especially males; Pulsatilla, for women; Sulphur, for constipation that is habitual or of long continuance.

941. Convulsions.—For convulsions arising from whatever cause, a warm bath is desirable, and a milk and water enema, if the child's bowels are confined. Medicines. Belladonna and Chamomilla, if the convulsions are caused by teething, with Aconitum napellus if the little patient be feverish; Aconitum napellus, Cina, and Belladonna, for eonvulsions caused by worms; Aconite and Coffœa, when they arise from fright; Ipecacuanha and Nux vomica, when they have been caused by repletion, or food that is difficult of digestion.

942. Cough.—For this disorder, a light farinaceous diet is desirable, with plenty of out-door exercise and constant use of the sponging-bath. Medicines. Aconitum napellus, for a hard, dry, hacking cough; Antimonium, for cough with wheezing and difficulty of expectoration; Belladonna, for spasmodiceough, with tickling in the throat, or sore throat; Bryonia, for hard, dry cough, with expectorations streaked with blood; ipecacuanha, for children.

943. Croup.—As this disorder frequently and quickly terminates fatally, recourse should be had to a duly qualified practitioner as soon as possible. The disease lies chiefly in the larynx and bronchial tubes, and is easily recognisable by the sharp, barking sound of the cough. A warm bath and mustard poultice will often tend to give relief. *Medicines*. Aconitum napellus, in the earlier stages of the disorder, and spongia and Hepar sulphuris, in the more advanced stages, the latter medicine being desirable when the cough is not so violent and the breathing easier.

944. Diarrhœa.—The *medicines* to be used in this disorder are those which are mentioned under colic and bilious attacks.

945. Dysentery is somewhat similar to diarnhea, but the symptoms are more aggravated in character, and the evacuations are chiefly mucus streaked with blood. As a local remedy hot flannels or a stone jar filled with hot water and wrapped in flannel, should be applied to the abdomen. *Medicines.* Colocynthis and Mercurius in alternation.

946. Dyspepsia or Indigestion arises from weakness of the digestive organs. Symptoms. Chief among these are habitual costiveness, heartburn and nausez, disinclination to eat, listlessness and weakness, accompanied with fatigue after walking, &c., restlessness and disturbed sleep at night, bad taste in the mouth, with white tongue, especially in the morning, accompanied at times with fulnessin the region of the stomach. and flatulence which causes disturbance of the heart. The causes of indigestion are too numerous to be mentioned here. but they may be inferred when it is said that scrupulous attention must be paid to dict (see par. 961); that meals should be taken at regular and not too long intervals; that warm drinks, stimulants, and tobacco should be avoided; that early and regular hours should be kept, with a cold or chilled sponge bath every morning; and that measures should be taken to obtain a fair amount of exercise, and to provide suitable occupation for both body and mind during the day. Medicines. Arnica montana for persons who are nervous and irritable, and suffer much from headache; Bryonia for persons who are bilious and subject to rheumatism, and those who are listless, disinclined to eat, and have an unpleasant bitter taste in the mouth; Hepar sulphuris for chronic indigestion and costiveness, attended with tendency to vomit in the morning ; Mercurius in cases of flatulence, combined with costiveness: Nux vomica for indigestion that makes itself felt from 2 a.m. to 4 a.m., or thereabouts, with loss of appetite and nausea in the morning, and for persons with a tendency to piles, and those who are engaged in sedentary occupations; Pulsatilla for women generally, and Chamomilla for children.

947. Fevers.—For all fevers of a serious character, such as scarlet fever, typhoid fever, gastric fever, intermittent fever, or ague, &c., it is better to send at once for a medical man. In cases of ordinary fever, in-

dicated by alternate flushes and shivering, a hot dry skin, rapid pulse, and dry foul tongue, the patient should have a warm bath, take but little nourishment, and drink cold water. *Medicine*. Aconitum napellus.

948. Flatulency.—This disorder, which arises from, and is a symptom of, indigestion, frequently affects respiration, and causes disturbance and quickened action of the heart. The patient should pay attention to diet, as for dyspepsia. *Medicines*. China and Nux vomica; Pulsatilla for women, and Chamomilla for children. See DYS-PEPSIA (946).

949. Headache.—This disorder proceeds from so many various causes, which require different treatment, that it is wiser to apply at once to a regular homeopathic practitioner, and especially in headache of frequent occurrence. *Medicines*. Nux vomica when headache is caused by indigestion; Pulsatilla being useful for women; Belladonna and Ignatia, for sick headache; Aconitum napellus and Arsenicum for nervous headache.

950. Heartburn.—For this unpleasant sensation of heat, arising from the stomach, accompanied by a bitter taste, and sometimes by nausea, Nux vomica is a good medicine. Pulsatilla may be taken by women.

951. Indigestion.—Sec Dyspersia (946).

952. Measles. - This complaint, which seldom attacks adults, is indicated in its early stage by the usual accompaniments and signs of a severe cold in the head-namely, sneezing, running from the nose and eyelids, which are swollen. The sufferer also coughs, does not care to eat, and feels sick and restless. About four days after the first appearance of these premonitory symptoms, a red rash comes out over the face, neck, and body, which dies away, and finally disappears in about five days. The patient should be kept warm, and remain in one room during the continuance of the disorder, and especially while the rash is out,

lest, through exposure to cold in any way, the rash may be checked and driven inwards. *Medicines*. Aconitum napellus, and Pulsatilla, which are sufficient for all ordinary cases. If there be much fever, Belladonna; and if the rash be driven in by achill, Bryonia.

953. Mumps. — This disorder is sometimes consequent on measles. It is indicated by the swelling of the glands under the ears and lower jaw. It is far more painful than dangerous. Fomenting with warm water is useful. *Medicines*. Mercurius generally; Belladonna may be used when mumps follow an attack of measles.

954. Nettlerash. — This rash, so called because in appearance it resembles the swelling and redness caused by the sting of a nettle, is generally produced by a disordered state of the stomach. *Medicines.* Aconitum napellus, Nux vomica, or Pulsatilla, in ordinary cases; Arsenicum is useful if there be much fever; Belladonna if the rash is accompanied with headache.

955. Piles.—The ordinary homeopathic remedies for this painful complaint are Nux vomica and Sulphur.

956. Sprains.—Apply to the part affected a lotion formed of one part of tincture of Arnica to two of water. For persons who cannot use Arnica, in consequence of the irritation produced by it, a lotion of tincture of Calendula may be used in the proportion of one part of the tincture to four of water.

957. Teething.-Infants and very young children frequently experience much pain in the mouth during dentition, and especially when the tooth is making its way through the gum. The child is often feverish, the mouth and gums hot and tender, and the There is also much face flushed. running from the mouth, and the bowels are disturbed, being in some cases confined, and in others relaxed, approaching to diarrheea. Medicines. These are Aconitum napellus, in ordinary cases; Nux vomica, when the bowels are confined : Chamomilla, when the bowels are relaxed ; Mercurius, if

the relaxed state of the bowels has deepened into diarrhœa; Belladonna, if there be symptoms of disturbance of the brain.

958. Whooping-Cough .- This discase is sometimes of long duration, for if it shows itself in the autumn or winter months, the little patient will frequently retain the cough until May or even June, when it disappears with the return of warmer weather. Change of air when practicable is desirable. especially when the cough has been of long continuance. In this cough there are three stages. In the first the symptoms are those of an ordinary cold in the head and cough. In the second the cough becomes hard, dry and rapid, and the inhalation of the air, after or during the paroxysm of coughing produces the peculiar sound from which the disease is named. In the final stage the cough occurs at longer intervals, and the paroxysms are less violent and ultimately disappear. In this stage the disease is subject to fluctuation, the cough again increasing in frequency of occurrence and intensity if the patient has been unduly exposed to cold or damp, or if the weather is very changeable. Children suffering from whooping-cough should have a light nourishing diet and only go out when the weather is mild and warm. Medicines. Aconitum napellus in the very commencement of the disorder, followed by Ipecacuanha and Nux vomica when the second stage is just approaching and during its continuance. These medicines may be continued if necessary during the third stage.

959. Worms. - The presence of worms is indicated by irritation of the membrane of the nose, causing the child to thrust its finger into the nostrils; by irritation of the lower part of the body; by thinness, excessive appetite and restlessness in sleep. Children suffering from worms should eat meat freely and not take so much bread, vegetables, and farinaceous food as children generally do. They should have as much excreise as possible in the open air, and be sponged with cold

water every morning. The worms that mostly trouble children are the thread worms, which are present chiefly in the lower portion of the intestines, and the round worm. Medicines, &c. Administer an injection of weak saltand-water, and give Aconitum napellus, to be followed by Ignatia and Sulphur in the order in which they are here given. These are the usual remedies for thread worms. For round worms. whose presence in the stomach is indicated by great thinness, sickness and discomfort, and pain in the stomach, Aconitum napellus, Cina, Ignatia and Sulphur are given.

960. Extent of Doses in Homceopathy.-Homeopathic medicines are given in the form of globules, pilules, or tincture, the last-named being generally preferred. The average doses for adults are from half a drop to one drop of the tincture given in a tablespoonful of water, from two to four pilules, or from three to six globules. In using the tincture it is usual to measure out a few tablespoonfuls of water and to add to it a certain number of drops regulated by the quantity of water that is used. For children medicine is mixed at the same strength, but a less quantity is given. The proper quantity for a dose is always given in books and manuals for the homeopathic treatment of disease. Small cases of the principal medicines used in homeopathy can be procured from most chemists, and with each case a little book showing the symptoms and treatment of all ordinary complaints is usually given.

961. Diet in Homeopathy. The articles of food that are chiefly recommended when attention to diet is necessary are stale bread, beef, mutton, poultry, fresh game, fish, chiefly cod and flat fish, avoiding mackerel, &c., eggs and ovsters. Rice, sago, tapioca, and arrowroot are permitted, as are also potatoes, carrots, turnips, broccoli, . cauliflower, asparagus, French beans, and broad beans. Water, milk, cocoa, and chocolate may be drunk. It is desirable to avoid all things that are not

specified in the foregoing list. Ripe fruit may be eaten, but unripe fruit, unless cooked, should be scrupulously avoided.

962. Signs of the Weather.

963. Dew. — If the dew lies plentifully on the grass after a fair day, it is a sign of another fair day. If not, and there is no wind, rain must follow. A red evening portends fine weather; but if the redness spread too far upwards from the horizon in the evening, and especially in the morning, it foretells wind or rain, or both.

964. Colour of Sky.—When the sky, in rainy weather, is tinged with sea green, the rain will increase; if with deep blue, it will be showery.

965. Clouds .- Previous to much rain falling, the clouds grow bigger, and increase very fast, especially before When the clouds are formed thunder. like fleeces, but dense in the middle and bright towards the edges, with the sky bright, they are signs of a frost, with hail, snow, or rain. If clouds form high in air, in thin white trains like locks of wool, they portend wind, and prebably rain. When a general cloudiness covers the sky, and small black fragments of clouds fly underneath, they are a sure sign of rain, and probably will be lasting. Two currents of clouds always portend rain, and, in summer, thunder.

966. Heavenly Bodies - A haziness in the air, which dims the sun's light, and makes the orb appear whitish, or ill-defined-or at night, if the moon and stars grow dim, and a ring encircles the former, rain will follow. If the sun's rays appear like Moses' horns-if white at setting, or shorn of his rays, or if he goes down into a bank of clouds in the horizon, bad weather is to be expected. If the moon looks pale and dim, we expect rain; if red, wind; and if of her natural colour, with a clear sky, fair weather. If the moon is rainy throughout, it will clear at the change, and, perhaps, the rain return a few days after. If fair throughout, and rain at the change, the fair weather will

probably return on the fourth or fifth day.

967. Weather Precautions.— If the weather appears doubtful, always take the precaution of having an umbrella when you go out, as you thereby avoid the chance of getting wet—or encroaching under a friend's umbrella or being under the necessity of borrowing one, which involves the trouble of returning it, and possibly puts the lender to inconvenience.

968. Leech Barometer.-Take an eight-ounce phial, and put in it three gills of water, and place in it a healthy leech, changing the water in summer once a week, and in winter once in a fortnight, and it will most accurately prognosticate the weather. If the weather is to be fine, the leech lies motionless at the bottom of the glass, and coiled together in a spiral form ; if rain may be expected, it will creep up to the top of its lodgings, and remain there till the weather is settled; if we are to have wind, it will move through its habitation with amazing swiftness. and seldom goes to rest till it begins to blow hard; if a remarkable storm of thunder and rain is to succeed, it will lodge for some days before almost continually out of the water, and discover great uneasiness in violent throes and convulsive-like motions; in frost as in clear summer-like weather it lies constantly at the bottom; and in snow as in rainy weather it pitches its dwelling in the very mouth of the phial. The top should be covered over with a piece of muslin.

969. The Chemical Barometer. —Take a long narrow bottle, such as an old-fashioned Eau-de-Cologne bottle, and put into it two and a half drachms of camphor, and eleven drachms of sissolved, which it will readily do by slight agitation, add the following mixture :—Take water, nine drachms; nitrate of potash (saltpetre), thirty-eight grains; and muriate of ammonia (sal ammoniac), thirty-eight grains. Dissolve these salts in the

water prior to mixing with the eamphorated spirit; then shake the whole well together. Cork the bottle well, and wax the top, but afterwards make a very small aperture in the cork with a red-hot needle. The bottle may then be hung up, or placed in any stationary position. By observing the different appearances which the materials assume, as the weather changes, it becomes an excellent prognosticator of a coming storm or of fine weather.

970. Signification of Names.

971. Christian Names of Men. Aaron, Hebrew, a mountain, or lofty. Abel, Hebrew, vanity. Abraham, Hebrew, the father of many. Absalom, Hebrew, the father of peace. Adam, Hebrew, red earth. Adolphus, Saxon, happiness and help. Adrian, Latin, one who helps. Alan, Celtic, harmony; or Slavonic, a hound. Albert, Saxon, all bright. Alexander, Greek, a helper of men. Alfred, Saxon, all peace. Alonzo, form of Alphonso, q.v. Alphonso, German, ready or willing. Ambrose, Greek, immortal. Amos, Hebrew, a burden. Andrew, Greek, courageous. Anthony, Latin, flourishing. Archibald, German, a bold observer. Arnold, German, a maintainer of honour. Arthur, British, a strong man. Augustus, Latin, venerable, grand. Augustin, Baldwin, German, a bold winner. Bardulph, German, a famous helper. Barnaby, Hebrew, a prophet's son. Bartholomew, Hebrew, the son of him who made the waters to rise. Beaumont, French, a pretty mount. Bede, Saxon, prayer. Benjamin, Hebrew, the son of a right hand. Bennet, Latin, blessed. Bernard, German, bear's heart. Bertram, German, fair, illustrious. Bertrand, German, bright raven. Boniface, Latin, a well-doer. Brian, French, having a thundering voice. Cadwallader, British, valiant in war. Cæsar, Latin, adorned with hair.

Caleb, Hebrew, a dog. Cecil, Latin, dim-sighted. Charles, German, noble-spirited. Christopher, Greek, bearing Christ. Clement, Latin, mild-tempered. Conrad, German, able counsel. Constantine, Latin, resolute. Cornelius, Latin, meaning uncertain. Crispin, Latin, having curled locks. Cuthbert, Saxon, known famously. Dan, Hebrew, judgment. Daniel, Hebrew, God is judge, David, Hebrew, well-beloved. Denis, Greek, belonging to the god of wine. Douglas, Gaelic, dark grey. Duncan, Saxon, brown chief. Dunstan, Saxon, most high. Edgar, Saxon, happy honour. Edmund, Saxon, happy peace. Edward, Saxon, happy keeper. Edwin, Saxon, happy conqueror. Egbert, Saxon, ever bright. Elijah, Hebrew, God the Lord. Elisha, Hebrew, the salvation of God. Emmanuel, Hebrew, God with us. Enoch, Hebrew, dedicated. Ephraim, Hebrew, fruitful. Erasmus, Greek, lovely, worthy to be loved. Ernest, Greek, earnest, serious. Esau, Hebrew, hairy. Eugene, Greek, nobly descended. Eustace, Greek, standing firm. Evan, or Ivan, British, the same as John. Everard, German, well reported. Ezekiel, Hebrew, the strength of God. Felix, Latin, happy. Ferdinand, German, pure peace. Fergus, Saxon, manly strength. Francis, German, free. Frederic, German, rich peace. Gabriel, Hebrew, the strength of God. Geoffrey, German, joyful. George, Greek, a husbandman. Gerard, Saxon, all towardliness. Gideon, Hebrew, a breaker. Gilbert, Saxon, bright as gold. Giles, Greek, a little goat. Godard, German, a godly disposition. Godfrey, German, God's peace. Godwin, German, victorious in God. Griffith, British, having great faith. Guy, French, a leader. Hannibal, Punic, a gracious lord. Harold, Saxon, a champion. Hector, Greek, a stout defender.

AND, ABOVE ALL, READ THYSELF.

Henry, German, a rich lord. Herbert, German, a bright lord. Hercules, Greek, the glory of Hera, or Juno. Mezekiah, Hebrew, cleaving to the Lord. Horace, Latin, meaning uncertain. Horatio, Italian, worthy to be beheld. Howel, British, sound or whole. Hubert, German, a bright colour. Hugh, Dutch, high, lofty. Humphrey, German, domestic peace. Ignatius, Latin, hery. Ingram, German, of angelic purity. Isaac, Hebrew, laughter. Jabez, Hebrew, one who causes pain. Jacob, Hebrew, a supplanter. James or Jacques, beguiling. Joab, Hebrew, fatherhood. Job, Hebrew, sorrowing. Joel, Hebrew, acquiescing. John, Hebrew, the grace of the Lord. Jonah, Hebrew, a dove. Jonathan, Hebrew, the gift of the Lord. Joscelin, German, just. Joseph, Hebrew, addition. Joshua, Hebrew, a Saviour. Josiah or Josais, Hebrew, the fire of the Lord. Jullus, Latin, soft-haired. Lambert, Saxon, a fair lamb. Lancelot, Spanish, a little lance. Laurence, Latin, crowned with laurels. Lazarus, Hebrew, destitute of help. Leonard, German, like a lion. Leopold, German, defending the people. Lewis or Louis, French, the defender of the people. Lionel, Latin, a little lion. Llewellin, British, like a lion. Llewellyn, Celtic, lightning. Lucius, Latin, shining. Luke, Greek, a wood or grove. Manfred, German, great peace. Mark, Latin, a hammer. Martin, Latin, martial. Matthew, Hebrew, a gift or present. Maurice, Latin, sprung of a Moor. Meredith, British, the roaring of the sea. Michael, Hebrew, who is like God? Morgan, British, a mariner. Moses, Hebrew, drawn out. Nathaniel, Hebrew, the gift of God. Neal, French, somewhat black. Nicholas, Greek, victorious over the people. Noel, French, belonging to one's nativity. Norman, French, one born in Normandy.

Obadiah, Hebrew, the servant of the Lord. Oliver, Latin, an olive. Orlando, Italian, counsel for the land. Orson, Latin, a bear. Osmund, Saxon, house peace. Oswald, Saron, ruler of a house. Onen, British, well-descended. P.trick, Latin, a nobleman. Paul, Latin, small, little. Paulinus, Latin, little Paul. Percival, French, a place in France. Percy, English, adaptation of " pierce eye. Peregrine, Latin, outlandish. Peter, Greek, a rock or stone. Philip, Greek, a lover of horses. Phineas, Hebrew, of bold countenance. Ralph, contracted from Randolph, or Randal, or Ranulph, Saxon, pure help. Raymond, German, quiet peace. Reuben, Hebrew, the son of vision. Reynold, German, a lover of purity. Richard, Saxon, powerful. Robert, German, famous in counsel. Roderick, German, rich in fame. Roger, German, strong counsel. Roland or Rowland, German, counsel for the land. Rollo, form of Roland, q.v. Rufus, Latin, reddish. Samson, Hebrew, a little son. Samuel, Hebrew, heard by God. Saul, Hebrew, desired. Sebastian, Greek, to be reverenced. Seth, Hebrew, appointed. Silas, Latin, sylvan or living in the woods. Simeon, Hebrew, hearing. Simon, Hebrew, obedient. Solomon, Hebrew, peaceable. Stephen, Greek, a crown or garland. Swithin, Sazon, very high. Theobald, Saxon, bold over the people. Theodore, Greek, the gift of God. Theodosius, Greek, given of God. Theophilus, Greek, a lover of God. Thomas, Hebrewc, a twin. Timethy, Greek, a fearer of God. Titus, Greek, meaning uncertain. Toby, or Tobias, Hebrew, the goodness of the Lord. Valentine, Latin, powerful. Victor, Latin, conqueror. Vincent, Latin, conquering. Vivian, Latin, living. Walter, German, a conqueror.

PROCURE NOT FRIENDS IN HASTE,

Walwin, German, a conqueror. Wilfred, Saxon, bold and peaceful. William, German, defending many. Zaccheus, Syriac, innocent. Zachary, Hebrew, remembering the Lord. God. Zebedee, Syriac, having an Inheritance. Zechariah, Hebrew, remembered of the Lord. Zedekiah, Hebrew, the justice of the Lord. 972. Christian Names of Women. Ada, German, same as Edith, q.v. Adela, German, same as Adeline, q.v. Adelaide, German, same as Adeline, q.t. Adeline, German, a princess. Agatha, Greek, good. Agnes, German, chaste. Alethea, Greek, the truth. Althea, Greek, hunting. Alice, Alicla, German, noble. Alma, Latin, benlgnant. Amabel, Latin, loveable. Amy, Amelia, French, a beloved. Angelina, Greek, lovely, angelic. Anna, or Anne, Hebrew, gracious. Arabella, Latin, a fair altar. Aureola, Latin, like gold. Aurora, Latin, morning brightness. Barbara, Latin, foreign or strange. Beatrice, Latin, making happy. Bella, Italian, beautiful. Benedicta, Latin, blessed. Bernice, Greek, bringing victory. Bertha, Greek, bright or famous. Bessle, short form of Elizabeth, q.v. Blanche, French, falr. Bona, Latin, good; Bridget, Irish, shining bright. Camilla, Latin, attendant at a sacrifice. Carlotta, Italian, same as Charlotte, q.v. Caroline, feminine of Carolus, the Latin of Charles, noble-spirited. Cassandra, Greek, a reformer of men. Catherine, Greek, pure or clean. Cecilia, Latin, from Cecll. Charity, Greek, love, bounty. Charlotte, French, all noble. Chloe, Greek, a green herb, Christiana, Greek, belonging to Christ. Cicely, a corruption of Cecilla, q.v. Clara, Latin, clear or bright. Clarissa, Latin, clear or bright, Constance, Latin, constant, Dagmar, German, joy of the Danes. Digitized by Microsoft®

Deborah, Ilebrew, a bee. Diana, Geek, Jupiter's daughter. Dorcas, Greek, a wild roe. Dorothea or Dorothy, Greek, the glft of Edith, Saxon, happiness. Eleanor, Saxon, all fruitful. Eliza, Elizabeth, Hebrew, the oath of God. Ellen, another form of Helen, q.v. Emily, corrupted from Amelia. Emma, German, a nurse. Esther, Hesther, Hebrew, secret. Eudoia, Greek, prospering in the way. Eudora, Greek, good gift. Eudosia, Greek, good gift or well-glven. Eugenia, French, well-born. Eunice, Greek, fair victory. Eva or Eve, Hebrew, causing life. Fanny, diminutive of Frances, q.v. Fenella, Greek, bright to look on. Flora, Latin, flowers. Florence, Latin, blooming, flourishing. Frances, German, free. Gertrude, German, all truth. Grace, Latin, fayour, Hagar, Hebrew, a stranger. Hadassah, Hebrew, form of Esther, q.v. Hannah, Hebrew, gracious. Harriet, German, head of the house. Helen or Helena, Greek, alluring. Henrietta, fem. and dim. of Henry, q.v. Hephzibah, Hebrew, my delight is in her. Hilda, German, warrior maiden. Honora, Latin, honourable. Huldah, Hebrew, a weazel. Isabella, Spanish, fair Eliza. Jane or Jeanne, feminine of John. 9.2. Janet, Jeannette, little Jane. Jemima, Hebrew, a dove. Joan, Hebrew; fem. of John, q.v. Joanna or Johanna, form of Joan, q.v. Joyce, French, pleasant. Judith, Hebrew, praising. Julla, Juliana, feminine of Jullus, q.v. Katharine, form of Catherine, q.v. Keturah, Hebrew, incense. Keziah, Hebrew, cassia. Laura, Latin, a laurel. Lavinia, Latin, of Latium. Letitia, Latin, joy of gladness. Lilian, Lily, Latin, a lily. Lols, Greek, better. Louisa, German, fem. of Louis, q.r. Lucretia, Latin, a chaste Roman lady.

154

NOR BREAK THE TIES OF FRIENDSHIP NEEDLESSLY.

Lucy, Latin, feminine of Lucius Lydia, Greek, descended from Lud, Mabel, Latin, lovely or loveable. Madeline, form of Magdalen, q.r. Magdalen, Syriac, magnificent. Margaret, Greek, a pearl. Maria, Marie, forms of Mary, q.v. Martha, Hebrew, bitterness. Mary, Hebrew, bltter. Matilda, German, a lady of honour. Maud, German, form of Matilda, q.c. May, Latin, month of May, or dim. of Mary, q.r. Mercy, English, compassion. Mildred, Saxon, speaking mild. Minnie, dim. of Margaret, q.v. Naomi, Hebrew, alluring. Nest, British, the same as Agnes. Nicola, Greek, feminine of Nicolas. Olive, Olivia, Latin, an olive. Olympic, Greek, heavenly. Ophelia, Greek, a serpent. Parnell, or Petronilla, little Peter. Patience, Latin, bearing patiently. Paulina, Latin, feminine of Paulinus. Penelope, Greek, a weaver. Persis, Greek, destroying. Philadelphia, Greek, brotherly love. Philippa, Greek, feminine of Philip. Phoebe, Greek, the light of life. Phyllis, Greek, a green bough-Polly, variation of Molly, dim. of Mary, q.v. Priscilla, Latin, somewhat old. Prudence, Latin, discretion. Pysche, Greek, the soul. Rachel, Hebrew, a lamb. Rebecca, Hebrew, fat or plump. Rhoda, Greek, a rose. Rosa or Rose, Latin, a rose. Rosalie or Rosaline, Latin, little rose. Rosalind. Latin, beautiful as a rose-Rosabella, Italian, a fair rose. Rosamond, Saxon, rose of peace. Roxana, Persian, dawn of day. Ruth, Hebrew, trembling, or beauty-Sabina, Latin, sprung from the Sabines. Salome, Hebrew, perfect. Sapphira, Greek, like a sapphire stone. Sarah, Hebrew, a princess. Selina, Greek, the moon. Sibylla, Greek, the counsel of God. Sophia, Greek, wisdom. Sophronla, Greek, of a sound mind. Susan, Susanna, Hebrew, a lily.

Tabitha, Syrine, a roe. Temperance, Latin, moderation. Theodosia, Greek, given by God. Tryphena, Greek, delicate. Tryphosa, Greek, delicious. Victoria, Latin, victory. Vida, Erse, feminine of David. Ursula, Latin, a she bear. Walburga, Saxon, gracious. Winifred, Saxon, winning peace. Zenobia, Greek, the life of Jupiter.

973. Hints on the Barometer,

974. Why does a Barometer indicate the Pressure of the Almosphere 7 Because it consists of a tube containing quicksilver, closed at one end and open at the other, so that the pressure of air upon the open end balances the weight of the column of mercury (quicksilver); and when the pressure of the air upon the open surface of the mercury increases or decreases, the mercury rises or falls in response thereto.

975. Why is a Barometer called also a "Weather Glass"? Because changes in the weather are generally preceded by alterations in the atmospheric pressure. But we cannot perceive those changes as they gradually occur; the alteration in the height of the column of mercury, therefore, enables us to know that atmospheric changes are taking place, and by observation we are enabled to determine certain rules by which the state of the weathermay be foretold with considerable probability.

976. Why does the Hand of the Weather Dial change its Position when the Column of Mercury rises or falls? Because a weight which floats upon the open surface of the mercury is attached to a string, having a nearly eqnal weight at the other extremity; the string is laid over a revolving pivot, to which the hand is fixed, and the friction of the string turns the hand as the mercury rises or falis.

977. Why does Tapping the Face of the Barometer sometimes cause the Hand to More? Because the weight

on the surface of the mercury frequently leans against the side of the tube, and does not move freely. And, also, the mercury clings to the sides of the tube by capillary attraction; therefore, tapping on the face of the barometer sets the weight free, and overcomes the attraction which impedes the rise or fall of the mercury.

978. Why does the Fall of the Barometer denote the Approach of Rain? Because it shows that as the air cannot support the full weight of the column of mercury, the atmosphere must be thin with watery vapours.

979. Why does the Rise of the Barometer denote the Approach of Fine Weather? Because the external air, becoming dense, and free from highly elastic vapours, presses with increased force upon the mercury upon which the weight floats; that weight, therefore, sinks in the short tube as the mercury rises in the long one, and in sinking, turns the hand to Change, Fair, &c.

980. When does the Barometer stand highest? When there is a duration of frost, or when north-easterly winds prevail.

981. Why does the Barometer stand highest at these Times? Because the atmosphere is exceedingly dry and dense, and fully balances the weight of the column of mercury.

982. When does the Barometer stand lowest? When a thaw follows a long frost, or when south-west winds prevail.

983. Why does the Barometer stand lowest at these Times? Because much moisture exists in the air, by which it is rendered less dense and heavy.*

984. Cheap Fuel — One bushel of small coal or sawdust, or both mixed together, two bushels of sand, one bushel and a half of clay. Let these be mixed together with common water,

• From "The Reason Why-General Science, containing 1,400 Reasons for things generally believed but imperfectly understood." London: Houlston and Sons, like ordinary mortar; the more they are stirred and mixed together the better; then make them into balls, or, with a small mould, in the shape of bricks, pile them in a dry place, and use when hard and sufficiently dry. A fire eannot be lighted with them, but when the fire is lighted, put two or three on behind with some coals in front, and the fire will be found to last longer than if made up in the ordinary way.

985. Economy of Fuel.—There is no part of domestic economy which everybody professes to understand better than the management of a fire, and yet there is no branch in the household arrangement where there is a greater proportional and unnecessary waste than arises from ignorance and mismanagement in this article.

986. The Use of the Poker should be confined to two particular points the opening of a dying fire, so as to admit the free passage of the air into it, and sometimes, but not always, through it; or else, drawing together the remains of a half-burned fire, so as to concentrate the heat, whilst the parts still ignited are opened to the atmosphere.

987. When using a pair of Bellows to a fire only partially ignited, or partially extinguished, blow, at first, not into the part that is still alight, but into the dead coals close to it, so that the air may partly extend to the burning coal.

988. After a few Blasts blow into the burning fuel, directing the stream partly towards the dead coal, when it will be found that the ignition will extend much more rapidly than under the common method of blowing furiously into the flame at random.

989. If the Consumer, instead of ordering a large supply of coals at once, will at first content himself with a sample, he may with very little trouble ascertain who will deal fairly with him; and, if he wisely pays ready money, he will be independent of his coal merchant; a situation which few

156

families, even in genteel life, can beast of.

990. To deal for ready money only in all the departments of domestic arrangement, is the truest economy. This truth cannot be repeated too often.

991. Ready Money will always command the best and cheapest of every article of consumption, if expended with judgment: and the dealer, who intends to act fairly, will always prefer it.

992. Trust not him who seems more anxious to give credit than to receive cash.

993. The former hopes to secure custom by having a hold upon you in his books, and continues always to make up for his advance, either by an advanced price, or an inferior article, whilst the latter knows that your custom can only be secured by fair dealing.

994. There is, likewise, Another Consideration, as far as economy is concerned, which is not only to buy with ready money, but to buy at proper scasons; for there is with every article a cheap season and a dear one; and with none more than coals, insomuch that the master of a family who fills his coal cellar in the middle of the summer, rather than the beginning of the winter, will find it filled at far less expense than it would otherwise cost him.

995. It is now necessary to remind our readers that chimneys often smoke, and that coals are often wasted by throwing too much fuel at once upon a fire.

996. To prove this it is only necessary to remove the superfluous coal from the top of the grate, when the smoking instantly ceases; as to the waste, that evidently proceeds from the injudicious use of the poker, which not only throws a great portion of the small coals among the cinders, but often extinguishes the fire it was intended to foster.

997. The "Parson's" or Front Fire Grate.—The construction of most of the grates of the pre-

sent day tends very much to 8 great consumption of fuel without a proportionate increase in the heat of the room. The "I'arson's" grate was suggested by the late Mr. Mechi, of Tiptree Hall, Kelvedon, Essex, in order to obtain increased heat from less fuel. Speaking of this grate, Mr. Mechi says:-"The tested gain by the use of this grate is an increase of 15 degrees of temperature, with a saving of one-third in fuel. I believe that there are several millions of grates on the wrong principle, hurrying the heat up the chimney instead of into the room, and thus causing an in-draught of cold air. This is especially the case with strong drawing registers. No part of a grate should be of iron, except the thin front bars; for iron is a conductor away of heat, but fire-bricks are not so." The principle of the grate is thus explained by a writer in The Field, who says: "If any of your readens are troubled with smoky fires and cold rooms, allow me to recommend them to follow Mr. Mechi's plan, as I have done. Remove the front and bottom bars from any ordinary grate; then lay on the hearth, under where the bars were, a large fire tile, three inches. thick, cut to fit properly, and projecting about an inch further out than the old upright bars. Then get made by the blacksmith a straight hurdle, twelve inches deep, having ten bars, to fit into the slots which held the old bars, and allow it to take its bearing upon the projecting fire-brick. The bars should be round, of five-eighth inch rod, excepting the top and bottom, which are better flat, about 11 in. broad. My dining-room grate was thus altered at a total cost of eighteen shillings two years ago, the result being that a smoky chimney is cured, and that the room is always at a really comfortable temperature, with a smaller consumption of coal than before. The whole of the radiation is into the room, with perfect slow combustion."

998. Whenever Oil, whether animal, vegetable, or mineral, is used for

the purpose of artificial light, it should be kept free from all exposure to atmospheric air; as it is apt to absorb considerable quantities of oxygen. If animal oil is very coarse or tenacious, a very small quantity of oil of turpentine may be added.

999. Candles improve by keeping a few months. If wax candles become discoloured or soiled, they may be restored by rubbing them over with a clean flannel slightly dipped in spirits of wine.

1000. In Lighting Candles always hold the match to the side of the wick, and not over the top of it, as is generally done.

1001. Night Lights .- Field's and Child's night lights are generally known and are easily obtainable. But under circumstances where they cannot be procured, the waste of candles may be thus applied. Make a fine cotton, and wax it with white wax. Then cut into the requisite lengths, Melt the grease and pour into pill boxes, previously either fixing the cotton in the centre, or dropping it in just before the grease sets. If a little white wax be melted with the grease, all the better. In this manner, the ends and drippings of candles may be used up. When set to burn, place in a saucer, with sufficient water to rise to the extent of the 16th of an inch around the base of the night light.

1002. Revolving Ovens.-These ovens may be easily made by any tinman. They are not now manufactured for sale, which is to be regretted, on account of their obvious utility. When suspended in front of any ordinary fire by means of a bottle-jack or a common worsted string, the Revolving Oven will bake bread, cakes, pies, &c., in a much more equal and perfect manner than either a side oven or an American oven, without depriving the room of the heat and comfort of the fire. Before an ordinary fire, in any room in the house, it will bake a fourpound loaf in an hour and twenty minutes. It also bakes pastry remarkably well, and all the care it requires is merely to give it a look now and then to see that it keeps turning. The bottom of the oven* is made in the form of two saucers, the lower one of which is inverted, while the other stands on it in the ordinary position. A rim, from 1 in. to 2 in. in height, is fixed round the edge of the upper saucer. but a little within it, and over this rim fits a cylinder with a top, slightly domed, which also resembles a saucer turned upside-down. In the centre of the top is a circular ventilator, through which steam, generated in baking, can escape, and the ventilator is covered by a domed plate, as large as the top of the oven. This acts as a radiator to reflect heat on the top of the oven, and is furnished with a knob, by which the cylinder that covers the article to be baked may be removed, in order to view the progress of the baking. Two strong wires project from the bottom on either side, terminating in loops or eyes for the reception of the hooks of a handle, by which the entire apparatus may be suspended in front of the fire.

1003. Yeast .- Boil, say on Monday morning, two ounces of the best hops in four quarts of water for half an hour; strain it, and let the liquor cool to new-milk warmth; then put in a small handful of salt, and half a pound of sugar; beat upone pound of the best flour with some of the liquor, and then mix well all together. On Wednesday add three pounds of potatoes, boiled, and then mashed, to stand till Thursday; then strain it and put it into bottles, and it is ready for use. It must be stirred frequently while it is making, and kept near the fire. Before using, shake the bottle up well. It will keep in a cool place for two months, and is best at the latter part of the time. This yeast ferments spontaneously, not requiring

* An illustration of this oven is given in the "Dictionary of Daily Wants," under the word "Oven." This work is published by Messrs. Houlston and Sons, Paternostersquare, E.C. the aid of other yeast ; and if care be taken to let it ferment well in the earthen bowl in which it is made, you may cork it up tight when bottled. The quantity above given will fill four seltzer-water bottles.

1004. Yeast .- The following is an excellent recipe for making yeast :- For 14 lbs. of flour (but a greater quantity does not require so much in proportion), - into two quarts of water put a quarter of an ounce of hops, two potatoes sliced, and a tablespoonful of malt or sugar ; boil for twenty minutes, strain through a sieve, let the liquor stand till new-milk warm, then add the quickening : let it stand in a large jar or jug till sufficiently risen; first put into an earthen bottle from a pint to two quarts of the yeast, according to the size of the baking, for a future quickening. Let it stand uncorked an hour or two, and put into a cool place till wanted for a fresh making. Put the remainder of it, and two quarts of warm water, to half or more of the flour; stir well, let it stand to rise, knead up with the rest of the flour, put it into or upon tins, and let it stand to rise. Then bake in a moderately quick oven. - For a first quickening a little German yeast will do.

1005. Economical Yeast .---Boil one pound of good flour, a quarter of a pound of brown sugar, and a little salt, in two gallons of water, for one hour. When milk-warm, bottle it, and cork it close. It will be fit for use in twenty-four hours. One pint of this yeast will make eighteen pounds of bread.

1006. Pure and Cheap Bread. -Whole meal bread may be made by any one who possesses a small hand mill that will grind about twenty rounds of wheat at a time. This bread is far more nutritious than ordinary bread made from flour from which the bran has been entirely separated. The meal thus obtained may be used for puddings, &c. There are mills which grind and dress the wheat at one operation. Such mills may be obtained | stand till about new-milk warm, then

at any ironmonger's. The saving in the cost of bread amounts to nearly one-third, which would soon cover the cost of the mill, and effect a most important saving, besides promoting health, by avoiding the evil effects of adulterated flour.

1007. Home-made Bread.-To one quartern of flour (three pounds and a half), add a dessertspoonful of salt, and mix them well; mix about two tablespoonfuls of good fresh yeast with half a pint of water a little warm, but not hot; make a hole with your hand in the middle of the flour, but not quite touching the hottom of the pan: pour the water and yeast into this hole, and stir it with a spoon till you have made a thin batter; sprinkle this over with flour, cover the pan over with a dry cloth, and let it stand in a warm room for an hour; not near the fire, except in cold weather, and then not too close; then add a pint of water a little warm, and knead the whole well together, till the dough comes clean through the hand (some flour will require a little more water ; but in this, experience must be your guide); let it stand again for about a quarter of an hour, and then bake at pleasure..

1008. Indian Corn Flour and Wheaten Bread.-The peculiarity of this bread consists in its being composed in part of Indian corn flour, which will be seen by the following analysis by the late Professor Johnston, to be much richer in gluten and fatty matter than the flour of wheat, to which circumstance it owes its highly nutritive character :---

		English Fine		Indian Corn		
	7	Whe	aten F	leur.		Flour.'
Water			16		1.20	14
Gluten		c. 1	10	2.00		12
Fat	. 13		2	-		8
Starch,	\$c.		72			66
			100	42		100

Take of Indian corn flour seven pounds, pour upon it four quarts of boiling water, stirring it all the time; let it

160 NEVER TROUBLE ANOTHER FOR WHAT YOU CAN DO YOURSELF.

mix it with fourteen pounds of fine wheaten flour, to which a quarter of a pound of salt has been previously added. Make a depression on the surface of this mixture, and pour into it two quarts of yeast, which should be thickened to the consistence of cream with some of the flour; let it stand all night: on the following morning the whole should be well kneaded, and allowed to stand for three hours ; then divide it into loaves, which are better baked in tins, in which they should stand for half an hour, then bake. Thirty-two pounds of wholesome, nutritive, and very agreeable bread will be the result. It is of importance that the flour of Indian corn should be procured, as Indian corn meal is that which is commonly met with at the shops, and the coarseness of the husk in the meal might to some persons be prejudicial.

1009. To make Bread with German Yeast .- To one quartern of flour add a dessertspoonful of salt as before: dissolve one ounce of dried German yeast in about three tablespoonfuls of cold water, add to this one pint and a half of water a little warm, and pour the whole into the flour; knead it well immediately, and let it stand as before directed for one hour: then bake at pleasure. It will not hurt if you make up a peck of flour at once, and bake three or four loaves in succession, provided you do not keep the dough too warm. German yeast may be obtained at almost any cornchandler's in the metropolis and suburbs. In winter it will keep good for a week in a dry place, and in summer it should be kept in cold water, and the water changed every day. Wheat meal re-quires a little more yeast than fine flour, or a longer time to stand in the dough for rising.

1010. Unfermented Bread.— Three pounds wheat meal, or four pounds of white flour, two heaped tablespoonfuls of baking powder, a tablespoonful of salt, and about two and a half pints of lukewarm water, or just sufficient to bring the flour to a proper consistence for bread-making; water about a quart. The way of making is as follows :- First mix the baking powder, the salt, and about three fourths of the flour well together by rubbing in a pan; then pour the water over the flour, and mix well by stirring. Then add most of the remainder of the flour, and work up the dough with the hand to the required consistence, which is indicated by the smoothness of the dough, and its not sticking to the hands or the sides of The rest of the the pan when kneaded. flour must then be added to stiffen the dough, which may then be placed in tins or formed by the hand into any shape that may be preferred and placed on flat tins for baking. The tins should be well floured. Put the loaves at once into a well-heated oven. After they have been in the oven about a quarter of an hour open the ventilator to slacken the heat and allow the steam to escape. In an hour the process of baking will be completed. Bread made in this way keeps moist longer than bread made with yeast, and is far more sweet and digestible. This is especially recommended to persons who suffer from indigestion, who will find the brown bread invaluable.

1011 Baking Powders and Egg Powders.—These useful preparations are now much used in making bread and pastry of all kinds, and have the merit of being both cheap and wholesome. They may be procured of all grocers and oilmen. The basis of all baking powders consists of carbonate of soda and tartaric acid or cream of tartar, and egg powders are made of the same materials, with a little harmless colouring matter such as turmeric. By the action of these substances, carbonic acid is generated in the dough, which causes it to rise in the same manner as the so-called "aërated bread " made on Dr. Dauglish's system, by which carbonic acid is forced into the dough before baking.

lukewarm water, or 1012. How to Use Baking

Powder, &c.-Baking powder may be used instead of yeast in making all kinds of bread, cake, teacakes, &c., and for biscuits and pastry, either without or in combination with butter. suet, &c. Bread, &c., made with baking powder is never placed before the fire to rise as when made with yeast, but the dough may be shaped and put into the oven as soon as it is made. The chief points to bear in remembrance are that in making bread two teaspoonfuls of baking powder should be used to every pound of flour, but for pastry, cakes, buns, &c., three teaspoonfuls should be used. The ingredients should always be thoroughly incorporated by mixing; the tins on which or in which the dough is placed to bake should be well floured, and not greased ; and the oven should always be very hot, so that the baking may be effected as rapidly as possible.

1013. Bread (Cheap and Excellent) .- Simmer slowly, over a gentle fire, a pound of rice in three quarts of water, till the rice has become perfectly soft, and the water is either evaporated or imbibed by the rice : let it become cool, but not cold, and mix it completely with four pounds of flour; add to it some salt, and about four tablespoonfuls of yeast. Knead it very thoroughly, for on this depends whether or not your good materials produce a superior article. Next let it rise well before the fire, make it up into loaves with a little of the flour-which, for that purpose, you must reserve from your four pounds-and bake it rather long. This is an exceedingly good and cheap bread.

1014. Economicel and Nourishing Bread.—Suffer the miller to remove fr n the flour only the coarse flake bran. Of this bran, boil five or six pounds in four and a half gallons of water; when the goodness is extracted from the bran,—during which time the liquor will waste half or three-quarters of a gallon,—strain it and let it cool. When it has cooled down to the temperature of new milk,

mix it with fifty-six pounds of flour, and as much salt and yeast as would be used for other bread; knead it exceedingly well; let it rise before the fire, and bake it in small loaves: small loaves are preferable to large ones, because they take the heat more equally. There are two advantages in making bread with bran water instead of plain water; the one being that there is considerable nourishment in bran, which is thus extracted and added to the bread ; th: other, that flour imbibes much more of bran water than it does of plain water; so much more, as to give in the bread produced almost a fifth in weight more than the quantity of flour made up with plain water would have done. These are important considerations to the poor. Fifty-six pounds of flour, made with plain water, would produce sixty-nine and a half pounds of bread; made with bran water, it will produce eighty-three and a half pounds.

1015. A great increase on Home-made Bread, even equal to one-fifth, may be produced by using bran water for kneading the dough. The proportion is three pounds of bran for every twenty-eight pounds of flour, to be boiled for an hour, and then strained through a hair sieve

1016. Rye and Wheat Flour, in equal quantities, make an excellent and economical bread.

1017. Potatoes in Bread.-Place in a large dish fifteen pounds of flour near the fire to warm; take five pounds of good potatoes, those of a mealy kind being preferable, peel and boil them as if for the table, mash them fine, and then mix with them as much cold water as will allow all except small lumps to pass through a coarse sieve into the flour, which will now be ready to receive them; add yeast, &c., and mix for bread in the usual way. This plan has been followed for some years : finding that bread made according to it is much superior to that made of fiour only, and on this ground alone we recommend its adoption; but in

addition to this, taking the high price of flour, and moderately low price of potatoes, here is a saving of over twenty per cent., which is surely an object worth attending to by those of limited means.

1018. Use of Lime Water in making Bread.-It has lately been found that water saturated with lime produces in bread the same whiteness, softness, and capacity of retaining moisture, as results from the use of alum; while the former removes all acidity from the dough, and supplies an ingredient needed in the structure of the bones, but which is deficient in the cerealia. The best proportion to use is, five pounds of water saturated with lime, to every nineteen pounds of flour. No change is required in the process of baking. The lime most effectually coagulates the gluten, and the bread weighs well; bakers must therefore approve of its introduction, which is not injurious to the system, like alum, &c.

1019. Rice Bread.—Take one pound and a half of rice, and boil it gently over a slow fire in three quarts of water about five hours, stirring it, and afterwards beating it up into a smooth paste. Mix this, while warm, into two gallons or four pounds of flour, adding at the same time the usual quantity of yeast. Allow the dough to work a certain time near the fire, after which divide it into loaves, and it will be found, when baked, to produce twenty-eight or thirty pounds of excellent white bread.

1020. Apple Bread. — A very light, pleasant bread is made in France by a mixture of apples and flour, in the proportion of one of the former to two of the latter. The usual quantity of yeast is employed, as in making common bread, and is beaten with flour and warm pulp of the apples after they have boiled, and the dough is then considered as set; it is then put in a proper vessel, and allowed to rise for eight or twelve hours, and then baked in long loaves. Very little water is

requisite : none, generally, if the apples are very fresh.

1021. Pulled Bread. - Take from the oven an ordinary loaf when it is about half baked, and with the fingers, while the bread is yet hot. dexterously pull the half-set dough into pieces of irregular shape, about the size of an egg. Don't attempt to smooth or flatten them-the rougher their shapes the better. Set upon tins, place in a very slow oven, and bake to a rich brown. This forms a deliciously crisp crust for cheese. If you do not bake at home, your baker will prepare it for vou, if ordered. Pulled bread may be made in the revolving ovens. It is very nice with wine instead of biscuits.

1022. French Bread and Rolls.—Take a pint and a half of milk; make it quite warm; half a pint of small-beer yeast; add sufficient flour to make it as thick as batter; put it into a pan; cover it over, and keep it warm : when it has risen as high as it will, add a quarter of a pint of warm water, and half an ounce of salt, —mix them well together,—rub into a little flour two ounces of butter; then make your dough, not quite so stiff as for your bread; let it stand for threequarters of an hour, and it will be ready to make into rolls, &c.:—let them stand till they have risen, and bake them in a quick oven.

1023. Rolls.-Mix the salt with the flour. Make a deep hole in the middle. Stir the warm water into the yeast, and pour it into the hole in the flour. Stir it with a spoon just enough to make a thin batter, and sprinkle some flour over the top. Cover the pan, and set it in a warm place for several hours. When it is light, add half a pint more of lukewarm water, and make it, with a little more flour, into a dough. Knead it very well for ten minutes. Then divide it into small pieces, and knead each separately. Make them into round cakes or rolls. Cover them, and set them to rise about an hour and a half. Bake them, and, when done, let them remain in the

oven, without the lid, for about ten minutes.

1024. Sally Lunn Tea Cakes. -Take one pint of milk quite warm, a quarter of a pint of thick small-beer yeast; put them into a pan with flour sufficient to make it as thick as batter. -cover it over, and let it stand till it has risen as high as it will, i.e., about two hours: add two ounces of lump sugar, dissolved in a quarter of a pint of warm milk, a quarter of a pound of butter rubbed into the flour very fine, -then make the dough the same as for French rolls, &c.; let it stand half an hour; then make up the cakes, and put them on tins :- when they have stood to rise, bake them in a quick oven. Care should be taken never to mix the veast with water or milk too hot or too cold, as either extreme will destroy the fermentation. In summer it should be lukewarm, - in winter a little warmer, -and in very cold weather, warmer still. When it has first risen, if you are not prepared, it will not harm if it stand an hour.

1025. Cooking Instruments.

1026. The Gridiron, though the simplest of cooking instruments, is by no means to be despised. In common with all cooking utensils the Gridiron should be kept scrupulously clean; and when it is used, the bars should be allowed to get warm before the meat is placed upon it, otherwise the parts crossed by the bars will be insufficiently dressed. The fire should be sharp, clear, and free from smoke. The heat soon forms a film upon the surface of the meat, by which the juices are retained. Chops and steaks should not be too thick nor too thin. From a half to three-quarters of, an inch is the proper thickness. Avoid thrusting the fork into the meat, by which you release the juice. There is a description of gridiron in which the bars are grooved to catch the juice of the meat, but a much better invention is the upright gridiron, which is attached to the front of the grate, and has a pan at the bottom to catch the gravy. Kidneys, rashers, &c., dressed in this manner will be found delicious.

1027. The Frying-pan is a noisy and a greasy servant, requiring much watchfulness. Like the Gridiron, the Frying-pan requires a clear but not a large fire, and the pan should be allowed to get thoroughly hot, and be well covered with fat, before meat is put into it. The excellence of frying very much depends upon the sweetness of the oil, butter, lard, or fat that may be employed. The Frying-pan is very useful in the warming of cold vegetables and other kinds of food, and in this respect may be considered a real friend of economy. All know the relish afforded by a pancake, to say nothing of eggs and bacon, and various kinds of fish, to which both the Saucepan and the Gridiron are quite unsuited, because they require that which is the essence of frying, boiling and browning in fat.

1028. The Spit is a very ancient and very useful implement of cockery. Perhaps the process of roasting stands only second in the rank of excellence in cookery. The process is perfectly sound in its chemical effects upon the food, while the joint is kept so immediately under the eye of the cook, that it must be the fault of that functionary if it does not go to the table in the highest state of perfection. The process of roasting should be commenced very slowly, the meat being kept a good distance from the fire, and gradually brought forward, until it is thoroughly soaked within and browned without. The Spit has this advantage over the Oven, and especially over the common oven, that the meat retains its own flavour, not having to encounter the evaporation from fifty different dishes, and that the steam from its own substance passes entirely away, leaving the essence of the meat in its primest condition.

1029. The Meat Hook has in the present day superseded the use of the Spit in middle class families. It is

thrust into the meat, and the joint thereby suspended before the fire. For roasting in this manner the lintel of the mantel-piece is furnished with a brass or iron arm, turning on pivots in a plate fastened to the lintel, and notched along its upper edge. From this arm, which is turned back against the lintel when not in use, the meat is hung and turned by means of a bottlejack or a skein of worsted, knotted in three or four places, which answers the purpose equally well, and may be replaced by a new one when required, at a merely nominal cost. Meat roasted in this manner should be turned occasionally, the hook being inserted first at one end and then at the other. · 1030. The Dutch Oven is of great utility for small dishes of various kinds. which the Spit would spoil by the magnitude of its operations, or the Oven destroy by the severity of its heat. It combines, in fact, the advantages of roasting and baking, and may be adopted for compound dishes, and for warming cold scraps: it is easily heated, and causes no material expenditure of fuel.

1031. The Saucepan .-- When we come to speak of the Saucepan, we have to consider the claims of a very large, ancient, and useful family. There are large saucepans, dignified with the name of Boilers, and small saucepans, which come under the denomination of Stewpans. There are few kinds of meat or fish which the Saucepan will not receive, and dispose of in a satisfactory manner; and few vegetables for which it is not adapted. When rightly used, it is a very economical servant, allowing nothing to be lost; that which escapes from the meat while in its charge forms broth, or may be made the basis of soups. Fat rises upon the surface of the water, and may be skimmed off; while in various stews it combines, in an eminent degree, what we may term the fragrance of cookery, and the piquancy of taste. The French are perfect masters of the use of the Stewpan. And we shall find of paper ove

that, as all cookery is but an aid to digestion, the operations of the Stewpan resemble the action of the stomach very closely. The stomach is a close sac, in which solids and fluids are mixed together, macerated in the gastric juice, and dissolved by the aid of heat and metion, occasioned by the continual contractions and relaxations of the coats of the stomach during the action of digestion. This is more closely resembled by the process of stewing than by any other of our culinary methods.

1032. Various Processes of Cooking.

1033. Utility of the Kitchen. "In the hands of an expert cook," says Majendie, "alimentary substances are made almost entirely to change their nature, their form, consistence, odour, savour, colour, chemical composition, &c.; everything is so modified, that it is often impossible for the most exquisite sense of taste to recognise the substance which makes up the basis of certain dishes. The greatest utility of the kitchen consists in making the food agreeable to the senses, and rendering it easy of digestion."

1034. Theory of Cooking. To some extent the claims of either process of cooking depend upon the taste of the individual. Some persons may esteem the peculiar flavour of fried meats, while others will prefer broils or stews. It is important, however, to understand the *theory* of each method of cooking, so that whichever may be adopted, may be done well. Bad cooking, though by a good method, is far inferior to good cooking by a bad method.

1035. Roasting.—Beef.—A sirloin of about fifteen pounds (if much more in weight the outside will be done too much before the inner side is sufficiently roasted), will require to be before the fire about three and a half or four hours. Take care to spit it evenly, that it may not be heavier on one side than the other; put a little clean dripping into the dripping pan (tie a sheet of paper over it to preserve the fat) baste it well as soon as it is put down, and every quarter of an hour all the time it is roasting, till the last halfhour; then take off the paper and make some gravy for it, stir the fire and make it clear ; to brown and froth it, sprinkle a little salt over it, baste it with butter, and dredge it with flour; let it go a few minutes longer, till the froth rises, take it with horseradish, scraped as fine as possible with a very sharp knife.

1036. A Yorkshire Pudding is an excellent accompaniment to roast beef.

1037. Ribs of Beef. — The first three ribs, of fifteen or twenty pounds, will take three hours, or three and a half; the fourth and fifth ribs will take as long, managed in the same way as the sirlein. Paper the fat and the thin part, or it will be done too much, before the thick part is done enough.

1038. Ribs of Beef boned and rolled .--- Keep two or three ribs of beef till quite tender, take out the bones. and skewer the meat as round as possible, like a fillet of veal. Some cooks egg it, and sprinkle it with yeal stuffing before rolling it. As the meat is in a solid mass, it will require more time at the fire than ribs of beef with the bones : a piece of ten or twelve pounds weight will not be well and thoroughly roasted in less than four and a half or five hours. For the first half-hour it should not be less than twelve inches from the fire, that it may get gradually warm to the centre; the last half-hour before it is finished, sprinkle a little salt over it, and, if you like, flour it, to froth it.

1039. Mutton.—As beef requires a large sound fire, mutton must have a brisk and sharp one: if you wish to have mutton tender it should be hung as long as it will keep, and then good pight-tooth (i.e., four years old) mutton, is as good eating as venison.

1040. The Leg, Haunch, and Saddle, will be the better for being hung up in a cool airy place for four or five days at least; in temperate weather, a week; in cold weather, ten days. A leg of eight pounds will take about two hours; let it be well basted.

1041. A Chine or Saddle.—i. e., the two loins, of ten or eleven pounds —two hours and a half. It is the business of the butcher to take off the skin and skewer it on again, to defend the meat from extreme heat, and preserve its succulence. If this is neglected, tie a sheet of paper over it; baste the strings you tie it on with directly, or they will burn. About a quarter of an hour before you think it will be done, take off the skin or paper, that it may get a pale brown colour, and then baste it, and flour it lightly to froth it.

1042. A Shoulder, of seven pounds, an hour and three-quarters, or even two hours. If a spit is used, put it in close to the shank-bone, and run it along the blade-bone.

1043. A Loin of Mutton, from an hour and a half to an hour and threequarters. The most elegant way of carving this is to cut it lengthwise, as you do a saddle. A neck, about the same time as a loin. It must be carefully jointed to prevent any difficulty in carving.

1044. The Neck and Breast are, in small families, commonly roasted together. The cook will then crack the bones across the middle before they are put down to roast. If this is not done carefully, the joint is very troublesome to carve. Time for a breast, an hour and a quarter. The breast when eaten by itself is better stewed. It may be boned, rolled, and then roasted. A belly of pork is excellent in this way, when boned, stuffed, and roasted.

1045. A Haunch—i. e., the leg and part of the loin of mutton. Send up two sauce-boats with it; one of richdrawn mutton gravy, made without spice or herbs, and the other of sweet sauce. A haunch generally weighs about fifteen pounds, and requires about three hours and a half to roast it.

weather, at least a week. Two days before you dress it, take allspice and black pepper, ground and pounded fine, a quarter of an ounce each, rub them logether and then rub your mutton well with this mixture twice a day. When you dress it, wash off the spice with warm water, and roast it in paste.

1047. Veal requires particular care to roast it a nice brown. Let the fire be the same as for beef; a sound large fire for a large joint, and a brisker for a smaller ; put it at some distance from the fire to soak thoroughly, and then draw it nearer to finish it brown. When first laid down it is to be basted ; baste it again occasionally. When the yeal is on the dish, pour over it half a pint of melted butter; if you have a little brown gravy by you, add that to the With those joints which are butter. not stuffed, send up forcemeat in balls, or rolled into sausages, as garnish to the dish, or fried pork sausages. Bacon is always eaten with yeal.

1048. Fillet of Veal, of from twelve to sixteen pounds, will require from four to five hours at a good fire : make some stuffing or forcemeat, and put it under the flap, that there may be some left to eat cold, or to season a hash : brown it, and pour good melted butter over it. Garnish with thin slices of lemon, and cakes or balls of stuffing, or duck stuffing, or fried pork sausages, curry sauce, bacon, &c.

1049. A Loin is the best part of the calf, and will take about three hours roasting. Paper the kidney fat, and the back : some cooks send it up on a toast, which is eaten with the kidney and the fat of this part, which is more delicate than any marrow, &c. If there is more of it than you think will be eaten with the veal, before you roast it cut it out, it will make an excellent suct pudding : take care to have your fire long enough to brown the ends.

1050. A Shoulder of Veal, from three hours to three hours and a half: stuff it with the forcemeat ordered for the fillet of veal, in the under side.

1051. Neck, best end, will take two hours. The scrag part is best made into a pie or broth. Breast, from an hour and a half to two hours. Let the caul remain till it is almost done, then take it off to brown the meat; baste, flour, and froth it.

1052. Veal Sweetbread.-Trim a fine sweetbread-it cannot be too fresh: parboil it for five minutes, and throw it into a basin of cold water ; roast it plain. or beat up the yolk of an egg, and prepare some fine bread-crumbs. Or when the sweetbread is cold, dry it thoroughly in a cloth, run a lark spit or a skewer through it, and tie it on the ordinary spit; egg it with a paste brush, powder it well with bread-crumbs, and roast it. For sauce, put fried bread-crumbs round it, and inelted butter with a little mushroom ketchup and lemon juice, or serve on buttered toast, garnished with egg sauce, or with gravy.

1053. Lamb is a delicate, and commonly considered tender meat; but those who talk of tender lamb, while they are thinking of the age of the animal, forget that even a chicken must be kept a proper time after it has been killed, or it will be tough eating. To the usual accompuniments of roast meat, green mint sauce or a salad is commonly added: and some cooks, about five minutes before it is done, sprinkle it with a little minced parsley.

1054. Grass-Lamb is in season from Easter to Michaelmas.

1055. House-Lamb from Christmas to Lady-day.

1056. When Green Mint cannot be got, mint vinegar is an acceptable substitute for it.

1057. Hind-Quarter of eightpounds will take from an hour and three-quarters to two hours; baste and froth it.

1058. Fore-Quarter of ten pounds, about two hours.

1059. It is a pretty general Custom, when you take off the shoulder from the ribs, to rub them with a lump of butter, and then to squeeze a lemon or Seville orange over them, and sprinkle them with a little pepper and salt.

1060. Leg of five pounds, from an hour to an hour and a half.

1061. Shoulder, with a quick fire, an hour.

1062. Ribs, about an hour to an hour and a quarter; joint it nicely; erack the ribs across, and bend them up to make it casy for the carver.

1063. Loin, an hour and a quarter. Neck an hour. Breast, three-quarters of an hour.

1064. Poultry, Game, &c.

F. M.

A small capon, fowl, or chicken re-		
quires	-	20
A large fowl	0	45
A capon, full size		35
A goose		0
Wild ducks, and grouse	0	15
Pheasants, and turkey poults	0	20
A moderate sized turkey, stuffed	1	15
Partridges		
Quall		
A hare, or rabbit about	1	0
Leg of pork, 1 hour for each	-	v
beg of pork, 7 hour for each	~	
pound, and above that allow-	U	20
ance)		
Chine of pork, as for leg, and	0	20
A neck of mutton	1	30
A haunch of venison about	3	30

1065. Roasting, by causing the Contraction of the cellular substance which contains the fat, expels more fat than boiling. The free escape of watery particles in the form of vapour, so necessary to produce flavour, must be regulated by frequent basting with the fat which has exuded from the meat, combined with a little salt and water -otherwise the meat would burn, and become hard and tasteless. A brisk fire at first will, by charring the outside, prevent the heat from penetrating, and therefore should only be employed when the meat is half roasted.

1066. The Loss by Roasting is said to vary from 14 $\frac{2}{3}$ ths to nearly double that rate per cent. The average loss on roasting butcher's meat is 22 per cent. : and on domestic poultry, 20 $\frac{1}{2}$.

1067. The Loss per Cent. on

Roasting Beef, viz., on sirloins and ribs together is 19 th; on mutton, viz., legs and shoulders together, 24ths, on fore-quarters of lamb, 221rd; on ducks, 27; th; on turkeys, 201; on geese, 191; on chickens, 14 ths. So that it will be seen by comparison with the percentage given of the loss by boiling, that roasting is not so economical; especially when we take into account that the loss of weight by boiling is not actual loss of economic materials, for we then possess the principal ingredients for soups; whereas, after roasting, the fat only remains. The average loss in boiling and roasting together is 18 per cent. according to Donovan, and 28 per cent. according to Wallace-a difference that may be accounted for by supposing a difference in the fatness of the meat, duration and degree of heat, &c., employed.

1068. Boiling .- This most simple of culinary processes is not often performed in perfection ; it does not require quite so much nicety and attendance as roasting; to skim your pot well, and keep it really boiling, or rather, simmering, all the while-to know how long is required for doing the joint, &c., and to take it up at the critical moment when it is done enough-comprehends almost the whole art and mystery. This, however, demands a patient and perpetual vigilance, of which, unhappily, few persons are capable. The cook must take especial care that the water really boils all the while she is cooking, or she will be deceived in the time; and make up a sufficient fire (a frugal cook will manage with much less fire for boiling than she uses for roasting) at first, to last all the time, without much mending or stirring, and thereby save much trouble. When the pot coming to a boil, there is will always, from the cleanest meat and clearest water, rise a scum to the top of it; proceeding partly from the foulness of the meat, and partly from the water : this must be carefully taken off, as soon as it rises. On this depends the good appearance of all beiled

A SCRAPER AT THE DOOR KEEPS DIRT FROM THE FLOOR.

things-an essential matter. When you have skimmed well, put in some cold water, which will throw up the rest of the scum. The oftener it is skimmed, and the clearer the surface of the water is kept, the cleaner will be the meat. If let alone, it soon boils down and sticks to the meat, which, instead of looking delicately white and nice, will have that coarse appearance we have too often to complain of, and the butcher and poulterer will be blamed for the carelessness of the cook, in not skimming her pot with due diligence. Many put in milk, to make what they boil look white, but this does more harm than good; others wrap it up in a cloth; but these are needless precautions; if the seum be attentively removed, meat will have a much more delicate colour and finer flavour than it has when muffled up. This may give rather more trouble-but those we wish to excel in their art must only consider how the processes of it can be most perfectly performed: a cook who has a proper pride and pleasure in her business will make this her maxim and rule on all occasions. Put your meat into cold water, in the proportion of about a quart of water to a pound of meat; it should be covered with water during the whole of the process of boiling, but not drowned in it; the less water, provided the meat be covered with it, the more savoury will be the meat, and the better will be the broth in every respect. The water should be heated gradually, according to the thickness, &c., of the article boiled; for instance, a leg of mutton of ten pounds weight should be placed over a moderate fire, which will gradually make the water hot without causing it to boil, for about forty minutes; if the water boils much sooner, the meat will be hardened, and shrink up as if it was scorched - by keeping the water a certain time heating without boiling, its fibres are dilated, and it yields a quantity of scum, which must be taken off as soon as it rises, for the reasons already mentioned. "If a vessel containing water be placed over a

steady fire, the water will grow continually hotter, till it reaches the limit of boiling; after which, the regular accessions of heat are wholly spent in converting it into steam; the water remains at the same pitch of temperature, however fiercely it boils. The only difference is, that with a strong fire it sooner comes to boil, and more quickly boils away, and is converted into steam." Such are the opinions stated by Buchanan in his "Economy of Fuel." There was placed a thermometer in water in that state which cooks call gentle simmering-the heat was 212°, i.e., the same degree as the strongest boiling. Two mutton chops were covered with cold water, and one boiled fiercely, and the other simmered gently, for three-quarters of an hour; the flavour of the chop which was simmered was decidedly superior to that which was boiled; the liquor which boiled fast was in like proportion more savoury, and, when cold, had much more fat on its surface; this explains why quick boiling renders meat hard, &c.-because its juices are extracted in a greater degree.

1069. Reckon the Time from the water first coming to a boil. The old rule, of fifteen minutes to a pound of meat, is, perhaps, rather too little; the slower the meat boils, the tenderer, the plumper, and whiter it will be. For those who choose their food thoroughly cooked (which all will who have any regard for their stomachs), twenty minutes to a pound will not be found too much for gentle simmering by the side of the fire; allowing more or less time, according to the thickness of the joint and the coldness of the weather; always remembering, the slower it boils the better. Without some practice it is difficult to teach any art; and cooks seem to suppose they must be right, if they put meat into a pot, and set it over the fire for a certain time-making no allowance, whether it simmers without a bubble, or boils at a gallop.

1070. Fresh Killed Meat will take

168

much longer time boiling than that which has been kept till it is what the butchers call ripe, and longer in cold than in warm weather. If it be frozen it must be thawed before boiling as before roasting; if it be fresh killed, it will be tough and hard, if you stew it ever so long, and ever so gently. In cold weather, the night before you dress it, bring it into a place of which the temperature is not less than fortyfive degrees of Fahrenheit's thermo-The size of the boiling-pots meter. should be adapted to what they are to contain; the larger the saucepan the more room it takes upon the fire; and a larger quantity of water requires a proportionate increase of fire to boil it. In small families block tin saucepans are best, as being lightest and safest : moreover, if proper care is taken of them, and they are well dried after they are cleansed, they are by far the cheapest; the purchase of a new tin saucepan being little more than the expense of tinning a copper one. Take care that the covers of your boiling-pots fit close, not only to prevent unnecessary evaporation of the water, but that the smoke may not insinuate itself under the edge of the lid, and give the meat a bad taste.

1071. The following Table will be useful as an average of the time required to boil the various articles :--

	II.M.
A ham, 20 lbs. weight, requires .	
A tongue (if dry), after soaking .	
A tongue out of pickle 21 to	3 0
A neck of mutton	1 30
A chicken	0 20
A large fowl	0 45
A capon	0 35
A pigeon	0 15

1072. If you let Meat or Poultry remain in the Water after it is done enough, it will become sodden and lose its flavour.

1073. Beef and Mutton is preferred by some people a little underdone. Very large joints if slightly underdone, will make the better hash or broil. Lamb, pork, and veal are uneatable if not thoroughly boiled-but these meats should not be overdone. trivet, a fish-drainer, or an American contrivance called a "spider"-which is nothing more than a wire dish raised on three or four short legs-put on the bottom of the boiling-pot, raising the contents about an inch and a half from the bottom, will prevent that side of the meat which comes next the bottom being done too much. and the lower part will be as delicately done as the upper; and this will enable you to take out the meat without inserting a fork, &c., into it. If yeu have not a trivet, a drainer, or a "spider," use a soup-plate laid the wrong side upwards.

1074. Take care of the Liquor you have boiled poultry or meat in, as it is useful for making soup.

1075. The Good Housewife never boils a joint without converting the broth into some sort of soup.

1076. If the Liquor be too Salt, use only half the quantity, and add some water; wash salted meat well with cold water before you put it into the boiler.

1077. Boiling extracts a portion of the Juice of meat, which mixes with the water, and also dissolves some of its solids; the more fusible parts of the fat melt out, combine with the water, and form soup or broth. The meat loses its red colour, becomes more savouy in taste and smell, and more firm and digestible. If the process is continued too long, the meat becomes indigestible, less succulent, and tough.

1078. The Loss by Boiling varies from $6\frac{1}{4}$ to 16 per cent. The average loss on boiling butcher's meat, pork, hams, and bacon, is 12; and on domestic poultry, is $14\frac{3}{4}$.

1079. The Loss per cent. on boiling salt beef is 15; on legs of mutton, 10; hams, 12¹/₂; salt pork, 13¹/₃; knuckles of veal, 8¹/₃; bacon, 6¹/₄; turkeys, 16; chickens, 13¹/₂.

1080. Economy of Fat.-In most families many members are not

fond of fat—servants seldom like it : consequently there is frequently much wasted; to avoid which, take off bits of suet fat from beefsteaks, &c., previous to cooking; they can be used for puddings. With good management there need be no waste in any shape or form.

1081. Broiling requires a brisk, rapid heat, which by producing a greater degree of change in the affinities of the raw meat than roasting, generates a higher flavour, so that broiled meat is more savoury than roast. The surface becoming charred, a dark-coloured crust is formed, which retards the evaporation of the juices; and, therefore, if properly done, broiled meat may be as tender and juicy as roasted meat.

1082. Baking does not admit of the evaporation of the vapours so rapidly as by the processes of broiling and roasting; the fat is also retained more, and becomes converted, by the agency of the heat, into an empyreumatic oil, which renders the meat less fitted for delicate stomachs, and more difficult to digest. The meat is, in fact, partly boiled in its own confined water, and partly roasted by the dry, hot air of the oven. The loss by baking has not been estimated and reduced to a tabular form.

1083. Frying is of all methods the most objectionable, from the foods being less digestible when thus prepared, as the fat employed undergoes chemical changes. Olive oil in this respect is preferable to lard or butter. The crackling noise which accompanies the process of frying meat in a pan is occasioned by the explosions of steam formed in fat, the temperature of which is much above 212 degrees. If the meat is very juicy it will not fry well, Lecause it becomes sodden before the water is evaporated; and it will not brown, because the temperature is too low to scorch it. To fry fish well the fat should be boiling hot (600 degrees), and the fish well dried in a cloth ; otherwise, owing to the generation of steam,

the temperature will fall so low that it will be boiled in its own steam, and not be browned. Meat, or indeed any article, should be frequently turned and agitated during frying to promote the evaporation of the watery particles. To make fried things look well, they should be done over *twice* with egg and stale bread-crumbs.

1084. Bastings.—i. Fresh butter. ii. Clarified suet. iii. Minced sweet herbs, butter, and claret, especially for mutton and lamb. iv. Water and salt. v. Cream and melted butter, especially for a flayed pig. vi. Yolks of eggs, grated biscuit and juice of oranges.

1085. Dredgings. - i. Flour mixed with grated bread. ii. Sweet herbs dried and powdered, and mixed with grated bread. iii. Lemon-peel dried and pounded, or orange-peel, mixed with flour. iv. Sugar finely powdered, and mixed with pounded cinnamon, and flour or grated bread, v. Fennel seeds, corianders, einnamon, and sugar, finely beaten and mixed with grated bread or flour. vi. For young pigs, grated bread or flour, mixed with beaten nutmeg, ginger, pepper, sugar, and yolks of eggs. vii. Sugar, bread, and salt mixed.

1086. The Housewife who is anxious to dress no more meat than will suffice for the meal, should remember that beef loses about one pound in four in boiling, but in roasting, loses in the proportion of one pound five ounces, and in baking about two ounces less, or one pound three ounces; mutton loses in boiling about fourteen ounces in four pounds; in roasting, one pound six ounces.

1087. Cooks should be cautioned against the use of charcoal in any quantity, except where there is a free current of air; for charcoal is highly prejudicial in a state of ignition, although it may be rendered even actively beneficial when boiled, as a small quantity of it, if boiled with meat on the turn, will effectually cure the unpleasant taint.

1088. Preparation of Vege-

Diaitized by Microsoft®

170

tables.-There is nothing in which the difference between an elegant and an ordinary table is more seen, than in the dressing of vegetables, more especially of greens; they may be equally as fine at first, at one place as at another, but their look and taste are afterwards very different, entirely from the careless way in which they have been cooked. They are in greatest perfection when in greatest plenty, i.e., when in full season. By season, we do not mean those early days, when luxury in the buyers, and avarice in the sellers about London, force the various vegetables, but the time of the year in which, by nature and common culture, and the mere operation of the sun and climate, they are most plenteous and in perfection.

1089. New Potatoes and green peas, unless sent to us from warmer latitudes than our own, are seldom worth eating before Midsummer.

1090. Unripe Vegetables are as insipid and unwholesome as unripe fruits.

1091. As to the Quality of Vegetables, the middle size are preferable to the largest or the smallest; they are more tender, juicy, and full of flavour, just before they are quite full-grown: freshness is their chief value and excellence. The eye easily discovers if they have been kept too long; they soon lose their beauty in all respects.

1092. Roots, Greens, Salads, &c., and the various productions of the garden, when first gathered, are plump and firm, and have a fragrant freshness no art can give them again; though it will refresh them a little to put them into cold spring water for some time before they are dressed.

1093. To Boil Vegetables.— Soft water will best preserve the colour of such as are green; if you have only hard water, put to it a teaspoonful of carbonate of potash.

1094. Take care to Wash and Cleanse Vegetables thoroughly from dust, dirt, and insects, —this requires great attention. Pick off all the outside leaves, trim them nicely, and if they are not quite fresh-gathered and have become flaccid, it is absolutely necessary to restore their crispness before cooking them, or they will be tough and unpleasant. To do this, lay them in a pan of clean water, with a handful of salt in it, for an hour before you dress them. Most vegetables being more or less succulent, it is necessary that they possess their full proportion of fluids in order to retain that state of crispness and plumpness which they have when growing.

1095. On being cut or gathered, the exhalation from their surface continues, while from the open vessels of the cut surface there is often great exudation or evaporation, and thus their natural moisture is diminished; the tender leaves become flaccid, and the thicker masses or roots lose their plumpness. This is not only less pleasant to the eve, but is a serious injury to the nutritious powers of the vegetable; for in this flaceid and shrivelled state its fibres are less easily divided in chewing, and the water which exists in the form of their respective natural juices is less directly nutritious.

1096. The First Care in the Preservation of Succulent Vegetables, therefore, is to prevent them from losing their natural moisture. They should alway be boiled in a saucepan by themselves, and have plenty of water : if meat is boiled with them in the same pot, the one will spoil the look and taste of the other.

1097. To have Vegetables delicately clean, put on your pot, make it boil, put a little salt in, and skim it perfectly clean before you put in the greens, &c., which should not be put in till the water boils briskly; the quicker they boil the greener they will be.

1098. When the Vegetables sink, they are generally done enough, if the water has been kept constantly boiling. Take utem up immediately, or they will lose their colour and goodness. Drain the water from them thoroughly

before you send them to table. This branch of cookery requires the most vigilant attention.

1099. If Vegetables are a minute or two too long over the fire, they lose all their beauty and flavour.

1100. If not thoroughly boiled tender, they are very indigestible, and much more troublesome during their residence in the stomach than underdone meats.

1101. Take Care your Vegetables are Fresh.—To preserve or give colour in cookery many good dishes are spoiled; but the rational epicure, who makes nourishment the main end of eating, will be content to sacrifice the shadow to enjoy the substance. As the fishmonger often suffers for the sins of the cook, so the cook often gets undeservedly blamed instead of the greengrocer.

1102. To Cleanse Vegetables of Insects.—Make a strong brine of one pound and a half of salt to one gallon of water; into this, place the vegetables with the stalk ends uppermost, for two or three hours : this will destroy all the insects which eluster in the leaves, and they will fall out and sink to the bottom of the water.

1103. Potatoes.—Most people esteem potatoes beyond any other vegetable, yet few persons know how to cook them. The following will be found to be excellent methods of cooking this delicious esculent.

1104. To Boil Potatoes.—Put them into a saucepan with searcely sufficient water to cover them. Directly the skins begin to break, lift them from the fire, and as rapidly as possible pour off *every drop* of the water. Then place a coarse (we need not say clean) towel over them, and return them to the fire again until they are thoroughly done, and quite dry. A little salt, to flavour, should be added to the water before boiling.

1105. To Peel Potatoes.—The above recipe is for boiling potatoes in their jackets, as the phrase goes. When potatoes are to be peeled prior to

cooking, the tubers should first be well washed and put in a bowl of clean water. As each potato is taken out of this receptacle and peeled, it should be thrown into another bowl of cold water, close at hand to receive them. This prevents undue discolouration of the potatoes.

1106. To Steam Potate:s.—Some kinds of potatoes are better steamed than boiled. Whether dressed with the skins on or off a careful eye must be kept on them, and when they are nearly done the steamer should be removed, the water in the saucepan thrown off, and the steamer then replaced, in order to allow the process of cooking to be completed. Some people shake the steamer when potatoes are somewhat close and heavy, under the idea that it renders them floury, and in many cases the shaking has this effect.

1107. Potatoes Fried with Fish.— Take cold fish and cold potatoes. Pick all the bones from the former, and mash the fish and the potatoes together; form into rolls, and fry with lard until the outsides are brown and erisp. For this purpose, the drier kinds of fish, such as cod, hake, &cc., are preferable; turbot, soles, eels, &c., are not so good. This is an economical and excellent relish.

1108. Potatoes Mashed with Onions. — Prepare some boiled onions, by putting them through a sieve, and mix them with potatoes. Regulate the portions according to taste.

1109. Potato Cheesecakes. — One pound of mashed potatoes, quarter of a pound of currants, quarter of a pound of sugar and butter, and four eggs, to be well mixed together; bake them in patty-pans, having first lined them with puff paste.

1110. Potato Colcanon. — Boil potatoes and greens (or spinach) separately; mash the potatoes; squeeze the greens dry; chop them quito fine, and mix them with the potatoes with a little butter, pepper, and salt. Put into a mould, buttering it well first: let it stand in a hot oven for ten minutes.

1111. Potatoes Roasted under Meat. —Half boil large potatoes; drain the water; put them into an earthen dish, or small tin pan, under meat roasting before the fire; baste them with the dripping. Turn them to brown on all sides; send up in a separate dish.

1112. Potato Balls Ragout.—Add to a pound of potatoes a quarter of a pound of grated ham, or some sweet h.rbs, or chopped parsley, an onion or shalot, salt, pepper, and a little grated nutmeg, and ther spice, with the yolk of a couple of eggs; then dress as *Potatoes Escalloped*. (1116).

1113. Potato Snow.—Pick out the whitest potatoes, put them on in cold water; when they begin to crack, strain, and put them in a clean stewpan before the fire till they are quite dry, and fall to pieces; rub them through a wire sieve upon the dish they are to be sent up on, and do not disturb them afterwards.

1114. Potatoes Fried Whole.—When nearly boiled enough, put them into a stewpan with a bit of butter, or some clean beef dripping; shake them about often, to prevent burning, till they are brown and crisp; drain them from the fat. It will be an improvement if they are floured and dipped into the yoke of an egg, and then rolled in finely sifted bread-crumbs.

1115. Potates Friel in Slices.— Peel large potates, slice them about a quarter of an inch thick, or cut them into shavings, as you would peel a lemon; dry them well in a clean cloth, and fry them in lard or dripping. Take care that the fat and frying-pan are quite clean; put it on a quick fire, and as soon as the lard boils, and is still, put in the slices of potato, and keep moving them until they are crisp; take them up, and lay them to drain on a sieve. Send to table with a little salt sprinkled over them.

1116. Potatoes Escalloped. — Mash potatoes in the usual way; then butter some nice clean scallop-shells, pattypans, or tea cups or saucers; put in your potatoes; make them smooth at the top; cross a knife over them; strew a few fine bread-crumbs on them; sprinkle them with a paste-brush with a few drops of melted butter, and set them in a Dutch oven. When nicely browned on the top, take them carefully out of the shells, and brown on the other side. Cold potatoes may be warmed up this way.

1117. Potatoe Scones. —Mash boiled potatoes till they are quite smooth, adding a little salt; then knead out the flour, or barley-meal, to the thickness required; toast on the girdle, pricking them with a fork to prevent them blistering. When eaten with fresh or salt butter they are equal to crumpets — even superior, and very nutritious.

1118. Potatoe Pie.-Peel and slice your potatoes very thinly into a piedish; between each layer of potatoes put a little chopped onion, and sprinkle a little pepper and salt; put in a little water, and cut about two ounces of fresh butter into bits, and lay them on the top; cover it close with paste. The yolks of four eggs may be added; and when baked, a tablespoonful of good mushroom ketchup poured in through a funnel. Another method is to put between the layers small bits of mutton, beef, or pork. In Cornwall, turnips are added. This constitutes (on the Cornish method) a cheap and satisfactory dish for families.

1119. Cold Potatoes. — There are few articles in families more subject to waste, whether in paring, boiling, or being actually wasted, than potatoes; and there are few cooks who do not boil twice as many potatoes every day as are wanted, and fewer still who do not throw the residue away as being totally unfit in any shape for the next day's meal; yet if they would take the trouble to beat up the despised cold potatoes with an equal quantity of flour, they would find them produce a much lighter dumpling or pudding than they ean make with flour alone; and by the aid of a few spoonfuls of good gravy, they will provide a cheap and agreeable appendage to the dinner table.

1120. Mashed Potatoes and Spinach or Cabbage. - Moisten cold mashed potatoes with a little white sauce : take cold cabbage or spinach, and chop it very finely. Moisten with a brown gravy. Fill a tin mould with layers of potatoes and eabbage; eover the top, and put it into a stewpan of boiling water. Let it remain long enough to warm the vegetables; then turn the vegetables out and serve them. Prepare by boiling the vegetables separately, and put them into the mould in layers, to be turned out when wanted. It forms a very pretty dish for an entrée.

1121. Cold Carrots and Turnips —These may be added to soups, if they have not been mixed with gravies: or if warmed up separately, and put into moulds in layers, they may be turned out, and served the same as the potatoes and cabbage described above.

1122. French Beans. — Cut away the stalk-end, and strip off the strings, then eut them into shreds. If not quite fresh, have a basin of spring water, with a little salt dissolved in it, and as the beans are cleaned and stringed throw them in; put them on the fire in boiling water, with some salt in it; after they have boiled fifteen or twenty minutes, take one out and taste it; as soon as they are tender take them up, throw them into a cullender or sieve to atain. Send up the beans whole when they are very young.

1123. Boiled Turnip Radishes. —Boil in plenty of salted water, and in about twenty-five minutes they will be tender; drain well, and send them to table with melted butter. Common radishes, when young, tied in bunches, boiled for twenty minutes, and served on a toast, are excellent.

1124. Asparagus (often miscalled "asparagrass").—Scrape the stalks till they are clean; throw them into a pan of cold water, tie them up in bundles of about a quarter of a hundred each; cut off the stalks at the bottom to a uniform length leaving enough to serve as a handle for the green part: put them into a stewpan of boiling water, with a handful of salt in it. Let it boil, and skim it. When they are tender at the stalk, which will be in from twenty to thirty minutes, they are done enough. Watch the exact time of their becoming tender; take them up that instant. While the asparagus is boiling, toast a round of a a quartern loaf, about half an inch thick; brown it delicately on both sides; dip it lightly in the liquor the asparagus was boiled in, and lay it in the middle of a dish; melt some butter, but do not put it over them. Serve butter in a butter-boat.

1125. Artichokes. — Soak them in cold water, wash them well; put them into plenty of boiling water, with a handful of salt, and let them boil gently for an hour and a half or two hours: trim them and drain on a sieve; sond up melted butter with them, which some put into small cups, one for each guest.

1126. Stewed Water-Cress.-The following receipt will be found an agreeable and wholesome dish :- Lay the cress in strong salt and water, to elear it from insects. Pick and wash nicely, and stew it in water for about ten minutes; drain and chop, season with pepper and salt, add a little butter, and return it to the stewpan until well-heated. Add a little vinegar previously to serving; put around it sippets of toast or fried bread. The above, made thin, as a substitute for parsley and butter, will be found an excellent sauce for a boiled fowl. There should be considerably more of the cress than of the parsley, as the flavour is much milder.

1127. Stewed Mushrooms.— Cut off the ends of the stalks, and pare neatly some middle-sized or button mushrooms, and put them into a basin of water with the juice of s lemon as they are done. When all are prepared, take them from the water with the hands to avoid the sediment, and put them into a stewpan with a little fresh butter, white pepper, salt, and a little lemon juice ; cover the pan close, and let them stew gently for twenty minutes or half an hour; then thicken the butter with a spoonful of flour, and add gradually sufficient cream, or cream and milk, to make the same about the thickness of good cream. Season the sauce to palate, adding a little pounded mace or grated nutmeg. Let the whole stew gently until the mushrooms are tender. Remove every particle of butter which may be floating on the top before serving.

1128. Indications of Wholesome Mushrooms.-Whenever a fungus is pleasant in flavour and odour, it may be considered wholesome ; if, on the contrary, it have an offensive smell, a bitter, astringent, or styptic taste, or even if it leave an unpleasant flavour in the mouth, it should not be considered fit for food. The colour. figure, and texture of these vegetables do not afford any characters on which we can safely rely; yet it may be remarked that in colour the pure yellow, gold colour, bluish pale, dark or lustre brown, wine red, or the violet, belong to many that are eatable; whilst the pale or sulphur yellow, bright or bloodred, and the greenish be ong to few but the poisonous. The safe kinds have most frequently a compact, brittle texture; the flesh is white; they grow more readily in open places, such as dry pastures and waste lands, than in places humid or shaded by wood. In general, those should be suspected which grow in caverns and subterranean passages, on animal matter undergoing putrefaction, as well as those whose flesh is soft or watery.

1129. To Distinguish Mushrooms from Poisonous Fungi.

i. Sprinkle a little salt on the spongy part or gills of the sample to be tried. If they turn yellow, they are poisonous, —if black, they are wholesome. Allow the salt to act before you decide on the question.

ii. False mushrooms have a warty cap, or else fragments of membrane, adhering to the upper surface, are heavy, and emerge from a vulva or bag; they grow in tufts or elusters in woods, on the stumps of trees, &c., whereas the true mushrooms grow in pastures.

iii. False mushrooms have an astringent, styptic, and disagreeable taste. When cut they turn blue. They are moist on the surface, and generally of a rose or orange colour.

iv. The gills of the true mushroom are of a pinky red, changing to a liver colour. The flesh is white. The stem is white, solid, and cylindrical.

1130. Cookery for Soldiers Sailors, Travellers, and Emigrants.—The following seven receipts are due to the inventive genius of the late Alexis Soyer, who at one time was chief cook of the Reform Club :—

1131. Stewed Salt Beef and Pork .---Put into a saucepan about two pounds of well-soaked beef, cut in eight pieces; half a pound of salt pork, divided in two, and also soaked; half a pound of rice, or six tablespoonfuls; a quarter of a pound of onions, or four middle-sized ones, peeled and sliced; two ounces of brown sugar, or a large tablespoonful; a quarter of an ounce of pepper, and five pints of water; simmer gently for three hours, remove the fat from the top, and serve. This dish is enough for six people, and it cannot fail to be excellent if the receipt be closely followed. Butchers' salt meat will require only a four hours' soaking, having been but lightly pickled.

1132. Mutton Soup. — Put into a pan—half a pound of mutton will make a pint of good family soup—six pounds of mutton, cut in four or six pieces; three quarters of a pound of mixed vegetables, or three ounces of preserved, three and a half teaspoonfuls of salt; one teaspoonful of sugar, and half a teaspoonful of pepper, if handy; five tablespoonfuls of barley or rice; eight pints of water; let it simmer gently for three hours and a half, remove the fat, and serve. Bread and biscuit may be added in small quantities.

1133. Plain Pea Soup.—Put in a pan six pounds of pork, well soaked and cut into eight picces; pour six quarts of water over; one pound of split peas; one teaspoonful of sugar; half a teaspoonful of pepper; four ounces of preserved, if handy; let it boil gently for two hours, or until the peas are tender. When the pork is rather fat, as is generally the case, wash it only; a quarter of a pound of broken biscuit may be used for the soup. Salt beef, when rather fat and well soaked, may be used for pea soup.

1134. French Beef Soup, or Pot au Feu (Camp Fashion).-Put into the kettle six pounds of beef, cut into two or three pieces, bone included; one pound of mixed green vegetables, or half a pound of preserved, in cakes; four teaspoonfuls of salt; if handy, one teaspoonful of pepper, one of sugar, and three cloves; and eight pints of water. Let it boil gently three hours; remove some of the fat, and serve. The addition of a pound and a half of bread. cut into slices, or one pound of broken biscuits, well soaked, will make a very nutritious soup. Skimming is not reduired.

1135. How to Stew Fresh Beef, Pork, Mutton, and Veal.-Cut or chop two pounds of fresh beef into ten or twelve pieces; put these into a saucepan, with one and a half teaspoonfuls of salt, one teaspoonful of sugar, half a teaspoonful of pepper, two middle-sized onions. sliced, half a pint of water. Set on the fire for ten minutes until forming a thick gravy. Add a good teaspoonful of flour, stir on the fire a few minutes; add a quart and a half of water; let the whole simmer until the meat is tender. Beef will take from two hours and a half to three hours; mutton and pork, about two hours ; veal, one hour and a quarter to one hour and a half; onions, sugar, and pepper, if not to be had, must be omitted; it will even then make a good dish; half a pound of Digitized by

sliced potatoes, or two ounces of preserved potatoes; either fresh or preserved vegetables may be added if they can be obtained, also a small dumpling.

1136. Plain Boiled Beef.—Put in a saucepan six pounds of well-soaked beef, cut in two, with three quarts of cold water; simmer gently three hours, and serve. About a pound of either carrots, turnips, parsnips, greens, or cabbage, as well as dumplings, may be boiled with it.

1137. Plain Plum Pudding.—Put into a basin one pound of flour, three quarters of a pound of raisins (stoned, if time be allowed), three quarters of a pound of the fat of salt pork (well washed, cut into small squares, or chopped), two tablespoonfuls of sugar or treacle; and half a pint of water; mix all together; put into a cloth tied lightly; boil for four hours, and serve. If time will not admit, boil only two hours, though four are preferable. How to spoil the above :—Add anything to it.

1138. Meat Cookery.

1139. Beef Minced. —Cut into small dice remains of cold beef: the gravy reserved from it on the first day of it being served should be put in the stewpan, with the addition of warm water, some mace, sliced shalot, salt, and black pepper. Let the whole simmer gently for an hour. A few minutes before it is served, take out tho meat and dish it; add to the gravy some walnut ketchup, and a little lenon juics or walnut pickle. Boil up the gravy once more, and, when hot, pour it over the meat. Serve it with bread sippets.

1140. Beef with Mashed Potatoes. — Mash some potatoes with hot milk, the yolk of an egg, some butter and salt. Slice the cold beef and lay it at the bottom of a pic-dish, adding te it some sliced shalot, pepper, salt, and a little beef gravy; cover the whole with a thick paste of potatoes, making the crust to rise in the centre above the edges of the dish. Score the potato crust with the point of a knife in squares of equal sizes. Put the dish before a fire in a Dutch oven, and brown it on all sides; by the time it is coloured, the meat and potatoes will be sufficiently done.

1141. Beef Bubble and Squeak. --Cut into pieces convenient for frying, cold roasted or boiled beef; pepper, salt, and fry them; when done, lay them on a hot drainer, and while the meat is draining from the fat used in frying them, have in readiness a cabbage already boiled in two waters; chop it small, and put it in the frying-pan with some butter, add a little pepper and keep stirring it, that all of it may be equally done. When taken from the fire, sprinkle over the cabbage a very little vinegar, only enough to give it a slightly acid taste. Place the cabbage in the centre of the dish, and arrange the slices of meat neatly around it.

1142. Beef or Mutton Lobscous.—Mince, not too finely, some cold roasted beef or mutton. Chop the bones, and put them in a saucepan with six potatoes peeled and sliced, one onion, also sliced, some pepper and salt; of these make a gravy. When the potatoes are completely incorporated with the gravy, take ont the bones and put in the meat; stew the whole together for an hour before it is to be served.

1143. Beef Rissoles. — Mince and season cold beef, and flavour it with mushroom or walnut ketchup. Make of beef dripping a very thin paste, roll it out in thin pieces, about lour inches square; enclose in each piece some of the mince, in the same way as for puffs, cutting each neatly all round: fry them in dripping to a very light brown. The paste can scarcely be rolled out too thin.

1144. Veal Minced.—Cut veal from the fillet or shoulder into very small dice; put into veal or mutton broth with a little mace, white pepper, salt, some lemon peel grated, and a tablespoonful of mushroom ketchup or mushroom powder, rubbed smooth into the gravy. Take out some of the

gravy when nearly done, and when cool enough thicken it with flour, cream, and a little butter; boil it up with the rest of the gravy, and pour it over the meat when done. Garnish with bread sippets. A little lemon juice added to the gravy improves its flavour.

1145. Veal dressed with White Sauce.—Boil milk or cream with a thickening of flour and butter; put into it thin slices of cold veal, and simmer it in the gravy till it is made hot without boiling. When nearly done, beat up the yolk of an egg, with a little anchovy and white sauce; pour it gently to the rest, stirring it all the time; simmer again the whole together, and serve it with sippets of bread and eurled bacon alternately.

1146. Veal Rissoles. — Mince and pound veal extremely fine; grate into it some remains of cooked ham. Mix these well together with white sauce, flavoured with mushrooms: form this mixture into balls, and enclose each in pastry. Fry them in butter to a light brown. The same mince may be fried in balls without pastry, being first cemented together with egg and breaderumbs.

1147. Mutton Hashed.-Cut cold mutton into thin slices, fat and lean together; make gravy with the bones whence the meat has been taken. boiling them long enough in water, with onion, pepper and salt; strain the gravy, and warm, but do not boil, the mutton in it. Then take out some of the gravy to thicken it with flour and butter, and flavour it with mushroom ketchup. Pour in the thickening and boil it up, having previously taken out the meat, and placed it neatly on the dish in which it is to go to the table. Pour over it the boiling gravy, and add sippets of bread.

1148. Lamb.—Fry slices or chops of lamb in butter till they are slightly browned. Serve them on a *purce* of cucumbers, or on a dish of spinach; ou dip the slices in bread-crumbs, chopped parsley, and yolk of an egg; some grated lemon and a little nutmeg may be added. Fry them, and pour a little nice gravy over them when served.

1149. Pork.—Slices of cold pork, fried and laid on apple sauce, form an excellent side or corner dish. Boiled pork may also be made into rissoles, minced very fine like sausage meat, and seasoned sufficiently, but not over much.

1150. Round of Salt Beef.— Skewer it tight and round, and tie a fillet of broad tape about it. Put it into plenty of cold water, and carefully remove the seum; let it boil till all the seum is removed, and then put the boiler on one side of the fire, to continue simmering slowly till it is done. Half a round may he boiled for a small family. When you take it up, wash the seum off with a paste-brush garnish with carrots and turnips.

1151. Aitchbone of Beef.— Manage in the same way as the round. The soft, marrow-like fat which lies on the back is best when hot, and the hard fat of the upper corner is best cold.

1152. Stewad Brisket of Beef. —Stew in sufficient water to cover the meat; when tender, take out the bones, and skim off the fat; add to the gravy, when strained, a glass of wine, and a little spice tied up in a muslin bag. (This can be omitted if preferred.) Have ready either mushrooms, truffles, or vegetables boiled, and cut into shapes. Lay them on and around the beef; reduce part of the gravy to glaze, lay it on the top, and pour the remainder into the dish.

1153. Brisket of Beef may be baked, the bones being removed, and the holes filled with oysters, fat bacon, parsley, or all three in separate holes; these stuffings being chopped and seasoned to taste. Dredge it well with flour, pour upon it half a pint of broth, bake for three hours, skim off the fat, strain the gravy over the meat, and garnish with cut pickles.

1154. Pork, Spare-rib.—Joint it nicely before roasting, and crack the ribs across as lamb. Take care not to

have the fire too fieree. The joint sbould be basted with very little butter and flour, and may be sprinkled with fine dried sage. It takes from two to three hours. Apple sauce, mashed potatoes, and greens are the proper accompaniments, also good mustard, fresh made.

1155. Lamb Stove or Lamb Stew.—Take a lamb's head and lights, open the jaws of the head, and wash them thoroughly; put them in a pot with some beef stock, made with three quarts of water and two pounds of shin of beef, strained; boil very slowly for an hour; wash and string two or three good handfuls of spinach; put it in twenty minutes before serving; add a little parsley, and one or two onions, a short time before it comes off the fire; season with pepper and salt, and serve all together in a tureen.

1156. Roast Beef Bones furnish a very relishing luncheon or supper, prepared with poached or fried eggs and mashed potatoes as accompaniments. Divide the bones, having good pickings of meat on each ; score them in squares, pour a little melted butter over, and sprinkle with pepper and salt; put them on a dish; set in a Dutch oven for half or three quarters of an hour, according to the thickness of the meat; keep turning till they are quite hot and brown : or broil them on the gridiron. Brown but do not burn them. Serve with piquant sauce.

1157. Marrow Bones.—Saw the bones evenly, so that they will stand steadily; put a piece of paste into the ends; set them upright in a saucepan, and boil till they are done enough,—a beef marrow bone will require from an hour and a half to two hours; serve fresh-toasted bread with them.

1158. Beef (Rump) Steak and Onion Sauce.—Peel and slice two large onions, put them into a quart stewpan, with two tablespoonfuls of water; cover the pan close, and set on a slow fire till the water has boiled away, and the onions have become a little

browned; then add half a pint of good broth, and boil the onions till they are tender; strain the broth, and chop very fine; season with mushroom ketchup, pepper, and salt; put in the onions then, and let them boil gently for five minutes, pour into the dish, and lay over it a broiled rump steak. If instead of broth you use good beef gravy, it will be delicious.

1159. Beef Alamode and Veal Ditto.-Take about eleven pounds of the mouse buttock,-or clod of beef,or blade bone, -or the sticking-piece, or the like weight of the breast of veal ;cut it into pieces of three or four ounces each; put in three or four ounces of beef dripping, and mince a couple of large onions, and lay them into a large deep stewpan. As soon as it is quite hot, flour the meat, put it into the stewpan, continue stirring with a wooden spoon; when it has been on about ten minutes, dredge with flour, and keep doing so till you have stirred in as much as you think will thicken it; then add by degrees about a gallon of boiling water; keep stirring it together; skim it when it boils, and then put in one drachm of ground black pepper, two of allspice, and two bay-leaves; set the pan by the side of the fire, or at a distance over it, and let it stew very slowly for about three hours; when you find the meat sufficiently tender, put it into a tureen, and it is ready for table.

1160. Ox-Cheek Stewed.-Prepare the day before it is to be eaten; clean the cheek and put it into soft water, just warm ; let it lie for three or four hours, then put it into cold water, to soak all night; next day wipe it clean, put it into a stewpan, and just cover it with water ; skim it well when it is coming to a boil, then add two whole onions with two or three cloves stuck into each, three turnips quartered, a couple of carrots sliced, two bayleaves, and twenty-four corns of allspice, a head of celery, and a bundle of sweet herbs, pepper, and salt; lastly, add a little cayenne and garlic, if liked.

Let it stew gently till perfectly tender, about three hours; then take out the cheek, divide into pieces fit to help at table; skim and strain the gravy; melt an ounce and a half of butter in a stewpan; stir into it as much flour as it will take up; mix with it by degrees a pint and a half of the gravy; add a tablespoonful of mushroom or walnut ketchup, or port wine, and boil a short time. Serve up in a soup or ragout dish, or make it into barley broth. This is a very economical, nourishing, and savoury meal.

1161. Hashed Mutton or Beef. —Slice the meat small, trim off the brown edges, and stew down the trimmings with the bones, well broken, an onion, a bunch of thyme and parsley, a carrot cut into slices, a few peppercorns, cloves, salt, and a pint and a half of water or stock. When this is reduced to little more than three quarters of a pint, strain it, clear it from the fat, thicken it with a large dessertspoonful of flour or arrowroot, add salt and pepper, boil the whole for a few minutes, then lay in the meat and heat it well. Boiled potatoes are sometimes sliced hot into the hash.

1162. Irish Stew. - Take two pounds of potatoes; peel and slice them; cut rather more than two pounds of mutton chops, either from the loin or neck; part of the fat should be taken off; beef, two pounds, six large onions sliced, a slice of ham, or lean bacon, a spoonful of pepper, and two of salt. This stew may be done in a stewpan over the fire, or in a baker's oven, or in a close-covered earthen pot. First put a laver of potatoes, then a laver of meat and onions, sprinkle the seasoning, then a layer of potatoes, and again the meat and onions and seasoning; the top layer should be potatoes, and the vessel should be quite full. Then put in half a pint of good gravy, and a spoonful of mushroom ketchup. Let the whole stew for an hour and a half; be very careful it does not burn.

1163. Palatable Stew. — Cut pieces of salt beef and pork into dice, put them into a stewpan with six whole peppercorns, two blades of mace, a few cloves, a teaspoonful of celery-seeds, and a faggot of dried sweet herbs; cover with water, and stew gently for an hour, then add fragments of earrots, turnips, parsley, or any other vegetables at hand, with two sliced onions, and some vinegar to flavour; thicken with flour or rice, remove the herbs, and pour into the dish with toasted bread, or freshly baked biscuit, broken small, and serve hot. When they can be procured, a few potatoes improve it very much.

1164. Ragout of Cold Veal.-Either a neck, loin, or fillet of veal will furnish this excellent ragout with a very little expense or trouble. Cut the yeal into handsonie cutlets; put a piece of butter, or clean dripping, into a frying pan; as soon as it is hot, flour and fry the veal of a light brown; take it out, and if you have no gravy ready, put a pint of boiling water into the frying-pan, give it a boil-up for a minute, and strain it in a basin while you make some thickening in the following manner :---Put an ounce of butter into a stewpan ; as soon as it melts, mix as much flour as will dry it up; stir it over the fire for a few minutes, and gradually add the gravy you made in the frying-pan : let them simmer together for ten minutes; season with pepper, salt, a little mace, and a wineglassful of mushroom ketchup or wine; strain it through a tammy, or fine sieve, over the meat, and stew very gently till the meat is thoroughly warmed. If you have any ready-boiled bacon, cut it in slices, and put it to warm with the meat.

1165. Economical Dish.—Cat some rather fat ham or bacon into slices, and fry of a nice brown; lay them aside to keep warm; then mix equal quantities of potatoes and cabbage, bruised well together, and fry them in the fat left from the ham. Place the mixture at the bottom, and lay the slices of bacon on the top. Cauliflower, or broccoli, substituted for cabbage, is truly delicious; and, to any one possessing a

garden, quite easily procured, as those newly blown will do. The dish must be well seasoned with pepper.

1166. Mock Goose (being a leg of pork skinned, roasted, and stuffed goose fashion).-Parboil the leg; take off the skin, and then put it down to roast; baste it with butter, and make a savoury powder of finely mineed or dried or powdered sage, ground black pepper, salt, and some bread-erumbs, rubbed together through a cullender ; add to this a little very finely minced onion; sprinkle it with this when it is almost roasted; put half a pint of made gravy into the dish, and goose stuffing under the knuckle skin ; or garnish the dish with balls of it fried or boiled.

1167. Roast Goose. -- When a goose is wellpicked, singed, and cleaned, make the stuffing, with about two ounces of onion-if you think the flavour of raw onions too strong, cut them in slices, and lay them in cold water for a couple of hours, add as much apple or potato as you have of onion, and half as much green sage, chop them very fine, adding four ounces, i.e., about a large breakfast enpful, of stale breadcrumbs, a bit of butter about as big as a walnut, and a very little pepper and salt, the yolk of an egg or two, and incorporating the whole well together, stuff the goose; do not quite fill it, but leave a little room for the stuffing to swell. Spit it, tie it on the spit at both ends, to prevent it swinging round, and to prevent the stuffing from coming out. From an hour and a half to an hour and three-quarters will roast a fine fullgrown goose. Send up gravy and applo sauce with it.

1168. Jugged Hare.—Wash it very nicely, cut it up in pieces proper to help at table, and put them into a jugging-pot, or into a stone jar, just sufficiently large to hold it well; put in some sweet herbs, a roll or two of rind of a lemon, and a fine large onion with five cloves stuck in it; and, if you wish to preserve the flavour of the hare, a quarter of a pint of water; but,

If you wish to make a ragout, a quarter of a pint of claret or port wine, and the juice of a lemon. Tie the jar down closely with a bladder, so that no steam can escape; put a little hay in the bottom of the saucepan, in which place the jar; let the water boil for about three hours, according to the age and size of the hare, keeping it boiling all the time, and fill up the pot as it boils away. Care, however, must be taken that it is not overdone, which is the general fault in all made dishes. When quite tender, strain off the gravy from the fat, thicken it with flour, and give it a boil up; lay the pieces of hare in a hash dish, and pour the gravy over it. You may make a pudding the same as for roast hare, and boil it in a cloth, and when you dish up your hare, cut it in slices, or make forcemeat balls of it for garnish. For sauce, red currant jelly.

1169. Stewed Hare.-A much easier and quicker way is the following: -Prepare the hare as for jugging ; put it into a stewpan with a few sweet herbs, half a dozen cloves, the same of allspice and black pepper, two large onions, and a roll of lemon peel; cover it with water: when it boils, skim it clean, and let it simmer gently till tender (about two hours); then take the meat up with a slice, set it by a fire to keep hot while you thicken the gravy ; take three ounces of butter and some flour, rub together, put in the gravy, stir it well, and let it boil about ten minutes ; strain it through a sieve over the meat, and it is ready.

1170. Curried Beef, Madras Way.—Take about two ounces of butter, and place it in a saucepan, with two small onions cut up into slices, and let them fry until they are a light brown; then add a tablespoonful and a half of turry powder, and mix it up well. Now put in the beef, cut into pieces about an inch square; pour in from a quarter to a third of a pint of milk, and let it simmer for thirty minutes; then take it off, and place it in a dish, with a little lemon juice. Whilst cooking stir constantly, to prevent it burning. Send to table with a wall of mashed potatoes or boiled rice round it. It greatly improves any curry to add with the milk a quarter of a cocca-nut, scraped very small, and squeezed through muslin with a little water; this softens the taste of the curry, and, indeed, no curry should be made without it.

1171. Ragout of Duck, or any kind of Poultry or Game .--Partly roast, then divide into joints, cr pieces of a suitable size for helping at table. Set it on in a stewpan, with a pint and a half of broth, or, if you have no broth, water, with any little trimmings of meat to enrich it; a large onion stuck with cloves, a dozen berries of allspice, the same quantity of black pepper, and the rind of half a lemon shaved thin. When it boils, skim it very elean, and then let. it simmer gently, with the lid elose, for an hour and a half. Then strain off the liquor, and take out the pieces, which keep hot in a basin or deep dish. Rinse the stewpan, or use a clean one, in which put two ounces of butter, and as much flour or other thickening as will bring it to a stiff paste ; add to it the gravy by degrees. Let it boil up, then add a glass of port wine, a little lemon juice, and a teaspoonful of salt; simmer a few minutes. Put the meat in a deep dish, strain the gravy over, and garnish with sippets of toasted bread. The flavour may be varied at pleasure by adding ketchup, curry powder, or vinegar.

1172. To Dress Cold Turkey. Goose, Fowl, Duck, Pigeon, or Rabbit.-Cut the cold bird or rabbit in quarters, beat up an egg or two (according to the quantity to be dressed) with a little grated nutmeg, and pepper and salt, some parsley mineed fine, and a few crumbs of bread ; mix these well together, and cover the pieces with this batter: broil them, or put them in a Dutch oven, or have ready some dripping hot in a pan, in which fry them a light brown colour; thicken a little gravy with some flour, put a large spoonful of ketchup to it, lay the fry in a dish, and pour the sauce round it;

garnish with slices of lemon and toasted bread.

1173. Pulled Turkey, Fowl, or Chicken. - Skin a cold chicken, fowl, or turkey; take off the fillets from the breasts, and put them into a stewpan with the rest of the white meat and wings, side-bones, and merrythought, with a pint of broth, a large blade of mace pounded, a shalot minced fine, the juice of half a lemon, and a strip of the peel, some salt, and a few grains of cayenne ; thicken it with flour and butter, and let it simmer for two or three minutes, till the meat is warm. In the meantime score the legs and rump, powder them with pepper and salt, broil them in a dish and lay the Three pulled chicken round them. tablespoonfuls of good cream, or the yolks of as many eggs, will be a great improvement to it.

1174. Hashed Poultry, Game, or Rabbit .- Cut them into joints, put the trimmings into a stewpan with a quart of the broth in which they were boiled, and a large onion cut in four; let the whole boil half an hour: strain it through a sieve ; then put two tablespoonfuls of flour in a basin, and mix it well by degrees with the hot broth ; set it on the fire to boil up, then strain it through a fine sieve : wash out the stewpan, lay the poultry in it, and pour the gravy on it (through a sieve); set it by the side of the fire to simmer very gently (it must not boil) for fifteen minutes; five minutes before you serve it up, cut the stuffing in slices, and put it in to warm, then take it out, and lay it round the edge of the dish, and put the poultry in the middle; skim the fat off the gravy, then shake it round well in the stewpan, and pour it over the hash. Garnish the dish with toasted sippets.

1175. Ducks or Geese Hashed. --Cut an onion into small dice; put it into a stewpan with a bit of butter; fry it, but do not let it get any colour; put as much boiling water into the stewpan as will make sauce for the hash; thicken it with a little flour; cut up the duck, and put it into the sauce to warm; do not let it boil; season it with pepper and salt and ketchup.

1176. Broiled Goose. — The legs of geese, §c., broiled, and laid on a bed of apple sauce, form an appetising dish for luncheon or supper.

1177. Grilled Fowl.—Take the remains of cold fowls, and skin them or not, at choice; pepper and salt them, and sprinkle over them a little lemon juice, and let them stand an hour; wipo them dry, dip them into clarified butter, and then into fine bread-erumbs, and broil gently over a clear fine. A little finely minced lean of ham or grated lemon peel, with a seasoning of cayeune, salt, and mace, mixed with the erumbs, will vary this dish agreeably. When fried instead of broiled, the fowls may be dipped into yolk of egg instead of butter.

1178. A Nice Way of serving up a fowl that has been dressed .- Beat the whites of two eggs to a thick froth ; add a small bit of butter, or some salad oil, flour, a little lukewarm water, and two tablespoonfuls of beer, beaten altogether till it is of the consistency of very thick cream. Cut up the fowl into small pieces, strew over it some chopped parsley and shalot, pepper, salt, and a little vinegar, and let it lie till dinner-time; dip the fowl in the batter, and fry it in boiling lard, of a nice light brown. Veal that has been cooked may be dressed in the same way.

1179. Curry of any Kind.— Cut up a good fowl; skin it or not, as you please; fry it nicely brown: slice two or three onions, and fry them; put the fried fowl and onions into a stewpan with a tablespoonful of curry powder, and one clove of garlic: cover it with water or veal gravy: let it stew slowly for one hour, or till very tender; have ready, mixed in two or three spoonfuls of good cream, one teaspoonful of flour, two ounces of butter, juice of a lemon, some salt; after the cream is in, it must only have one boil up, not to stew. Any spice may be added if

the eurry powder is not highly seasoned. With chicken, rabbit, or fish, observe the same rule. Curry is made also with sweetbreads, breast of veal, veal cutlets, lamb, mutton or pork chops, lobster, turbot, soles, eels, oysters, &c. Any kind of white meat is fit for a curry.

1180. Curried Eggs.—Slice two onions and fry them in butter, add a tablespoonful of eurry powder; let the onions and eurry powder stew in a pint of good broth till the former are quite tender; mix a cup of eream, and thicken with arrowroot, or rice flour. Simmer a few minutes, then add six or eight hard-boiled eggs eut in slices; heat them thoroughly, but do not let them boil.

1 181. Cold Meat Broiled, with Poached Eggs .- The inside of a sirloin of beef or a leg of mutton is the best for this dish. Cut the slices of equal thickness, and broil and brown them carefully and slightly over a clear smart fire, or in a Dutch oven ; give those slices most fire that are least done; lay them in a dish before the fire to keep hot, while you poach the eggs and mash the potatoes. This makes a savoury luncheon or supper. The meat should be underdone the first time.

1182. Curried Oysters .- This receipt may be greatly modified, both in quantity and ingredients. Let a hundred of large oysters be opened into a basin without losing one drop of their liquor. Put a lump of fresh butter into a good-sized saucepan, and when it boils, add a large onion, cut into thin slices, and let it fry in the uncovered stewpan until it is of a rich brown: now add a bit more butter, and two or three tablespoonfuls of curry powder. When these ingredients are well mixed over the fire with a wooden spoon, add gradually either hot water. or broth from the stock-pot; cover the stewpan, and let the whole boil up. Meanwhile, have ready the meat of a cocoa-nut, grated or rasped fine, put this into the stewpan with an unripe

apple, chopped. Let the whole simmer over the fire until the apple is dissolved, and the cocoa-nut very tender; then add a cupful of strong thickening made of flour and water, and sufficient salt, as a curry will not bear being salted at table. Let this boil up for five minutes. Have ready also a vegetable marrow, or part of one, cut into bits, and sufficiently boiled to require little or no further cooking. Put this in with a tomato or two. These vegetables improve the flavour of the dish, but either or both of them may be omitted. Now put into the stewpan the ovsters with their liquor, and the milk of the cocoanut, if it be perfectly sweet ; stir them well with the former ingredients; let the curry stew gently for a few minutes, then throw in the strained juice of half a lemon. Stir the curry from time to time with a wooden spoon, and as soon as the oysters are done enough, serve it up with a corresponding dish of rice on the opposite side of the table. This dish is considered at Madras the ne plus ultra of Indian cookery.

1183. Fried Oysters. — Large oysters are the best. Simmer for a minute or two in their own liquor; drain perfectly dry; dip in yolks of eggs, and then in bread-crumbs, scasoned with nutmeg, cayenne, and salt; fry them of a light brown. They are chiefly used as garnish for fish, or for rump steaks; but if intended to be eaten alone, make a little thick melted butter, moistened with the liquor of the oysters, and serve as sauce.

1184. Stewed Oysters. — The beard or fringe is generally taken off. When this is done, set on the beards with the liquor of the oysters, and a little white gravy, rich, but unseasoned; having boiled for a few minutes, strain off the beards, put in the oysters, and thicken the gravy with flour and butter (an ounce of butter to half a pint of stew), a little salt, pepper, and nutmeg, or mace, a spoonful of ketchup, and three of cream; some prefer a little essence of anchovy to

ketchup, others the juice of a lemon, others a glass of white wine; the flavour may be varied according to taste. Simmer till the stew is thick, and the oysters warmed through, but avoid letting them boil. Lay toasted sippets at the bottom of the dish and round the edges.

1185. Bologna Sausages. — Take equal quantities of bacon, fat and lean, beef, veal, pork, and beef suet; chop them small, season with pepper, salt, &c., sweet herbs, and sage rubbed fine. Have a well-washed intestine, fill, and prick it; boil gently for an hour, and lay on straw to dry. They may be smoked the same as hams.

1186. Oxford Sausages. - To each pound of lean pork allow one pound of lean veal, one pound of fat, part pork and part veal. Chop and beat well with a lard-beater. Allow one pound of bread-crumbs, thyme, a little parsley; an ounce of sage leaves, chopped very small; two heads of leeks, or a little garlic, or shalot, chopped very fine; salt, pepper, and nutmeg. To each pound allow one egg, the yolks and whites separately ; beat both well, mix in the yolks, and as much of the whites as is necessary to moisten Then make the sausages in the bread. the usual way.

1187. Worcester Sausages are made of beef, &c.; add allspice, and any other spices and herbs you may choose.

1188. Mutton Sausages.—The lean of the leg is the best. Add half as much of beef suet; that is, a pound of lean and half a pound of suet (this proportion is good for all sausages). Add oysters, anchovies chopped very fine, and flavour with seasoning. No herbs. These will require a little fat in the pan to fry.

1189. Veal Sausages are made exactly as Oxford sausages, except that you add ham fat, or fat bacon; and, instead of sage, use marjoram, thyme, and parsley.

1190. Preparing Sausage Skins.-Turn them inside out, and stretch them on a stick; wash and scrape them in several waters. When thoroughly cleansed, take them off the sticks, and soak in salt and water two or three hours before filling.

1191. Saveloys are hade of sale pork, fat and lean, with bread-crumbs, pepper, and sage; they are always put in skins: koil half an hour slowly. These are eaten cold.

1192. Black Hog Pudding .--Catch the blood of a hog; to each quart of blood put a large teaspoonful of salt, and stir it without ceasing till Simmer half a pint or a it is cold. pint of Embden groats in a small quantity of water till tender ; there must be no gruel. The best way of doing it is in a double saucepan, so that you need not put more water than will moisten them. Chop up (for one quart of blood) one pound of the inside fat of the hog, and a quarter of a pint of bread-crumbs, a tablespoonful of sage, chopped fine, a teaspoonful of thyme, three drachms each of allspice, salt, and pepper, and a teacupful of cream. When the blood is cold, strain it through a sieve, and add to it the fat, then the groats, and then the seasoning. When well mixed, put it into the skin of the largest gut, well cleansed; tic it in lengths of about nine inches, and boil gently for twenty minutes. Take them out and prick them when they have boiled a few minutes.

1193. Scotch Woodcock.— Three or four slices of bread; toast and butter well on both sides,—nine or ten anchovies washed, scraped, and chopped fine; put them between the slices of toast,—have ready the yolks of four eggs well beaten, and half a pint of cream—which sct over the fire to thicken, but not boil,—then pour it over the toast, and serve it to table as hot as possible.

1194. Sweetbread.—Trim a fine sweetbread (it cannot be too *fresh*); parboil it for five minutes, and throw it into a basin of cold water. Then roast it plain—or beat up the yolk of an egg, and prepare some fine bread-

crumbs; or when the sweetbread is cold, dry it thoroughly in a cloth; run a lark-spit or a skewer through it, and the it on the ordinary spit; egg it with a paste-brush; powder it well with bread-crumbs, and roast it. For sance, fried bread-crumbs, melted butter, with a little mushroom ketchup, and lemon juice, or serve on buttered toast, garnished with egg sance, or with gravy. Instead of spitting the sweetbread, you may put it into a tin Dutch oven, or fry it.

fry it. 1195. Sweetbreads Plain.—Parboil and slice them as before, dry them in a clean cloth, flour them, and fry them a delicate brown; take care to drain the fat well, and garnish with slices of lemon, and sprigs of chervil or parsley, or crisp parsley. Serve with sauce, and slices of ham or bacon, or forcemeat balls.

1196.Kidneys.-Cutthem through the long way, score them, sprinkle a little pepper and salt on them, and run a wire skewer through to keep them from curling on the gridiron, so that they may be evenly broiled. Broil over a clear fire, taking care not to prick the kidney with the fork, and turning them often till they are done; they will take about ten or twelve minutes, if the fire is brisk. Another mode is to fry them in butter, and make gravy for them in the pan (after you have taken out the kidneys), by putting in a teaspoonful of flour; as soon as it looks brown, put in as much water as will make gravy. Kidneys will take five minutes more to fry than to broil.

1197. Devil.—The gizzard and rump, or legs, &c., of a dressed turkey, capon, or goose, or mutton or veal kidney, scored, peppered, salted, and broiled, sent up for a relish, being made very hot, has obtained the name of a "devil."

1198. Bacon.—Dr. Kitchiner very justly says :—" The boiling of bacon is a very simple subject to comment upon; but our main object is to teach common cooks the art of dressing com-

mon food in the best manner. Cover a pound of nice streaked bacon with cold water, let it boil gently for three quarters of an hour; take it up, scrape the under side well, and cut off the rind: grate a crust of bread not only on the top, but all over it, as you would ham, put it before the fire for a few minutes, not too long, or it will dry and spoil it. Bacon is sometimes as salt as salt can make it, therefore before it is boiled it must be soaked in warm water for an hour or two, changing the water once; then pare off the rusty and smoked part, trim it nicely on the under side, and scrape the rind as elean as possible."

1199. Ham or Bacon Slices should not be less than one-eighth or more than a quarter of an inch thick, and, for delicate persons, should be soaked in hot water for a quarter of an hour, and then well wiped and dried before broiling. If you wish to curlaslice, roll it up, and put a wooden skewer through it; then in may be dressed in a cheese-toaster or a Dutch oven.

1200. Relishing Rashers of Bacon.-If you have any cold bacon, you may make a very nice dish of it by cutting it into slices about a quarter of an inch thick. Then grate some crust of bread as directed for ham, and powder the slices well with it on both sides; lay the rashers in a cheese-toaster,-they will be browned on one side in about three minutes :-- turn them and do the other. These are a delicious accompaniment to poached or fried eggs :-the bacon, having been boiled first, is tender and mellow.-They are an excellent garnish round veal cutlets, sweetbreads, calf's head hash, green peas, or beans, &c.

1201. Anchovy Sandwiches, made with the above, will be found excellent.

1202. Anchovy Toast is made by spreading anchovy paste upon bread either toasted or fried.

1203. Scotch Porridge.-Fon Four PERSONS.-Boil three pints of water in a clean saucepan, add a tea-

spoonful of salt; mix very gradually, while the water is boiling, one pound of fine oatmeal, stirring constantly, while you put in the meal, with a round stick about eighteen inches long, called a "spirtle." Continue stirring for fifteen minutes ; then pour into soup plates, allow it to cool a little, and serve with sweet milk. Scotch porridge is one of the most nutritive diets that can be given, especially for young persons, on account of the boneproducing elements contained in oatmeal. It is sometimes boiled with milk instead of water, but the mixture is then rather rich for delicate stomachs.

1204. Scotch Brose. — This favourite Scotch dish is generally made with the liquor in which meat has been boiled. Put half a pint of oatmeal into a porringer with a little salt, if there be not enough in the broth,—of which add as much as will mix it to the consistence of hasty pudding or a little thicker, lastly, take a little of the fat that swims on the broth and put it on the porridge, and eat it in the same way as hasty pudding.

1205. Barley Broth, Scotch.-Dr. Kitchiner, from whose "Cook's Oracle,"* we take this receipt, after testing it, says :- "This is a most frugal, agreeable, and nutritive meal. will neither lighten the purse nor lie heavy on the stomach. It will furnish you with a pleasant soup, AND MEAT for eight persons. Wash three-quarters of a pound of Scotch barley in a little cold water; put it in a soup-pot with a shin or leg of beef, of about ten pounds weight, sawn into four pieces (tell the butcher to do this for you); cover it well with cold water : set it on the fire : when it boils, skim it very clean, and put in two onions, of about three ounces weight each ; set it by the side of the fire to simmer very gently for about two hours; then skim all the fat clean off, and put in two heads of celery and a large turnip cut into small squares;

* Published by Messrs. Houlston and Sons, Paternoster-square, London, E.C.

season it with salt, and let it boil for an hour and a half longer, and it will be ready: take out the meat carefully with a slice (and cover it up, and set it by the fire to keep warm), and skim the broth well before you put it in the tureen. Put a quart of the soup into a basin, and about an ounce of flour into a stewpan, and pour the broth to it by degrees, stirring it well together; set it on the fire, and stir it till it boils, then let it boil up, and it is ready. Put the meat in a ragout dish, and strain the sauce through a sieve over the meat; you may put to it some capers, or mineed gherkins, or walnuts, &c. If the beef has been stewed with proper care, in a very gentle manner, and taken up at ' the critical moment when it is just tender,' you will obtain an excellent and savoury meal."

1206. Hotch-Potch for Summer.—Make a stock from the neck or ribs of lamb or mutton, reserving some chops, which cook for a shorter time and serve in the turcen. Chop small, four turnips, four carrots, a few young onions, a little parsley, and one lettuce; boil for one hour. Twenty minutes before they are done, put in a eauliflower cut small, one quart of shelled peas, and a pint of young beans.

1207. Hotch-Potch for Winter.—This can be made of beef or mutton, or, for those who are partial to Scotch cookery, a sheep's head and feet, one pound of old green peas, steeped all the night previously, one large turnip, three carrots, four leeks, a little parsley, all cut small, with the exception of one carrot, which should be grated; add a small bunch of sweet herbs, pepper, and salt. The peas take two hours and a half to cook; the other regetables, two hours; the head, three hours; and the feet, four hours.

1208. Beef Broth may be made by adding vegetables to essence of beef —or you may wash a leg or shin of beef, the bone of which has been well cracked by the butcher; add any trimmings of meat, game, or poultry, heads, necks, gizzards, feet, &c.; cover them with

cold water ; stir the whole up well from the bottom, and the moment it begins to simmer, skim it carefully. Your broth must be perfectly clear and limpid; on this depends the goodness of the soups, sauces, and gravies of which it is the basis. Add some cold water to make the remaining scum rise, and skim it again. When the scum has done rising. and the surface of the broth is quite clear, put in one moderate sized carrot, a head of celery, two turnips, and two onions,-it should not have any taste of sweet herbs, spice, or garlic, &c. ; either of these flavours can easily be added after, if desired,-cover it close, set it by the side of the fire, and let it simmer very gently (so as not to waste the broth) for four or five hours, or more, according to the weight of the meat. Strain it through a sieve into a clean and dry stone pan, and set it in the coldest place you have, if for after use.

1209. Beef Tea.—Beef extract, by adding water, forms the best beef tea or broth for invalids. (See BEEF Extract, par. 1220.)

1210. Clear Gravy Soup -This may be made from shin of beef, which should not be large or coarse. The meat will be found serviceable for the table. From ten pounds of the meat let the butcher cut off five or six from the thick fleshy part, and again divide the knuckle, that the whole may lie compactly in the vessel in which it is to be stewed. Pour in three quarts of cold water, and when it has been brought slowly to boil, and been well skimmed, throw in an ounce and a half of salt, half a large teaspoonful of peppercorns, eight cloves, two blades of mace, a faggot of savoury herbs, a couple of small carrots, and the heart of a root of celery; to these add a mild onion or not, at choice. When the whole has stewed very softly for four hours, probe the large bit of beef, and, if quite tender, lift it out for table; let the soup be simmered from two to three hours longer, and then strain it through a fine sieve, into a clean pan. When it is perfectly cold, clear off every particle of fat: heat a

couple of quarts; stir in, when it boils, half an ounce of sugar, a small tablespoonful of good soy, and twice as much of Harvey's sauce, or, instead of this, of clear and fine mushroom ketchup. If carefully made, the soup will be perfectly transparent, and of good colour and flavour. A thick slice of ham will improve it, and a pound or so of the neck of beef, with an additional pint of water, will likewise enrich its quality. A small quantity of good broth may be made of the fragments of the whole, boiled down with a few fresh vegetables.

1211. Beef Glaze, or Portable Soup, is simply the essence of beef condensed by evaporation. It may be put into pots, like potted meats, or into skins, as sausages, and will keep for many months. If further dried in cakes or lozenges, by being laid on pans or dishes, and frequently turned, it will keep for years, and supply soup at any moment.

1212. Vermicelli Soup. — To three quarts of gravy soup, or stock, add six ounces of vermicelli. Simmer for half an hour; stir frequently.

1213. Vegetable Soup. — Peel and cut into very small pieces three onions, three turnips, one carrot, and four potatoes, put them into a stewpan with a quarter of a pound of butter, the same of lean ham, and a bunch of parsley, pass them ten minutes over a sharp fire; then add a large spoonful of flour, mix well in, moisten with two quarts of broth, and a pint of boiling milk; boil up, keeping it stirred; season with a little salt and sugar, and run it through a hair sieve; put it into another stewpan, boil again, skim, and serve with fried bread in it.

1214. Asparagus Soup.—Two quarts of good beef or veal stock, four onions, two or three turnips, some sweet herbs, and the white parts of a hundred young asparagus,—if old, half that quantity, — and let them simmer till fit to be rubbed through a tammy; strain and season it; have ready the boiled green tops of the asparagus, and add them to the soup.

1215. Carrot Soup.-Scrape and wash half a dozen large carrots; peel off the red outside (which is the only part used for this soup); put it into a gallon stewpan, with one head of celery, and an onion cut into thin pieces ; take two quarts of beef, veal, or mutton broth, or liquor in which mutton or beef has been boiled, as the foundation for this soup. Stock that is equally good may be made by boiling down some cold roast mutton or beef bones. When you have put the broth to the roots, cover the stewpan close, and set it on a slow stove for two hours and a half, when the carrots will be soft enough. At this stage some cooks put in a teacupful of bread-crumbs. Next boil the soup for two or three minutes; rub it through a tammy or hair sieve, with a wooden spoon, and add as much broth as will make it a proper thickness, i.e., almost as thick as pea soup; put it into a clean stewpan, make it hot and serve.

1216. Cock-a-Leekie. — Boil from four to six pounds of good shin of beef well broken, until the liquor sized fowl, with two or three leeks eut in pieces about an inch long, put in pepper and salt to taste, boil slowly about an hour, then put in as many more leeks, and give it three-quarters of an hour longer. A somewhat similar soup may be made of good beef stock, and leeks cut up and put in without a fowl, though this cannot be called Cock-a-Leekie with propriety.

1217. Mince Meat. – Take seven pounds of currants well picked and eleaned; of finely chopped beef suct, and finely chopped apples (Kentish or golden pippins), each three and a half pounds; citron, lemon peel, and orange peel cut small, each half a pound; fine moist sugar, two pounds; mixed spice, an ounce; the rind of four lemons and four Seville oranges; mix well, and put in a deep pan. Mix a bottle of brandy, another of white wine, and the juice of the lemons and oranges that have been grated, together in a basin; pour half over and press down tight with the hand, then add the other half and cover closely. This may be made one year so as to be used the next.

1218. Minced Collops.-Two pounds of good rump steak, chopped very fine; six good-sized onions, also chopped small; put both into a stewpan, with as much water or gravy as will cover the meat; stir it without ceasing till the water begins to boil; then set the stewpan aside, where the collops can simmer, not boil, for threequarters of an hour. Just before serving, stir in a tablespoonful of flour, a little pepper and salt, and boil it up Serve with mashed potatoes once. round the dish. The above quantity will be enough for four persons.

1219. Forcemeat Balls. (For turtle, mock turtle, or made dishes.)-Pound some veal in a marble mortar, rub it through a sieve with as much of the udder as you have veal, or about a third of the quantity of butter: put some bread-crumbs into a stewpan, moisten them with milk, add a little chopped parsley and shalot, ruh them well together in a mortar, till they form a smooth paste ; put it through a sieve, and when cold, pound, and mix all together, with the yolks of three eggs boiled hard; season the mixture with salt, pepper, and curry powder, or cayenne; add to it the yolks of two raw eggs, rub it well together, and make it into small balls which should be put into the soup or hash, as the case may be, ten minutes before it is ready.

1220. Beef Extract (AS RECOM-MENDED BY BARON LIEBEG).—Take a pound of good juicy beef from which all the skin and fat has been cut away, chop it up like sausage meat; mix it thoroughly with a pint of cold water, place it on the side of the stove to heat very slowly, and give it an occasional stir. It may stand two or three hours before it is allowed to simmer, and will then require but fifteen minutes of gentle boiling. Salt should be added when the boiling commences, and this,

Diaitized by Microsoft ®

for invalids in general, is the only seasoning required. When the extract is thus far prepared, it may be poured from the meat into a basin, and allowed to stand until any particles of fat on the surface can be skimmed off, and the sediment has subsided and left the soup quite clear, when it may be poured off gently, heated in a clean saucepan, and served. The scum should be well cleared as it accumulates.

1221. Potted Beef.-Take three or four pounds, or any smaller quantity, of lean beef, free from sinews, and rub it well with a mixture made of a handful of salt, one ounce of saltpetre, and one ounce of coarse sugar; let the meat lie in the salt for two days, turning and rubbing it twice a day. Put it into a stone jar with a little beef gravy, and cover it with a paste to keep it close. Bake it for several hours in a very slow oven till the meat is tender ; then pour off the gravy, which should be in a very small quantity, or the juice of the meat will be lost; pound the meat, when cold, in a marble mortar till it is reduced to a smooth paste, adding by degrees a little fresh butter melted. Season it as you proceed with pepper, allspice, nutmeg, pounded mace, and cloves, or such of these spices as are thought agreeable. Some flavour with anchovy, ham, shalots, mustard, wine, flavoured vinegar, ragout powder, curry powder, &e., according to taste. When it is thoroughly beaten and mingled together, press it closely into small shallow pots, nearly full, and fill them up with a layer a quarter of an inch thick of clarified butter, and tie them up with a bladder. or sheet of Indian rubber. They should be kept in a cool place.

1222. Strasburg Potted Meat. —Take a pound and a half of rump of beef, cut into dice, and put it in an earthen jar, with a quarter of a pound of butter at the bottom; tie the jar close up with paper, and set over a pot to boil; when nearly done, add cloves, mace, allspice, nutmeg, salt, and cayenne pepper to taste; then boil till tender, and let it get cold. Pound the meat, with four anchovies washed and boned; add a quarter of a pound of oiled butter, work it well together with the gravy, warm a little, and add cochineal to colour. Then press into small pots, and pour melted mutton suet over the top of each.

1223. Brown Stock.—Put five pounds of shin of beef, three pounds of knuckle of veal, and some sheep's trotters or cow-heel into a closelycovered stewpan, to draw out the gravy very gently, and allow it to become nearly brown. Then pour in sufficient boiling water to entirely cover the meat, and let it boil up, skimming it frequently; seasoning it with whole peppers, salt, and roots, herbs, and vegetables of any kind. That being done, let it boil gently five or six hours, pour the broth off from the meat, and let it stand during the night to cool. The following morning take off the scum and fat, and put it away in a stone jar for further use.

1224. Brown Stock may be made from all sorts of meat, hones, remnants of poultry, game, &c. The shin of beef makes an excellent stock.

1225. Brown Gravy. — Three onions sliced, and fried in butter to a nice brown; toast a large thin slice of bread until quite hard and of a deep brown. Take these, with any piece of meat, bone, &c., and some herbs, and set them on the fire, with water according to judgment, and stew down until a rich and thick gravy is produced. Season, strain, and keep cool.

1226. Goose or Duck Stuffing. —Chop very fine about two ounces of onion, of green sage leaves about an ounce (both unboiled), four ounces of bread-crumbs, a bit of butter about as big as a walnut, &c., the yolk and white of an egg, and a little pepper and salt; some add to this a minced apple.

1227. Bacon is an extravagant article in housekeeping; there is often twice as much dressed as need be; when it is sent to table as an accompaniment to boiled poultry or yeal, a pound and

a half is plenty for a dozen people. A good German sansage is a very econouical substitute for bacon; or fried pork sausage.

1228. Culinary Economy.-The English, generally speaking, are very deficient in the practice of culinary economy; a French family would live well on what is often wasted in an English kitchen: the bones, dripping, pot-liquor, remains of fish, vegetables, &c., which are too often consigned to the grease-pot or the dust-heap, espesially where pigs or fowls are not kept, might, by a very triffing degree of management on the part of the cook, or mistress of a family, be converted into sources of daily support and comfort, at least to some poor pensioner or other, at an expense that even the miser could scarcely grudge.

1229. Calf's Head Pie.-Boil the head an hour and a half, or rather more. After dining from it, cut the remaining meat off in slices. Boil the bones in a little of the liquor for three hours : then strain it off, let it remain till next day, and then take off the fat. Tomake the Pie .- Boil two eggs for five minutes; let them get cold, then lay them in slices at the bottom of a piedish, and put alternate layers of meat and jelly, with pepper and chopped lemon also alternately, till the dish is full; cover with a crust and bake it. Next day turn the pie out upside down.

1230. Sea Pie.—Make a thick pudding crust, line a dish with it, or what is better, a cake-tin; put a layer of sliced onions, then a layer of salt beef cut in slices, a layer of sliced potatoes, a layer of pork, and another of onions; strew pepper over all, cover with a crust, and tie down tightly with a cloth previously dipped in boiling water and floured. Boil for two hours, and serve hot in a dish.

1231. Rump-Steak Pie.—Cut three pounds of rump-steak (that has been kept till tender) into pieces half as big as your hand, trim off all the skin, sinews, and every part which has not indisputable pretensions to be eaten,

and beat them with a chopper. Chop very fine half a dozen shalots, and add to them half an ounce of pepper and salt mixed : strew some of the seasoning at the bottom of the dish, then a layer of steak, then some more of the seasoning, and so on till the dish is full; add half a gill of mushroom ketchup, and the same quantity of gravy, or red wine; cover it as in the preceding receipt, and bake it two hours. Largo oysters, parboiled, bearded, and laid alternately with the steaks-their liquor reduced and substituted instead of the ketchup and wine, will impart a delicious flavour to the pie.

1232. Raised Pies .- Put two pounds and a half of flour on the pasteboard,-and set on the fire, in a saucepan, three quarters of a pint of water, and half a pound of good lard. When the water boils, make a hole in the middle of the flour, pour in the water and lard by degrees, gently incorporating the flour with a spoon, and when it is well mixed, knead it with your hands till it becomes stiff; dredge a little flour to prevent it sticking to the board, or you cannot make it look Roll the dough with your smooth. hands-the rolling-pin must not be used-to about the thickness of a quart pot; leave a little for the covers, and eut the remainder into six circular discs. Take each of these pieces in succession; put one hand in the middle, and keep the other close on the outside till you have worked it either into an oval or a round shape. Have your meat ready cut, and seasoned with pepper and salt ; if pork, cut it in small slices-the griskin is the best for pasties: if you use mutton, cut it in very neat cutlets, and put them in the pies as you make them; roll out the covers with the rolling-pin, and cut them to the size of the pies, wet them round the edge, put them on the pie. Then press the paste of each pie and its cover together with the thumb and finger, and lastly, nick the edge all round with the back of a knife, and bake them an hour and a half.

1233. Wild Duck, To Dress.— The birds are roasted like common ducks, but without stuffing, and with a rather less allowance of time for For example, a full-sized cooking. duck will take from three-quarters of an hour to an hour in roasting, but a wild duck will take from forty to fifty minutes. Before carving the knife should be drawn longitudinally along the breast, and upon these a little cavenne pepper must be sprinkled, and a lemon squeezed. They require a good made gravy, as described below. They are excellent half roasted and hashed in a good gravy made as follows :--

1234. Sauce for Wild Duck.— Simmer a teacupful of port wine, the same quantity of good gravy, a small shalot, with pepper, nutmeg, mace, and salt to taste, for about ten minutes; put in a bit of butter and flour; give it all one boil, and pour it over the birds, or serve in a sauce tureen.

1235. Widgeon and Teal, To Dress.—These birds may be roasted or half roasted and hashed, according to the directions given for wild duck, and served up with a sauce or gravy made in precisely the same way. A widgeon will take as long to roast as a wild duck, but a teal, being a smaller bird, will take only from twenty to thirty minutes.

1236. Roast Duck .- Put into the body of the bird a seasoning of parboiled onions mixed with finelychopped sage, salt, pepper, and a slice Place it before a brisk fire, of butter. but not sufficiently near to be scorched ; baste it constantly, and when the breast is well plumped, and the steam from it draws towards the fire, dish and serve it quickly, with a little good brown gravy poured round them, and also some in a gravy tureen. Young ducks will take about half an hour to roast ; fullsized ones from three-quarters of an hour to an hour.

1237. Roast Partridge.—Let the bird hang as long as it can be kept without being offensive. Pick it carefully, and singe it; wipe the inside thoroughly with a clean cloth, truss it with the head turned under the wing, and the legs drawn close together, but not crossed. Flour partridges prepared in this manner when first laid to the fire, and baste them plentifully with butter. Serve them with bread sauce and good brown gravy.

1238. Partridge Pudding .--Skin a brace of well-kept partridges, and cut them into pieces; line a deep basin with suet crust, and lay in the pieces, which should be rather highly seasoned with white pepper and cayenne, and moderately with salt. Pour in water for the gravy, close the pudding carefully, and boil it for three hours or three hours and a half. When mushrooms are plentiful, put a layer of buttons or small mushrooms, cleaned as for pickling, alternately with a layer of partridge in filling the pudding. The crust may be left untouched and merely emptied of its contents, where it is objected to, or a richer crust made with butter may be used instead of the ordinary suet crust.

1239. Roast Ptarmigan.—The ptarmigan, which is either a variety of grouse or grouse in its winter plumage, and black game, when roasted, are cooked in precisely the same manner as grouse.

1240. Roast Grouse.—Truss the birds in the same manner as pheasants, and set down before a brisk fire. When nearly ready—they will be done in from twenty to twenty-five minutes —baste well with butter and sprinkle with flour in orler to froth them, and send to table with some good brown gravy and some fried bread crumbs and bread sauce. These accompaniments should be served in different sauce tureens.

1241. To Truss and Roast a Pheasant.—The following method of trussing a pheasant—which applies equally to partridges, grouse, &c., and to fowls, guineafowls, &c.—is prescribel by Francatellin in his "Cook's Guide" :- " Rub the scaly cuticle off the legs with a cloth; trim away the claws and spurs; cut off the neck close up to the back, leaving the skin of the breast entire ; wipe the pheasant clean and truss it in the following manner, viz. :--Place the pheasant upon its breast, run a trussing needle and string through the left pinion (the wings being removed); then turn the bird over on its back, and place the thumb and forefinger of the left hand across the breast. holding the legs erect; thrust the needle through the middle joint of both thighs, draw it out and then pass it through the other pinion, and fasten the strings at the back; next pass the needle through the hollow of the back, just below the thighs, thrust it again through the legs and body and tie the strings tightly; this will give it an appearance of plumpness." Roast and send to table in the same manner, and with the same accompaniments as directed for Roast Partridge (par. 1237.)

1242. Cold Partridge Pie .--Bone as many partridges as the size of pie to be made may require. Put a whole raw truffle, peeled, into each partridge, and fill up the remaining space in each bird with good forcemeat. Make a raised crust; lay a few slices of yeal in the bottom, and a thick layer of forcemeat; then the partridges, and four truffles to each partridge; then cover the partridges and truffles over with sheets of bacon, cover the pie in, and finish it. It will take four hours baking. Cut two pounds of lean ham (if eight partridges are in the pie) into very thin slices, put it in a stewpan along with the bones and giblets of the partridges, and any other loose giblets that are at hand, an old fowl, a faggot of thyme and parsley. a little mace, and about twenty-four shalots : add about a pint of stock. Set the stewpan on a stove to simmer for half an hour, then put in three quarts of good stock; let it boil for two hours. then strain it off, and reduce the liquid to one pint; add sherry wine to it, and put aside till the pie is baked. When the | mix with some pepper, and place in the

pie has been out of the oven for half an hour, boil the residue strained from the bones &c., of the partridges, and put it into the pie. Let it stand for twenty-four hours before it is eaten .- Do not take any of the fat from the pie, as that is what preserves it. A pie made in this manner will be eatable for three months after it is cut ; in short, it cannot spoil in any reasonable time. All cold pies are made in this manner. Either poultry or game, when put into a raised crust, and intended not to be eaten until cold. should be boned, and the liquor that is to fill up the pie made from the bones. &c.

1243.Veal Pie.-Take some of the middle or scrag of a small neck : season it with pepper and salt, and put to it a few pieces of lean bacon or ham. If a high seasoning is required, add mace, cayenne, and nutmeg to the salt and pepper, and forcemeat and egg balls, truffles, morels, mushrooms, sweetbreads cut into small bits, and cocks' combs blanched, can form part of the materials, if liked, but the pie will be very good without them. Have a rich gravy to pour in after baking.

1244. Mutton Pie .-- The following is a capital family dish :--Cut mutton into pieces about two inches square, and half an inch thick; mix pepper, pounded allspice, and salt together, dip the pieces in this; sprinkle stale bread-crumbs at the bottom of the dish; lay in the pieces, strewing the crumbs over each layer ; put a piece of butter the size of a hen's egg at the top; add a wineglassful of water, and cover in, and bake in a moderate oven rather better than an hour. Take ar onion, chopped fine ; a faggot of herbs; half an anchovy; and add to it a little beef stock or gravy; simmer for a quarter of an hour; raise the crust at one end, and pour in the liquor-not the thick part. (See POTATO PIE, par. 1118).

1245. Seven-Bell Pasty .--Shred a pound of suet fine, cut salt pork into dice, potatoes and onions small, rub a sprig of dried sage up fine;

corner of a square piece of paste; turn over the other corner, pinch up the sides, and bake in a quick oven. If any bones, &c., remain from the meat, season with pepper and sage, place them with a gill of water in a pan, and bake with the pasty; when done, strain and pour the gravy into the centre of the pasty.

1246. Apple Fie.—Pare, core, and quarter the apples; boil the cores and parings in sugar and water; strain off the liquor, adding more sugar; grate the rind of a lemon over the apples, and squeeze the juice into the syrup; mix half a dozen cloves with the fruit, put in a piece of butter the size of a walnut; cover with puff paste.

1247. Cup in a Pie-Dish.—The custom of placing an inverted cup in a fruit pie, is to retain the juice while the pie is baking in the oven, and prevent its boiling over. When the cup is first put in the dish it is full of cold air, and when the pie is placed in the oven, this air will expand by the heat and fill the cup, and drive out all the juice and a portion of the present air it contains, in which state it will remain until removed from the oven, when the air in the cup will condense, and occupy a very small space, leaving the remainder to be filled with juice; but this does not take place till the danger of the juice boiling over is passed.

1248. Excellent Paste for fruit or meat pies may be made with twothirds of wheat flour, one-third of the flour of boiled potatoes, and some butter or dripping; the whole being brought to a proper consistence with warm water, and a small quantity of yeast or baking powder added when lightness is dwired. This will also make very pleasant cakes for breakfast, and may be made with or without spices, fruits, &c.

1249. Pastry for Tarts, &c. — Take of flour one pound; baking powder, three teaspoonfuls; butter, six ounces; water, enough to bring it to the consistence required.

1250. When much Pastry

is made in a house, a quantity of fine flour should be kept on hand, indry jars, and quite secured from the air, as it makes lighter pastry and bread when kept a short time, than when fresh ground.

1251. My Wife's Little Suppers.

1252. Meat Cakes.—Take any cold meat, game, or poultry (if underdone, all the better), mince it fine, with a little fat bacon or ham, or an anchovy ; season it with pepper and salt; mix well, and make it into small cakes three inches long, an inch and a half wide, and half an inch thick; fry these a light brown, and serve them with good gravy, or put into a mould, and boil or bake it. Bread-crumbs, hard yolks of eggs, onions, sweet herbs, saroury spices, zest, curry-powder, or any kind of forcemeat may be added to these meat cakes.

1253. Oyster Patties.-Roll out puff paste a quarter of an inch thick, ~ cut it into squares with a knife, sheet eight or ten patty pans, put upon each a bit of bread the size of half a walnut : roll out another layer of paste of the same thickness, cut it as above, wet the edge of the bottom paste, and put on the top; pare them round to the pan, and notch them about a dozen times with the back of the knife, rub them lightly with yolk of egg, bake them in a hot oven about a quarter of an hour : when done, take a thin slice off the top, then with a small knife, or spoon, take out the bread and the inside paste, leaving the outside quite entire; then parboil two dozen of large oysters, strain them from their liquor, wash, beard, and cut them into four ; put them into a stewpan with an ounce of butter rolled in flour, half a gill of good cream, a little grated lemon peel, the oyster liquor, free from sediment, reduced by boiling to one-half, some cayenne pepper, salt, and a teaspoonful of lemon juice; stir it over a fire five minutes, and fill the patties.

1254. Lobster Patties .- Prepare

the patties as in the last receipt. Take a hen lobster already boiled; pick the meat from the tail and claws, and chop it fine; put it into a stewpan with a little of the inside spawn pounded in a mortar till quite smooth, an ounce of fresh butter, half a gill of cream, and half a gill of veal consommé, cayenne pepper, and salt, a teaspoonful of essence of anchovy, the same of lemon juice, and a tablespoonful of flour and water ; stew for five minutes.

1255. Egg and Ham Patties.—Cut a slice of bread two inches thick, from the most solid part of a stale quartern loaf: have ready a tin round cutter, two inches in diameter; cut out four or five pieces, then take a cutter two sizes smaller, press it nearly through the larger pieces, then remove with a small knife the bread from the inner circle : have ready a large stewpan full of boiling lard; fry the discs of bread of a light brown colour, drain them dry with a clean cloth, and set them by till wanted ; then take half a pound of lean ham, mince it small, add to it a gill of good brown sauce ; stir it over the fire a few minutes, and put to it a small quantity of cayenne pepper and lemon juice : fill the shapes with the mixture, and lay a poached egg upon each.

1256. Veal and Ham Patties.— Chop about six ounces of ready-dressed lean veal, and three ounces of ham, very small; put it into a stewpan with an ounce of butter rolled in flour, half a gill of cream, half a gill of veal stock, a little grated nutneg and lemon peel, some cayenne pepper and salt, a spoonful of essence of ham, and lemon juice, and stir it over the fire some time, taking care it does not burn.

1257. Puff Paste.—To a pound and a quarter of sifted flour, rub gently in with the hand half a pound of fresh butter, mix up with half a pint of spring water, knead it well, and set it by for a quarter of an hour; then roll it out thin, lay on it in small pieces three quarters of a pound more of butter, throw on it a little flour, double it up in folds, and roll it out thin three times, and set it by for about an hout in a cold place. Or, if a more substantial and savoury paste be desired, use the following :--

1258. Paste for Meat or Savonry Pies.—Sift two pounds of fine flour to a pound and a half of good salt butter, break it into small pieces, and wash it well in cold water; rub gently together the butter and flour, and mix it up with the yolks of three eggs, beat together with a spoon, and nearly a pint of spring water; roll it out, and double it in folds three times, and it is ready.

1259. Chicken and Ham Patties. —Use the white meat from the breast of the chickens or fowls, and proceed as for veal and ham patties.

1260. Prime Beef Sausages.-Take a pound of lean beef, and half a pound of suet, remove the skin, chop it fine as for mince collop, then beat it well with a roller, or in a marble mortar, till it is all well mixed and will stick together; season highly, and make into flat round cakes, about an inch thick, and shaped with a cup or saucer, and fry of a light brown. The sausages should be served up on boiled rice, as for curry, if for company, you may do them with eggs and bread-crumbs; but they are quite as good without. Or they may be rolled in puff or pie paste, and baked.

1261. Potato Puffs. - Take cold roast meat, either beef, or mutton, cr veal and ham, clear it from the gristle, cut it small, and season with pepper, salt, and pickles, finely minced. Boil and mash some potatoes, and make them into a paste with one or two cggs ; roll out the paste, with a dust of flour, cut it round with a saucer, put some of your seasoned meat on one half, and fold the other half over it like a puff; pinch or nick it neatly round, and fry of a light brown. This is an elegant method of preparing meat that has been dressed before.

1262. Fried Eggs and Minced Ham or Bacon.- Choose some very fine bacon streaked with a good deal of lean;

cut this into very thin slices, and afterwards into small square pieces ; throw them into a stewpan and set it over a gentle fire, that they may lose some of their fat. When as much as will freely come is thus melted from them, lav them on a warm dish. Put into a stewpan a ladleful of melted bacon or lard; set it on a stove; put in about a dozen of the small pieces of bacon, then incline the stewpan and break in an egg. Manage this carefully, and the egg will presently be done: it will be very round, and the little dice of bacon will stick to it all over, so that it will make a very pretty appearance. Take care the yolks do not harden. When the egg is thus done, lay it carefully on a warm dish, and do the others.

1263. Fish Cake .- Take the meat from the bones of any kind of cold fish, and put the bones with the head and fins into a stewpan with a pint of water, a little salt, pepper, an onion, and a faggot of sweet herbs, to stew for gravy. Mince the meat, and mix it well with crumbs of bread and cold potatoes, equal parts, a little parsley and seasoning. Make into a cake, with the white of an egg, or a little butter or milk; sgg it over, and cover with bread crumbs, then fry a light brown. Pour the gravy over, and stew gently for fiftcen minutes, stirring it carefully twice or thrice. Serve hot, and garnish with slices of lemon, or parsley. These cakes afford a capital relish from scraps of cold fish. Housekeepers who would know how to economise all kinds of nutritious fragments, should refer to the "Family Save-all," which supplies a complete course of "Secondary Cookery."*

1264.—Marbled Goose.—The following is suitable for larger supper parties, or as a stock dish for families where visitors are frequent; it is also excellent for breakfasts, or for picnics:—Take a fine mellow ox-tongue

* Published by Houlston and Sons, Paternoster-square, London, E.C. Price 2s. 6d.

out of pickle, cut off the root and horny part at the tip, wipe dry, and boil till it is quite tender. Then peel it, cut a deep slit in its whole length, and lay a fair proportion of the following mixture within it :- Mace half an ounce, nutmeg half an ounce, cloves half an ounce, salt two tablespoonfuls, and twelve Spanish olives. The olives should be stoned, and all the ingredients well pounded and mixed together. Next take a barn-door fowl and a good large goose, and bone them. Put the tongue inside the fowl, rub the latter outside with the seasoning, and having ready some slices of ham divested of the rind, wrap them tightly round the fowl. Put the fowl and its wrapping of ham inside the goose, with the remainder of the seasoning, sew it up, and make all secure and of natural shape with a piece of new linen and tape. Put it in an earthen pan or jar just large enough to hold it, with plenty of clarified butter, and bake it for two hours and a half in a slow oven : then take it out, and when cold take out the goose and set it in a sieve ; take off the butter and hard fat, which put by the fire to melt, adding, if required, more clarified butter. Wash and wipe out the pan, put the bird again into it. and take care that it is well covered with the warm butter ; then tie the jar down with bladder and leather. It will keep thus for a long time. When wanted for the table the jar should be placed in a tub of hot water, so as to melt the butter, the goose then can be taken out, and sent to table cold.

1265. Oyster Pie.—The following directions may be safely relied upon. Take a large dish, butter it, and spread a rich paste over the sides and round the edge, but not at the bottom. The oysters should be fresh, and as large and fine as possible. Drain off part of the liquor from the oysters. Put them into a pan, and season them with pepper, salt, and spice. Stir them well with the seasoning. Have ready the yolks of some hard-boiled egg., chopped fine, and the grated bread.

Pour the oysters (with as much of their liquor as you please) into the dish that has the paste in it. Strew over them the chopped egg and grated bread. Roll out the lid of the pie, and put it on, crimping the edges handsomely. Take a small sheet of paste, eut it into a square, and roll it up. Cut it with a sharp knife into the form of a double Make a slit in the centre of the tulip. upper crust, and stick the tulip in it. Cut out eight large leaves of paste, and lay them on the lid. Bake the pie in a quick oven.

1266. Salad .- The mixing of salad is an art which it is easy to attain with The main point is to incorporate care. the several articles required for the salad, and to serve up at table as fresh as possible. The herbs should be "morning gathered," and they will be much refreshed by laying an hour or two in spring water. Careful picking, and washing, and drying in a cloth, in the kitchen, are also very important, and the due proportion of each herb requires attention. The sauce may be thus prepared :---Boil two eggs for ten or twelve minutes, and then put them in cold water for a few minutes, so that the yolks may become quite cold and hard. Rub them through a coarse sieve with a wooden spoon, and mix them with a tablespoonful of water or cream, and then add two tablespoonfuls of fine flask oil, or melted butter; mix, and add by degrees a teaspoonful of salt, and the same quantity of mustard; mix till smooth, and then incorporate with the other ingredients about three tablespoonfuls of vinegar. Pour this sauce down the side of the salad bowl, but do not stir up the salad till wanted to be eaten. Garnish the top of the salad with the white of the eggs, cut in slices; or these may be arranged in such manner as to be ornamental on the table. Some persons may fancy they are able to prepare a salad without previous instruction, but, like everything else, a little knowledge in this case is not thrown away.

1267. French Mode of Drecsing

Salad.—Fill the salad bowl with lettuce and small salading, taking care not to cut up the lettuce into too small strips. Sprinkle with salt and pepper, and, if liked, drop some mustard, mixed thin, over the salad, and strew a little moist sugar over it. Then pour over the whole three tablespoonfuls of good salad oil and one of Orleans vinegar, and turn over the lettuce lightly with a salad spoon and fork, that every portion of it may be brought into contact with the mixture. This mode of preparing a salad is far more expeditious than the ordinary way.

1268. Salad Mixture in Verse.

Two large potatoes, passed through kitchen sieve,

Unwonted softness to the salad give; Of mordant nustard add a single spon— Distrust the condiment which bites so soon; But deem it not, thou man of herbs, a fault To add a double quantity of salt;

Three times the spoon with oil of Lucca crown,

And once with vinegar procured from town. True flavour needs it, and your poet begs The pounded yellow of two well-boiled eggs; Let onlon atoms lurk within the bowl, And, scaree suspected, animate the whole; And lastly, on the favoured compound toss A magic teaspoon of anchovy sauce;

Then, though green turtle fail, though venison's tough,

And ham and turkey be not boiled enough Serenely full, the epicure may say,-

"Fate cannot harm me-I have dined today."

1269. Apple Puddings.—One pound of flour, six ounces of very finely minced beef suet; roll thin, and fill with one pound and a quarter of boiling apples; add the grated rind and strained juice of a small lemon, tie it in a cloth; boil for one hour and twenty minutes, or longer. A small slice of fresh butter stirred into it when it is sweetened will be an acceptable addition; grated nutmeg, or cinnamon in fine powder, may be substituted for lemon rind. For a richer pudding use half a pound of butter for the crust, and add to the apples a spoonful or two of orange or quince marmalade.

1270. Boston Apple Pudding. —Peel and core one dozen and a half of good apples; cut them small; put them into a stewpan with a little water, cinnamon, two cloves, and the peel of a lemon; stew over a slow fire till soft; sweeten with moist sugar, and pass it through a hair sieve; add the yolks of four eggs and one white, a quarter of a pound of good butter, half a nutmeg, the peel of a lemon grated, and the juice of one lemon; beat well together; line the inside of a pie-dish with good puff paste; put in the pudding, and bake half an hour.

1271. Bread Pudding.— Unfermented brown bread, two ounces; milk, half a pint; one egg; sugar, quarter of an ounce. Cut the bread into slices, and pour the milk over it boiling hot; let it stand till well soaked, and stir in the egg and sugar, well beaten, with a little grated nutmeg; and bake or steam for one hour.

1272. Plum Pudding.—Take of flour, one pound; three teaspoonfuls of baking powder; beef suet, eight ounces; currants, eight ounces; nutmeg and orange peel, grated fine, quarter of an ounce; three eggs. To be boiled or steamed four hours.

1273. Cabinet Pudcing .- Cut three or four muffins in two, pour over them boiling milk sufficient to cover them, cover them up until they are tender. Make a rich custard with the yolks of eight eggs and the whites of four, a pint of cream, a quarter of a pound of loaf sugar, an ounce of almonds, blanched and cut, lemon peel and nutmeg grated, and a glass of ratafia or brandy, and add to the soaked muffins. Butter a tin mould for boiling-for baking, a dish. Put a layer of dried cherries, greengages, apricots, or French plums ; cover with the mixture, adding fruit and mixture alternately, until the mould or dish is quite full. Boil an hour, and serve with wine saure. In

boiling this pudding it should be placed in a stewpan with only water enough to reach half way up the mould. If for baking, it will not take so long. Lay a puff paste round the edges of the dish.

1274. Elegant Bread Pudding. —Take light white bread, and cut it in thin slices. Put into a pudding shape a layer of any sort of preserve, then a slice of bread, and repeat until the mould is almost full. Pour over all a pint of warm milk, in which four beaten eggs have been mixed; cover the mould with a piece of linen, place it in a saucepan with a little boiling water, let it boil twenty minutes, and serve with pudding sauce.

1275. Economical Family Pudding.—Bruise with a wooden spoon, through a cullender, six large or twelve middle-sized boiled potatoes; beat four eggs, mix with a pint of good milk, stir in the potatoes; sugar and seasoning to taste; butter the dish; bake half an hour. A little Scotch marmalade makes a delicious accompaniment.

1276. Batter Pudding.—Tako of flour, four ounces; a teaspoonful of baking powder; a little sugar, and one egg. Mix with milk to a thin batter, and bake in a well-buttered tin, in a brisk oven, half an hour. A few currants may be strewed in the bottom of the tin if preferred.

1277. Batter Pudding, Baked or Boiled.—Six ounces of fine flour, a little salt, and three eggs; beat well with a little milk, added by degrees until it is the thickness of cream; put into a buttered dish; bake threequarters of an hour; or if boiled put it into a buttered and floured basin, tied over with a cloth; boil one hour and a half or more.

1278. Half-Pay Pudding.— Four ounces of each of the following ingredients, viz., suet, flour, currants, raisins, and bread-crumbs; two tablespoonfuls of treacle, half a pint of milk—all of which must be well mixed together, and boiled in a mould, for four hours.

198 FALSEHOOD, LIKE A NETTLE, STINGS THOSE WHO MEDDLE WITH IT.

1279. Fig Pudding. — Threequarters of a pound of grated bread, half a pound of best figs, six ounces of suet, six ounces of moist sugar, a teacupful of milk, and a little nutmeg. The figs and suet must be chopped very fine. Mix the bread and suet first, then the figs, sugar, and nutmegs, one egg beaten well, and lastly the milk. Boil in a mould four hours. To be eaten with sweet sauce.

1280. Plain Suet Pudding.-Take of flour, one pound and a half; bicarbonate of soda, three drachms; or' two teaspoonfuls of baking powder; beef suet, four ounces; powdered ginger, half a drachm; water or milk, one pint. Mix according to the directions given for the tea cake (par. 2099) and boil or steam for two hours.

1281. Barley Pudding.-Take a guarter of a pound of Scotch or pearl barley. Wash, and simmer it in a small quantity of water; pour off the water, and add milk and flavouring as for rice puddings. Beat up with sugar and nutmeg, and mix the milk and barley in the same way. It may be more or less rich of eggs, and with or without the addition of butter, cream, or marrow. Put it into a buttered deep dish, leaving room for six or eight ounces of currants, and an ounce of candied peel, cut up fine, with a few apples cut in small pieces. An hour' will bake it.

1282. Carrot Pudding.—Grate a raw red carrot; mix with double the weight of bread-erumbs or biscuit, or with the same weight of each: to a pound and a half of this mixture, put a pint of new milk or cream, or half a pint of each, four or six ounces of clarified butter, three or four eggs well. beaten, sugar to taste, a little nutmeg, and a glass of brandy; line. or edge a dish with puff paste; pour in the mixture; put slices of candied lemon or orange peel on the top, and bake in a moderately hot oven.

1283. Potato Pudding. — Boil mealy potatoes in their skins, according to the rule laid down (par. 1104), skin

and mash them with a little milk, pepper and salt : this will make a good pudding to bake under roast meat. With the addition of a bit of butter, an egg. milk, pepper, and salt, it makes an excellent batter for a meat pudding baked. Grease a baking dish; put a layer of potatoes, then a layer of meat cut in bits, and seasoned with pepper, salt, a little allspice, either with or without chopped onions; a little gravy of roast meat is a great improvement : then put another layer of potatoes, then meat, and cover with potatoes. Put a buttered paper over the top, to prevent it from being burnt, and bake it from an hour to an hour and a half.

1284. Almond Pudding. - A large cupful of finely-minced beef suet, a teacupful of milk, four ounces of bread-crumbs, four ounces of wellcleaned currants, two ounces of almonds, half a pound of stoned raisins, three well-beaten eggs, and the whites of other two ; sugar, nutmeg, and cinnamon, and a small glass of rum. Butter a shape, and place part of the raisins neatly in rows. Blanch the almonds; reserve the half of them to be placed in rows between the raisins just before serving. Mix all the remaining ingredients well together, put into the shape, and boil three hours.

1285. Sauce for Almond Pudding.—One teaspoonful of milk, and two yolks of eggs well beaten, and some sugar; place on the fire and stir till it *just comes to the boil*: then let it cool. When lukewarm, stir into it a glass of sherry or currant wine, and serve in a sauce tureen. This sauce is a great improvement to raisin pudding.

1286. Peas Pudding. — Dry a pint or quart of split peas thoroughly before the fire; then tie them up loosely in a cloth, put them into warm water, boil them a couple of hours, or more, until quite tender; take them up, beat them well in a dish with a little salt, the yolk of an egg, and a bit of butter. Make it quite smooth, tie it up again in a cloth, and boil it an hcurlonger. This is highly nourishing.

1287. Apple Dumplings. -Paste the same as for apple pudding, divide into as many pieces as dumplings are required ; peel and core the apples ; roll out your paste large enough; put in the apples; close the dumplings, tie each in a cloth very tightly. Boil them one hour; when you take them up, dip them quickly in cold water, and put them in a cup while you untie them; they will turn out without breaking.

1288. Rice Dumplings.-Pick and wash a pound of rice, and boil it gently in two quarts of water till it becomes dry-keeping the pot well covered, and not stirring it. Then take it off the fire, and spread it out to cool on the bottom of an inverted sieve, loosening the grains lightly with a fork, that all the moisture may evaporate. Pare a dozen pippins, or some large juicy apples, and scoop out the core; then fill up the cavity with marmalade, or with lemon and sugar. Cover every apple all over with a thick coating of the boiled rice. Tie up each in a sepa-rate cloth, and put them into a pot of cold water. They will require about an hour and a quarter after they begin to boil, perhaps longer.

1289. Boiled Custard. - Boil half a pint of new milk, with a piece of lemon peel, two peach leaves, half a stick of cassia, a few whole allspice, from four to six ounces of white sugar. Cream may be used instead of milk; beat the yolks and white of four eggs, strain the milk through coarse muslin, or a hair sieve; then mix the eggs and milk very gradually together, and stir it well from the bottom, on the fire, till it thickens.

1290. Baked Custard.-Boil in a pint of milk a few coriander seeds, a little cinnamon and lemon peel; sweeten with four ounces of loaf sugar, mix with it a pint of cold milk; beat eight eggs for ten minutes; add the other ingredients ; pour it from one pan into another six or eight times, strain through a sieve ; let it stand ; skim the froth from the top, pour it into earthen

cups, and bake immediately in a hot oven till they are of a good colour; ten minutes will be sufficient.

1291. French Batter. - Two ounces of butter cut into bits, pour on it less than a quarter of a pint of water boiling; when dissolved, add threequarters of a pint of water cold, so that it shall not be quite milk warm ; mix by degrees smoothly with twelve ounces of fine dry flour and a small pinch of salt, if the batter be for fruit fritters, but with more if for meat or vegetables. Before used, stir into it the whites of two eggs beaten to solid froth; previously to this, add a little water if too thick. This is excellent for frying vegetables, and for fruit fritters.

1292. A Black Man's Recipe to Dress Rice .- Wash him well. much wash in cold water, the rice flour make him stick. Water boil all ready very fast. Throw him in, rice can't burn, water shake him too much. Boil quarter of an hour or little more ; rub one rice in thumb and finger, if all rub away him quite done. Put rice in cullender, hot water run away; pour cup of cold water on him, put back rice in saucepan, keep him covered near the fire, then rice all ready. Eat him up!

1293. Yellow Rice .-- Take one pound of rice, wash it clean, and put it into a saucepan which will hold three quarts ; add to it half a pound of currants picked and washed, one quarter of an ounce of the best turmeric powder, previously dissolved in a cupful of water, and a stick of cinnamon ; pour over them two quarts of cold water, place the saucepan uncovered on a moderate fire, and allow it to boil till the rice is dry, then stir in a quarter of a pound of sugar, and two ounces of butter: cover up, and place the pan near the fire for a few minutes, then mix it well and dish up. This is a favourite dish with the Japanese, and will be found excellent as a vegetable with roast meat, poultry, &c. It also forms a capital pudding, which may be Digitized by Microsoft®

improved by the addition of raisins, and a few blanched almonds.

1294. Boiled Rice for Curry.— Put the rice on in cold water, and let it come to a boil for a minute or so: strain it quite dry, and lay it on the hob in a stewpan without a cover to let the steam evaporate, then shake it into the dish while very hot. A squeeze of lemon juice after it boils will make it separate better.

1295. Lemon Rice.-Boil sufficient rice in milk, with white sugar to taste, till it is soft; put it into a pint basin or an earthenware blanc-mange mould, and leave it till cold. Peel a lemon very thick, cut the peel into shreds about half or three-quarters of an inch in length, put them into a little water, boil them up, and throw the water away, lest it should be bitter, then pour about a teacupful of fresh water upon them; squeeze and strain the juice of the lemon, add it with white sugar to the water and shreds, and let it stew gently at the fire for two hours. (When cold it will be a syrup.) Having turned out the jellied rice into a cutglass dish, or one of common delf, pour the syrup gradually over the rice, taking care the little shreds of the peel are equally distributed over the whole.

1296. Remains of Cold Sweet Dishes.

1297. Rice Pudding.—Over the cold rice pudding pour a custard, and add a few lumps of jelly or preserved fruit. Remember to remove the baked coating of the pudding before the custard is poured over it.

1298. Apple Tart.—Cut into triangular pieces the remains of a cold apple tart: arrange the pieces around the sides of a glass or china bowl, and leave space in the centre for a custard to be poured in.

1299. Plum Pudding.—Cut into thin round slices cold plum pudding, and fry them in butter. Fry also Spanish fritters, and place them high in the centre of the dish, and the fried pudding all round the heaped-up fritters.

Powder all with lump sugar, and serve them with wine sauce in a tureen.

1300. Fritters.—Make them of any of the batters directed for pancakes, by dropping a small quantity into the pan; or make the plainer sort, and dip pared apples, sliced and cored, into the batter, and fry them in plenty of hot lard. Currants, or sliced lemon as thin as paper, make an agreeable change. Fritters for company should be served on a folded napkin in the dish. Any sort of sweetmeat, or ripe fruit, may be made into fritters.

1301. Oyster Fritters.—Make a batter of flour, milk, and eggs; season with a very little nutmeg. Beard the oysters, and put as many as you think proper in each fritter.

Potato Fritters.-Boil 1302. two large potatoes, bruise them fine, beat four yolks and three whites of eggs, and add to the above one large spoonful of cream, another of sweet wine, a squeeze of lemon, and a little nutmeg. Beat this batter well half an hour. It will be extremely light. Put a good quantity of fine lard into a stewpan, and drop a spoonful at a time of the batter into it. Fry the fritters ; and serve as a sauce, a glass of white wine, the juice of a lemon, one dessertspoonful of peach-leaf or almond water, and some white sugar, warmed together; not to be served in a dish.

1303. Apple Fritters.—Peel and core some fine pippins, and cut into slices. Soak them in wine, sugar, and nutmeg, for a few hours. Make a batter of four eggs to a tablespoonful of rose water, a tablespoonful of wine, and a tablespoonful of milk, thickened with enough flour, stirred in by degrees; mix two or three hours before wanted. Heat some butter in a frying-pan; dip each slice of apple separately in the batter, and fry brown; sift pounded sugar, and grate a nutmeg over them.

1304. Pancakes.—Make a light batter of eggs, flour, and milk; a little salt, nutmeg, and ginger may be added; fry in a small pan, in hot dripping or lard. Sugar and lemon should be

Digitized by Microsoft®

served to eat with them. Or, when eggs are scarce, make the batter with small beer, ginger, and so forth; or water, with flour, and a very little milk, will serve, but not so well as eggs and all milk.

1305. Cream Pancakes.—Mix two eggs, well beaten, with a pint of cream, two ounces of sifted sugar, six of flour, a little nutmeg, cinnamon, and mace. Fry the pancakes thin, with a bit of butter.

1306. Rice Pancakes. — Boil half a pound of ground rice to a jelly in a pint of water or milk, and keep it well stirred from the bottom to prevent its being burnt; if too thick add a little more milk; take it off the fire; stir in six or sight ounces of butter, a pint of cream, six or eight eggs well beaten, a pinch of salt, sugar, and nutmeg, with as much flour as will make the batter thick enough. Fry with lard or dripping.

1307. Scones. - Flour, two pounds; bicarbonate of soda, quarter of an ounce; salt, quarter of an ounce; sour buttermilk, one pint, more or less. Mix to the consistence of light dough, roll out about half an inch thick, and cut themout to any shape you please, and bake on a griddle over a clear fire about ten or fifteen minutes ; turning them to brown on both sides—or they may be done on a hot plate, or ironing stove. A griddle is a thin plate of cast iron about twelve or fourteen inches in diameter, with a handle attached, to hang it up by.-These scones are excellent for tea, and may be eaten either cold or hot, buttered, or with cheese.

1308. Friar's Omelette.--Boil a dozen apples, as for sauce; stir in a quarter of a pound of butter, and the same of white sugar; when cold, add four eggs, well beaten; put it into a baking dish thickly strewed over with crumbs of bread, so as to stick to the bottom and sides; then put in the apple mixture; strew crumbs of bread over the top; when baked, turn it out and grate loaf sugar over it.

1309. Ordinary Omelette.- | folded on the dish.

Take four eggs, beat the yolks and whites together with a tablespoonful of milk, and a little salt and pepper; put two ounces of butter into a frying-pan to boil, and let it remain until it begins to brown; pour the batter into it, and let it remain quiet for a minute; turn up the edges of the omelette gently from the bottom of the pan with a fork; shake it, to keep it from burning at the bottom, and fry it till of a bright brown. It will not take more than five minutes frving.

1310. Miss Acton's Observations on Omelettes, Pancakes, Fritters, &c.-" There is no difficulty in making good omelettes, pancakes, or fritters; and, as they may be expeditiously prepared and served, they are often a very convenient resource when, on short notice, an addition is required to a dinner. The eggs for all of them should be well and lightly whisked; the lard for frying batter should be extremely pure in flavour, and quite hot when the fritters are dropped in ; the batter itself should be smooth as cream, and it should be briskly beaten the instant before it is used. All fried pastes should be perfectly drained from the fat before they are served, and sent to table promptly when they are ready. Eggs may be dressed in a multiplicity of ways, but are seldom more relished in any form than in a well-made and expeditiouslyserved omelette. This may be plain, or seasoned with minced herbs and a very little shalot, when the last is liked, and is then called Omelettes aux fines herbes; or it may be mixed with minced ham or grated cheese : in any case it should be light, thick, full-tasted, and fried only on one side; if turned in the pan, as it frequently is in England, it will at once be flattened and rendered Should the slight rawness, tough. which is sometimes found in the middle of the inside when the omelette is made in the French way, be objected to, a heated shovel, or a salamander, may be held over it for an instant, before it is The pan for

frying it should be quite small ; for if it be composed of four or five eggs only, and then put into a large one, it will necessarily spread over it and be thin, which would render it more like a pancake than an omelette; the only partial remedy for this, when a pan of proper size cannot be had, is to raise the handle of it high, and to keep the opposite side close down to the fire, which will confine the eggs into a smaller space. No gravy should be poured into the dish with it, and, indeed, if properly made, it will require none. Lard is preferable to butter for frying batter, as it renders it lighter; but it must not be used for omelettes. Filled with preserves of any kind, it is called a sweet omelette."

1311. Baked Pears. - Take twelve large baking pears ; pare and cut them into halves, leaving on about half an inch of the stem. Take out the core with the point of a knife, and place the pears thus prepared close together in a block tin saucepan, the inside of which is quite bright, and whose cover fits quite close. Put to them the rind of a lemon cut thin, with half its juice, a small stick of cinnamon, and twenty grains of allspice; cover them with spring water, and allow one pound of loaf sugar to a pint and a half of water: cover up close, and bake for six hours in a very slow oven ;-they will be quite tender, and of a good colour. Prepared cochineal is generally used for colouring the pears ; but if the above is strictly attended to, it will be found to answer best.

1312. Apples served with Custard.—Pare and core apples; cut them in pieces; bake or stew them with as little water as possible; when they have become pulpy, sweeten and put them in a pie-dish, and, when cold, pour over them an unboiled custard, and put back into the oven till the custard is fixed. A Dutch oven will de. Equally good hot or cold.

1313. Apples in Syrup.—Pare and core some hard apples, and throw them into a basin of water. When all are done, clarify as much loaf sugar as will cover them; put the apples in along with the juice and rind of a lemon, and let them simmer till they are quite clear; care must be taken not to break them; place them on the dish they are to appear upon at table, and pour the syrup over. These are for immediate use.

1314. Apricots Stewed in Syrup.—Wipe the down from young apricots, and stew them as gently as possible in a syrup made of four ounces of sugar to half a pint of water, hoiled the usual time.

1315. Mother Eve's Pudding.

- If you want a good pudding, to teach you I'm willing :
- Take two pennyworth of eggs, when twelve for a shilling;
- And of the same fruit that Eve had once chosen,
- Well pared and well chopped, at least half a dozen;
- Six ounces of bread (let your maid eat the crust),
- The crumbs must be grated as small as the dust;
- Six ounces of currants from the stones you must sort,
- Lest they break out your teeth, and spoil all your sport;
- Six ounces of sugar won't make it too sweet;
- Some salt and some nutmeg will make it complete;
- Three hours let it boil, without hurry or flutter,
- And then serve 't up, without sugar or butter.

1316. Accidents.—Always send for a surgeon immediately an accident occurs, but treat as directed until he arrives.

1317. In both Scalds and Burns, the following facts cannot be too firmly impressed on the mind of the reader, that in either of these accidents the *first, best,* and often the only remedies required, are sheets of wadding, fine wool, or carded cotton, and in default of

Digitized by Microsoft®

these, violet powder, flour, magnesia, or chalk. The object for which these several articles are employed is the same in each instance; namely, to exclude the air from the injured part; for if the air can be effectually shut out from the raw surface, and care is taken not to expose the tender part till the new cuticle is formed, the cure may be safely left to nature. The moment a person is called to a case of scald or burn, he should cover the part with a sheet, or a portion of a sheet, of wadding, taking care not to break any blister that may have formed, or stay to remove any burnt clothes that may adhere to the surface, but as quickly as possible envelope every part of the injury from all access of the air, laying one or two more pieces of wadding on the first, so as effectually to guard the burn or scald from the irritation of the atmosphere; and if the article used is wool or cotton, the same precaution, of adding more material where the surface is thinly covered, must be adopted; a light bandage finally securing all in their places. Any of the popular remedies recommended below may be employed when neither wool, cotton, nor wadding are to be procured, it being always remembered that that article which will best exclude the air from a burn or scald is the best, quickest, and least painful mode of treatment. And in this respect nothing has surpassed cotton loose or attached to paper as in wadding.

1318. If the Skin is much Injured in burns, spread some linen pretty thickly with chalk ointment, and lay over the part, and give the patient some brandy and water if much exhausted; then send for a medical man. If not much injured, and very painful, use the same ointment, or apply carded cotton dipped in lime water and linseed oil. If you please, you may lay cloths dipped in ether over the parts, Treat scalds in the or cold lotions. same manner, or cover with scraped raw potato; but the chalk ointment is the best. In the absence of all these,

cover the injured part with treacle, and dust over it plenty of flour.

1319. Body in Flames. - Lay the person down on the floor of the room, and thrown the tablecloth, rug, or other large cloth over him, and roll him on the floor.

1320. Dirt in the Eye. - Place your forefinger upon the cheek-bone, having the patient before you; then slightly bend the finger, this will draw down the lower lid of the eye, and you will probably be able to remove the dirt; but if this will not enable you to get at it, repeat this operation while you have a netting needle or bodkin placed over the eyelid; this will turn it inside out, and enable you to remove the sand, or eyelash, &c., with the corner of a fine silk handkerchief. As soon as the substance is removed, bathe the eye with cold water, and exclude the light for a day. If the inflammation is severe, let the patient take a purgative, and use a refrigerant lotion.

1321. Lime in the Eye.—Syringe it well with warm vinegar and water in the proportion of one ounce of vinegar to eight ounces of water; take a purgative, and exclude light.

1322. Iron or Steel Spiculæ in the Eve .- These occur while turning iron or steel in a lathe, and are best remedied by doubling back the upper or lower eyelid, according to the situation of the substance, and with the flat edge of a silver probe, taking up the metallic particle, using a lotion made by dissolving six grains of sugar of lead, and the same of white vitriol. in six ounces of water, and bathing the eye three times a day till'the inflammation subsides. Another plan is-Drop a solution of sulphate of copper (from one to three grains of the salt to one ounce of water) into the eye, or keep the eye open in a wineglassful of the solution. Take a purgative, bathe with cold lotion, and exclude light to keep down inflammation.

1323. Dislocated Thumb.—This is frequently produced by a fall. Make a clove hitch, by passing two loops

of cord over the thumb, placing a piece of rag under the cord to prevent it cutting the thumb; then pull in the same line as the thumb. Afterwards apply a cold lotion.

1324. Cuts and Wounds. - Clean cut wounds, whether deep or superficial, and likely to heal by the first intention, should never be washed or cleaned, but at once evenly and smoothly closed by bringing both edges close together, and securing them in that position by adhesive plaster. Cut thin strips of sticking-plaster, and bring the parts together; or if large and deep, cut two broad pieces, so as to look like the teeth of a comb, and place one on each side of the wound, which must be cleaned previously. These pieces must be arranged so that they shall interlace one another; then, by laying hold of the pieces on the right side with one hand, and those on the other side with the other hand, and pulling them from one another, the edges of the wound are brought together without any difficulty.

1325. Ordinary Cuts are dressed by thin strips, applied by pressing down the plaster on one side of the wound, and keeping it there and pulling in the opposite direction; then suddenly depressing the hand when the edges of the wound are brought together.

1326. Contusions are best healed by laying a piece of folded lint, well wetted with the extract of lead, on the part, and, if there is much pain, placing a hot bran poultice over the dressing, repeating both, if necessary, every two hours. When the injuries are very severe, lay a cloth over the part, and suspend a basin over it filled with cold lotion. Put a piece of cotton into the basin, so that it shall allow the lotion to drop on the cloth, and thus keep it always wet.

1327. Hæmorrhage, when caused by an artery being divided or torn, may be known by the blood issuing out of the wound in leaps or jerks, and being of a bright scarlet colour. If a vein is injured, the blood is darker and flows

To arrest the latter, apcontinuously. ply pressure by means of a compress and bandage. To arrest arterial bleeding, get a piece of wood (part of a mop handle will do), and tie a piece of tape to one end of it; then tie a piece of tape loosely over the arm, and pass the other end of the wood under it; twist the stick round and round until the tape compresses the arm sufficiently to arrest the bleeding, and then confine the other end by tying the string round the arm. A compress made by enfolding a penny piece in several folds of lint or linen should, however, be first placed under the tape and over the artery. If the bleeding is very obstinate, and it occurs in the arm. place a cork underneath the string, on the inside of the fleshy part, where the artery may be felt beating by any one; if in the leg, place a cork in the direction of a line drawn from the inner part of the knee towards the outer part of the groin. It is an excellent thing to accustom yourself to find out the position of these arteries, or, indeed, any that are superficial, and to explain to every person in your house where they are, and how to stop bleeding. If a stick cannot be got, take a handkerchief, make a cord bandage of it, and tie a knot in the middle; the knot acts as a compress, and should be placed over the artery, while the two ends are to be tied around the thumb. Observe always to place the ligature between the wound and the heart. Putting your finger into a bleeding wound, and making pressure until a surgeon arrives, will generally stop violent bleeding.

1328. Bleeding from the Nose, from whatever cause, may generally be stopped by putting a plug of lint into the nostrils, if this does not do, apply a cold lotion to the forehead; raise the head, and place over it both arms, so that it will rest on the hands; dip the lint plug, *slightly moistened*, into some powdered gum arabic, and plug the nostrils again; or dip the plug into equal parts of powdered gum arabic and alum, and plug the nose. Or the plug may be dipped in Friar's balsam, or tincture of kino. Heat should be applied to the feet; and, in obstinate cases, the sudden shock of a cold key, or cold water poured down the spine, will often instantly stop the bleeding. If the bowels are confined, take a purgative.

1329. Violent Shocks will sometimes stun a person, and he will remain unconscious. Untie strings, collars, &c.; loosen anything that is tight, and interfcres with the breathing; raise the head; see if there is bleeding from any part; apply smelling-salts to the nose, and hot bottles to the feet.

1330. In Concussion, the surface of the body is cold and pale, and the pulse weak and small, the breathing slow and gentle, and the pupil of the eye generally contracted or small. You can get an answer by speaking loud, so as to arouse the patient. Give a little brandy and water, keep the place quiet, apply warmth, and do not raise the head too high. If you tickle the feet, the patient feels it.

1331. In Compression of the Brain from any cause, such as apoplexy, or a piece of fractured bone pressing on it, there is loss of sensation. If you tickle the feet of the injured person he does not feel it. You cannot arouse him so as to get an answer. The pulse is slow and laboured; the breathing deep, laboured, and snorting ; the pupil enlarged. Raise the head, loosen strings or tight things, and send for a surgeon. If one cannot be got at once, apply mustard poultices to the feet and thighs, leeches to the temples, and hot water to the feet.

1332. Choking. — When a person has a fish bone in the throat, insert the forefinger, press upon the root of the tongue, so as to induce vomiting; if this does not do, let him swallow a *large* piece of potato or soft bread; and if these fail, give a mustard emetic.

1333. Fainting, Hysterics, &c.-Loosen the garments, bathe the temples with water or eau-de-Cologne; open the window, admit plenty of fresh air, dash cold water on the face, apply hot bricks to the feet, and avoid bustle and excessive sympathy.

1334. Drowning. - Attend to the following essential rules :- i. Lose no time. ii. Handle the body gently. iii. Carry the body face downwards, with the head gently raised, and never hold it up by the feet. iv. Send for medical assistance immediately, and in the meantime act as follows :- v. Strip the body, rub it dry: then wrap it in hot blankets, and place it in a warm bed in a warm room. vi. Cleanse away the froth and mucus from the nose and mouth. vii. Apply warm bricks, bottles, bags of sand, &c., to the armpits, between the thighs, and to the soles of the feet. viii. Rub the surface of the body with the hands enclosed in warm dry worsted socks. ix. If possible, put the body into a warm bath. x. To restore breathing, put the pipe of a common bellows into one nostril, carefully closing the other, and the mouth ; at the same time drawing downwards, and pushing gently backwards, the upper part of the windpipe, to allow a more free admission of air; blow the bellows gently, in order to inflate the lungs, till the breast be raised a little : then set the mouth and nostrils free, and press gently on the chest: repeat this until signs of life appear. The body should be covered the moment it is placed on the table, except the face, and all the rubbing carried on under the sheet or blanket. When they can be obtained, a number of tiles or bricks should be made tolerably hot in the fire, laid in a row on the table, covered with a blanket, and the body placed in such a manner on them, that their heat may enter the spine. When the patient revives, apply smelling-salts to the nose, give warm wine or brandy and water. Cautions .- i. Never rub the body with salt or spirits. ii. Never roll the body on casks. iii. Continue the remedies for twelve hours without ceasing.

1335. Hanging.-Loosen the cord,

or whatever it may be by which the person has been suspended. Open the temporal artery or jugular vein, or bleed from the arm ; employ electricity, if at hand, and proceed as for drowning, taking the additional precaution to apply eight or ten leeches to the temples.

1336. Apparent Death from Drunkenness.—Raise the head, loosen the clothes, maintain warmth of surface, and give a mustard emetic as soon as the person can swallow.

1337. Apoplexy and Fits Generally —Raise the head; loosen all tight clothes, strings, &e.; apply cold lotions to the head, which should be shaved; apply leeches to the temples, bleed, and send for a surgeon.

1338. Suffocation from Noxious Gases, &c.—Remove to the fresh air; dash cold vinegar and water in the face, neck, and breast; keep up the warmth of the body; if necessary, apply mustard poultices to the soles of the feet and spine, and try artificial respirations as in drowning, with electricity.

1340. Poisons, General Observations.

The abbreviations used are as follows :-E., effects or symptoms. T., treatment. A., antidotes or counter poisons. D.A., dangerous antidotes.

1341. A Poison is a Substance which is capable of altering or destroying some or all of the functions necessary to life. When a person is in good health, and is suddenly attacked, after having taken some food or drink, with violent pain, cramp in the stomach, feeling of sickness or nausea, vomiting, convulsive twitchings, and a sense of suffocation; or if he be seized, under the same circumstances, with giddiness, delirium, or unusual sleepiness, then it may be supposed that he has been poisoned.

1342. Poisons have been divided into four classes :- i, Those causing local symptoms. ii. Those producing spasmodic symptoms. iii. Narcotic or sleepy symptoms; and iv. Paralytic symptoms. Poisons may be mineral, animal, or vegetable.

1343. i. Always send immediately for a Medical Man. ii. Save all fluids vomited, and articles of food, cups, glasses, &c., used by the patient before being taken ill, and lock them up. iii. Examine the cups to guide you in your treatment; that is, smell them, and look at them.

1344. As a Rule give Emetics after poisons that cause sleepiness and raving; — chalk, milk, eggs, butter, and warm water, or oil, after poisons that cause vomiting and pain in the stomach and bowels, with purging; and when there is no inflammation about the threat, tickle it with a feather to excite vomiting.

1345. Arsenic. (White arsenie; orpiment, or yellow arsenic ; realgar, red arsenic; Scheele's green, or arsenite of copper ; King's yellow ; ague drops ; and arsenical paste.)-E. Little or no taste. Within an hour, heat and pain in the stomach, followed by vomiting of green, yellow, and bloody matter, burning, and violent thirst; purging, and twisting about the navel; pulse small, quiek, and irregular, breathing laboured, voice hoarse, speaking painful; skin cold and clammy. Sometimes there are cramps and convulsions. followed by death .- T. Give plenty of warm water, new milk in large quantities, lime water, white of egg, mixed with grucl or honey, gruel, linseed tea; apply leeches to the bowels, foment, and give starch or gruel enemas. Scrape the iron rust off anything you can get at, mix it with plenty of water, and give in large draughts frequently, and give an emetic of mustard or ipecacuanha. The chief dependence, however, must be placed on the use of the stomach-pump. Caution. -Never give large draughts of fluid until those given before have been vomited, because the stomach will not contract properly if filled with fluid,

and the object is to get rid of the poison as speedily as possible.

1346. Copper. (Blue vitriol, or bluestone; verdigris; verditer; verdigris crystals.)-E. An acid, rough, disagreeable taste in the mouth; a dry, parched tongue, with sense of strangling in the throat; coppery eructations; frequent spitting; nausea; frequent desire and effort to vomit, or copious vomiting; severe darting pains in the stomach; griping; frequent purging; belly swollen and painful; skin hot, and violent burning thirst; breathing difficult ; intense headache and giddiness, followed by cold sweats, cramps in the legs, convulsions, and death .-A. White of eggs mixed with water (twelve to one pint), to be given in wineglassfuls every two minutes ; iron filings mixed with water, or very strong coffee, accompanied by small and repeated doses of castor oil .- D. A. Vinegar, bark, alkalies, gall nuts.-T. If there is much pain in the belly or stomach, apply leeches. Give large draughts of milk and water, to encourage vomiting.

1347. Mercury. (Corrosive sublimate ; calomel ; red precipitate ; ver-milion ; turbeth mineral ; prussiate of mercury.) - E. Acid metallic taste; tightness and burning in the throat; pain in the back part of the mouth, stomach, and bowels; anxiety of countenance; nausea; and vomiting of bloody and bilious fluids; profuse purging, and difficulty of making water; pulse small, hard, and quick; skin clammy, icy coldness of the hands and feet; and death in 24 or 36 hours. -A. White of eggs mixed with water, given as above; milk; flour and water, mixed pretty thick ; linseed tca ; and barley water .- T. Give large draughts of warm water, if you cannot get anything else; strong emetic of ipecacuanha, the stomach-pump, a dose of castor oil and laudanum. Apply poppyhead fomentations to bowels, and leeches if the belly is very tender.

1348. Antimony. (Tartar emetic; butter of; Kermes' mineral.)-E. A rough metallic taste in the mouth, nausea, copious vomitings, sudden hiccough, purging, pains resembling those caused by colic, frequent and violent cramps, sense of choking, severe heartburn, pain at the pit of the stomach, difficult breathing, wildness of speech, cramp in the legs, and death.-A. Decoction ortincture of galls; strong tea; decoction or powder of Peruvian bark .- D. A. White vitriol, ipecacuanha, as emetics. -T. Give large draughts of water, or sugar and water, to promote vomiting; apply leeches to the throat and stomach if painful; and give one grain of extract of opium dissolved in a wineglassful of sugar and water, as soon as the vomiting ceases, and repeat three times at intervals of a quarter of an hour; and finally, one grain, in a little castor oil emulsion, every six hours.

1349. Tin. (Butter of tin; putty powder.)-E. Colic and purging .- A. Milk .- T. Give warm or cold water to promote vomiting, or tickle the throat with a feather.

1350. Zinc. (White vitriol; flowers of ; chloride of.)-E. An astringent taste, sensation of choking, nausea, vomiting, purging, pain and burning in the throat and stomach, difficult breathing, pallor and coldness of the surface, pinched face, cramps of the extremities, but, with the exception of the chloride, seldom death .- A. For the two first give copious draughts of milk, and white of eggs and water, mucilage, and olive oil; for the third, carbonate of soda, and warm water in frequent draughts, with the same as for the other compounds .- T. Relieve urgent symptoms by leeching and fomentations. and after the vomiting give castor oil. For the chloride, use friction and warmth.

1351. Silver (Lunar caustic : flowers of silver); Gold (Chloride of); and Bismuth (Nitrate; flowers of; pearl white), are not frequently met with as poisons .- E. Burning pain in the throat, mouth, accompanied with the usual symptoms of corrosive poisons. -A, For silver, common salt and Diaitized by Microsoft®

208 BREATH MAY BLOW OUT A CANDLE, AN EXTINGUISHER PREVENT FIRE

water; for gold and bismuth, no antidotes are known.—T. Give milk and mneilaginous fluids, and eastor oil.

1352. Acids. (Hydrochloric, or spirit of salt; nitric, or aquafortis; sulphuric, or oilof vitriol.)-E. Acid burning taste, acute pain in the gullet and throat, vomiting of bloody fluid, which effervesces when chalk is added to it; hicrough, tenderness of the belly, cold sweats, pinched face, convulsions, and keath.-A. Give calcined magnesia, chalk, soap and water. Administer frequent draughts of water to weaken the acid with carbonate of soda, potass, or magnesia, to neutralize it; thick soap-suds made with common soap; chalk, or in default of the alkalies and chalk, break down the plaster of the wall or ceiling, mix in water, and give Excite vomiting, and the sufferer. repeat the remedies till all the acid is neutralized.

1353. Ch?orine (gas).—E. Violent coughing, tightness of the chest, debility, inability to stand.—A. The vapour of caustic ammonia to be inhaled, or ten drops of liquid ammonia to one ounce of water to be taken.—T. Dash cold water over the face, and relieve urgent symptoms.

1354. Lead (Sugar of; red lead; wine sweetened by; and water impregnated with).—E. Sugary astringent metallic taste, tightness of the throat, pains as if caused by colic, violent vomiting, hiccough, convulsions, and death.—A. Epsom or Glauber's salt; plaster of Paris; or phosphate of soda.—T. An emetic of sulphate of zinc (twenty-four grains to half a pint of water); leeches to belly; fomentations if necessary; and a dose of castor oil mixed with laudanum.

1355. Phosphorus.—E. Intense burning and pain in the throat and stomach.—A. Magnesia and carbonate of soda.—T. Large draughts of cold water, and tickle the throat with a feather. *Cantion*. Do not give oil or milk.

1356. Lime.—E. Burning in the throat and stomach, cramps in the belly, hiecough, vomiting, and paralysis of limbs.—A. Vinegar or lemon juice. —T. Thin starch water to be drunk frequently.

1357. Alkalies. (Caustic potash; soda; ammonia.)—E. Actid, hot, disagreeable taste; burning in the throat, nausea, and vomiting bloody matter; profuse purging, pain in the stomach, colic, convulsions, and death.—A. Vinegar and vegetable acids —T. Give linseed tea, milk, almond or olive oil, and excite vomiting.

1358. Baryta (Carbonate, pure, and muriate). (See LIME.)

1359. Nitre.—E. Heartburn, nau sea, violent vomiting, purging, convulsions, difficult breathing, violent pain in the bowels, kidneys, and bladder, with bloody urine.—T. Emetics, frequent draughts of barley water, with castor oil and landanum.

1360. Narcotic Poisons. (Banc berrics; fool's parsley; deadly nightshade; water hemlock; thorn apple; optum, or laudanum; camphor, &c.)— E. Giddiness, faintness, nausea, vomiting, stupor, delirium, and death.—T. Give emetics, large draughts of fluids, tickle the throat, apply smelling salts to the nose, dash cold water over the face and chect, apply mustard poultices, and, above all, endeavour to ronse the patient by walking between two persons; and, if possible, by electricity; and give forty drops of sal-volatile in strong coffee every half-hour.

1361. Vegetable Irritating Poisons. (Mesereon; monk's-hood; bitter apple; gamboge; white hellebore, §c.) —E. Acrid, biting, bitter taste, choking sensation, dryness of the throat, retching, vomiting, purging, pains in the stomach and bowels, breathing difficult, and death.—T. Give emetics of camomile, mustard, or sulphate of zine; large draughts of warm milk, or other bland fluids; foment and leech the belly if necessary, and give strong infusion of coffee.

1362. Oxalic Acid.-E. Vomiting and acute pain in the stomach, general debility, cramps, and death.- A. Chalk.-T. Give large draughts of lime water or magnesia.

1363. Spanish Flies.—E. Aerid taste, burning heat in the throat, stomach, and belly, bloody vomitings, colic, purging, retention of urine, convulsions, death.—T. Large draughts of olive oil; thin gruel, milk, starch enemas, linseed tea, laudanum, and camphorated water.

1364. Poisonous Fish. (Oldwife; sea-lobster; mussel; tunny; blower; rock-fish, &c.)—E. Intense pain in the stomach after swallowing the fish, vomiting, purging, and sometimes eramps. —T. Give an emetic; excite vomiting by tickling the throat, and plenty of warm water. Follow emetics by active purgatives, particularly of castor oil and laudanum, or opium and calomel, and abate inflammaticn by the usual remedies.

1365. Bites of Reptiles. (Viper; black viper; Indian serpents; ratile-snake.)-E. Violent and quick inflammation of the part, extending towards the body, soon becoming livid ; nausea, vomiting, convulsions, difficult breathing, mortification, cold sweats, and death.-T. Suppose that the wrist has been bitten: immediately tie a tape between the wound, and the heart, scarify the parts with a penknife, razor, or lancet, and apply a cupping-glass over the bite, frequently removing it and bathing the wound with volatile alkali, or heat a poker and burn the wound well, or drop some of Sir Wm. Burnett's Disinfecting Fluid into the wound, or cauterize the bite freely with lunar caustic, but not till the part has been well sucked with the mouth, or frequently washed and cupped. The strength is to be supported by brandy, ammonia, ether, and opium. Give plenty of warm drinks, and cover up in bed.

1366. Mad Animals, Bite of, —E. Hydrophobia, or a fear of fluids. —T. Tie a string tightly over the part, eut out the bite, and cauterize the wound with a red-hot poker, lunar caustic, or Sir Wm. Burnett's Disinfeeting Fluid. Then apply a piece of "spongio-piline," give a purgative, and

plenty of warm drink. Whenever chloroform can be procured, sprinkle a few drops upon a handkerchief, and apply to the nose and mouth of the patient before cauterizing the wound. When the breathing appears difficult, cease the application of the chloroform. A physician, writing in the *Times*, strongly urged this course, and stated, many years ago, that there is no danger, with ordinary care, in the application of the chloroform, while the cauterization may be more effectively performed.

1367. Insect Stings. (Wasp, bee, gnat, hornet, gadAy, scorpion.)— E. Swelling, nausea, and fever.—T. Press the barrel of a watch-key over the part, so as to expose the sting, which must be removed. Give fifteen drops of hartshorn or sal-volatile in half a wine-glassful of camomile tea, and cover the part stung with a piece of lint soaked in extract of lead.

1368. Cautions for the Prevention of Accidents.—The following regulations should be engraved on the memory of all :--

i. As many sudden deaths come by water, particular caution is therefore a necessary in its vicinity.

ii. Do not stand near a tree, or any leaden spout, iron gate, or palisade, in times of lightning.

times of lightning. iii. Lay loaded guns in safe places, and never imitate firing a gun in jest.

iv. Never sleep near charcoal; if drowsy at any work where charcoal fires are used, take the fresh air.

v. Carefully rope trees before they are cut down, that when they fall they may do no injury.

vi. When benunibed with cold beware of sleeping out of doors; rub yourself, if you have it in your power, with snow, and do not hastily approach the fire.

vii. Beware of damp.

viii. Air vaults, by letting them remain open some time before you enter, or scattering powdered lime in them. Where a lighted candle will not burn, animal life cannot exist; it will be an excellent caution, therefore, before

entering damp and confined places, to try this simila experiment.

ix. Never leave saddle or draught horses, while in use, by themselves; nor go immediately behind a led horse, as he is apt to kick. When crossing a roadway always go behind a cart or carriago, never in front of it.

z. Do not ride on footways.

xi Look closely after .children, whether they are up or in bed; and particularly when they are near the fire, an element with which they are very apt to amuse themselves.

xii. Leave nothing poisonous open or accessible; and never omit to write the word "Poisox" in large letters upon it, wherever it may be placed.

xiii. In walking the streets keep out of the line of the cellars, and never look one way and walk another.

xiv. Never throw pieces of orange peel, or broken glass bottles, into the streets.

xv. Never meddle with gunpowder by candle-light.

xvi. In trimming a lamp with naphtha, never fill it. Leave space for the spirit to expand with warmth.

xvii. Never quit a room leaving the poker in the fire.

xviii. When the brass rod of the stair-carpet becomes loose, fasten it imdiately.

xix. In opening effervescing drinks, such as soda water, hold the cork in your hand.

xx. Quit your house with care on a frosty morning.

xxi. Have your horses' shoes roughed directly there are indications of frost.

xxii. Keep lueifer matches in their cases, and never let them be strewed about.

xxiii. Kick into the gutter any piece of orange peel that you may see on the pavement or the roadway. By so doing you may save many from meeting with dangerous accidents.

xxv1. Never allow your servants to leave brooms, brushes, slop-pails, water cans, &c, in outside doorways, or at the head of a flight of stairs when engaged in house-work.

1369. Accidents in Carriages. —It is safer, as a general rule, to keep your place than to jump out. Getting out of a gig over the back, provided you can hold on a little while, and run, is safer than springing from the side. But it is best to keep your place, and hold fast. In accidents people act not so much from reason as from excitement: but good rules, firmly impressed upon the mind, generally rise uppermost, even in the nidst of fear.

1370. Life Belts.-An excellent and cheap life belt, for persons proceeding to sea, bathing in dangerous places, or learning to swim, may be thus made:-Take a yard and three quarters of strong jean, double, and divide it into nine compartments. Let there be a space of two inches after each third compartment. Fill the compartments with very fine cuttings of cork, which may be made by cutting up old corks, or (still better) purchased at the corkcutter's. Work eyelet holes at the bottem of each compartment, to let the water drain out. Attach a neck-band and waist-strings of stout boot-web, and sew them on strongly.

1371. Another.—Cut open an old boa, or victorine, and line it with fine cork-cuttings instead of wool. For ladies going to sea these are excellent, as they may be worn in stormy weather, without giving appearance of alarm in danger. They may be fastened to the body by ribands or tapes, of the colour of the fur. Gentlemen's waistcoats may be lined the same way.

1372. Charcoal Fumes.—The usual remedies for persons overcome with the fumes of charcoal in a close apartment are, to throw cold water on the head, and to bleed immediately; also apply mustard or hartshorn to the soles of the feet.

1373. Cautions in Visiting the Sick.—Do not visit the sick when you are fatigued, or when in a state of perspiration, or with the stomach empty —for in such conditions you are liable

to take the infection. When the disease is very contagious, place yourself at the side of the patient which is nearest to the window. Do not enter the room the first thing in the morning, before it has been aired; and when you come away, take some food, change your clothing immediately, and expose the latter to the air for some days. Tobacco smoke is a preventive of malaria.

1374. Children and Cutlery. —Serious accidents having occurred to babies through their catching hold of the blades of sharp instruments, the following hint will be useful. If a child lay hold of a knife or razor, do not try to pull it away, or to force open the hand; but, holding the child's hand that is empty, offer to its other hand anything nice or pretty, and it wil limmediately open the hand, and let the dangerous instrument fall.

1375. Directing Letters.—It may sound like being over particular, but we recommend persons to make a practice of fully addressing notes, &c., on all occasions; when, in case of their being dropped by careless messengers (which is not a rare occurrence), it is evident for whom they are intended, without undergoing the inspection of any other person bearing a similar name.

1376. Prevention of Fires .-The following simple suggestions are worthy of observation :- Add one ounce of alum to the last water used to rinse children's dresses, and they will be rendered uninflammable, or so slightly combustible that in event of coming into contact with fire, they would only smoulder away very slowly, and not burst into flame. This is a simple precaution, which may be adopted in families of children. Bed curtains, and linen in general, may also be treated in the same way. Tungstate of soda has been recommended for the purpose of rendering any article of female dress incombustible. Any chemist will intimate to the purchaser the manner in which the tungstate of soda should be employed.

13.77. Precautions in Case of Fire.— The following precautions should be impressed upon the memory of all our readers :—

1378. Should a Fire break out, send off to the nearest engine or police station.

1379. Fill Buckets with Water, carry them as near the fire as possible, dip a mop into the water, and throw it in showers on the fire, until assistance arrives.

1380. If a Fire is violent, wet a blanket, and throw it on the part which is in flames.

1381. Should a Fire break out in the Kitchen Chimney, or any other, a blanket wetted should be nailed to the upper ends of the mantelpiece, so as to cover the opening entirely; the fire will then go out of itself: for this purpose two knobs should be permanently fixed in the upper ends of the mantelpiece, on which the blanket may be hitched.

1382. Should the Bed or Window Curtains be on fire, lay hold of any woollen garment, and beat it on the flames until extinguished.

1383. Avoid leaving the Window or Door open in the room where the fire has broken out, as the current of air increases the force of the fire.

1384. Should the Staircase be burning, so as to cut off all communication, endeavour to escape by means of a trap-door in the roof, a ladder leading to which should always be at hand.

1385. Avoid Hurry and Confusion ; no person except a fireman, friend, or neighbour, should be admitted.

1386. If a Lady's Dress takes Fire, she should endeavour to roll herself in a rug, carpet, or the first woollen garment she meets with.

1387. It is a Good Precaution to have always at hand a large piece of baize, to throw over a female whose dress is burning, or to be wetted and thrown over a fire that has recently broken out.

1388. A Solution of Pearlash in

212 LITTLE STICKS KINDLE THE FIRE, BUT GREAT ONES PUT IT OUT.

Water, thrown upon a fire, extinguishes it instantly. The proportion is a quarter of a pound, dissolved in some hot water, and then poured into a bucket of common water.

1389. It is Recommended to Householders to have two or three fire-backets and a carriage-mop with a long handle near at hand; they will be found essentially useful in case of fire.

1390. All Householders, but particularly hotel, tavern, and inn-keepers, should exercise a wise precaution by directing that the last person up should look over the premises previous to going to rest, to ascertain that all fires are safe and lights extinguished.

1391. To Extinguish a Fire in a Chimney.—So many serious fires have been caused by chimneys catching fire, and not being quickly extinguished, that the following method of doing this should be made generally known. Throw some powdered brimstone on the fire in the grate, or ignite some on the hob, and then put a board or something in the front of the fireplace, to prevent the fumes descending into the room. The vapour of the brimstone, ascending the chimney, will then effectually extinguish the fire.

1392. To Extinguish a Fire in the chimney, besides any water at hand, throw on it salt, or a handful of flour of sulphur, as soon as you can obtain it; keep all the doors and windows tightly shut, and hold before the fireplace a blanket, or some woollen article, to exclude the air.

1393. In Escaping from a Fire, creep or crawl along the room with your face close to the ground. Children should be early taught how to press out a spark when it happens to reach any part of their dress, and also that running into the air will cause it to blaze immediately.

1394. Reading in Bed at night should be avoided, as, besides the danger of an accident, it never fails to injure the eyes.

1395. To Heat a Bed at a moment's notice, throw a little salt on the hot coals in the warming-pan, and suffer it to burn for a minute previous to use.

1396. Flowers and Shrubs should be excluded from a bcd-chamber.

1397. Swimming.-Every person should endeavour to acquire the power of swimming. The fact that the exercise is a healthful accompaniment of bathing, and that lives may be saved by it, even when least expected, is a sufficient argument for The art of swimthe recommendation. ming is, in reality, very easy. The first consideration is not to attempt to learn to swim too hastily. That is to say, you must not expect to succeed in your efforts to swim, until you have become accustomed to the water, and have overcome your repugnance to the coldness and novelty of bathing. Every attempt will fail until you have acquired a certain confidence in the water, and then the difficulty will soon vanish.

1398. Dr. Franklin's Advice to Swimmers .- "The only obstacle to improvement in this necessary and life-preserving art is fear : and It is only by overcoming this tlmidity that you can expect to become a master of the following acquirements. It is very common for novices in the art of swimming to make use of cork or bladders to assist in keeping the body above water ; some have utterly condemned the use of them; however, they may be of service for supporting the body while one is learning what is called the stroke, or that manner of drawing in and striking out the hands and feet that is necessary to produce progressive motion. But you will be no swimmer till you can place confidence in the power of the water to support you; I would, therefore, advise the acquiring that confidence in the first place : especially as I have known several who, by a little practice, necessary for that purpose, have insensibly acquired the stroke, taught, as it were, by nature. The practice I mean is this: choosing a place where the water deepens gradually, walk coolly into it till it is up to your breast; then turn round your face to the shore, and throw an egg into the water between you and the shore; it will sink to the bottom

and be easily seen there if the water be clear. It must lie in the water so deep that you cannot reach to take it up but by diving for it. To encourage yourself in order to do this, reflect that your progress will be from deep to shallow water, and that at any time you may, by bringing your legs under you, and standing on the bottom, raise your head far above the water; then plunge under it with your eyes open, which must be kept open on going under, as you cannot open the eyelids for the weight of water above you; throwing yourself toward the egg, and endeavouring by the action of your hands and feet against the water to get forward, till within reach of it. In this attempt you will find that the water buoys you up against your inclination : that it is not so easy to sink as you imagine, and that you cannot, but by active force, get down to the egg. Thus you feel the power of water to support you, and learn to confide in that power, while your endeavours to overcome it, and reach the egg, teach you the manner of acting on the water with your feet and hands, which action is afterwards used in swimming to support your head higher above the water, or to go forward through it.

1399. "I would the more earnestly press you to the trial of this method, because I think I shall satisfy you that your body is lighter than water, and that you might float in it a long time with your mouth free for breathing, if you would put yourself into a proper posture, and would be still, and forbear struggling; yet, till you have obtained this experimental confidence in the water, I cannot depend upon your having the necessary presence of mind to recollect the posture, and the directions I gave you relating to it. The surprise may put all out of your mind.

1400. "THOUGH THE LEGS, ARMS, AND HEAD of a human body, being solid parts, are specifically somewhat heavier than fresh water, as the trunk, particularly the upper part, from its hollowness, is so much lighter than water, so the whole of the body, taken altogether, is too light to sink wholly under water, but some part will remain above until the lungs become filled with water, which happens when a person, in the fright, attempts breathing while the month and nostrils are under water. 1401. "THE LEGS AND ARMS ARE SPE-CIFICALLY LIGHTER than salt water, and will be supported by it, so that a human body cannot sink in salt water, though the lungs were filled as above, but from the greater specific gravity of the head. Therefore a person throwing himself on his back in salt water, and extending his arms, may easily lie so as to keep his mouth and nostrils free for breathing; and, by a slight motion of his hand, may prevent turning, if he should perceive any tendency to it.

1402. "IN FRESH WATER IF A MAN THROW HIMSELF ON HIS BACK near the surface, he cannot long continue in that situation, but by proper action of his hands on the water; if he use no such action, the legs and lower part of the body will gradually sink till he come into an upright position, in which he will continue suspended, the hollow of his breast keeping the head uppermost.

1403. "BUT IF IN THIS ERECT POSITION the head be kept upright above the shoulders, as when we stand on the ground, the immersion will, by the weight of that part of the head that is out of the water, reach above the mouth and nostrils, perhaps a little above the eyes, so that a man cannot long remain suspended in water with his head in that position.

1404. "THE BODY CONTINUING SUS-PENDEDAS before, and upright, if the head be leaned quite back, so that the face look upward, all the back part of the head being under water, and its weight consequently in a great measure supported by it, the face will remain above water quite free for breathing, will rise an inch higher every inspiration, and sink as much every expiration, but never so low as that the water may come over the mouth.

1405. 'IF THEREFORE A PERSON UN-ACQUAINTED WITH SWIMMING and falling accidentally into the water, could have presence of mind sufficient to avoid struggling and plunging, and to let the body take this natural position, he might continue long safe from drowning, till, perhaps, help should come; for, as to the clothes, their additional weight when immersed is very inconsiderable, the water supporting it; though when he comes out of the water, he will find them very heavy indeed.

214 A CHILD IS THE BRIGHTEST RAY IN THE SUNSHINE OF A PARENT'S HEART.

1406. " BUT I WOULD NOT ADVISE ANY ONE TO DEPEND ON HAVING THIS PRESENCE OF MIND on such an occasion, but learn fairly to swim, as I wish all men were taught do in their youth; they would on many occasions, be the safer for having that skill; and on many more, the happier, as free from painful apprehensions of danger, to say nothing of the enjoyment In so delightful and wholesome an exercise. Soldiers particularly should, methinks, all be taught to swim; it might be of frequent use, either in surprising an enemy or saving themselves; and if I had now boys to educate, I should prefer those schools (other things being equal) where an opportunity was afforded for acquiring so advantageous an art, which, once learned, is never forgotten.

1407. "I KNOW BY EXPERIENCE, that it is a great comfort to a swimmer, who has a considerable distance to go, to turn himself sometimes on his back, and to vary, in other respects, the means of procuring a progressive motion.

1408. "WHEN HE IS SEIZED WITH THE CRAMP in the leg, the method of driving it away is to give the parts affected a sudden, vlgorous, and violent shock ; which he may do in the air as he swims on his back.

1409. " DURING THE GREAT HEATS IN SUMMER, there is no danger in bathing. however warm we may be, in rivers which have been thoroughly warmed by the sun. But to throw one's self into cold spring water, when the body has been heated by exercise in the sun, is an Imprudence which may prove fatal. I once knew an instance of four young men who, having worked at harvest in the heat of the day, with a view of refreshing themselves, plunged into a spring of cold water; two died upon the spot, a third next morning, and the fourth recovered with great difficulty. A copious draught of cold water, in similar circumstances, is frequently attended with the same effect in North America.

1410. "THE EXERCISE OF SWIMMING IS OF THE MOST HEALTHY and agreeable in the world. After having swum for an hour or two in the evening one sleeps coolly the whole night, even during the most ardent heat of summer. Perhaps, the pores being cleansed, the insensible perspiration increases, and occasions this ecolness. It is certain that much swimming is the means of stopping diarrhea, and even of producing a constipation. With respect to those who do not know how to swim, or who are affected with diarrhea at a season which does not permit them to use that exercise, a warm bath, by cleansing and purifying the skin, is found very alutary, and often effects a radical cure. I speak from my own experience, frequently repeated, and that of others, to whom I have recommended this.

1411. "WHEN I WAS A BOY. ! amused myself one day with flying a paper kite: and approaching the banks of the lake, which was nearly a mile broad, I tied the string to a stake, and the kite assended to a very considerable height above the pond, while I was swimming. In a little time, being desirous of amusing myself with my klte, and enjoying at the same time the pleasure of swimming, I returned, and loosening from the stake the string, with the little stick which was fastened to it. went again into the water, where I found that, lying on my back, and holding the stick in my hand, I was drawn along the surface of the water in a very agreeable manner. Having then engaged another boy to carry my clothes round the pond, to a place which I pointed out to him on the other side, I began to cross the pond with my kite, which carried me quite over without the least fatigue, and with the greatest pleasure imaginable. I was only obliged occasionally to halt a little in my course, and resist its progress, when it appeared that by following too quickly, I lowered the kite too much; by doing which occasionally I made it rise again. I have never since that time practised this singular mode of swimming, and I think it not impossible to cross, in this manner, from Dover to Calais."

1412. Those who prefer the Aid of Belts will find it very easy and safe to make belts upon the plan explained in *pars*. 1370, 1371; and by gradually reducing the floating power of the belts from day to day, they will gain confidence, and speedily acquire the art of swimming.

Digitized by Microsoft®

1413. Staining .- General Observations. - When alabaster, marble, and other stones are coloured, and the stain is required to be deep, it should be poured on boiling hot, and brushed equally over every part, if made with water ; if with spirit, it should be applied cold, otherwise the evaporation, being too rapid, would leave the colouring matter on the surface, without any, or very little, being able to penctrate. In greyish or brownish stones, the stain will be wanting in brightness, because the natural colour combines with the stain ; therefore, if the stone be a pure colour, the result will be a combination of the colour and stain. In staining bone or ivory, the colours will take better before than after polishing: and if any dark spots appear, they should be rubbed with chalk, and the article dyed again, to produce uniformity of shade. On removal from the boiling hot dye-bath, the bone should be immediately plunged into cold water, to prevent cracks from the heat. If paper or parchment is stained, a broad varnish brush should be employed, to lay the colouring on evenly. When the stains for wood are required to be very strong, it is better to soak and not brush them; therefore, if for inlaying or fine work, the wood should be previously split or sawn into proper thicknesses; and when it is necessary to brush the wood several times over with the stains, it should be allowed to dry between each coating. When it is wished to render any of the stains more durable and beautiful, the work should be well rubbed with Dutch or common rushes after it is coloured, and then varished with seed-lac varnish, or if a better appearance is desired, with three coats of the same, or shell-lac varnish. Common work only requires frequent rubbing with linseed oil and woollen The remainder, with the exrags. ception of glass, will be treated in the following sections :-

1414. Alabaster, Marble, and Stone, may be stained of a yellow, red, green, blue, purple, black, or any of the

compound colours, by the stains used for wood.

1415. Bone and Ivory. Black. i. Lay the article for several hours in a strong solution of nitrate of silver, and expose to the light. ii. Boil the article for some time in a stro aed decoction of logwood, and then step it in a solution of persulphate or acetate of iron. iii. Immerse frequently in ink, until of sufficient depth of colour.

1416. Bone and Ivory. Blue. i. Immerse for some time in a dilute solution of sulphate of indigo—partly saturated with potash—and it will be fully stained. ii. Steep in a strong solution of sulphate of copper.

1417. Bone and Ivory. Green. i. Dip blue-stained articles for a short time in nitro-hydrochlorate of tin, and then in a hot decoction of fustic. ii. Boil in a solution of verdigris in vinegar until the desired colour is obtained.

1418 Bone and Ivory. Red.—i. Dip the articles first in the tin mordant used in dyeing, and then plunge into a hot decoction of Brazil wood—half a pound to a gallon of water — or cochineal. ii. Steep in red ink until sufficiently stained.

1420. Bone and Ivory. Violet.----Dip in the tin mordant, and then immerse in a decoction of logwood.

1421. Bone and Ivory. Yellow .- i. Impregnate with nitro-hydrochlorate of tin, and then digest with heat in a strained decoction of fustic. ii. Steep for twenty-four hours in a strong solution of the neutral chromate of potash, and then plunge for some time in a boiling solution of acetate of lead. iii. Boil the articles in a solution of aluma pound to half a gallon-ard then immerse for half an hour in the tollowing mixture:-Take half a pound of turmeric, and a quarter of a pound of pearlash; boil in a gallon of water. When taken from this, the bone must be again dipped in the alum solution.

1422. Horn must be treated in the same marrier as bone and ivory for the

Digitized by Microsoft ®

various colours given under that head-

ing. 1423. Imitation of Tortoiseshell.— First steam and then press the horn into proper shapes, and afterwards lay the following mixture on with a small brush, in imitation of the mottle of tortoiseshell :- Take equal parts of quicklime and litharge, and mix with strong soap-lees; let this remain until it is thoroughly dry, brush off, and repeat two or three times, if necessary. Such parts as are required to be of a reddish brown should be covered with a mixture of whiting and the stain.

1424. Iron. Black, for ships' guns, shots, &c.-To one gallon of vinegar add a quarter of a pound of iron rust, let it stand for a week ; then add a pound of dry lampblack, and three-quarters of a pound of copperas: stir it up at intervals for a couple of days. Lay five or six coats on the gun, &c., with a sponge, allowing it to dry well between each. Polish with linseed oil and soft woollen rag, and it will look like ebony.

1425. Paper and Parchment. Blue. -i. Stain the material green with the verdigris stain given in No. 1433, and brush over with a solution of pearlash -two ounces to the pint-till it becomes blue. ii. Use the blue stain for wood.

1426. Paper and Parchment. Green and Red .- The same as for wood.

1427. Paper and Parchment. Orange. -Brush over with a tineture of turmeric, formed by infusing an ounce of the root in a pint of spirit of wine; let this dry, and give another coat of pearlash solution, made by dissolving two ounces of the salt in a quart of water.

1428. Paper and Parchment. Purple.-i. Brush over with the expressed juice of ripe privet berries. ii. The same as for wood.

1429. Paper and Parchment. Yellow .- i. Brush over with tineture of turmeric. ii. Add anatto or dragon'sblood to the tineture of turmeric, and brush over as usual.

1430. Wood. Black.-i. Drop a little sulphuric acid into a small quan-Digitized D

tity of water, brush over the wood and hold to the fire; it will turn a fine black, and take a good polish. ii. Take half a gallon of vinegar, an ounce of bruised nut galls, of logwood chips and eopperas each half a pound-boil well ; add half an ounce of the tineture of sesquichloride of iron, formerly ealled the muriated tincture, and brush on hot. iii. Use the stain given for ships' guns. iv. Take half a gallon of vinegar, half a pound of dry lampblack, and three pounds of iron rust, sifted. Mix, and let stand for a week. Lay three coats of this on hot, and then rub with linseed oil, and you will have a fine deep black. v. Add to the above stain an ounce of nut galls, half a pound of logwood chips, and a quarter of a pound of copperas; lay on three coats, oil well, and you will have a black stain that will stand any kind of weather, and one that is well suited for ships' combings, &c. vi. Take a pound of logwood chips, a quarter of a pound of Brazil wood, and boil for an hour and a half in a gallon of water. Brush the wood several times with this decoction while hot. Make a decoction of nut galls by simmering gently, for three or four days, a quarter of a pound of the galls in two quarts of water; give the wood three coats of this, and, while wet, lay on a solution of sulphate of iron (two ounces to a quart), and when dry, oil or varnish. vii. Give three coats with a solution of copper filings in aquafortis, and repeatedly brush over with the logwood decoction, until the greenness of the copper is destroyed. viii. Boil half a pound of logwood chips in two quarts of water, add an ounce of pearlash, and apply hot with a brush. Then take two quarts of the logwood decoction, and half an ounce of verdigris, and the same of copperas; strain, and throw in half a pound of iron rust. Brush the work well with this, and oil.

1431. Word. Blue.-i. Dissolvo copper filings in aquafortis, brush the wood with it, and then go over the work with a hot solution of pearlash (two ounces to a pint of water) till it assumes

a perfectly blue colour. ii. Boil a pound of indigo, two pounds of woad, and three ounces of alum, in a gallon of water; brush well over until throughly stained.

1432. Imitation of Botany Bay Wood.—Boil half a pound of French Berries (the unripe berries of the *rhamnus infectorius*) in two quarts of water till of a deep yellow, and while boiling hot give two or three coats to the work. If a deeper colour is desired, give a coat of logwood decoction over the yellow. When nearly dry form the grain with No. viii. black stain (see par. 1430) used hot; and when dry, dust and varnish.

1433. Wood. Green.—Dissolve verdigris in vinegar, and brush over with the hot solution until of a proper colour.

1434. Wood. Mahogany Colour.— Dark. i. Boil half a pound of madder and two ounces of logwood chips in a gallon of water, and brush well over while hot; when dry, go over the whole with pearlash solution, two drachms to the quart. ii. Put two ounces of dragon's-blood, bruised, into a quart of oil of turpentine; let the bottle stand in a warm place, shake frequently, and, when dissolved, steep the work in the mixture.

1435. Wood. Light Red Brown.i. Boil half a pound of madder and a quarter of a pound of fustic in a gallon of water; brush over the work when boiling hot, until properly stained. ii. The surface of the work being quite smooth, brush over with a weak solution of aquafortis, half an ounce to the pint, and then finish with the following:-Put four ounces and a half of dragon's blood and an ounce of soda, both well bruised, to three pints of spirits of wine; let it stand in a warm place, shake frequently, strain, and lay on with a soft brush, repeating till of a proper colour; polish with linseed oil or varnish.

1436. Wood. Purple-Brush the work several times with the logwood decoction used for No. vi. black (see par. 1430), and when perfectly dry, give a coat of pearlash solution -one drachm to a quart-taking eare to lay it on evenly.

1437. Wood. Red.—i. Boil a pound of Brazil wood and an ounce of pearlash in a gallon of water, and while hot brush over the work until of a proper colour. Dissolve two ounces of alum in a quart of water, and brush the solution over the work before it dries. ii. Take a gallon of the above stain, add two more ounces of pearlash; use hot, and brush often with the alum solution. iii. Use a cold infusion of archil, and brush over with the pearlash solution used for No. 1434.

1438. Imitation of Rosewood .--- i. Boil half a pound of logwood in three pints of water till it is of a very dark red, add half an ounce of salt of tartar; stain the work with the liquor while boiling hot, giving three coats; then, with a painter's graining brush, form streaks with No. viii. black stain (see par. 1430); let the work dry, and varnish. ii. Brush over with the logwood decoction used for No. vi. black, three or four times; put half a pound of iron filings into two quarts of vinegar; then with a graining brush, or cane bruised at the end, apply the iron filing solution in the form required, and polish with bees'-wax and turpentine

when dry, or varnish. 1439. Wood. *Yellow.* — i. Brush over with the tineture of turmeric. ii. Warm the work and brush over with weak aquafortis, then hold to the fire. Varnish or oil as usual.

1440. Laws of Employers and Employed.

1441. Hiring and Dismissal.—It is customary with respect to domestic servants, that if the terms are not otherwise defined, the hiring is by the month, and may be put an end to by either party giving a month's warning; or, at the will of the employer, a month's wages.

1442. An Employer may Dismiss a Servant upon paying wages for one month beyond the date of actual dismissal, the wages without service being

Digitized by Microsoft®

deemed equivalent to the extra board and lodging with service.

1443. There are Distinctions with respect to Clerks, and servants of a superior class. A month's warning or wages will not determine the engagements of servants of this class.

1444. The Terms on which Clerks and superior servants are employed being very various, it is desirable to have some specific agreement, or other proof of the conditions of service and wages.

1445. Agreements with Menial Servants need not be stamped; but contracts of a higher and special character should be.

1446. The Terms of an Agreement should be distinctly expressed, and be signed by both parties. And the conditions under which the agreement may be terminated by either party should be fully stated.

1447. Every Agreement should bear Evidence of Mutuality of interest. If one party agrees to stay with another, and give gratuitous services, with the view of acquiring knowledge of a business, and the other party does not agree to employ and to *teach*, the agreement is void, as being without consideration.

1448. An Employer must Contract to Employ, as well as a servant to serve, otherwise the employer may.put an end to the contract at his own pleasure. In such a case a servant may be dismissed without notice.

1449. An Agreement to give Permanent Employment is received as extending only to a substantial and reasonable period of time, and that there shall be no immediate and peremptory dismissal, without cause.

1450. When no Stipulation is made at the time of the hiring, or in the agreement, that a servant shall be liable for breakages, injuries from negligence, &c., the employer can only recover from the servant by due process of law.

1451. It is a Prudent Stipulation that, if a servant quit his employ before the specified time, or without due notice, a certain amount of wages shall be forfeited; otherwise the employer can only recover by action for damages.

1452. In the case of Livery Servants, it should be agreed that, upon quitting service, they deliver up the liveries; otherwise disputes may arise that can only be determined by recourse to law.

1453. When a Master to whom an Apprentice is bound for a particular trade, changes that trade for another, the indenture binding the apprentice becomes null and void.

1454. If a Servant, retained for a year, happen within the period of his service to fall sick, or to be hurt or lamed, or otherwise to become of infirm body by the act of God, while doing his master's business, the master cannot put such servant away, nor abate any part of his wages for such time.

1455. But this does not interfere with the Right of an Employer to determine a contract for services in those cases where terms of discharge are specified in the contract of hiring. In such cases, inability to serve, through sickness or other infirmity, puts an end to right to wages, which are in consideration of such services.

1456. When the Hiring of a Superior Servant is for a year, if the servant, prior to the expiration of the year, commits any act by which he may be lawfully discharged, he cannot claim wages for the part of the year which he may have served.

1457. But a Menial Servant may elaim up to the date of his dismissal, unless his discharge be for embezzlement or other felonious acts.

1458. Upon the Death of a Servant, his personal representative may claim arrears of wages due, unless the contract of employment specified and required the completion of any particular period.

1459. When a Master becomes Bankrupt, the wages or salary of any clerk or servant in his employ, not ex-

ceeding four months' wages or salary, and not more than £50, is payable in full before the general creditors receive anything. So also the wages of any labourer or workman not exceeding two months' wages. For any further sums due to him, the clerk, servant, or workman must prove against the bankrupt's estate the same as other creditors.

1460. Receipts should be taken for Wages paid. Where servants have been under age, it has been held that moneys advanced for fineries and extravagances unbecoming to a servant did not constitute payment of wages, and the employer has been compelled to pay again.

1461. Moneys paid to a Married Woman.—The receipt of a married woman is a good discharge for any wages or earnings acquired or gained hy her in any employment or occupation in which she is engaged separately from her husband.

1462. A Master may become liable for Medical Attendance upon his sick servant if he calls in his own medical man, and orders him to attend to the servant.

1463. When a Servant is Discharged for any just cause, he cannot claim wages beyond the last pay-day under the contract of hiring.

1484. A General Hiring of a Clerk or warehouseman is for a year, even though the wages be paid by the month, unless a month's warning or wages be specified in the contract of employment.

1465. Where a Servant Beserves to Himself Special Privileges, such as particular portions of his time, the hiring becomes special, and cannot be governed by the terms of general engagements. So, also, where a servant stipulates to be exempted from particuhr duties that usually belong to his situation.

1466. Should a Servant Refuse to perform any duty required from him his right so to refuse will generally be determined by the usages prevailing among servants of a similar class. 1467. A Servant being Seduced from the Employment of a master, the latter has a right of action against the seducer for losses sustained.

1468. It is an Established Maxim in Law, that whoever does an act by the hands of another shall be deemed to have done it himself. And hence, in many matters, masters are responsible for the acts of their servants. But if a servant does an unlawful act, not arising eut of the discharge of his duties to his master, then the employer is not responsible.

1469. Purchase of Goods by Servants for Employer.—A servant cannot by buying goods for his employer's use pledge his master's credit, unless his master authorized him to do so, or unless the master has previously paid for goods bought by the servant in like manner on a former occasion. If a master contracts with a servant to provide certain things and pays him for so doing, a tradesman supplying the things can only sue the servant and not the master for his money.

1470. An Action will not lie against an employer for giving an unfavourable character of a servant, even though it be in writing. Communications of this nature, in answer to inquiries, are considered privileged. But if it can be proved that an employer has given a *false* character from motives of *malice*, then an action for libel will lie against him; but the representations must be proved to be false as well as malicious.

1471. Laws of Landlord and Tenant.

1472. Leases.—A lease is a converance of premises or lands for a specified term of years, at a yearly rent, with definite conditions as to alterations, repairs, payment of rent, forfeiture, &c. Being an instrument of much importance, it should always be drawn by a respectable attorney, who will see that all the conditions, in the interest of the lessee, are fulfilled.

1473. Precaution. — In taking a lease, the tenant's solicitor should care

fully examine the covenants, or if he take an underlease, he should ascertain the covenants of the original lease, otherwise, when too late, he may find himself so restricted in his occupation that the premises may be wholly useless for his purpose, or he may be involved in perpetual difficulties and annovances; for instance, he may find himself restricted from making alterations convenient or necessary for his trade; he may find himself compelled to rebuild or pay rent in case of fire ; he may find himself subject to forfeiture of his lease, or other penalty, if he should underlet or assign his particular interest, carry on some trade, &c.

1474. Covenants.—The covenants on the landlord's part are usually for the quiet enjoyment of the premises by the lessee. On the tenant's part, they are usually to pay the rent and taxes; to keep the premises in suitable repair; and to deliver up possession when the term has expired.

1475. Rent and Taxes.—The lessee covenants to pay the rent and all taxes, except the land and property taxes, which may be deducted from the rent.

1476. Assignments.—Unless there be a covenant against assignment, a lease may be assigned, that is, the whole interest of the lessee may be conveyed to another, or it may be underlet; if, therefore, it is intended that it should not, it is proper to insert a covenant to restrain the lessee from assigning or underletting. Tenants for terms of years may assign or underlet, but tenants at will cannot.

1477. Repairs. — A tenant who covenants to keep a house in repair is not answerable for its natural decay, but is bound to keep it wind and water tight, so that it does not decay for want of cover. A lessee who covenants to pay rent and keep the premises in repair, is liable to pay the rent although the premises may be burned down, unless a stipulation to the contrary be inserted in the lease.

1478. Neglect of Repairs by Landlord.—If a landlord covenant to repair, and neglect to do so, the tenant may do it, and withhold so much of the rent. But it is advisable that notice thereof should be given by the tenant to the landlord, in the presence of a witness, prior to commencing the repairs.

1479. Bight of Landlord to Enter Premises.—A landlord may enter upon the premises (having given previous notice, although not expressed in the lease), for the purpose of viewing the state of the property.

1480. Termination of Leases.-A tenant must deliver up possession at the expiration of the term (the lease being sufficient notice), or he will continue liable to the rent as tenant by sufferance without any new contract; but if the landlord recognises such tenancy by accepting a payment of rent after the lease has expired, such acceptance will constitute a tenancy; but previous to accepting rent, the landlord may bring his ejectment without notice; for, the lease having expired, the tenant is a trespasser. A lease covenanted to be void if the rent be not paid upon the day appointed, is good, unless the landlord make an entry.

1481. Married Women, with the concurrence of their husbands, may grant leases by deed for any term. Husbands, seised in right of their wives, may grant leases for twenty-one years. If a wife is executrix, the husband and wife have the power of leasing, as in the ordinary case of husband and wife. A married woman living separate from her husband may by taking a lease bind her separate estate for payment of the rent and performance of the covenants.

1482. Copyholders. — Copyholders may not grant a lease for longer than one year, unless by custom, or permission of the lord: and the lease of a steward of a manor is not good, unless he is duly invested with a power for that purpose.

1483. Notices .- All notices, of

whatever description, relating to tenancies, should be in writing, and the person serving the said notice should write on the back thereof a memorandum of the date on which it was served, and should keep a copy of the said notice, with a similar memorandum attached.

1484. Yearly Tenancies.- Houses are considered as let for the year, and the tenants are subject to the laws affecting annual tenancies, unless there be an agreement in writing to the contrary.

1485. Agreement for taking a House on an Annual Tenancy .- Memorandum of Agreement, entered into this ----- day of L. O., of _____, as follows -

The said R. A. doth hereby let unto the said L. O. a dwelling-house, situate in -----, in the parish of -----, for the term of one year certain, and so on from year to year, until half a year's notice to quit he given by or to either party, at the yearly rent of _____ pounds, payable quarterly; the tenancy to commence at ----- day next.

And the said R. A. doth undertake to pay the land-tax, the property-tax, and the sewer-rate, and to keep the said house in all necessary repairs, so long as the said L.O. shall continue thereir. And the said L. O. doth undertake to take the said house of R. A. for the before-mentioned term and rent, and pay all rates and taxes, except as aforesaid. The said R. A. to be at liberty to re-enter if any rent shall be in arrear for 21 days, whether such rent has been demanded or not.

Witness our hands, the day and year R. A. aforesaid.

L. O. Witness, G. C.

1486. Payment of Taxes by Lardlord .- If the landlord agree to pay all the rates and taxes, then a different wording of the agreement should take place, as thus :-

And the said R. A. doth undertake to pay all rates and taxes, of whatever nature or kind, chargeable on the said house and premises, and to keep the said house in all necessary repairs, so long as the said L. O. shall continue therein.

1487. Indemnity from Arrcars .---If the landlord agree to secure the incoming tenant from all arrears (and the tenant should see to this) due on account of rent, rates, and taxes, the indemnification should be written on a separate paper, and in something like the following terms :---

1488. Indemnification against Rents, Rates and Taxes in Arrear .--- I, R. A., landlord of a certain house and premises now about to be taken and occupied by L.O., do hereby ^agree to indemnify the said L. O. from the payment of any rent, taxes, or rates in arrear, prior to the date of the day at which his said tenancy commences. As witness my hand this — day of — 18

> R. A., Landlord of the above

Witness, G. C.

premises. 1489. Agreement for taking a House f.r Three Years .- Memorandum of an agreement made the ----- day of -----. 18 , between R. A., of ----, and L. O.

of _____, as follows :--

The said R. A. doth let unto the said L. O. a house (and garden, if any) with appurtenances, situate in -----, in the parish of -----, for three years certain. The rent to commence from ----- day next, at and under the yearly rent of -----, payable quarterly, the first payment to be at ----- day next.

The said L. O. doth agree to take the said house (and garden) of the said R. A. for the term and rent payable in manner aforesaid ; and that he will, at the expiration of the term, leave the house in as good repair as he found it [reasonable wear and tear excepted]. The said R. A. to be at liberty to re-enter, if any rent shall be in arrcar for 21 days, whether such rent has been demanded or not. Witness our hands.

Witness, G. C.

R. A. L. O.

1490. Payment of Rent .--Rent is usually payable at the regular quarter-days, namely, Lady-day, cr March 25th; Midsummer Sep-Tune 24th; Michaelmas-day, Sepor tember 29th; and Christmas-day, December 25th. It is due at mid-day;

but no proceedings for non-payment, where the tenant remains upon the premises, can be taken till the next day.

1491. Payment of Rent Imperative.—No consideration will waive the payment of the rent, should the landlord insist on demanding it. Even should the house be burnt, blown, or fall down, the tenant is still liable for rent; and the tenancy can only be voidable by the proper notice to quit, the same as if the house remained in the most perfect condition.

1492. Demanding Rent. — The landlord himself is the person most proper to demand rent; he may employ another person, but if he does, he must authorize him by letter, or by power of attorney; or the demand may be objected to.

1493. Receipt for Rent.—When an agent has been duly authorized, a receipt from him for any subsequent rent is a legal acquitance to the tenant, notwithstanding the landlord may have revoked the authority under which the agent acted, unless the landlord should have given the tenant due and proper notice thereof.

1494. Legal Tender.—A tender of rent should be in the current coin of the kingdom. But a tender of Bank of England notes is good, even in cases of distress.

1495. Form of a Receipt for Rent.-Received of Mr. L. O. the sum of ten pounds ten shillings, for a quarter's rent due at Lady-day last, for the house, No. , __________ street.

£10 10s. [Stamp] R. A.

1496. If the receipt he given by an agent, it should be signed :---

G. C.,

Agent for R. A., landlord of the above premises.

1497. Care of Receipts for Rent. — Be careful of your last quarter's receipt for rent, for the production of that document bars all prior claim. Even when arrears have been due on former cuarters, the receipt, if given for the last quarter, precludes the landlord from recovery thereof.

1498. Notice to Quit — When either the landlord or tenant intends to terminate a tenancy, the way to proceed is by a notice to quit, which is drawn up in the two following ways:—

1499. Form of a Notice to Quit from a Tenant to his Landlord.—Sir,—I hereby give you notice, that on or before the day of — next, I shall quit and deliver up possession of the house and premises I now hold of you, situate at —, in the parish of —, in the county of —.

Dated the _____ day of _____, 18 Witness, G. C. L. O. To Mr. R. A.

1500. Notice from Landlord to his Tenant. —Sir,—I hereby give you notice to quit and deliver up possession to me of the house and appurtenances, situate No. _____, which you now hold of me, on or before _____ next.

Dated _____. 18 .

(Signed) R. A. (landlord).

To Mr. L. O.

1501. Notice to Quit.-An opinion is very generally entertained, however, that a quarter's warning to quit, where the house is of small rental, is sufficient notice; but where the rent is payable quarterly, or at longer intervals, this is a mistake, for unless a special agreement is made defining the time to be given as a warning, six months' notice to quit must be given, to expire on the same day of the year upon which the tenancy commenced. Where the rent is payable weekly or monthly, the notice to quit will be good if given for the week or month, provided care be taken that it expires upon the day of the week or month of the beginning of the tenancy.

1502. Form of Notice from a Landlord to his Tenant to Quit or Pay an increased Rent. —To Mr. R. A.—Sir,—I hereby give you notice to deliver up possession, and quit on or before ———, the [here state the house or apartment] and appurtenances which you now hold of me In [insert the name of street, &c.], and in default of your compliance therewith, I do and will insist on your paying me for the same, the [annual or monthly] rent of ——, being an additional rental of — pounds per annum [over and above the present annual rental] rent, for such time as you shall detain the key and keep possession over the said notice.

Witnessmy hand, this — day of —, 18 Witness, G.C. L.O.

1503. Refusal to Give up Possession.—If a tenant holds over, after receiving a sufficient notice to quit, in writing, he becomes liable to pay double the yearly value; if he holds over after having himself given even parole notice to quit, he is liable to pay double rent.

1504. Lodgings and Lodgers.

1505. The Goods of a Lodger are not liable to distress for rent due to the superior landlord.

1506. Distraint on Furniture, etc., of Lodger.-If any furniture, goods, or chattels of a lodger are distrained for rent due to the superior landlord, the lodger should immediately serve the superior landlord or his bailiff with a declaration in writing, setting forth that the immediate tenant of the house has no interest in the things distrained which belong to the lodger, and also setting forth whether any and what rent is due, and for what period, from the lodger to his immediate landlord; and the lodger should pay to the superior landlord, or his bailiff, the rent so due from him, so much as shall be sufficient to discharge the claim of the superior landlord. The lodger should make out and sign an inventory of the things claimed by him, and annex it to his declaration.

1507. Application to Magistrate, etc., if Landlord proceed with Distress. —If, after taking these steps, the superior landlord, or his bailiff, should proceed with a distress upon the lodger's goods, the lodger should apply to a stipendiary magistrate or to two justices of the peace, who will order his goods to be restored to him.

1508. Broker Entering Apartments. —A broker having obtained possession through the onter door, may break open any of the private doors of the lodgers, if necessary, for the purpose of distraining the goods of the tenant.

1509. Renting for a specific Term. — If lodgings are taken for a certain and specified time, no notice to quit is necessary. If the lodger, however, continue after the expiration of the term, he becomes a regular lodger, unless there is an agreement to the contrary. If he owe rent, the housekeeper can detain his goods whilst on the premises, or distrain, as a landlord may distrain the goods of a tenant.

1510. Lodgers and Householders bound by the same Law.—No distinction exists between lodgers and other tenants as to the payment of their rent, or the turning them out of possession; they are also similarly circumstanced with regard to distress for rent, as householders, except that (as above mentioned) the goods of lodgers cannot be distrained for rent due to the superior landlord.

1511. Weekly Tenants.—In case of weekly tenants, the rent should be paid weekly, for if it is once let to run a quarter, and the landlord accept it as a quarter, the tenant cannot be forced to quit without a quarter's notice.

1512. Yearly Lodgers.—Lodgings by the year should only be taken from a person who is either proprietor of the house, or holds possession for an unexpired term of years.

1513. Furnished Lodgings.— Furnished lodgings are usually let by the week, on payment of a fixed sum, part of which is considered as rent for the apartment, and part for the use of the furniture. In some instances an agreement is made for so much per week rent, and so much for the use of the furniture, and to place all moneys received to the account of the furniture, until that part of the demand shall be satisfied, as the landlord cannot distrain for the use of his furniture.

1514. Lodgers Leaving Apartments without Notice.—Persons renting furnished apartments frequently absent them-elves without apprising the householder, perhaps with the rent in arrear. If there is probable reason to believe that the lodger has left, on the second week of such absence the householder may send for a policeman, and in his presence enter the lodger's apartment and take out the latter's property, and secure it until application is made for it.

1515. Verbal Agreements.—If a person make a verbal agreement to take lodgings at a future day, and decline to fulfil his agreement, the housekeeper has no remedy, and even the payment of a deposit makes no difference.

1516. Landlord using Lodger's Apartments.—If a landlord enter and use apartments while his tenant is in legal possession, without his consent, he forfeits his right to recover rent.

1517. Lodgings to Immodest Women. —If lodgings are let to an immodest woman, to enable her to receive visitors of the male sex, the landlord cannot recover his rent. But if the landlord did not know the character of the woman when he let the lodgings, he may recover, but not if *after* he knew the fact he permitted her to remain as his tenant. If the woman, however, merely lodges there, and has her visitors elsewhere, her character will not affect his claim for rent.

1518. Rent Recoverable.—If a lodger quit apartments without notice, the landlord can still recover his rent hy action, although he has put up a bill in the window to let them.

1519. Removing Goods. — Removing goods from furnished lodgings, with intent to steal, is a felony: unlawfully pledging is a misdemeanour.

1520. Liability for Rent.—Where the lodger has removed, and there are no goods whereon to make a levy, the rent becomes a debt, and can only be recovered as such in the County Court of the district.

agrees to let, and the said L. O. to take, all that messuage or tenement (with the garden and appurtenances thereto) situate at, &c. [or if an apartment be the subject of demise, all the entire first floor, particularly describing the other appurtenances], together with all the furniture, fixtures, and other things mentioned and comprised in the schedule hereunder written, for the space of ----months, to be computed from the ----- day of ------ at the rent of ----- pounds per quarter, piyable quarterly, the first quarterly payment to be made on the ---- day of ---- next ensuing the date hereof. And it is further agreed, by and between the said parties, that each party shall be at liberty to determine the said tenancy, on giving to the other a quarter's notice in writing. And the said L. O. agrees, that In the determination of the tenancy, he will deliver up the said dwelling-house (or the entire first floor, &c.), together with all the fixtures and furniture as aforesaid, in as good a condition as the same now are, reasonable wear and tear thereof excepted, and shall and will replace any of the crockery and china or other utensils that shall be broken or otherwise damaged. In witness, &c.- [Here is to follow the Inventory. or List of Articles referred to above.]

1522. Remedies to Recover Rent.—Distress is the most efficient remedy to recover rent, but care should be taken that it be done legally; if the distress be illegal, the party aggrieved has a remedy by action for damages. Excessive distresses are illegal. The distrainer ought only to take sufficient to recover the rent due, and costs; if, however, the articles sell for a greater sum than is sufficient to pay these, the remainder must be returned to the tenant, who can demand a bill of the sale, and recover the overplus, if any.

1523. Distress, Legal and Illegal.—A distress can be made only for rent that is due, and cannot be made until the day after, nor unless it has been demanded by the landlord or his agent. The outer door nust not be livoken open for the purpose of distraining, neither can the distress be made between sun-setting and sun-rising, nor

.

on Sunday, Good Friday, or Christmasday, nor after the rent has been rendered to the landlord or his agent. A second distress can be made, if the value of the first is not enough to pay the rent and costs, but not if, at the time of making the first distress, there were sufficient goods upon the premises to satisfy the full amount, if the landlord had then thought proper to take them.

1524. Seizure of Goods removed. -Goods conveyed off the premises to prevent a distress may be seized anywhere within thirty days after the removal, and if force is resorted to by the landlord, it must be in the presence of a constable; but goods removed before the rent is actually due cannot be followed, but the rent can be recovered by action as a debt in the County Court. The general rule is, that nothing can be distrained which cannot be returned in the same condition as before the distress was made.

1525. Brokers' and Appraisers' Duties.-The distraining broker cannot be one of the appraisers, nor can he value the goods-such a proceeding would render the distress illegal, and the tenant could obtain damages. The persons chosen as appraisers must not be interested in the distress; also, if the person distraining were chosen one of the appraisers, the distress would be illegal.

1526. Bankrupts' and Insolvent's Rent.-In cases of bankruptcy not more than one year's rent is obtainable by distress; if more be due, the landlord is only entitled to come in with the rest of the creditors for the further sum due.

1527. Illegal Charges.—According to 57 Geo. III., cap. 93, no person distraining for rent, where the sum demanded does not exceed £20, shall take other charges than those in the schedule below; the party charging more can be sued for treble the amount unlawfully taken.

s. d.

0 3 0

1528. Expenses :---

Levying a distress

Man in possession, per day, if

the rent due be under £20 . . 0 2 6 Appraisement, 6d. in the pound on the value of the goods, if above £20.

Appraisement, 1s. in the pound on the value of the goods, if under £20.

Expenses of advertising, &c.

Catalogues, sale, and commission, 1s. in the pound on the produce of the sale.

Where the sum distrained for exceeds £20, the above Act does not apply, and the only rule is that the charges must be reasonable.

1529. Brokers' Charges .- Brokers must give copies of charges in all cases.

1530. Valuation and Sale of Goods. -The goods, when valued, are usually bought by the appraiser at his own valuation, and a receipt at the bottom of the inventory, witnessed by the person who swore them, is a sufficient discharge.

1531. Stamped Agreements .---Much uncertainty having existed as to the legal nature of the agreements on paper between landlords and tenants, the following communication to the proper authorities, and their reply, will be interesting to all concerned :---

1532. "To the Commissioners of Inland Revenue, Somerset House, London .- Middlesbro', Aug. 18th, 1855 .- Sirs,-The seaport town of Middlesbro', in the county of York, contains about 14,000 inhabitants, and many dwelling-houses and shops are let from quarter to quarter, and from year to year, upon written memorandums of agreement, where the rents are under £20 a year; and as some difference of opinion exists respecting the proper stamp duties to be paid on such agreements, your opinion is requested, whether the common lease stamp for such an agreement will be sufficient, or what other stamps (if any) will such memorandums require?-- Your most obedient servant, WM. MTERS, Solicitor."

Answer .- "Inland Revenue Office, Somerset House, London, 27th August, 1855 .--Sir,-The Board having had before them your letter of the 18th inst., I am directed, in reply, to state that the documents therein referred to will be chargeable with stamp duty as leases whether the tenancy be from quarter to quarter, or from year to Digitized by Microsoft®

year.—I am, sir, your obedient servant, THOMAS FINGLE.—W. Myers, Esg."

1533. Stamped Documents. — In all cases where the law requires a stamp, whether for an agreement or a receipt, do not omit it. As the stamp laws are liable to frequent alterations, it is best to refer to the tables in the recognised almanacks for the year, or to make inquiries at the stamp offices.

1534. Debtor and Creditor.

1535. Bankruptcy.—The former distinction between insolvents and bankrupts is now abolished. All debtors, traders or not, are now subject to the laws of bankruptcy. Marries Women are now liable to be made bankrupt; but no person under age, except under certain circumstances, with the sanction of the Receiver. Liquidation by private arrangement is abolished.

1536. Bankrupt y Proceedings commence with a petition, either by the debtor himself or by a creditor or creditors. All petitions go before the High Court (or the district County Court), and no composition or arrangement is sanctioned until after the debtor has been publicly examined. All proceedings are controlled by the Court. For bankruptey purposes, the County Courts have all the powers and jurisdiction of the High Court of Justice.

1537. "Acts of Bankruptcy" comprise: --Assignment of property for benefit of creditors; fraudulent transfer of property; leaving, or remaining out of, England, or absence from dwellinghouse to defeat or delay creditors; filing declaration of insolveney or presenting a bankruptcy petition against self; levy of execution; failure to comply with a bankruptcy notice to pay a judgment debt: giving notice to creditors of suspension of payment; and having a receiving order made against one.

1538. Receiving Order.—If a debtor commit an act of tankruptcy, the Court may, on petition cither by creditor or approved by credit nation of the bank

debtor, make a receiving order for the protection of the estate. All receiving orders to be advertised in the *London Gasette* and locally.

Petition .- A creditor (or 1539. creditors) cannot present a petition unless the debt (or debts) amount to £50; the debt nust be a liquidated sum, payable now or at some future time; the act of bankruptcy on which the petition is grounded must have occurred within three months before presentation of petition; and the debtor must be domici'ed in, or within a year before petition have resided in or had a place of business in, England. No petition can, after presentment, be withdrawn without leave of the Court. A creditor's petition must be accompanied by affi-. davits verifying the statements therein.

1540. Official Receiver.—On a receiving order being made, the debtor's property vests in the Official Receiver, who must summon a first meeting of creditors, giving to each not less than seven days' notice of time and place in . the *Gazette* and locally.

1541. The Meeting of Creditors summoned as above shall consider whether a proposal for a composition or scheme of arrangement shall be entertained, or whether the debtor shall be adjudged bankrupt, and the mode of dealing with the debtor's property.

1542. Duties of Debtor. — The debtor must furnish the Official Receiver with a full statement of his affairs in the prescribed form, verified by affidavit, and sll such information as the Receiver may require. This statement, if made on a debtor's petition, must be submitted to the Receiver with in three days of the date of the receiving order; if on a creditor's petition, within seven days; or the debtor will be liable to be adjudged bankrupt on petition to the Court by Receiver or creditor.

1543. Public Examination.—Before any resolution or composition is approved by creditors, a public examination of the bankrupt, on oath, must

be held by the Court, at which the Receiver must be present

1544. Composition or Scheme of Arrangement.—The creditors may at their first meeting or any adjournment thereof, by special resolution, ent-rain a composition or scheme of arrangement, and if the same be accepted by the creditors, sp.lication must be made to the Court to approve it, the Official Receiver reporting as to the terms of the composition or arrangement, which the Court will approve or reject according to the circumstatices.

1545. Default in Payment of Instalments, in composition or scheme, renders the debtor liable to be adjudged bankrupt on applica ion by any creditor to the Court.

1546. Adjudication of Bankruptcy when a Composition is not accepted .- If after a receiving order has been made the creditors resolve that the debtor be adjudged bankrupt, or pass no resolution, or do not meet, or if a composition or scheme is not accepted and approved within fourteen days after the debtor's public examination, the Court will adjudge the debtor bankrupt, and his property shall become divisible among his creditors, and shall vest in a Trustee. Notice of such adjudication must be advertised in the London Gazette and locally.

1547. Appointment of Trustee.— The creditors of a bankrupt may, by resolution, appoint a Trustee of the debtor's property. If this has not been done prior to adjudication, the Official Receiver shall call a credito s' meeting for that purpo-e. The creditors may resolve to leave the appointtors may resolve to leave the appointment to the committee of inspection. The person app inted shall kive security to the Board of Trade, which shall, if it sees fit, certify the appointment. If no Trustee is appointed by the creditors, the Board may appoint one.

1548. A Committee of Inspection must not exceed five, nor be less than three, in number, and must be creditors qualified to vote, or their authorised representatives. 1549. The Bankrupt must Render every Assistance to creditors in realizing his property. He must produce a clear statement of his affairs at the first meeting. He must be present for public examination on the day named by the Court and the adjournment thereof. He must also furnish a list of debts due to or from him. He must atteed all meetings of creditors, and wait on the Trustee when required to answer any questions regarding his property, and to execute all documents and to carry out anything that may be ordered by the Trustee or the Court.

the Court. 1550. The Trustee's Duties are to manage the estate and distribute the proceeds, under regulation of the committee of inspection, or of resolutions arrived at by the creditors at any general meeting. He has to call ueetings of committee and creditors when recessary. He can transfer or dispose of the bankrupt's property for the benefit of the creditors as the bankrupt could have done himself prior to his tankruptcy. He can also carry on the bankrupt's property creditors, and sell bankrupt's property by public auction or private contract.

1551. The Trustee must Render Accounts to the Board of Trade not less than twice a year; and must pay all money received into the Bankuptey Estates Account, kept by the Board of Trade at the Bank of England, and not, in any 'ircumstances, into his private banking account.

1552. Certain Debts have Priority, and must be paid in full, or as far as assets will admir. These are—parochial and local rates, due at date of receiving order, or within a year before; assessed land, property, and income tax. up to April 5th next before date of order, not exceeding one year's assessment; wages and salaries of clerks, servants, labourers, or workmen, not exceeding £50, due for four months' service.

1553. Landlord may Distrain for

Digitized by Microsoft®

Rent either before or after bankruptcy, but only for one year's rent if after bankruptcy. Any balance beyond one year's rent must be proved as in case of an ordinary debt.

1554. Allowance for Maintenance may be made to bankrupt by the Trustee with consent of committee of inspection, for his support, or for services in winding up the estate. Where the bankrupt is a beneficed clergyman, the Trustee may apply for sequestration of profits, and, with concurrence of the bishop, allow a sum equal to a curate's stipend for bankrupt's services in the In the case of officers and parish. civil servants, in receipt of salary, the Court directs what part of bankrupt's income shall be reserved for benefit of creditors.

1555. A Final Dividend may be Declared when the Trustee and committee of inspection consider that as much of the estate has been realised as can be done fairly without needlessly protracting the bankruptcy.

1556. Bankruptoy may be declared Closed, and order to that effect published in the *London Gazette*, when the Court is satisfied that all bankrupt's property has been realised, or a satisfactory arrangement or composition made with the creditors.

1557. Order of Discharge may be Granted by the Court on the application of the bankrupt at any time after adjudication. The Court may suspend or withhold order if bankrupt has kept back property or acted fraudulently.

1558. In Cases of Fraud, the bankrupt may be proceeded against under the Debtors Act, 1869, under which he may be imprisoned for not exceeding two years with or without hard labour.

1559. Settlement of Property by a Debtor on Wife and Children will become void if the settlor becomes bankrupt within *two* years after date of settlement, and within *twn* years unless it can be proved that the settlor was able to pay his debts when settlement was made without aid of property settled. This does not apply to a settlement made before marriage, or after marriage of property accruing in the right of wife, or settlement made in favour of purchaser in good faith for valuable consideration.

1560. Arrest of the Debtor may be ordered by the Court if, after a bankruptcy notice or petition, there is reason to believe he is about to abscond or to remove, conceal, or destroy any of his goods, books, &c., or if, after a receiving order, he removes any goods above the value of $\pounds 5$, or if, without good cause, he fails to attend the Court for examination.

1561. Breach of Promise of Marriage .- Oral engagements and promises to marry will sustain an action, unless the marriage is limited to take place upwards of a year from the making of the contract, in which case the agreement to marry must be in No plaintiff can recover a writing. verdict unless his or her testimony shall be corroborated by some other material evidence in support of the promise. The conduct of the suitor, subsequent to the breaking off the engagement, would weigh with the jury in esti-mating damages. An action may be commenced although the gentleman is The length of time not married. which must elapse before action must be reasonable. A lapse of three years, or even half that time, without any attempt by the gentleman to renew the acquaintance, would lessen the damages very considerably-perhaps do away with all chance of success, unless the delay could be satisfactorily explained. The mode of proceeding is by an action at law. For this an attorney must be retained, who will manage the whole affair to its termination. The first proceeding (the writ, service thereof, &c.) costs from £2 to £5. The next proceeding-from a fortnight to a month after service of the writ-costs about £5 more. The whole costs, to the verdict of the jury, from £35 to £50, besides the expenses of the lady's witnesses. If the verdict be in her favour, the other side have to pay her

Digitized by Microsoft®

costs, with the exception of about £10. If the verdict be against her, the same rule holds good, and she must pay her opponent's costs—probably from £60 to $\pounds 70$.

1562. Before Legal Proceedings are Commenced, a letter should be written to the gentleman, by the father or brother of the lady, requesting him to fulfil his engagement. A copy of this letter should be kept, and it had better be delivered by some person who can prove that he did so, and that the copy is correct: he should make a memorandum of any remarks or conversation.

1563. We give an Abstract or two from the law authorities: they will, we have no doubt, be perused by our fair readers with great attention, and some satisfaction. "A man who was paying particular attentions to a young girl, was asked by the father of the latter, after one of his visits, what his intentions were, and he replied, 'I have pledged my honour to marry the girl in a month after Christmas; and it was held that this declaration to the father, who had a right to make the inquiry, and to receive a true and correct answer, taken in connection with the visits to the house, and the conduct of the young people towards each other, was sufficient evidence of a promise of marriage."

1564. "The Common Law does at altogether discountenance long not engagements to be married. If parties are young, and circumstances exist, showing that the period during which they had agreed to remain single was not unreasonably long, the contract is binding upon them; but if they are advanced in years, and the marriage is appointed to take place at a remote and unreasonably long period of time, the contract would be voidable, at the option of either of the parties, as being in restraint of matrimony. If no time is fixed and agreed upon for the performance of the contract, it is in contemplation of law a contract to marry within a reasonable period after request.

1565. "Either of the Parties, therefore, after the making of such a contract, may call upon the other to fulfil the engagement; and in case of a refusal, or a neglect so to do on the part of the latter within a reasonable time after the request made, the party so calling upon the other for a fulfilment of the engagement may treat the betrothment as at end, and bring an action for damages for a breach of the engagement. If both parties lie by for an unreasonable period, and neither renew the contract from time to time by their conduct or actions, nor call upon one another to carry it into execution, the engagement will be deemed to be abandoned by mutual consent, and the parties will be free to marry whom they please."

1566. "The Roman Law very properly considered the term of two years amply sufficient for the duration of a betrothment; and if a man who had engaged to marry a girl did not think fit to celebrate the nuptials within two years from the date of the engagement, the girl was released from the contract."

1567. Deed of Separation between a Man and his Wife. -- This indenture, made the ----- day of_____, in the year of our Lord 1864, between Charles B-, of -----, of the first part, Anna R-B- (the wife of the said Charles B-), of the second part, and G- R- B- of the third part: Whereas the said Charles B- and Anna R-, his wife, have, for good reasons, determined to live separate and apart from each other, and on that consideration the said Charles B-hath consented to allow unto the said Anna R - B- a clear weekly payment or sum of -s., for her maintenance and support during her life, in manner hereinafter contained : And whereas the said G- R- B- hath agreed to become a party to these presents, and to enter into the covenant hereinafter contained on his part : Now this indenture witnesseth, that in pursuance of the said agreement, he, the

said Charles B-, for himself, his heirs, executors, and administrators, doth covenant, promise, and agree, to and with the said G-R-B-, his executors, administrators, and assigns in manner following, that is to say, that he, the said Charles B-, shall and will, from time to time, and at all times hereafter, permit and suffer the said Anna R- B- to live separate and apart from him, the said Charles Bas if she were sole and unmarried, and in such place and places as to her from time to time shall seem meet; and that he, the said Charles B-, shall not nor will molest or disturb the said Anna R- B- in her person or manner of living, nor shall, at any time or times, hereafter require, or by any means whatever, either by ecclesiastical censures, or by taking out citation, or other process, or by commencing or instituting any suit whatsoever, seek or endeavour to compel any restitution of conjugal rights, nor shall not nor will commence or prosecute proceedings of any description against the said Anna R - B - in any ecclesiastical court or elsewhere; nor shall nor will use any force, violence, or restraint to the person of the said Anna R- B-; nor shall nor will, at any time during the said separation, sue, or cause to be sued, any person or persons whomsoever for receiving, harbouring, lodging, protecting, or entertaining her, the said Anna R-B-, but that she, the said Anna R- B-, may in all things live as if she were a feme sole and unmarried, without the restraint and coercion of the said Charles B-, or any person or person by his means, consent, or procurement; and also that all the clothes, furniture, and other the personal estate and effects, of what nature or kind soever, now belonging or at any time hereafter to belong to, or be in the actual possession of her, the said Anna R-B-; and all such sums of money and personal estate as she, the said Anna R-B-, or the said Charles B- in her right, shall or may at any time or times during the said separation

acquire or be entitled to at law or in equity, by purchase, gift, will, intestacy, or otherwise, shall be the sole and separate property of the said Anna R-B-, to manage, order, sell, dispose of, and use the same in such manner, to all intents and purposes, as if she were a feme sole and unmarried : And further, that he, the said Charles B-, his executors or administrators, or some or one of them, shall and will well and truly pay, or cause to be paid, unto the said G-R-B, his executors, administrators, or assigns, a clear weekly payment or sum of -s., on Monday in each and every week during the life of the said Anna R- B-, but in trust for her, the said Anna R- B-, for her separate maintenance and support: And the said G- R- B-, for himself, his heirs, executors, and administrators, doth hereby covenant and agree to and with the said Charles B-, his executors, administrators, and assigns, that she, the said Anna R- B-, shall not nor will not, at any time or times hereafter, in any wise molest or disturb him the said Charles B-, or apply for any restitution of conjugal rights, or for alimony, or for any further or other allowance or separate maintenance than the said weekly sum of -s.; and that he, the said G-R-B-, his heirs, executors, or administrators, shall and will, from time to time, at all times hereafter, save, defend, and keep harmless and indemnify the said Charles B-, his heirs, executors, and administrators, and his and their lands and tenements, goods and chattels, of, from, and against all and all manner of action and actions, suit and suits, and all other proceedings whatsoever which shall or may at any time hereafter be brought, commenced, or prosecuted against him the said Charles B-, his heirs, executors, or administrators, or any of them, and also of, from, and against all and every sum and sums of money, costs, damages, and expenses which he, the said Charles B-, his executors, administrators, and assigns, shall or may be obliged to pay, or shall

or may suffer, sustain, or be put unto, for, or by reason, or on account of any debt or debts which shall, at any time hereafter, during such separation as aforesaid, be contracted by the said Anna R - B -, or by reason, or means, or on account of any act, matter, cause, or thing whatsoever relating thereto. In witness whereof, the said parties to these presents have hereunto set their hands and seals, the day and year first above written.

1568. Divorce and other Matrimonial Causes.—The powers of the Ecclesiastical Court, so far as divorce is concerned, are abolished, and a new court, entitled the Court of Probate and Divorce, instituted.

1569. By Divorce à mensá et thoro is meant a separation only; it does not sever the matrimonial tie, so as to permit the parties to contract another marriage. These are now called *judicial* separations.

1570. By Suits of Jactitation of Marriage is meant suits which are brought when a person maliciously and falsely asserts that he or she is already married to another, whereby a belief in their marriage is spread abroad, to the injury of the complaining party.

1571. By Absolute Divorce is meant a dissolution of the marriage, by which the parties are set absolutely free from all marital engagements, and capable of subsequent marriage. In these cases a *decree nisi* is first obtained, which is made absolute after the lapse of a certain time, unless the decree should be set aside by subsequent appeal.

1572. The Grounds of Divorce are very various, and in most cases fit only for confidential communication to a solicitor. In all cases a highly respectable professional adviser should be employed.

1573. A Sentence of Judicial Separation may be obtained either by the husband or the wife, on the ground of desertion without cause for two years or upwards. To constitute wilful desertion on the part of the husband, his absence must be against the will of

his wife, and she must not have been a consenting party to it.

1574. Persons cannot be legally Separated upon the mere disinclination of one or both to live together. The disinclination must be proved upon reasons that the law recognises; and the court must see that those reasons actually exist.

1575. The Amount of Costs of a Judicial Separation or a divorce varies from ± 25 to ± 500 or more, according to the circumstances of the suit, and the litigation that may ensue. But a person being a pauper may obtain relief from the court by suing *in forma pauperis*. Any such person must lay a case before counsel, and obtain an opinion from such counsel that he or she has reasonable grounds for appealing to the court for relief. The opinion of the counsel must then be laid before the judge ordinary, and leave be obtained to proceed with the suit.

1576. Magisterial Order for Protection of Wife's Property. —When a wife is able to prove that her husband has deserted her without cause and against her will, she may obtain from the Matrimonial Court, or from the judge ordinary, an order to protect her against his creditors, and against any person claiming under him, by way of purchase or otherwise, any property she may acquire by her own lawfulindustry, ormay become possessed of after such desertion.

1577. The Order may in any case be obtained from the court, and when the wife lives in London, from a police magistrate; or where she lives in the country, from two magistrates sitting in petty sessions.

1578. The Order does not prevent the Husband returning to his Wife, but only prevents his taking her earnings while the desertion continues.

1579. The Order, when obtained, puts the wife in the same position with regard to ownership of property and the right to sue and be sued upon contracts (that is, all bargains and business transactions), as if she had obtained the

Digitized by Microsoft ®

decree of judicial separation, placing her, in fact, in the situation of a single woman.

1580. If after this Order is made, the husband, or any creditor of his, or person claiming through him by purchase or otherwise, should seize or continue to hold any property of the wife, after notice of such order, the wife may bring an action against her husband or such other person, and may recover the property itself, and double its value in money.

1581. Liability of Husband for Wife's Debts.—A husband is only liable for the debts and liabilities of his wife contracted before marriage to the extent of the property which he receives from, or becomes entitled to through his wife. The wife herself is liable to the extent of her separate property for all debts incurred by her either before or after marriage.

1582. Earnings, etc., of Married Women.—A married woman, after January 1, 1883, may carry on business separate from her husband, and is entitled absolutely for her separate use to all wages and earnings acquired by her in any employment, occupation, or trade, in which she is engaged, and which she carries on separately from her husband, and to all money acquired by her through the exercise of any literary, artistic, or scientific skill, and her receipt alone is a good discharge for the amount.

1583. Personal Property, etc., of Married Women.—A woman married after January 1, 1883, is entitled to hold all real and personal property which she was entitled to either at or after marriage, for her separate use.

1584. To Search for Wills.— If you wish to examine a will, your best course is to go to "The Wills Office," at Somerset House, Strand, have on a slip of paper the name of the testator—this, on entering, give to a clerk whom you will see at a desk on the right. At the same time pay a shilling, and you will then be entitled to search all the heavy Index volumes for the testator's name. The name

found, the clerk will hand over the will for perusal, and there is no difficulty whatever, provided you know about the year of the testator's death. The Indexes are all arranged and numbered according to their years. Not only the names of those who left wills are given, but also of those intestates to whose effects letters of administration have been granted. There is no charge beyond the shilling paid for entering. If you require a copy of the will, the clerk will calculate the expense, and you can have the copy in a few days. No questions whatever are asked-nor does the length of the will, or the time occupied in reading it, make any difference in the charge. Beyond the shilling paid on entering, there is no other demand whatever, unless for copying the whole or a portion of the will. If the deceased at the time of his death had a fixed place of abode within the district of any of the District Registries attached to the Court of Probate, the will may now be proved, or letters of administration obtained from the district registrar. There are numerous district registries, viz., at Liverpool, Manchester, Bristol, York, Newcastle, Durham, and other places. If the will has not been proved in London, it will be found in the registry of the district in which the deceased dwelt at the time of his death. The same rules are observed in the country as in London, with regard to examination, &c. The fee-one shilling-is the same in all. Having ascertained that the deceased left a will, and that it has been proved, the next inquiry is, "Where was it proved?" The above explanation and remarks apply also to the administrations granted to the effects of those who died without wills.

1585. Making a Will. — The personal property of any person deceased, left undisposed of by deed or will, is divisible among his widow, should he leave one, and his next of kin, in the following order :—i. Children, grandchildren, great-grandchildren, &c. The next inheritors, in the absence of these, are, —ii. Father; if none, mother, and brothers and sisters, and their children (but not their grandchildren); iii. His grandfathers and grandmothers;—if none, iv. His uncles and aunts;—if none, v. His cousins, and 'great-nephews and nicees.

1586. If the Deceased leave a Widow, but no child or children, one half of his personal estate will fall to his widow, and the other half will be divisible among the next of kin. The father of an intestate without children is entitled to one half of his estate, if he leave a widow, and to the whole if he leave no widow. When the nearest of kin are the mother and the brothers and sisters, the personal estate is divisible in equal portions, one of which will belong to the mother, and one to each of the brothers and sisters; and if there be children of a deceased brother or sister, an equal portion is divisible among each family of children.

1587. Wills, to be Valid, can only be made by persons at or above the age of twenty-one, and in a sound state of mind at the time of making the last will and testament; not attainted of treason; nor a felon; nor an outlaw. As regards the power of married woman may make wills, a married woman may make a will, disposing, as she may think fit, of all property to which she is entitled for her separate use.

1588. No Will is Valid unless it is in Writing, signed at the foot or end thereof by the testator, or by some other person in his presence and by his direction. And such signature must be made or acknowledged by the testator, in the presence of two or more witnesses, all of whom must be present at the same time, and such witnesses must attest and subscribe the will in the presence and with the knowledge of the testator.

1589. A Will or Codicil once made cannot be altered or revoked, unless through a similar formal process to that under which it was made; or by some other writing declaring an inten-

tion to revoke the same, and executed in the manner in which an original will is required to be executed; or by the burning, tearing, or otherwise destroying the same by the testator, or by some person in his presence and by his direction with the intention of revoking the same.

1590. No Will or Codicil, or any part of either, that has once been revoked by any or all of these acts, can be revived again, unless it be executed in the manner that a fresh will or codicil is required to be.

1591. Alterations in Wills or Codicils require the signature of the testator and of two witnesses to be made upon the margin, or upon some other part of the will, opposite or near to the alteration.

1592. Every Will is revoked by the subsequent marriage of the testator or testatrix, except a will made in the exercise of a power of appointment, when the property appointed thereby would not, in default of appointment, pass to the heir, executor, or administrator, or next of kin of the testator or testatrix.

1593. There being no Stamp Duty, or tax, on a will itself, it should be written on plain parchment or paper. Nor is it necessary, though always advisable where means are sufficient, to employ a professional adviser to draw up and complete the execution of a will,

¹1594. If it be intended to give a Legacy to an illegitimate child, the testator must not class him with the lawful children, or designate him simply as the child of his reputed parent, whether father or mother, but must describe the child by name as the reputed child of <u>—</u> or <u>—</u>, so as to leave no doubt of identity.

1595. Wearing Apparel, Jewels, &c., belonging to a wife are considered in law her "paraphernalia;" and though liable for the husband's debts while living, cannot be willed away from her by her husband, unless he wills to her other things in lieu thereof, expressing such intention and desire in the will.

Digitized by Microsoft ®

The wife may then make her choice whether she will accept the substituted gift, or remain possessed of what the law declares her entitled to.

1596. Where Property is Considerable, and of different kinds,—or even where inconsiderable, if of different kinds, and to be disposed of to married or other persons, or for the benefit of children, for charities, or trusts of any description, it is absolutely necessary and proper that a qualified legal adviser should superintend the execution of the will.

1597. When a Person has resolved upon Making a Will, he should select from among his friends persons of trust to become his executors, and should obtain their consent to act. And it is advisable that a duplicate copy of the will should be entrusted to the executor or executors. Or he should otherwise deposit a copy of his will, or the original will, in the office provided by the Probate Court for the safe custody of wills.

1598. The following is a simple Form of Will :- This is the last will and testament of J- B-, of No. 3, King's Road, Chelsea. I hereby give, devise, and bequeath to my wife, Mary B-, her heirs, executors, and administrators, for her and their own use and benefit, absolutely and for ever, all my estate and effects, both real and personal, whatsoever and wheresoever, and of what nature and quality soever; and I hereby appoint her, the said Mary B-, sole executrix of this my will. In witness whereof I have hereunto set my hand this — day of —, one thousand eight hundred and _____. JOHN B---.

Signed by the said John B — in the presence of us, present at the same time, who, in his presence, and in the presence of each other, attest and subscribe our names as witnesses hereto.

JOHN WILLIAMS, 15, Oxford Street, Westminster.

HENRY JONES, 19, Regent Street, Westminster.

1599. Other Forms of Wills give

particular legacies to adults, or to infants, with direction for application of interest during minority; to infants, to be paid at twenty-one without interest; specific legacies of government stock; general legacies of ditto; specific legacies of leasehold property or household property; immediate or deferred annuities; to daughters or sons for life, and after them their children; legacies with directions for the application of the money; bequests to wife, with conditions as to future marriage; define the powers of trustees, provide for and direct the payment of debts, &c. All these more complicated forms of wills require the superintendence of a professional adviser.

1600. Crossing Cheques.—If cheques have two parallel lines drawn across them, with or without the addition of the words " $\oint C_{0,,}$ " they will only be paid to a banker.

1601. Banker's Name across Cheque. —If, in addition, the name of any particular banker be written across the cheque, it will only be paid to that banker or his agent.

1602. Effect of Words "Not Negotiable" on Cheque. — If the words "Not Negotiable" be written across a cheque, the lawful holder of the cheque is not prevented thereby from negotiating it. The effect of these words is to prevent any person receiving a cheque so marked from acquiring a better title to it than the person had from whom he received it. If, therefore, such a cheque has been stolen, the thief cannot, by passing it away for value, vest in the person so acquiring it a good title.

1603. Repayment of Money, etc., borrowed when under Age. —An infant, or person under twentyone years of age, is not liable to repay money borrowed by him, nor to pay for goods supplied to him, unless they be necessaries.

1604. Acceptance of Liability.— Even if a person after coming of age promise to pay debts contracted during infancy, he is not liable, whether the promise be made in writing or not.

234

Digitized by Microsoft®

1605. Limitation of Recovery of Land or Real Estate.—A person becoming entitled to any land or real estate, must bring an action to recover it within *twelee* years from the time when his right accrued, otherwise his claim will be barred by the "Statute of Limitations."

1606. Recovery of Damages by Workmen from Employer. --By the "Employers' Liability Act," 1880, a workman may recover from his employer damages for personal injuries sustained by him in the course of his employment, if the accident happen through any one of the following causes:---

i. A defect in the way, works, machinery, or plant used in the employer's business, and which defect the employer negligently allows to remain unremedied.

ii. The negligence of some superintendent or overlooker in the service of the employer.

iii. The negligence of the foreman or other person in the service of the employer, whose orders or directions the workman was bound to obey and did obey.

iv. The act or omission of any person in the service of the employer done or made in obedience to the rules, byelaws, or instructions of the employer.

v. The negligence of any person in the service of the employer who has the charge or control of any signal, points, locomotive engine, or train upon a railway.

1607. Amount Recoverable.—The largest sum which a workman can recover in any of the above cases is limited to the amount of the average earnings for *three* years of a person in his situation.

1608. Notice to Employer.—Notice in writing of the injury must be given to the employer, or sent by registered post, giving the name and address of the person injured, the date of the accident, and stating in ordinary language the cause of the injury.

1609. Actions for Compensation to

be brought in County Court.—All actions for compensation under the above Act must be brought in the County Court, and commenced within siz months of the accident, or, in case the workman die and the action is brought by his representatives, then within *twelve* months from his death.

1610. Bills of Sale.—The "Bills of Sale Act," which came into operation on November 1, 1882, effects several noteworthy changes of the utmost importance. It repeals part of the Act of 1878, which repealed the Act of 1854.

1611. What the term "Bill of Sale" includes.—The term "bill of sale" is made to include, in addition to those assignments of personal property which were within its meaning under the Act of 1854, "inventories of goods with receipt thereto attached, and receipts for purchase-moneys of goods," where the goods remain in the possession of the seller, and also an agreement to give a bill of sale.

1612. What the term "Personal Chattels" includes.—The term "personal chattels" has also a wider meaning than under the old law, as it includes fixtures and growing crops when separately assigned, and trade machinery when assigned, together with an interest in land so as to require registration.

1613. Chief Provisions of the Act. —All bills of sale made or given in consideration of any sum under £30 are void. No bill of sale executed after the Act shall be any protection to the goods comprised therein against distress for poor and other parochial rates.

1614. Instruments giving Powers of Distress.—Certain instruments giving powers of distress are also to be registered under the Act to be of any validity against the trustees in bankruptcy or execution creditors.

date of the acdinary language . Comrensation to 1615. Registration of Bill of Sale. --Every bill of sale must be registered within seven days of its making, instead of within twenty-one days as under the old law; and provision is made to prevent the evasion of the Act of 1878 by means of renewed bills of sale in respect of the same debt—a practice much resorted to up to the passing of that Act in order to avoid registration.

1616. Renewal of Registration.--Registration of unsatisfied bills of sale must be renewed every *five* years. 1617. Voidance of Bill of Sale.--

1617. Voidance of Bill of Sale.— A bill of sale executed within seven days after the execution of a prior unregistered bill of sale, if comprising all or part of the same chattels, and if given as a security for the same debt or any part thereof, will be absolutely void.

1618. Bills of Sale to be Executed in presence of Solicitor — To prevent necessitous persons being inveigled by sharpers into signing bills of sale for sums in excess of advances, or in blank, as has been done in some cases, every bill of sale shall be executed in the presence of a solicitor, who shall state in the attestation that before the execution of the bill of sale the effect thereof had been explained to the grantor by the attesting solicitor.

1619. Preserving Fruit.—The grand secret of preserving is to deprive the fruit of its water of vegetation in the shortest time possible; for which purpose the fruit ought to be gathered just at the point of proper maturity. An ingenious French writer considers fruit of all kinds as having four distinct periods of maturity—the maturity of vegetation, of honeyfication, of expectation, and of coetion.

1620. The First Period he considers to be that when, having gone through the vegetable processes up to the ripening, it appears ready to drop spontaneously. This, however, is a period which arrives sooner in the warm climate of France than in the colder orchards of England; but its absolute presence may be ascertained by the general filling out of the rind, by the bloom, by the smell, and by the facility with which it may be plucked from the branch. But even in France, as generally practised in England, this period may be hastened, either by cutting circularly through the outer rind at the foot of the branch, so as to prevent the return of the sap, or by bending the branch to a horizontal position on an espalier, which answers the same purpose.

1621. The Second Period, or that of Honeyfication, consists in the ripeness and flavour which fruits of all kinds acquire if plucked a few days before arriving at their first maturity, and preserved under a proper degree of temperature. Apples may acquire or arrive at this second degree of maturity upon the tree, but it too often happens that the flavour of the fruit is thus lost, for fruit over-ripe is always found to have parted with a portion of its flavour.

1622. The Third Stage, or of Expectation, as the theorist quaintly terms it, is that which is acquired by pulpy fruits, which, though sufficiently ripe to drop off the tree, are even then hard and sour. This is the case with several kinds both of apples and pears, not to mention other fruits, which always improve after keeping in the confectionery, —but with respect to the medlar and the quince, this maturity of expectation is absolutely necessary.

1623. The Fourth Degree of maturity, or of Coction, is completely artificial, and is nothing more nor less than the change produced upon fruit by the ail of culinary heat.

1624. Maturity of Vegetation. —We have already pointed out the first object necessary in the preservation of fruit, its maturity of vegetation, and we may apply the same principle to flowers or leaves which may be gathered for use.

1625. The Flowers ought to be gathered a day or two before the petals are ready to drop off spontaneously on the setting of the fruit: and the leaves must be plucked before the season has begun to rob them of their vegetable juices. The degree of heat necessary for the purpose of drying must next be considered, as it differs considerably with respect to different substances,

Digitized by Microsoft B

1626. Flowers or Aromatic Plants require the smallest increase of heat beyond the temperature of the season, provided that season be genial: something more for rinds or roots, and a greater heat for fruits; but this heat must not be carried to excess.

1627. Philosophic Confectioners may avail themselves of the thermometer; but practice forms the best guide in this case, and therefore we shall say, without speaking of degrees of Fahrenheit or Réaumur, that if the necessary heat for flowers is one, that for rinds and roots must be one and a quarter, that for fruits one and three quarters, or nearly double of what one may be above the freezing point.

1628. Hints about making Preserves. - It is not generally known that boiling fruit a long time. and skimming it well, without sugar, and without a cover to the preserving pan, is a very economical and excellent way-economical, because the bulk of the scum rises from the fruit, and not from the sugar; but the latter should be good. Boiling it without a cover allows the evaporation of all the watery particles therefrom, and renders the preserves firm and well flavoured. The proportions are, three quarters of a pound of sugar to a pound of fruit. Jam made in this way of currants, strawberries, raspberries, or gooseberries, is excellent. The sugar should be added after the skimming is completed.

1629. To make a Syrup.— Dissolve one pound of sugar in about a gill of water, boil for a few minutes, skimming it till quite clear. To every two pounds of sugar add the white of one egg well beaten. Boil very quickly, and skim carefully while boiling.

1630. Covering for Preserves. —White paper cut to a suitable size, dipped in brandy, and put over the preserves when cold, and then a double paper tied over the top. All preserves should stand a night before they are covered. Instead of brandy, the white of eggs may be used to glaze the paper covering, and the paper may be pasted round the edge of the pot instead of tied—it will exclude the air better.

1631. To Bottle Fruits. - Let the fruit to be preserved be quite dry, and without blemish. Take a bottle that is perfectly clean and dry within, and put in the fruit in layers, sprinkling sugar between each layer, put in the bung, and tie bladder over, setting the bottles, bung downwards, in a large stewpan of cold water, with hay between to prevent breaking. When the skin is just cracking, take them out. All preserves require exclusion from the air. Place a piece of paper aipped in sweet oil over the top of the fruit; prepare thin paper, immersed in gumwater, and while wet, press it over and around the top of the jar; as it dries, it will become quite firm and tight.

1632. Apples for keeping should be laid out on a dry floor for three weeks. They may then be packed away in layers, with dry straw between them. Each apple should be rubbed with a dry cloth as it is put away. They should be kept in a cool place, but should be sufficiently covered with straw to protect them from frost. They should be plucked on a dry day.

1633. Dried Apples are produced by taking fine apples of good quality, and placing them in a very slow oven for several hours. Take them out occasionally, rub and press them flat. Continue until they are done. If they look dry, rub over them a little clarified sugar.

1634. Preserved Rhubarb.— Peel one pound of the finest rhubarb, and cut it into pieces of two inches in length; add three quarters of a pound of white sugar, and the rind and juice of one lemon—the rind to be cut into narrow strips. Put all into a preserving kettle, and simmer gently until the rhubarb is quite soft; take it out carefully with a silver spoon, and put it into jars; then boil the syrup a sufficient time to make it keep well,—say one hour,—and pour it over the fruit. When cold, put a paper soaked in

Digitized by Microsoft®

brandy over it, and tie the jars down with a bladder to exclude the air. This preserve should be made in the spring.

1635. Dry Apricots. - Gather before ripe, seald in a jar put into boiling water, pare and stone them; put into a syrup of half their weight of sugar, in the proportion of half a pint of water to two pounds of sugar; seald, and then boil until they are clear. Stand for two days in the syrup, then put into a thin eandy, and scald them in it. Keep two days longer in the candy, heating them each day, and then lay them on glasses to dry.

1636. Preserved Peaches. -Wipe and pick the fruit, and have ready a quarter of the weight of fine sugar in powder. Put the fruit into an ice-pot that shuts very close; throw the sugar over it, and then eover the fruit with brandy. Between the top and cover of the pot put a double piece of grey paper. Set the pot in a saucepan of water till the brandy is as hot as you ean bear to put your finger into, but do not let it boil. Put the fruit into a jar, and pour on the brandy. Cover in same manner as preserves.

1637. Brandy Peaches.—Drop them into a weak boiling lye, until the skin can be wiped off. Make a thin syrup to eover them, boil until they are soft to the finger-nail; make a rich syrup, and add, after they come from the fire, and while hot, the same quantity of brandy as syrup. The fruit must be eovered.

1638. Preserved Plums.-Cut your plums in half (they must not be quite ripe), and take out the stones. Weigh the plums, and allow a pound of loaf sugar to a pound of fruit. Crack the stones, take out the kernels, and break them in pieces. Boil the plums and kernels very slowly for about fifteen minutes, in as little water as possible. Then spread them on a large dish to cool, and strain the liquor. Next day add your syrup, and boil for fifteen minutes. Put into jars, pour up with bladder when cold, with paper dipped in brandy over the preserve.

1639. Preserved Plums.-Another Way. - Plums for common use are very good done in treaele. Put your plums into an earthen vessel that holds a gallon, having first slit each plum with a knife. To three quarts of plums put a pint of treacle. Cover them over, and set them on hot coals in the chimney corner. Let them stew for twelve hours or more, oceasionally stirring, and next day put them up in jars. Done in this manner, they will keep till the next spring.

1640. To Preserve Lemons, Whole, for Dessert. - Take six fine, fresh, well-shaped lemons, cut a hole just round the stalk, and with a marrow-spoon scoop out the pips, and press out the juice, but leave the pulp in the lemons. Put them into a bowl with two or three quarts of spring water, to steep out the bitterness. Leave them three days, changing the water each day; or only two days if you wish them to be very bitter. Strain the juice as soon as squeezed out, boil it with one pound of loaf sugar (setting the jar into which it was strained in a pan of boiling water fifteen or twenty minutes); tie it up, quite hot, with bladder, and set by till wanted. Taste the water the lemons are lying in at the end of the third day; if not bitter, lift the lemons out into a china-lined pan, pour the water through a strainer upon them, boil gently one or two hours; set by in a pan. Boil again next day, until so tender that the head of a large needle will easily pierce the rind. Put in one pound of loaf sugar, make it just boil, and leave to cool. Next day boil the syrup, and pour it on the lemons; add one pound of sugar, and hot water Lift to supply what was boiled away. out the lemons, and boil the syrup and pour on them again every day for a fortnight, then every three or four days, adding gradually three pounds of sugar. When the lemons look clear and bright, boil the syrup pretty hard, add the the juice over when warm, and tie lemon juice which had been set by, just

boil, skim; put the lemons into jars, pour the syrup upon them, and tie up the jars *instantly* with bladder.

1641. Preserved Ginger. — Scald the young roots till they become tender, peel them, and place in cold water, frequently changing the water: then pat into a thin syrup, and, in a few days, put into jars, and pour a rich syrup over them.

1642. To Preserve Eggs.-It has been long known to housewives, that the great secret of preserving eggs fresh is to place the small end downwards, and keep it in that positionother requisites not being neglected, such as to have the eggs perfectly fresh when deposited for keeping, not allowing them to become wet, keeping them cool in warm weather, and avoiding freezing in winter. Take an inch board of convenient size, say a foot wide, and two and a half feet long, and bore it full of holes, each about an inch and a half in diameter; a board of this size may have five dozen holes bored in it, for as many eggs. Then nail strips of thin board two inches wide round the edges to serve as a ledge. Boards such as this may now be made to constitute the shelves of a cupboard in a cool cellar. The only precaution necessary is to place the eggs as fast as they are laid in these holes, with the small end downwards, and they will keep for months perfectly fresh. The great advantage of this plan is the perfect ease with which the fresh eggs are packed away, and again obtained when wanted. A carpenter would make such a board for a trifling charge.

1643. Preserving Eggs.—Another Method.—The several modes recommended for preserving eggs any length of time are not always successful. The egg, to be preserved well, should be kept at a temperature so low that the air and fluids within its shell shall not be brought into a decomposing condition; and, at the same time, the air outside of its shell should be excluded, in order to prevent its action in any way upon the egg.

1644. Preserving Eggs, Mixture for .- The following mixture for preserving eggs was patented several years ago by Mr. Jayne, of Sheffield. He alleged that by means of it he could keep eggs two years. A part of his composition is often made use ofperhaps the whole of it would be better. Put into a tub or vessel one bushel of quicklime, two pounds of salt, half a pound of cream of tartar, and mix the same together, with as much water as will reduce the composition, or mixture, to that consistence that it will cause an egg put into it to swim with its top just above the liquid; then place the eggs therein.

1645. Eggs may be Preserved by applying with a brush a solution of gum arabic to the shells, and afterwards packing them in dry charcoal dust.

1646. Bad Butter may be improved greatly by dissolving it in thoroughly hot water; let it cool, then skim it off, and churn again, adding a little good salt and sugar. A small portion can be tried and approved before doing a larger quantity. The water should be merely hot enough to melt the butter, or it will become oily.

1647. Rancid Butter.—This may be restored by melting it in a water bath, with some coarsely powdered animal charcoal, which has been thoroughly sifted from dust, and strained through flannel.

1648. Salt Butter may be freshened by churning it with new milk, in the proportion of a pound of butter to a quart of milk. Treat the butter in all respects in churning as fresh. Cheap earthenware churns for domestic use may be had at any hardware shop.

1649. To Preserve Milk.—Provide bottles, which must be perfectly clean, sweet, and dry; draw the milk from the cow into the bottles, and as they are filled, immediately cork them well up, and fasten the corks with packthread or wire. Then spread a little straw at the bottom of a boiler, on which place the bottles, with straw 240 PEOPLE SWEAR BECAUSE THEY KNOW THEIR WORDS ARE WORTHLE'S

between them, until the boiler contains a sufficient quantity. Fill it up with cold water; heat the water, and as soon as it begins to boil, draw the fire, and let the whole gradually cool. When quite cold, take out the bottles and pack them in sawdust, in hampers, and stow them in the coolest part of the house. Milk preserved in this manner, and allowed to remain even eighteen months in bottles, will be as sweet as when first milked from the cow.

1650. Meat may be kept several days in the height of summer, sweet and good, by lightly covering it with bran, and hanging it in some high or windy room, or in a passage where there is a current of air.

1651. Hams, Tongues, &c., Glazing for.—Boil a shin of beef twelve hours in eight or ten quarts of water; draw the gravy from a knuckle of veal in the same manner; put the same herbs and spices as if for soup, and add the whole to the shin of beef. It must be boiled till reduced to a quart. It will keep good for a year; and when wanted for use, warm a little, and spread over the ham, tongue, &c., with a feather.

1652. Curing of Hams and Bacon.—The most simple method is to use one ounce and a half of common soda and the same quantity of saltpetre, to fourtcen pounds of ham or bacon, using the usual quantity of salt. The soda prevents that hardness in the lean of the bacon which is so often found, and keeps it quite mellow all through, besides being a preventive of rust.

1653. Preserving Mackerel. —Mackerel are at certain times exceedingly plentiful, especially to those who live near the coast. They may be preserved so as to make an excellent and well-flavoured dish, weeks or months after the season is past, by the following means. Having chosen some fine fish, cleanse them perfectly, and either boil them or lightly fry them in oil. The fish should be divided, and the bones, heads, and skins removed ; they should then be well rubbed over

with the following seasoning :- For every dozen good-sized fish use three tablespoonfuls of salt (heaped), one ounce and a half of common black pepper, six or eight cloves, and a little mace, finely powdered, and as much nutmeg, grated, as the operator chooses to afford, -- not, however, exceeding one nutmeg. Let the whole surface be well covered with the seasoning ; then lay the fish in layers packed into a stone jar (not a glazed one); eover the whole with good vinegar, and if they be intended to be long kept, pour salad oil or melted fat over the top. Caution. -The glazing on earthen jars is made from lead or arsenic, from which vinegar draws forth poison.

1654. Preserving Potatoes.-The preservation of potatoes by dipping them in boiling water is a valuable and useful discovery. Large quantities may be cured at once, by putting them into a basket as large as the vessel containing the boiling water will admit, and then just dipping them a minute or two, at the utmost. The germ, which is so near the skin, is thus destroved without injury to the potato. In this way several tons might be cured in a few hours. They should be then dried in a warm oven, and laid up in sacks, secure from the frost, in a dry place.

1655. To Preserve Cucumbers.-Take large and fresh-gathered cucumbers ; split them down and take out all the seeds, lay them in salt and water, sufficiently strong to bear an egg, for three days; set them on a fire with cold water, and a small lump of alum, and boil them a few minutes, or till tender; drain them, and pour on them a thin syrup :- let them lie two days; boil the syrup again, and put it over the eucumbers : repeat this part of the process a second and a third time: then have ready some fresh elarified sugar, boiled to a blow (which may be known by dipping the skimmer into the sugar, and blowing strongly through the holes of it : if little bladders appear, it has attained that degree); put in

Digitized by Microsoft®

the cucumbers, and simmer for five minutes:—set by till next day;—boil the syrup and cucumbers again, and put them in glasses for use.

1656. Pickling .- There are three methods of pickling; the most simple is merely to put the article into cold vinegar. The strongest pickling vinegar of white wine should always be used for pickles; and for white pickles, use distilled vinegar. This method may be recommended for all such vegetables as, being hot themselves, do not require the addition of spice, and such as do not require to be softened by heat, as capsicums, chili, nasturtiums, buttononions, radish-pods, horseradish, garlic, and shalots. Half fill the jars with best vinegar, fill them up with the vegetables, and tie down immediately with bladder and leather. One advantage of this plan is that those who grow nasturtiums, radish-pods, and so forth, in their own gardens, may gather them from day to day, when they are exactly of the proper growth. They are very much better if pickled quite fresh, and all of a size, which can scarcely be obtained if they be pickled The onions all at the same time. should be dropped in the vinegar as fast as peeled; this secures their colour. The horseradish should be scraped a little outside, and cut up in rounds half an inch deep.

1657. The Second Method of Pickling is that of heating vinegar and spice, and pouring them hot over the vegetables to be pickled, which are previously prepared by sprinkling with salt, or immersing in brine. Do not boil the vinegar, for if so its strength will evaporate. Put the vinegar and spice into a jar, bung it down tightly, tie a bladder over, and let it stand on the hob or on a trivet by the side of the fire for three or four days; shake it well three or four times a day. This method may be applied to gherkins, French beans, cabbage, brocoli, cauliflowers, onions, and so forth.

1658. The Third Method of Pickling is when the vegetables are in a

greater or less degree done over the fire. Walnuts, artichokes, artichoke bottoms, and beetroots are done thus, and sometimes onions and cauliflowers.

1659. French Beans.—The best sort for this purpose are white runners. They are very large, long beans, but should be gathered quite young, before they are half-grown; they may be done in the same way as described in *par*, 1656.

1660. Onions -- Onions should be chosen about the size of marbles: the silver-skinned sort are the best. Prepare a brine, and put them into it hot; let them remain one or two days, then drain them, and when quite dry, put them into clean, dry jars, and cover them with hot pickle, in every quart of which has been steeped one ounce each of horseradish sliced, black pepper, allspice, and salt, with or without mustard seed. In all pickles the vinegar should always be two inches or more above the vegetables, as it is sure to shrink, and if the vegetables are not thoroughly immersed in pickle they will not keep.

1661. Red Cabbage.-Choose fine firm cabbages-the largest are not the best; trim off the outside leaves; quarter the cabbage, take out the large stalk, slice the quarters into a cullender, and sprinkle a little salt between the layers; put but a little salt-too much will spoil the colour; let it remain in the cullender till next day, shake it well, that all the brine may run off; put it in jars, cover it with a hot pickle composed of black pepper and allspice, of each an ounce, ginger pounded, horseradish sliced, and salt, of each half an ounce, to every quart of vinegar (steeped as above directed); two capsicums may be added to a quart, or one drachm of cayenne.

1662. Garlie and Shalots.—Garlie and shalots may be pickled in the same way as onions.

1663. Melons, Mangoes and Long Cucumbers may all be done in the same manner. Melons should not be much more than half-grown; cucumbers full grown, but not overgrown. Cut off the top, but leave it hanging by a bit of rind, which is to serve as a hinge to a box-lid; with a marrow-spoon scoop out all the seeds, and fill the fruit with equal parts of mustard seed, ground pepper, and ginger, or flour of mustard instead of the seed, and two or three cloves of garlie. The lid which encloses the spice may be sewed down or tied, by running a white thread through the cucumber and through the lid, then, after tying it together, cut off the ends. The pickle may be prepared with the spices directed for eucumbers, or with the following, which bears a nearer resemblance to the Indian method :- To each quart of vinegar put salt, flour of mustard, eurry powder, bruised ginger, turmeric, half an ounce of each, eavenne pepper one drachm, all rubbed together with a large glassful of salad oil; shalots two ounces, and garlie half an ounce, sliced; steep the spice in the vinegar as before directed, and put the vegetables into it hot.

1664. Brocoli or Cauliflowers.— Choose such as are firm, and of full size; eut away all the leaves, and pare the stalk; pull away the flowers by bunches, steep in brine two days, then drain them, wipe them dry, and put them into hot pickle; or merely infuse for three days three ounces of eurry powder in every quart of vinegar.

1665. Walnuts.-Be particular in obtaining them exactly at the proper season; if they go beyond the middle of July, there is danger of their becoming hard and woody. Steep them a week in brine. If they are wanted to be soon ready for use, prick them with a pin, or run a larding-pin several times through them; but if they are not wanted in haste, this method had better be left alone. Put them into a kettle of brine, and give them a gentle simmer, then drain them on a sieve, and lay them on fish drainers (or what is equally good, the cover of a wicker hamper), in an airy place, until they become black; then make a pickle of vincgar, adding to every

quart, black pepper one ounce, ginger, shalots, salt, and mustard seed, one ounce each. Most pickle vinegar, when the vegetables are used, may be turned to use, walnut pickle in particular; boil it up, allowing to each quart, four or six anchovies chopped small, and a large tablespoonful of shalots, also chopped. Let it stand a few days, till it is quite clear, then pour off and bottle. It is an excellent store sance for hashes, fish, and various other purposes.

1666. Beetroots.—Boil or bake them gently until they are nearly done; according to the size of the root they will require from an hour and a half to two hours; drain them, and when they begin to cool, peel and cut in slices half an inch thick, then put them into a pickle composed of black pepper and allspice, of each one ounce; ginger pounded, horseradish sliced, and salt, of each half an ounce to every quart of vinegar, steeped. Two capsicums may be added to a quart, or one drachm of easyenne.

1667. Artichokes. — Gather young artichokes as soon as formed; throw them into boiling brine, and let them boil two minutes; drain them; when cold and dry, put them in jars, and cover with vinegar, prepared as method the third, but the only spices employed should be ginger, mace, and nutmeg.

1668. Artichoke Bottoms.—Select full-grown artichokes and boil them; not so much as for eating, but just until the leaves can be pulled; remove them and the choke; in taking off the stalk, be careful not to break it off so as to bring away any of the bottom; it would be better to pare them with a silver knife, and leave half an inch of tender stalk coming to a point; when cold, add vinegar and spice, the same as for artichokes.

1669. Mushrooms. — Choose small white mushrooms; they should be of but one night's growth. Cut off the roots, and rub the mushrooms clean with a bit of flannel and salt; put them in a jar, allowing to every quart of mushrooms one ounce of salt, one ounce of ginger, half an ounce of whole pepper, eight blades of mace, a bay-leaf, a strip of lemon rind, and a wineglassful of sherry; cover the jar close, and let it stand on the hob or on a stove, so as to be thoroughly heated, and on the point of boiling. Let it remain thus a day or two, till the liquor is absorbed by the mushrooms and spices; then cover them with hot vinegar, close them again, and stand till it just comes to a boil; then take them away from the fire. When they are quite cold, divide the mushrooms and spice into widemouthed bottles, fill them up with the vinegar, and tie them over. In a week's time, if the vinegar has shrunk so as not entirely to cover the mushrooms, add cold vinegar. At the top of each bottle put a teaspoonful of salad or almond oil; cork close, and dip in bottle resin.

1670. Samphire .-- On the sea coast this is merely preserved in water, or equal parts of sea-water and vinegar; but as it is sometimes sent fresh as a present to inland parts, the best way of managing it under such circumstances is to steep it two days in brine, then drain and put it in a stone jar covered with vinegar, and having a lid, over which put thick paste of flour and water, and set it in a very cool oven all night, or in a warmer oven till it nearly but not quite boils. Then let it stand on a warm hob for half an hour, and allow it to become quite cold before the paste is removed ; then add cold vinegar, if any more is required, and secure as other pickles.

1671. Indian Pickle. — The vegetables to be employed for this favourite pickle are small hard knots of white cabbage, sliced: cauliflowers or brocoli in flakes; long carrots, not larger than a finger, or large carrots sliced (the former are far preferable); gherkins, French beans, small button onions, white turnip radishes half grown, radish-pods, shalots, young hard apples: green peaches, before the stones begin

to form; vegetable marrow, not larger than a hen's egg; small green melons, celery, shoots of green elder, horseradish, nasturtiums, capsicums, and garlic. As all these vegetables do not come in season together, the best method is to prepare a large jar of pickle at such time of the year as most of the things may be obtained, and add the others as they come in season. Thus the pickle will be nearly a year in making, and ought to stand another year before using, when, if properly managed, it will be excellent, but it will keep and continue to improve for years. For preparing the several vegetables, the same directions may be observed as for pickling them separately, only following this general rule -that, if possible, boiling is to be avoided, and soaking in brine to be preferred. Be very particular that every ingredient is perfectly dry before it is put into the jar, and that the jar is very closely tied down every time that it is opened for the addition of fresh vegetables. Neither mushrooms, walnuts, nor red cabbage are to be admitted. For the pickle :- To a gallon of the best white wine vinegar add salt three ounces, flour of mustard half a pound, turmeric two ounces, white ginger sliced three ounces, cloves one ounce, mace, black pepper, long pepper, white pepper, half an ounce each, cayenne two drachms, shalots peeled four ounces, garlic peeled two ounces; steep the spice in vinegar on the hob or trivet for two or three days. The mustard and turmeric must be rubbed smooth with a little cold vinegar, and stirred into the rest when as near boiling as possible. Such vegetables as are ready may be put in; when cavenne, nasturtiums, or any other vegetables mentioned in the first method of pickling (par. 1656) come in season, put them in the pickle as they are; for the preparation of vegetables mentioned in the second method (par. 1657), use a small quantity of hot vinegar without spice; when cold, pour it off, and put the vegetables into the general jar. If

Digitized by Microsoft®

the vegetables are greened in vinegar, as French beans and gherkins, this will not be so necessary, but the adoption of this process will tend to improve all. Onions had better not be wetted at all: but if it be desirous not to have the full flavour, both onions, shalots, and garlic may be sprinkled with salt in a cullender, to draw off all the strong juice; let them lie two or three hours. The elder, apples, peaches, and so forth, should be greened as gherkins. The roots, radishes, carrots, celery, are only soaked in brine and dried. Half a pint of salad oil is sometimes added. It should be rubbed up in a bowl with the flour of mustard and turmeric .- It is not essential to Indian pickle to have every variety of vegetable here mentioned; but all these are admissible. and the greater the variety the more the pickle is approved.

1672. To Pickle Gherkins. - Put about two hundred and fifty in strong brine, and let them remain in it three hours. Put them in a sieve to drain. wipe them, and place them in a jar. For a pickle, best vinegar, one gallon; common salt, six ounces; allspice, one ounce; mustard seed, one ounce; cloves, half an ounce; mace, half an ounce; one nutmeg, sliced; a stick of horseradish, sliced; boil fifteen minutes; skim it well. When cold, pour it over them, and let stand twenty-four hours, covered up; put them into a pan over the fire, and let them simmer only until they attain a green colour. Tie the jars down closely with bladder and leather.

1673. Pickled Eggs. — If the following pickle were generally known, it would be more generally used. It is an excellent pickle to be eaten with cold meat, &c. The eggs should be boiled hard (say ten minutes), and then divested of their shells; when quite cold put them in jars, and pour over them vinegar (sufficient to quite cover them), in which has been previously boiled the usual spices for pickling; tie the jars down tight with bladder, and keep them till they begin to change colour.

1674. Pickling, Mems. relating to .- Do not keep pickles in common earthenware,' as the glazing contains lead, and combines with the vinegar. Vinegar for pickling should be sharp, though not the sharpest kind, as it injures the pickles. If you use copper, bell-metal, or brass vessels for pickling, never allow the vinegar to cool in them, as it then is poisonous. Vinegar may be prepared ready for use for any kind of pickling by adding a teaspoonful of alum and a teacupful of salt to three gallons of vinegar, with a bag containing pepper, ginger root, and all the different spices that are used in pickling. Keep pickles only in wood or stone ware. Anything that has held grease will spoil pickles. Stir pickles occasionally, and if there are soft ones take them out, and seald the vinegar. and pour it hot over the pickles. Keep enough vinegar in every jar to cover the pickles completely. If it is weak, take fresh vinegar and pour on hot. Do not boil vinegar or spice above five minutes.

1675. To Make British Anchovies .-- Procure a quantity of sprats, as fresh as possible ; do not wash or wipe them, but just take them as caught, and for every peck of the fish take two pounds of common salt, a quarter of a pound of bay salt, four pounds of saltpetre, two ounces of salprunella, and two pennyworth of cochineal. Pound all these ingredients in a mortar, mixing them well together. Then take stone jars or small kegs, according to your quantity of sprats, and place a layer of the fish and a layer of the mixed ingredients alternately, until the pot is full; then press hard down, and cover close for six months, when they will be fit for use.

heir shells; when in jars, and pour (sufficient to quite ich has been preusual spices for s down tight with em till they begin Digitized ov

together. Grind the whole well to powder, and then put it in little bags among your clothes, &c.

1677. Lavender Scent Bag.— Takeof lavender flowers, free from stalk, half a pound; dried thyme and mint, of each half an ounce; ground cloves and caraways, of each a quarter of an ounce; common salt, dried, one ounce, mix the whole well together, and put the product into silk or cambric bags. In this way it will perfume the drawers and linen very nicely.

1678. Lavender Water. —Essence of musk, four drachms; essence of ambergris, four drachms; oil of cinnamon, ten drops; English lavender, six drachms; oil of geranium, two drachms; spirit of wine, twenty ounces. To be all mixed together.

1679. Honey Water.—Rectified spirit, eight ounces; oil of cloves, oil of bergamot, oil of lavender, of each half a drachm; musk, three grains; yellow sanders shavings, four drachms. Let it stand for eight days, then add two ounces each of orange-flower water and rose water.

1680. Honey Soap. — Cut thin two pounds of yellow soap into a double saucepan, occasionally stirring it till it is melted, which will be in a few minutes if the water is kept bo ling around it, then add a quarter of a pound of palm oil, a quarter of a pound of honey, three pennyworth of true oil of cinnamon; let all boil together another six or eight minutes; pour out and let it stand till next day, it is then fit for immediate use. If made as directed it will be found to be a very superior soap.

1681. The Hands.—Take a wineglassful of eau-de-Cologne, and another of lemon juice; then scrape two cakes of brown Windsor soap to a powder, and mix well in a mould. When hard, it will be an excellent soap for whiteening the hands.

1682 To Whiten the Nails. Diluted sulphuric acid, two drachms; tincture of myrrh, one drachm; spring water, four ounces: mix. First cleanse with white soap, and then dip the

fingers into the mixture. A delicate hand is one of the chief points of beauty; and these applications are really effective.

1683. Stains may be removed from the hands by washing them in a small quantity of oil of vitriol and cold water without soap. Salts of lemon is also efficacious in removing ink-stains from the hands as well as from linen.

1684. Cold Cream. — i. Oil of almonds, one pound; white wax, four ounces. Melt together gently in an earthen vessel, and when nearly cold stir in gradually twelve ounces of rosewater.—ii. White wax and spermaceti, of each half an ounce; oil of almonds, four ounces; orange-flower water, two ounces Mix as directed for No. i.

1685. To Soften the Skin and Improve the Complexion. — If flowers of sulphur be mixed in a little milk, and after standing an hour or two, the milk (without disturbing the sulphur) be rubbed into the skin, it will keep it soft and make the complexion clear. It is to be used before washing. The mixture, it must be borne in mind, will not keep. A little should be prepared over night with evening milk, and used the next morning, but not afterwards. About a wine-glassful made for each occasion will suffice.

1686. Eyelashes.—To increase the length and strength of the eyelashes, simply clip the ends with a pair of scissors about once a month. In eastern countries mothers perform the operation on their children, both male female, when they are mere infants, watching the opportunity whilst they sleep. The practice never fails to produce the desired effect.

1687. The Teeth.—Dissolve two ounces of borax in three pints of water; before quite cold, add thereto one teaspoonful of tincture of myrrh, and one tablespoonful of spirits of camphor: bottle the mixture for use. One wineglassful of the solution, added to half a pint of tepid water, is sufficient for each application. This solution, applied daily, preserves and beautifies the teeth, ex-

Digitized by Microsoft ®

tirpates tartarous adhesion, produces a pearl-like whiteness, arrests decay, and induces a healthy action in the gums.

1688. Camphorated Dentifrice.—Prepared chalk, one pound; camphor, one or two drachms. The camphor must be finely powdered by moistening it with a little spirit of wine, and then intimately mixing it with the chalk.

1689. Myrrh Dentifrice.—Powdered cuttlefish, one pound ; powdered myrrh, two ounces.

1690. American Tooth Powder.—Coral, cuttlefish bone, dragon's blood, of each eight drachms; burnt alum and red sanders, of each four drachms; orris root, eight drachms; cloves and cinnamon, of each half a drachm; vanilla, eleven grains; rosewood, half a drachm; rose-pink, eight drachms. All to be finely powdered and mixed.

1691. Quinine Tooth Powder. —Rose pink, two drachms; precipitated chalk, twelve drachms; carbonate of magnesia, one drachm; quinine (sulphate), six grains. All to be well mixed together.

1692. Hair Dye.—To make good hairdyesome lime must be first obtained, and reduced to powder by throwing a little water upon it. The lime must then be mixed with litharge in the proportion of three parts of lime to one of litharge. This mixture, when sifted through a fine hair sieve, forms the most effectual hair dye that has yet been discovered.

1693. Directions for Application.— Put a quantity of the mixture in a saucer, pour boiling water upon it, and mix it up with a knife like thick mustard; divide the hair into thin layers with a comb, and plaster the mixture thickly into the layers to the roots, and all over the hair. When it is completely covered with it, lay over it a covering of damp blue or brown paper, then bind over it, closely, a hankerchief, then put on a night-cap, over all, and go to bed; in the morning brush out the powder, wash thoroughly with soap and warm water, then dry, curl, oil, &c. Hair thus managed will be a permanent and beautiful black.

1694. Hair Dye, usually styled Colombian, Argentine, &c., &c.— Solution No. i., Hydrosulphuret of ammonia, one ounce; solution of potash, three drachms; distilled or rain water. one ounce (all by measure). Mix, and put into small bottles, labelling it No. i. —Solution No. ii. Nitrate of silver, one drachm; distilled or rain water, two ounces. Dissolve and label No. ii.

1695. Directions for Application. -The solution No. i. is first applied to the hair with a tooth brush, and the application continued for fifteen or twenty minutes. The solution No. ii. is then brushed over, a comb being used to separate the hairs, and allow the liquid to come in contact with every part. Care must be taken that the liquid does not touch the skin, as the solution No. ii. produces a permanent dark stain on all substances with which it comes in contact. If the shade is not sufficiently deep, the operation may The hair should be be repeated. cleansed from grease before using the dye.

-1696. To test Hair Dye.—To try the effect of hair dye upon hair of any colour, cut off a lock and apply the dye thoroughly as directed above. This will be a guarantee of success, or will at least guard against failure.

1697. The proper Application of Hair Dyes.—The efficacy of hair dyes depends as much upon their proper application as upon their chemical composition. If not evenly and patiently applied, they give rise to a mottled and dirty condition of the hair. A lady, for instance, attempted to use the lime and litharge dye, and was horrified on the following morning to find her hair spotted red and black, almost like the skin of a leopard. The mixture had not been properly applied.

1698. Compounds to Promote the Growth of Hair.—When the hair falls off, from diminished action of the scalp, preparations of cantharides often prove useful; they are sold under

various high-sounding titles. The following directions are as good as any of the more complicated receipts :--

1699. Pomade against Baldness. —Beef marrow, soaked in several waters, melted and strained, half a pound; tincture of cantharides (made by soaking for a week one drachm of powdered cantharides in one ounce of proof spirit), one ounce; oil of bergamot, twelve drops.

1700. Erasmus Wilson's Lotion against Baldness. — Eau-de-Cologne, two ounces; tincture of cantharides, two drachms; oil of lavender or rosemary, of either ten drops. These applications must be used once or twice a day for a considerable time; but if the scalp become sore, they must be discontinued for a time, or used at longer intervals.

1701. Bandoline or Fixature. -Several preparations are used; the following are the best :-- i. Mucilage of clean picked Irish moss, made by boiling a quarter of an ounce of the moss in one quart of water until sufficiently thick, rectified spirit in the proportion of a teaspoonful to each bottle, to prevent its being mildewed. The quantity of spirit varies according to the time it requires to be kept .--- ii. Gum tragacanth, one drachm and a half; water, half a pint; proof spirit (made by mixing equal parts of rectified spirit and water), three ounces ; otto of roses, ten drops; soak for twenty-four hours and strain. Bergamot may be substituted for the otto of roses.

1702. Excellent Hair Wash. —Take one ounce of borax, half an ounce of camphor; powder these ingredients fine, and dissolve them in one quart of boiling water; when cool, the solution will be ready for use; damp the hair frequently. This wash effectually cleanses, beautifies, and strengthens the hair, preserves the colour, and prevents early baldness. The camphor will form into lumps after being dissolved, but the water will be sufficiently impregnated.

1703. Hair Oils.—Rose Oil.— Olive oil, one pint : otto of roses, five to sixteen drops. Essence of bergamot, being much cheaper, is commonly used instead of the more expensive otto of roses.

1704. Red Rose Oil.—The same. The oil coloured before scenting, by steeping in it one drachm of alkanet root, with a gentle heat, until the desired tint is produced.

1705. Oil of Roses.—Olive oil, two pints; otto of roses, one drachm; oil of rosemary, one drachm: mix. It may be coloured rod by steeping a little alkanet root in the oil (with heat) before scenting it.

1706. Pomatums.—For making pomatums, the lard, fat, suct, or marrow used must be carefully prepared by being melted with as gentle a heat as possible, skimmed, strained, and cleared from the dregs which are deposited on standing.

1707. Common Pomatum.—Mutton suet, prepared as above, one pound; lard, three pounds; carefully melted together, and stirred constantly as it cools, two ounces of bergamot being added.

1708. Hard Pomatum.—Lard and mutton suet carefully prepared, of each one pound; white wax, four ounces; essence of bergamot, one ounce.

1709. Castor Oil Pomade.— Castor oil, four ounces; prepared lard, two ounces; white wax, two drachms; bergamot, two drachms; oil of lavender, twenty drops. Melt the fat together, and on cooling add the scents, and stir till cold.

1710. Superfluous Hair.—Any remedy is doubtful; many of those commonly used are dangerous. The safest plan is as follows.—The hairs should be perseveringly plucked up by the roots, and the skin, having been washed twice a day with warm soft water, without soap, should be treated with the following wash, commonly called MILK OF ROSES.— Beat four ounces of sweet almonds in a mortar, and add half an ounce of white sugar

Digitized by Microsoft ®

during the process ; reduce the whole to a paste by pounding; then add, in small quantities at a time, eight ounces of rose water. The emulsion thus formed should be strained through a fine cloth, and the residue again pounded, while the strained fluid should be bottled in a large stoppered vial. To the pasty mass in the mortar add half an ounce of sugar, and eight ounces of rose water, and strain again. This process must be repeated three times. To the thirty-two ounces of fluid, add twenty grains of the bichloride of mercury, dissolved in two ounces of alcohol, and shake the mixture for five minutes. The fluid should be applied with a towel, immediately after washing, and the skin gently rubbed with a dry cloth, till perfectly dry. Wilson, in his work on Healthy Skin, writes as follows :- " Substances are sold by the perfumers called depilatories, which are represented as having the power of removing hair. But the hair is not destroyed by these means, the root and that part of the shaft implanted within the skin still remain, and are ready to shoot up with increased vigour as soon as the depilatory is withdrawn. The offect of the depilatory is the same, in this respect, as that of a razor, and the latter is, unquestionably, the better It must not, however, be remedy. imagined that depilatories are negative remedies, and that, if they do no permanent good, they are, at least, harmless; that is not the fact; they are violent irritants, and require to be used with the utmost caution."

1711. To Clean Hair Brushes. —As hot water and scap very soon soften the hair, and rubbing completes its destruction, use soda, dissolved in cold water, instead: soda having an affinity for grease, it cleans the brush with little friction. Do not set them near the fire, nor in the sun, to dry, but after shaking well, set them on the point of the handle in a shady place.

1712. To Clean Sponge.-Immerse it in cold buttermilk, and soak for a few hours, then wash out in clean water.

1713. The Young Lady's Toilette.

i. Self-Knowledge-The Enchanted Mirror.

This curious glass will bring your faults to light,

And make your virtues shine both strong and bright.

ii. Contentment-Wash to Smooth Wrinkles.

A daily portion of this essence use,

'Twill smooth the brow, and tranquillity infuse.

iii. Truth-Fine Lip-salve.

Use daily for your lips this precious dye, They'll redden, and breathe sweet melody.

iv. Prayer-Mixture, giving Sweetness to the Voice,

At morning, noon, and night this mixture take.

Your tones, improved, will richer music make.

v. Compassion-Best Eye-water.

These drops will add great lustre to the eye:

When more you need, the poor will you supply.

vi. Wisdom-Solution to prevent Eruptions. It calms the temper, beautifies the face,

And gives to woman dignity and grace.

vii. Attention and Obedience-Matchless Pair of Eur-rings.

With these clear drops appended to the ear, Attentive lessons you will gladly hear.

viii. Neatness and Industry—Indispensable Pair of Bracelets.

Clasp them on carefully each day you live, To good designs they efficacy give.

ix. Patience—An Elastic Girdle. The more you use the brighter it will grow, Though its least merit is external show.

x. Principle-Ring of Tried Gold.

Yield not this golden bracelet while you live,

'Twill sin restrain, and peace of conscience give.

xi. Resignation—Necklace of Purest Pearl. This ornament embellishes the fair,

And teaches all the ills of life to bear.

xii. Love—Diamond Breast-pin. Adorn your bosom with this precious pin, It shines without, and warms the heart within.

xiii. Politeness—A Graceful Bandeau. The forehead neatly circled with this band, Will admiration and respect command.

xiv. Piety-A Precious Diadem. Whoe'er this precious diadem shall own, Secures herself an everlasting crown.

xv. Good Temper-Universal Beautifier.

With this choice liquid gently touch the mouth,

It spreads o'er all the face the charms of youth.

1714. Bathing .- If to preserve health be to save medical expenses, without even reckoning upon time and comfort, there is no part of the household arrangement so important as cheap convenience for personal ablution. For this purpose baths upon a large and expensive scale are by no means necessary; but though temporary or tin baths may be extremely useful upon pressing occasions, it will be found to be finally as cheap, and much more readily convenient, to have a permanent bath constructed, which may be done in any dwelling-house of moderate size, without interfering with other general purposes. There is no necessity to notice the salubrious effects resulting from the bath, beyond the two points of its being so conducive to both health and cleanliness, in keeping up a free circulation of the blood, without any violent muscular exertion, thereby really affording a saving of strength, and producing its effects without any expense either to the body or to the purse.

¹1715. Whoever fits up a Bath in a house already built must be guided by circumstances; but it will always be better to place it as near the kitchen fireplace as possible, because from thence it may be heated, or at least have its temperature preserved, by means of hot air through tubes, or by steam prepared by the culinary fireplace without interfering with its ordinary uses.

1716. A Small Boiler may be erected at very little expense in the bathroom, where circumstances do not permit these arrangements. Whenever a bath is wanted at a short warning, to boil the water necessary will always be the shortest mode; but where it is in general daily use, the heating the water by steam will be found the cheapest and most convenieut method.

1717. Cleanliness.—The want of cleanliness is a fault which admits of no excuse. Where water can be had for nothing, it is surely in the power of every person to be clean.

1718. The Discharge from our Bodies by perspiration renders frequent changes of apparel necessary.

1719. Change of Apparel greatly promotes the secretion from the skin, so necessary to health.

1720. When that Matter which ought to be carried off by perspiration is either retained in the body, or reabsorbed in dirty clothes, it is apt to occasion fevers and other diseases.

1721. Most Diseases of the Skin proceed from want of cleanliness. These indeed may be caught by infection, but they will seldom continue long where cleanliness prevails.

1722. To the Same Cause must we impute the various kinds of vermin that infest the human body, houses, &c. These may generally be banished by cleanliness alone.

1723. Perhaps the intention of Nature, in permitting such vermin to annoy mankind, is to induce them to the practice of this virtue.

1724. One Common Cause of putrid and malignant fevers is the want of cleanliness.

1725. These Fevers commonly begin among the inhabitants of close dirty houses, who breathe bad air, take little exercise, eat unwholesome food, and wear dirty clothes. There the infection is generally hatched, which spreads far and wide, to the destruction of many. Hence cleanliness may be considered as an object of public attention. It is not sufficient that I be clean myself, while the want of it in my neighbour affects my health as well as his own.

1726. If Dirty People cannot be removed as a common nuisance, they ought at least to be avoided as infectious. All who regard their health should keep at a distance, even from their habitations. In places where great numbers of people are collected, cleanliness becomes of the utmost importance.

1727. It is well kn wn that infectious diseases are caused by tainted air. Everything, therefore, which tends to pollute the air, or spread the infection, ought with the utmost care to be avoided.

1728. For this Reason, in great towns, no filth of any kind should be permitted to lie upon the streets. We are sorry to say that the importance of general cleanliness in this respect does by no means seem to be sufficiently understood.

1729. It were well if the lower classes of the inhabitants of Great Britain would imitate their neighbours the Dutch in their assiduity in cleansing their streets, houses, &c.

1730. Water, indeed, is easily obtained in Holland; but the situation of most towns in Great Britain is more favourable to cleanliness.

1731. Nothing can be more agreeable to the senses, more to the honour of the inhabitants, or conducive to their health, than a clean town; nor does anything impress a stranger sooner with a disrespectful idea of any people than its opposite.

1732. It is remarkable that, in most eastern countries, cleanliness makes a grest part of their religion. The Mahometan, as well as the Jewish religion, enjoins various bathings, washings, and purifications. No doubt these were designed to represent inward purity; but they are at the same time calculated for the preservation of health.

1733. However whimsical these

washings may appear to some, few things would seem more to prevent diseases than a proper attention to many of them.

1734. Were every person, for example, after handling a dead body, visiting the sick, &c., to wash before he went into company, or sat down to meat, he would run less hazard either of catching the infection himself, or communicating it to others.

1735. Frequent Washing not only removes the filth which adheres to the skin, but likewise promotes the perspiration, braces the body, and enlivens the spirits.

1736. Even Washing the Feet tends greatly to preserve health. The perspiration and dirt with which these parts are frequently covered, cannot fail to obstruct their pores. This piece of cleanliness would often prevent colds and fevers.

1737. Were People to Bathe their feet and hands in warm water at night, after being exposed to cold or wet through the day, they would seldom experience any of the effects from these causes which often prove fatal.

1738. In places where great numbers of sick people are kept, cleanliness ought most religiously to be observed. The very smell in such places is often sufficient to make one sick. It is easy to imagine what effect that is likely to have upon the diseased.

1739. A Person in Health has a greater chance to become sick, than a sick person has to get well, in an hospital or infirmary where cleanliness is neglected.

1740. The Brutes themselves set us an example of cleanliness. Most of them seem uneasy, and thrive ill, if they be not kept clean. A horse tha' is kept thoroughly clean will thrive better on a smaller quantity of food, than with a greater where cleanliness is neglected.

1741. Even our own Feelings are a sufficient proof of the necessity of cleanliness. How refreshed, how cheerful and agreeable does one feel on

250

being washed and dressed; especially when these have been long neglected.

1742. Superior Cleanliness sooner attracts our regard than even finery itself, and often gains esteem where the other fails.

1743. Influence of Cleanliness.-"I have more than once expressed my conviction that the humanizing influence of habits of cleanliness, and of those decent observations which imply self-respect-the best, indeed the only foundation of respect for others-has never been sufficiently acted on. A clean, fresh, and well-ordered house exercises over its inmates a moral no less than a physical influence, and has a direct tendency to make the members of a family sober, peaceable, and considerate of the feelings and happiness of each other; nor is it difficult to trace a connection between habitual feelings of this sort and the formation of habits of respect for property, for the laws in general, and even for those higher duties and obligations the observance of which no laws can enforce." -Dr. Southwood Smith.

1744. Exercise.-Exercise in the open air is of the first importance to the human frame, yet how many are in a manner deprived of it by their own want of management of their time ! Females with slender means are for the most part destined to indoor occupations, and have but little time allotted them for taking the air, and that little time is generally sadly encroached upon by the ceremony of dressing to go out. It may appear a simple suggestion, but experience only will show how much time might be redeemed by habits of regularity : such as putting the shawls, cloaks, gloves, shoes, clogs, &c., &c., or whatever is intended to be worn, in readiness, instead of having to search one drawer, then another, for possibly a glove or collar-wait for shoes being cleaned, &c .- and this when (probably) the outgoing persons have to return to their employment at a given time. Whereas, if all were in readiness, the preparations might be accomplished in

a few minntes, the walk not being curtailed by unnecessary delays.

1745. Three Principal Points in the manner of taking exercise should be attended to :---i. The kind of exercise. ii. The proper time for exercise. iii. The duration of it. With respect to the kinds of exercise, the various species of it may be divided into active and passive. Among the first, which admit of being considerably diversified, may be enumerated walking, running, leaping, swimming, riding, fencing, different sorts of athletic games, &c. Among the latter, or passive kinds of exercise may be comprised riding in a carriage, sailing, friction, swinging &c.

1746. Active Exercises are more beneficial to youth, to the middle-aged, to the robust in general, and particularly to the corpulent and the plethoric.

1747. Passive Kinds of exercise, on the contrary, are better calculated for children; old, thin, and emaciated persons of a delicate and debilitated constitution; and particularly for the asthmatic and consumptive.

1748. The Time at which exercise is most proper depends on such a variety of concurrent circumstances, that it does not admit of being regulated by any general rules, and must therefore be collected from the observations made on the effects of air, food, drink, &c.

1749. With respect to the Duration of Exercise, there are other particulars, relative to a greater or less degree of fatigue attending the different species, and utility of it in certain states of the mind and body, which must determine this consideration as well as the preceding.

1750. That Exercise is to be preferred which, with a view to brace and strengthen the body, we are most accustomed to. Any unusual one may be attended with a contrary effect.

1751. Exercise should be begun and finished gradually, never abruptly.

1752. Exercise in the Open Air has many advantages over that used within doors. 1753. To continue Exercise until a profuse perspiration or a great degree of weariness takes place, is far from being wholesome.

1754. In the Forenoon, when the stomach is not too much distended, muscular motion is both agreeable and healthful; it strengthens digestion, and heats the body less than with a full stomach; and a good appetite after it is a proof that it has not been carried to excess.

1755. But at the same time it should be understood, that it is not advisable to take violent exercise immediately before a meal, as digestion might thereby be retarded.

1756. Neither should we sit down to a substantial dinner or supper immediately on returning from a fatiguing walk, at the time when the blood is heated, and the body in a state of perspiration from previous exertion, as the worst consequences may arise, especially when the meal is commenced with cooling dishes, salad, or a glass of cold drink.

1757. Exercise is always Hurtful after Meals, from its impeding digestion, by propelling those fluids too much towards the surface of the body which are designed for the solution of the food in the stomach.

1758. Walking.-To walk gracefully, the body must be erect, but not stiff, and the head held up in such a posture that the eyes are directed forward. The tendency of untaught walkers is to look towards the ground near the feet; and some persons appear always as if admiring their shoe-ties. The eyes should not thus be cast downward, neither should the chest bend forward to throw out the back, making what are termed round shoulders; on the contrary, the body should be held erect. as if the person to whom it belongs were not afraid to look the world in the face, and the chest by all means be allowed At the same time, everyto expand. thing like strutting or pomposity must be carefully avoided. An easy, firm, and erect posture is alone desirable. In walking, it is necessary to bear in mind that the locomotion is to be performed entirely by the legs. Awkward persons rock from side to side, helping forward each leg alternately by advancing the haunches. This is not only ungraceful but fatiguing. Let the legs alone advance, bearing up the body.

1759. Utility of Singing.-It has been asserted, and we believe with some truth, that singing is a corrective of the too common tendency to pul-Dr. Rush, an emimonic complaints. nent physician, observes on this subject :--- "The Germans are seldom afflicted with consumption; and this, I believe, is in part occasioned by the strength which their lungs acquire by exercising them in vocal music, for this constitutes an essential branch of their education. The music master of an academy has furnished me with a remark still more in favour of this opinion. He informed me that he had known several instances of persons who were strongly disposed to consumption, who were restored to health by the exercise of their lungs in singing."

1760. The Weather and the Blood.-In dry, sultry weather the heat ought to be counteracted by means of a cooling diet. To this purpose cucumbers, melons, and juicy fruits are subservient. We ought to give the preference to such alimentary substances as lead to contract the juices which are too much expanded by the heat, and this property is possessed by To this class. all acid food and drink. belong all sorts of salad, lemons, oranges, pomegranates sliced and sprinkled with sugar, for the acid of this fruit is not so apt to derange the stomach as that of lemons ; also cherries and strawberries, curds turned with lemon acid or cream of tartar; cream of tartar dissolved in water; lemonade, and Rhenish or Moselle wine mixed with water.

1761. How to get Sleep.—How to get sleep is to many persons a matter of high importance. Nervous persons who are troubled with wakefulness and excitability, usually have a strong ten-

dency of blood on the brain, with cold extremities. The pressure of the blood on the brain keeps it in a stimulated or wakeful state, and the pulsations in the head are often painful. Let such rise and chafe the body and extremities with a brush or towel, or rub smartly with the hands, to promote circulation, and withdraw the excessive amount of blood from the brain, and they will fall asleep in a few moments. A cold bath, or a sponge bath and rubbing, or a good run, or a rapid walk in the open air, or going up and down stairs a few times just before retiring, will aid in equalizing circulation and promoting sleep. These rules are simple, and easy of application in all cases.

1762. Early Rising .- Dr. Wilson Philip, in his "Treatise on Indigestion," says :-- "Although it is of consequence to the debilitated to go early to bed, there are few things more hurtful to them than remaining in it too long. Getting up an hour or two earlier often gives a degree of vigour which nothing else can procure. For those who are not much debilitated, and sleep well, the best rule is to get out of bed soon after waking in the morning. This at first may appear too early, for the debilitated require more sleep than the healthy; but rising early will gradually prolong the sleep on the succeeding night, till the quantity the patient enjoys is equal to his demand for it. Lying late is not only hurtful, by the relaxation it occasions, but also by occupying that part of the day at which exercise is most beneficial."

1763. Appetite.—Appetite is frequently lost through excessive use of stimulants, food taken too hot, sedentary occupation, costiveness, liver disorder, and want of change of air. The first endeavour should be to ascertain and remove the cause. Change of diet, and change of air will frequently be found more beneficial than medicines.

1764. Temperance.—"If," observes a writer, "men lived uniformly in a healthy climate, were possessed of strong and vigorous frames, were descended from healthy parents, were educated in a hardy and active manner, were possessed of excellent natural dispositions, were placed in comfortable situations in life, were engaged only in healthy occupations, were happily con nected in marriage, and kept their pas sions in due subjection, there would be little occasion for medical rules." All this is very excellent and desirable; but, unfortunately for mankind, unattainable.

1765. Man must be Something more than Man to be able to connect the different links of this harmonious chain -to consolidate this summum bonum of earthly felicity into one uninterrupted whole; for, independent of all regularity or irregularity of diet, passions, and other sublunary circumstances, contingencies, and connections, relative or absolute, thousands are visited by diseases and precipitated into the grave, independent of accident, to whom no particular vice could attach, and with whom the appetite never overstepped the boundaries of temperance. Do we not hear almost daily of instances of men living near to and even upwards of a century? We cannot account for this either; because of such men we know but few who have lived otherwise than the world around them; and we have known many who have lived in habitual intemperance for forty or fifty years, without interruption and with little apparent inconvenience.

1766. The Assertion has been made by those who have attained a great age (Parr, and Henry Jenkins, for instance), that they adopted no particular arts for the preservation of their health; consequently, it might be inferred that the duration of life has no dependence on manners or customs, or the qualities of particular food. This, however, is an error of no common magnitude.

1767. Presents, Labourers, and other Hard-working People, more especially those whose occupations require them to be much in the open air, may be considered as following a regulated system of moderation; and hence

Digitized by Microsoft ®

the higher degree of health which prevails among them and their families. They also observe rules; and those which it is said were recommended by Old Parr are remarkable for good sense; namely, "Keep your head cool by temperance, your feet warm by exercise; rise early, and go soon to bed; and if you are inclined to get fat, keep your eyes open and your mouth shut,"—in other words, sleep moderately, and be abstemious in diet;—excellent admonitions, more especially to these inclined to corpulency.

1768. Corpulence.—The late Mr. William Banting, author of a "Letter on Corpulence," gives the following excellent advice, with a dietary for use in cases of obesity (corpulence) :—

i. Medicine.—None, save a morning cordial, as a corrective.

ii. Dietary.

Breakfast.—Four or five ounces of beef, mutton, kidneys, broiled fish, bacon, or any kind of cold meat except pork, a large cup (or two) of tea without nilk or sugar, a little biscuit or dry toast.

Dinner.—Five or six ounces of any fish except salmon, any meat except pork, any vegetables except potatoes; one ounce of dry toast; fruit out of a pudding; any kind of poultry or game, and two or three glasses of claret or sherry. Port, champagne, and beer forbidden.

Tea.—Two or three ounces of fruit; a rusk or two, and a cup or two of tea, without milk or sugar.

Supper.—Three or four ounces of meat or fish as at dinner, with a glass or two of claret.

Nightcap (if required).—A glass or two of grog,—whisky, gin, or brandy, —without sugar; or a glass or two of sherry. Mr. Banting adds, "Dietary is the principal point in the treatment of orpulence (also in rheumatic diseases, and even in incipient paralysis). If properly regulated, it becomes in a certain sense a medicine. It purifies the blood, strengthens the muscles and viscera, and sweetens life if it does not prolong it."

1769. The Advantages to be Derived from a Regular Mode of Living, with a view to the preservation of health and life, are nowhere better exemplified than in the precepts and practice of Plutareh, whose rules for this purpose are excellent; and by observing them himself, he maintained his bodily strength and mental faculties unimpaired to a very advanced age. Galen is a still stronger proof of the advantages of a regular plan, by means of which he is said to have reached the great age of 140 years, without having ever experienced disease. His advice to the readers of his "Treatise on Health" is as follows :--- "I beseech all persons who shall read this work not to degrade themselves to a level with the brutes, or the rabble, by gratifying their sloth, or by eating and drinking promiscuously whatever pleases their palates, or by indulging their appetites of every kind. But whether they understand physic or not, let them consult their reason, and observe what agrees, and what does not agree with them, that, like wise men, they may adhere to the use of such things as conduce to their health, and forbear everything which, by their own experience, they find to do them hurt : and let them be assured that, by a diligent observation and practice of this rule, they may enjoy a good share of health, and seldom stand in need of physic or physicians."

1770. Health in Youth. --Late hours, irregular habits, and want of attention to diet, are common errors with most young men, and these gradually, but at first imperceptibly, undermine the health, and lay the foundation for various forms of disease in after life. It is a very difficult thing to make young persons comprehend this. They frequently sit up as late as twelve, one, or two o'clock, without experiencing any ill effects ; they go without a meal to day, and to-morrow eat to repletion, with only temporary inconvenience. One night they will sleep three or four hours, and the next nine or ten; or one night, in their

Digitized by Microsoft ®

254

eagerness to get away into some agreeable company, they will take no food at all, and the next, perhaps, will eat a hearty supper, and go to bed upon it. These, with various other irregularities, are common to the majority of young men, and are, as just stated, the cause of much bad health in mature life. Indeed, nearly all the shattered constitutions with which too many are cursed, are the result of a disregard to the plainest precepts of health in early life.

1771. Disinfecting Liquid.-In a wine bottle of cold water, dissolve two ounces acetate of lead (sugar of lead), and then add two (fluid) ounces of strong nitric acid (aquafortis). Shake the mixture, and it will be ready for use.- A very small quantity of the liquid, in its strongest form, should be used for cleansing all kinds of chamber utensils. For removing offensive odours, clean cloths thorougly moistened with the liquid, diluted with eight or ten parts of water, should be suspended at various parts of the room. -In this case the offensive and deleterious gases are neutralized by chemical action. Fumigation in the usual way is only the substitution of one odour for another. In using the above, or any other disinfectant, let it never be forgotten that fresh air, and plenty of it, is cheaper and more effective than any other material.

1772. Disinfecting Fumigation.—Common salt, three ounces; black manganese, oil of vitriol, of each one ounce; water two ounces; carried in a cup through the apartments of the sick; or the apartments intended to be fumigated, where sickness has been, may be shut up for an hour or two, and then opened.

1773. Coffee a Disinfectant. —Numerous experiments with coasted coffee prove that it is the most powerful means, not only of rendering animal and vegetable effluvia innocuous, but of actually destroying them. A room in which meat in an advanced degree of decomposition had been kept for some time, was instantly deprived of all smell on an open coffee-roaster being carried through it, containing a pound of coffee newly roasted. In another room, exposed to the efflurium occasioned by the clearing out of the dungpit, so that sulphuretted hydrogen and ammonia in great quantities could be chemically detected, the stench was completely removed in half a minute, on the employment of three ounces of fresh-roasted coffee, whilst the other parts of the house were permanently cleared of the same smell by being simply traversed with the coffeeroaster, although the cleansing of the dung-pit continued for several hours after. The best mode of using the coffee as a disinfectant is to dry the raw bean, pound it in a mortar, and then roast the powder on a moderately heated iron plate, until it assumes a dark brown tint, when it is fit for use. Then sprinkle it in sinks or cesspools, or lay it on a plate in the room which you wish to have purified. Coffee acid or coffee oil acts more readily in minute quantities.

1774. Charcoal as a Disinfectant .- The great efficacy of wood and animal charcoal in absorbing effluvia, and the greater number of gases and vapours, has long been known. Charcoal powder has also, during many centuries, been advantageously employed as a filter for putrid water, the object in view being to deprive the water of numerous organic impurities diffused through it, which exert injurious effects on the animal economy. Charcoal not only absorbs effluvia and gaseous bodies, but especially, when in contact with atmospheric air, oxidizes and destroys many of the easily alterable ones, by resolving them into the simplest combinations they are capable of forming, which are chiefly water and carbonic acid. It is on this oxidizing property of charcoal, as well as on its absorbent power, that its efficacy as a deodorizing and disinfecting agent chiefly depends.

1775. Charcoal as an Anti-

Digitized by Microsoft®

septic.—Charcoal is an antiseptic, that is to say, a substance which arrests the decay and decomposition of animal substances. Meat, poultry, game or fish, &c., may be preserved for a longer period in hot weather by sprinkling it with powdered charcoal, which should be washed off in clean cold water before the article is cooked.

1776. Charcoal Respirators.-

It has been proposed to employ charcoal ventilators, consisting of a thin layer of charcoal enclosed between two thin sheets of wire gauze, to purify the foul air which is apt to accumulate in water-closets, in the close wards of hospitals, and in the impure atmospheres of many of the back courts and mews-lanes of large cities, all the impurities being absorbed and retained by the charcoal, while a current of pure air alone is admitted into the neighbouring apartments. In this way pure air may be obtained from exceedingly impure sources. The proper amount of air required by houses in such situations might be admitted through sheets of wire gauze or coarse canvas, containing a thin layer of coarse charcoal powder. A tolerably thick charcoal ventilator, as described above, could be very advantageously applied to the gully-holes of common sewers, and to the sinks in private dwellings, the foul water in both cases being carried into the drain by means of tolerably wide syphon pipes, retaining always about a couple of inches of water. Such an arrangement would effectually prevent the escape of any effluvia, would be easy of construction. and not likely to get soon out of order. In respirators for the mouth the air is made to pass through a quarter of an inch of coarsely powdered charcoal, retained in its place by two sheets of silvered wire gauze, covered over with thin woollen cloth, by which means its temperature is greatly increased. The charcoal respirator possesses a decided advantage over respirators of the ordinary construction, in that all disagreeable effluvia are absorbed by the charcoal, so that comparatively pure air is alone inhaled. Adaptations may be made to cover the nostrils as well as the mouth, for protecting the wearer against fevers and other infectious diseases, and chiefly for use in chemical works, common sewers, &c., to protect the workmen from the noxious effects of the deleterious gases to which they are frequently exposed.

1777. Charcoal applied to Sores, &c.—Charcoal powder has been most successfully employed at hospitals, to arrest the progress of gangrene and other putrid sores. The oharcoal does not require to be put immediately in contact with the sores, but is placed above the dressings, not unfrequently quilted loosely in a little cotton wool. In many cases patients who were rapidly sinking have been restored to health.

1778. Disinfection of Rooms.-Any room, however offensive it may be, can be perfectively deodorized by means of a few trays filled with a thin layer of freshly-heated wood charcoal. From these and other considerations it is evident that charcoal is one of the cheapest and best disinfectants. Unlike many other disinfectants, it evolves no disagreeable vapours, and if heated in close vessels will always act, however long it has been in use, quite as effectively as at first. The efficiency of the charcoal may be greatly increased by making it red-hot before using it. This can easily be done by heating it in an iron saucepan covered with an iron lid. When the charcoal is to be applied to inflammable substances, such as wooden floors, &c., of course it must be allowed to cool in close vessels before being used.

1779. Sir William Burnett's Disinfecting Fluid.—Of late years new disinfectants for the removal of disagreeable and offensive odours, and the preservation of meat, &c., have been brought into use. Sir William Burnett's disinfecting fluid is too well known to require description. It is invaluable in a sick room, and is sold by all chemists and druggists.

Digitized by Microsoft®

JOY OFTEN COMES AFTER SORROW, LIKE MORNING AFTER NIGHT. 257

1780. Glacialine. — This is a new disinfectant and antiseptic, which is highly recommended and largely used for the preservation of meats, liquids, and all goods of a perishable character from acidity, as in the case of beer, or decomposition. It is sold by most chemists, druggists, and oilmen.

1781. Chloride of Lime.—This substance, which is well known for its bleaching properties is a useful disinfectant. It will neutralise the foul smell arising from drains, closets, &c., when mixed with water and thrown down the pipes whence the smell proceeds. A little dissolved in a bucket of water, when used in scrubbing rooms and passages, will purify them and render them wholesome, and also whiten the boards. It is sold by oilmen &c., at 3d. or 4d. per lb.—a much lower rate than that at which it is sold by chemists.

1782. Carbolic Powder and Fluid.—Carbolic acid in a fluid state is a highly concentrated disinfectant, and a strong irritant poison. Care should be taken in its use and storage, as many lives have been lost through taking carbolic acid under the impression that it was some medicine or beverage. It is far safer when in the form of powder which has been impregnated with the acid. The powder has a pink colour, is recommended by the Government, and is sold at the rate of 2d. per pound by oilmen, &c.

1783. Domestic Bints.—Why is the flesh of sheep that are fed near the sea more mutritious than that of others? —Because the saline particles (sea salt) which they find with their green food give purity to their blood and flesh.

1784. Why does the marbled appearance of fat in meat indicate that it is young and tender?—Because in young animals fat is dispersed through the muscles, but in old animals it is laid in masses on the outside of the flesh.

1785. Why is some flesh white and other flesh red ?—White flesh contains a larger proportion of abumen (similar to the white of egg) than that which is red. The amount of blood retained in the flesh also influences its colour.

1786. Why are raw oysters more wholesome than those that are cooked ?--When cooked they are partly deprived of salt water, which promotes their digestion; their albumen also becomes hard (like hard boiled eggs).

1787. Why have some oysters a green tinge?—This has been erroneously attributed to the effects of copper; but it arises from the oyster feeding upon small green sea-weeds, which grow where such oysters are found.

1788. Why is cabbage rendered more wholesome by being boiled in two waters? —Because cabbages contain an oil, which is apt to produce bad effects, and prevents some persons from eating "green" regetables. When boiled in two waters, the first boiling carries off the greater part of this oil.

1789. Why should horseradish be seraped for the table only just before it is required?—Because the peculiar oil of horseradish is very volatile; it quickly evaporates, and leaves the vegetable substance dry and insipid.

1790. Why is mint eaten with pea soup?—The properties of mint are stomachic and antispasmodic. It is therefore useful to prevent the flatulence that might arise, especially from soups made of green or dried peas.

1791. Why is apple sauce eaten with pork and goose?—Because it is slightly laxative, and therefore tends to counteract the effects of rich and stimulating meats. The acid of the apples also neutralizes the oily nature of the fat, and prevents biliousness.

1792. Why does milk turn sour during thunderstorms?—Because, in an electric condition of the atmosphere, ozone is generated. Ozone is oxygen in a state of great intensity; and oxygen is a general acidifier of many organic substances. Milk may be prevented from becoming sour by boiling it, or bringing it nearly to boiling point. for, as the old proverb says, "Milk boiled is milk spoiled." Heating the milk expels the oxygen.

1793. Why does the churning of cream or milk produce butter ?—Because the action of stirring, tcgether with a moderate degree of wamth, causes the cells in which the butter is confined to burst; the disengag'd fat collects in flakes, and ultimately coheres in large masses.

1794. What is the blue mould which appears sometimes upon cheese?— It is a species of fungus, or minute vegetable, which may be distinctly seen when examined by a magnifying glass.

1795. Why are some of the limbs of birds more tender than others?—The tenderness or toughness of flesh is determined by the amount of exercise the muscles have undergone. Hence the wing of a bird that chiefly walks, and the leg of a bird that chiefly flies, are the most tender.

1796. Why does tea frequently cure headache? -Because, by its stimulant action on the general circulation, in which the brain participates, the nervous congestions are overcome.

1797. Why are clothes of smooth and shining surfaces best adapted for hot weather?—Because they reflect or turn back the rays of the sun, which are thus prevented from penetrating thom.

1798. Why is loose clothing warmer than tight articles of dress?—Because the loose dress encloses a stratum of warm air which the tight dress shuts out; for the same reason, woollen articles, though not warmer in themselves, appear so, by keeping warm air near to the body.

1799. Why should the water poured upon tea be at the boiling point?— Because it requires the temperature of boiling water to extract the peculiar oil of tea.

1800. Why does the first infusion of tea possess more aroma than the second? —Because the first infusion, if the water used is at the boiling temperature, takes up the essential oil of the tea, while the second water receives only

the bitter extract supplied by the tannic acid of tea.

1801. Why does a head-dress of skyblue become a fair person?—Because light blue is the complementary colour of pale orange, which is the foundation of the blonde complexion and hair.

1802. Why are yellow, orange, or red colours suitable to a person of dark hair and complexion?—Because those colours, by contrast with the dark skin and hair, show to the greater advantage themselves, while they enrich the hue of black.

1803. Why is a delicate green facourable to pale blonds complexions ?-Because it imparts a rosiness to such complexions-red, its complementary colour, being reflected upon green.

1804. Why is light green unfavourable to ruddy complexions?—Because it increases the redness, and has the effect of producing an overheated appearance.

1805. Why is violet an unfavourable colour for every kind of complexion ?--Because, reflecting yellow, they augment that tint when it is present in the skin or hair, change blue into green, and give to an olive complexion a jaundiced look.

1806. Why is blue unsuitable to brunettes?-Because it reflects orange, and adds to the darkness of the complexion.

1807. Why do blue veils preserve the complexion ?-Because they diminish the effect of the scorching rays of light, just as the blue glass over photographic studios diminishes the effect of certain rays that would injure the delicate processes of photography.*

1808. Fancy Needlework.— Although there is a continual change in designs and materials for fancy needlework of every description, the fundamental principles on which this kind of work in all its various branches is

^{*&}quot; Housewife's Reason Why," containing upwards of 1,500 Reasons upon every kind of Domestic Subject. London: Houlston and Sous. 23, 64,5

executed remain the same. These ara carefully, though briefly set forth in the following series of instructions on this subject.

1809. Instructions in Crochet.

1810. Popularity of Crochet. -Perhaps no kind of work has ever attained such popularity as Crochet. Whether as a simple trimming, as an elaborate quilt, or as a fabric, almost rivalling Point Lace, it is popular with every woman who has any time at all for fancy work, since it is only needful to understand the stitches, and the terms and contractions used in writing the descriptions of the different designs, to be enabled to work with ease the most beautiful pattern that ever appeared in crochet.

1811. Stitches used in Crochet .-- These, with their abbreviations, are-Ch., chain stitch ; S., single crochet ; Dc., double crochet ; L., long stitch; Double and treble long.

1812. Chain Stitch .- Hook the cotton into a loop, and keep on looping the cotton through a previous stitch till a succession of chains are made to form a foundation.

1813. Single Crochet, S.- This occurs only in working designs; the hook is inserted in a stitch, and the cotton is pulled through that and the cotton which is on the hook at the same time ; it thus makes a close tie.

1814. Double Crochet, or Dc.-With cotton on the hook insert the latter into a stitch, draw the cotton through; there are now two loops on the hook, take up the cotton on the hook, and with cotton again upon the hook draw it through two loops.

1815. Long Stitch, or L .-- With the loop of last stitch on the hook, twist the cotton over the hook, place the latter through a stitch, draw the cotton through, then put the cotton over the hook, draw the cotton through two loops, and again through two loops.

1816. Double and Treble Long .---With the hook in a loop, twist the

cotton twice or three times over the hook, and draw the hook successively through either two or three loops.

1817. Square Crochet is also sometimes used. The squares are either open or close. An open square consists of one L, two Ch, missing two on the line beneath, before making the next stitch. A close square has three successive L's. Thus, any given number of close squares, followed by an open, will have so many times three L's; consequently any foundation for square crochet must have a number that can be divided by three.

1818. To Contract an Edge .- This may be done in Dc, or long stitch. Twist the thread round the hook as often as required, insert it in the work, and half do a stitch. Instead of finishing it, twist the thread round again, until the same number of loops are on, and work a stitch entirely; so that, for two stitches, there is only one head.

1819. To Join on a Thread.-Joins should be avoided as much as possible in open work. In joining, finish the stitch by drawing the new thread through, leaving two inches for both ends, which must be held in.

1820. To Use several Colours .- This is done in single crochet. Hold the threads not in use on the edge of the work, and work them in. Change the colour by beginning the stitch in the old colour, and finishing it with the new, continuing the work with the latter holding in the old. If only one stitch is wanted in the new colour. finish one stitch, and begin the next with it; then change.

1821. To Join Leaves, &c.-When one part of a leaf or flower is required to be joined to another, drop the loop from the hook, which insert in the place to be joined; draw the loop through and continue.

1822. To Work over Cord.-Hold the cord in the left hand with the work, and work round it, as you would over an ena of thread, working closely. When beads are used they must be Digitized by Microsoft B

first threaded on silk or thread, and then dropped, according to the pattern, on the wrong side of the work. This side looks more even than the other : therefore, when bead purses are worked from an engraving, they are worked the reverse of the usual way, viz., from right to left.

1823. Oriental Crochet erroneously termed Tricotee. - This is worked by just making a chain the length required. Then put the hook through a loop of the chain, pull the wool through without twisting it, and so continue to the end, keeping all the stitches on the hook. In returning, twist the wool over the hook, pull it through the first loop, twist the wool again over the hook, pull it through the next, and so continue to the end. There will now be a row of flat loops, but not on the edge. Work exactly as at the first row which was worked with the chain row, but in this there is no chain row.

1824. Instructions in Netting.

1825. Regularity in Netting .- The beauty of netting consists in its firmness and regularity. All joins in the thread must be made in a very strong knot; and, if possible, at an edge, so that it may not be perceived.

1826. Implements used in Netting. -These are a netting needle and a mesh. In filling a netting needle with the material, be careful not to make it so full that there will be a difficulty in passing it through the stitches. The size of the needle must depend on the material to be employed, and the fineness of the work. Steel needles are employed for every kind of netting They are except the very coarsest. marked from 12 to 24, the latter being extremely fine. The fine meshes are usually also of steel; but, as this material is heavy, it is better to employ bone or wooden meshes when large ones are required. Many meshes are flat; and in using them the width is given.

1827. Diamond Netting .- The first

stitch in this work is termed diamond netting, the holes being in the form of diamonds. To do the first row, a stout thread, knotted to form a round, is fastened to the knee with a pin, or passed over the foot, or on the hook sometimes attached to a work cushion for the purpose. The end of the thread on the needle is knotted to this, the mesh being held in the left hand on a line with it. Take the needle in the right hand; let the thread come over the mesh and the third finger, bring it back under the mesh, and bold it between the thumb and first finger. Slip the needle through the loop over the third finger, under the mesh and the foundation thread. In doing this a loop will be formed, which must be passed over the fourth finger. Withdraw the third finger from the loop, and draw up the loop over the fourth. gradually, until it is quite tight on the mesh. The thumb should be kept firmly over the mesh while the stitch is being completed. When the necessary number of stitches is made on this foundation, the future rows are to be worked backwards and forwards. To form a round, the first stitch is to be worked into immediately after the last, which closes the netting into a circle.

1828. Round Netting is very nearly the same stitch. The difference is merely in the way of putting the needle through the loop and foundation, or other stitch. After passing the needle through the loop, it must be brought out, and put downwards through the stitch. This stitch is particularly suitable for purses.

1829. Square Netting is exactly the same stitch as diamond netting. only it is begun at a corner, on one stitch, and increased (by doing two in one) in the last stitch of every row, until the greatest width required is attained. Then, by netting two stitches together at the end of every row, the piece is decreased to a point again. When stretched out, all the holes in this netting are squares.

1830. Darning on Netting. -Digitized by Microsoft®

ONE KIND WORD MAY TURN ASIDE A TORRENT OF ANGER.

Square and diamond netting are the most frequently used, and are ornamented with patterns darned on them, in simple darning or in various point stitches. In the latter case it forms a variety of the sort of work termed guipure d'Art.

1831. Grecian Netting —i. Do one plain row. First pattern row. Insert the needle in the first stitch, and, without working it, draw through it the second stitch, through the loop of which draw the first, and work it in the ordinary way. This forms a twisted stitch, and the next is a very small loop formed of a part of the second stitch. Repeat this throughout the row.

ii. The second row is done plain.

iii. The third like the first; but the first and last stitches are to be done in the usual manner, but begin the twisting with the second and third loops.

iv. The fourth is plain. Repeat these four rows as often as required.

v. Use No. 20 mesh for the fancy rows, and No. 14 for the plain.

1832. Stitches in Netting are always counted by knots.

1833. Instructions in Tatting, or Frivolite.

1834. Implements for Tatting .- The only necessary implements for tatting are a thin shuttle or short netting-needle, and a gilt pin and ring, united by a chain. The cotton used should be strong and soft. There are three available sizes, Nos. 1, 2, and 3. Attention should be paid to the manner of holding the hands, as on this depends the grace or awkwardness of the movement. Fill the shuttle with the cotton (or silk) required, in the same manner as a netting needle. Hold the shuttle between the thumb and first and second fingers of the right hand, leaving about half a yard of cotton unwound. Take up the cotton, about three inches from the end, between the thumb and first finger of the left hand, and let the end fall in the palm of the hand; pass the cotton round the other fingers of the left hand (keeping them parted a little), and bring it again between the thumb and forefinger, thus making a circle round the extended fingers. There are only two stitches in tatting, and they are usually done alternately; this is therefore termed a *double stich*.

1835. English Stitch.—The first stitch is called the *English stitch*, and made thus:—Let the thread between the right and left hands fall towards you; slip the shuttle under the thread between the first and second fingers; draw it out rather quickly, keeping it in a horizontal line with the left hand. You will find a slipping loop is formed ou this cotton with that which went round the fingers. Hold the shuttle steadily, with the cotton stretched tightly out, and with the second finger of the left hand slip the loop thus made under the thumb.

1836. French Stitch .- The other stitch is termed French stitch ; the only difference being, that instead of allowing the cotton to fall towards you, and passing the shuttle downwards, the cotton is thrown in a loop over the left hand, and the shuttle passed under the thread between the first and second fingers upwards. The knot must be invariably formed by the thread which passes round the fingers of the left hand. If the operation is reversed, and the knot formed by the cotton connected with the shuttle, the loop will not draw up. This is occasioned by letting the cotton from the shuttle hang loosely instead of drawing it out and When holding it tightly stretched. any given number of these double stitches are done, and drawn closely together, the stitches are held between the first finger and thumb, and the other fingers are withdrawn from the circle of cotton, which is gradually diminished by drawing out the shuttle until the loop of tatting is nearly or entirely closed. The tatted loops should be quite close to each other, unless directions to the contrary are given.

1837. Ornamental Edging .- Thepin

1838. Trefoil Tatting. — This is done by drawing three loops up tightly, made close together, and then leaving a short space before making more. The trefoil is sewed into shape afterwards with a needle.

1839. To Join Loops .- When two loops are to be connected, a picot is made in the first, wherever the join is required. When you come to the corresponding part of the second loop, draw the thread which goes round the fingers of the left hand through the picot with a needle, pulling through a loop large enough to admit the shuttle. Slip this through, then draw the thread tight again over the fingers, and continue the work. In many patterns a needle is used to work over, in buttonhole stitch, the thread which passes from one loop to another. A long needleful of the same cotton or silk used for the tatting is left at the beginning of the work, and a common needle used to buttonhole over bars wherever they occur.

1840. Picots are also sometimes made with the needle and cotton in working over these bars.

1841. Instructions in Knitting.

1842. Improvements in Process.— Although the art of knitting is known perhaps more generally than almost any other kind of fancy work, still as the knowledge is not universal, and there have been of late years great improvements in many of the processes, we hope that a short account of all the stitches, and the elementary parts of the craft, will be welcomed by many of our friends ; and most seriously would

we recommend them to attain perfection in this branch of work, because, above all others, it is a resource to those who, from weak eyes, are precluded from many kinds of industrial amusement, or who, as invalids, cannot bear the fatigue of more elaborate work. The fact is that knitting does not require eyesight at all; and a very little practice ought to enable any one to knit whilst reading, talking, or studying, quite as well as if the fingers were unemployed. It only requires that the fingers should be properly used, and that one should not be made to do the duty of another.

1843. Implements for Knitting.— These are rods or pins of ivory, bone, or steel. The latter are most commonly used, and should have tapered points, without the least *sharpness* at the extremity.

1844.-Casting On.-The first process in knitting is casting on. To effect this, hold the end of eotton between the first and second fingers of the left hand; bring it over the thumb and forefinger, and bend the latter to twist the cotton into a loop; bend the needle in the loop; hold the cotton attached to the reel between the third and little fingers of the right hand, and over the point of the forefinger ; bring the thread round the needle by the slightest possible motion; bend the needle towards you, and tighten the loop on the left-hand finger, in letting it slip off to form the first stitch.

1845. Formation of Stitches.— Now take that needle with the loop on it in the left hand, and another in the right. Observe the position of the hands. The left hand needle is held between the thumb and the second finger, leaving the forefinger free, to aid in moving the points of the needles. This mode of using the forefinger, instead of employing it merely to hold the needle, is the great secret of being able to knit without looking at the work, for so extremely delicate is the sense of touch in this finger, that it will, after a little practice, enable you to tell the sort of stitch coming next, in the finest material, so that knitting becomes merely mechanical. Insert the point in the loop, bringing it behind the other needle, slip the thread round it, bring the point in front, and transfer the loop to the left-hand needle without withdrawing it from the right hand. Repeat the process for any number of stitches required.

1846. Plain Knitting .- Slip the point of the right-hand needle in a loop, bring the thread round it, and with the forefinger push the point of the needle off the loop so that the thread just twisted round forms a new one on the right hand.

1847. Purling .- The right-hand needle is slipped in the loop in front of the left-hand one, and the thread, after passing between the two, is brought round it; it is then worked as before. The thread is always brought forward before beginning a purled stitch, unless particular directions to the contrary are given.

1848. Mode of making Stitches.-To make one, merely bring the thread in front before knitting, when, as it passes over the needle, it makes a loop: to make two, three, or more, pass the thread round the needle in addition, once for 2, twice for 3, and so on.

1849. To Decrease.—Take one stitch off without knitting; knit one, then slip the point of the left-hand needle in the unknitted stitch and draw it over the other. It is marked in receipts d. To decrease 2 or more, slip 1, knit 2, 3, or more together, as one, and pass the slip stitch over.

1850. How to Join a Round.-Four or five needles are used in round work, such as socks, stockings, &c. Cast on any given number of stitches on one needle, then slip another needle in the last stitch, before casting any on it; repeat for any number. When all are cast on, knit the first 2 stitches off on to the end of the last needle. One needle is always left unused in easting on for a round.

&c.-Divide all the stitches on to two needles, hold both in the left hand, as if they were one, and in knitting take a loop off each one, which knit together.

1852. To Cast off .- Knit 2 stitches; with the left-hand needle draw the first over the second ; knit another ; repeat. Observe that the row before the casting off should never be very tightly knitted.

1853. To Knit Three Stitches together, so that the centre one shall be in front .- Slip 2 off the needle together knit the third, and draw the others over together.

1854. To Raise a Stitch is to knit the bar of thread between the two stitches as one.

1855. Abbreviations .- The abbreviations used are :- K, knit ; P, purl ; D. decrease ; K 2 t, knit two together ; P 2 t, purl 2 together; M 1, make one.

1856. Size of Needles.-Take care to have needles and cotton or wool that are suitable to each other in size. The work of the best knitter in the world would appear ill done if the needles were too fine or too coarse. In the former case, the work would be close and thick : in the latter it would be too much like a cobweb.

1857. Instructions in Embroidery and Canvas Work.

1858. Embroidery. - Embroidery, properly speaking, includes every sort of ornamental work done with a sewing needle of any kind; but in its popular acceptation, it applies only to the ornamentation of any article by the eye, or from drawn or marked patterns-whatever may be the material, or combination of materials employed; Berlin or canvas work, on the contrary, is the usual designation of all kinds of embroidery on canvas, done by counting threads, and frequently by the aid of a painting on checked paper.

1859. Distinction in Embroidered Work .- Although these two different sorts of work are really equally entitled to the designation of embroidery, yet for the sake of making our hints as 1851. How to Join Toe of Sock, intelligible as possible, we will adopt the popular terms, and confine our present remarks to that sort of embroidery which is not executed by the stitch.

1860. Materia's. — Every sort of embroidery material may be used for embroidering upon. The most common are muslin, cambric, velvet, satin, cloth, and leather.

1861. Application.—The simplest style of embroidery is that termed *Application*,—that is, where the pattern is in one material, laid on another which forms the ground. In this way muslin is worked on net, velvet is laid on eloth, or on another velvet, and cretonne designs cut out and laid on another material, the edges being either sewed over, or ornamented with fancy cord, braid, gold thread, or any other appropriate material.

1862. Braiding.—Another very easy style of ornamentation is that known as braiding. Children's dresses are worked with narrow silk or worsted braid, the latter being also used for ladies' aprons, flounces, &c. Gold and silver braid enter largely into various sorts of decorated needlework, and the Victoria braid, of cotton, which has something of the appearance of satin stitch, is generally known.

1863. Stitches in Braiding.— There is considerable art required to achieve putting on the Victoria braid evenly and firmly. The stitches should be taken across the braid. This makes it lie flat.

1864. Elaborate Embroidery.— But the most elaborate kinds of embroidery are those which represent flowers, fruit, and other devices on any material; and these may be divided into white and coloured embroidery.

1865. Broderie Anglaise. — White embroidery, or embroidery on muslin, is used for a great variety of articles of ladies' dress. The simplest is termed Broderie Anglaise. In this style, the pattern is either in satin stitch, or from left to right, formed of holes cut out of the muslin, and sewed over with embroidery cotton. The great art in working broderie is to make the holes

all of the same size, and to take the stitches closely and regular.

1866. Satin Stitch is a smooth raised work, used for leaves, flowers, &c. It is done by first tracing the outlines accurately with soft cotton. then taking stitches from point to point of the part to be raised, so as to have the greatest thickness of cotton in the centre, and sewing it over, in stitches taken close together, but slightly slanting, and completely across the part outlined. The veining of leaves is generally formed by taking the stitches from the vein to the edge, first on one side and then on the other. The borders of embroidered muslin collars, &c., are usually finished with buttonhole stitch, worked either the width of an ordinary buttonhole, or in long stitches, and raised like satin stitch. Evelet holes are made by piercing round holes with a stiletto, and sewing them round.

1867. Fancy Stitches.—There are many fancy stitches introduced into muslin work, but these require to be practically taught.

1868. Frame for Embroidery.— The kind of frame on which muslin is most easily worked, consists of two hoops of wood, about eight inches in diameter. One is rather smaller than the other. On it the muslin is stretched, and the larger one being slipped over it, and fitting tightly, keeps the muslin in its place.

1869. Embroidery on Satin, &c.— Satin and velvet are embroidered in coloured silks, gold and silver bullion, pearls, &c. A very fashionable style is the work with *ombre* or shaded silks.

1870. Netting Silk in Embroidery. —The most delicate kinds of embroidery are worked with fine netting silk, one strand of which is drawn out, This makes the silk appear softer and richer.

1871. Shading in Silks.—It requires considerable care to work well with ombre silks, to avoid incorrect shading. Nature should be followed as closely as possible. Not only must the form be carefully preserved, but the lights and shades must be disposed

Digitized by Microsoft®

in an artistic manner. For instance : the point of a leaf is never the darkest part, nor should the lower leaves and flowers of a group of the same kind be light.

1872. Materials used in Embroidery and Canvas Work .- The materials for canvas work and embroidery may be classed under the names of wool, silk, chenille, and braid ; beads, straw, and a variety of other fancy materials, are also brought into use. A knowledge of the proper mode of using them, and the varieties of each which are made, is one of the most useful things it is possible for the amateur needle-woman to become acquainted with. We will, therefore, take them in their order.

1873. Wool. - German wool (or Berlin wool, as it is commonly called) is the most beautiful material manufactured for canvas-work. The vast variety of shades, the exquisite tints produced, the softness and evenness of the fabric, are beyond all praise. We speak of Berlin wool as it ought to be : for no article is more frequently of inferior quality. From damp, or bad packing, or many other causes, it is frequently crushed and injured, and in that state is not fit to be used for good work. Berlin wool is supposed to be all dyed, as well as made, abroad; at present a large proportion is entirely produced in our own country, which is little, if at all, inferior to the foreign. Berlin wool is made only in two sizes, 4-thread and 8-thread ; unless the latter is specified in directions, the other is always implied. Berlin wools are either dyed in one colour, or in shades of the same colour, or (very rarely) in shades of several colours. Technically, a silk or wool dyed in shades of the same colour, going gradually from light to dark, and from dark to light again, is termed an ombre, or shaded wool or silk, whereas chine is the term employed when there are several colours used. There are, also, what are called short and long shades; that is, in the former the entire shades, from the lightest to

the lightest again, will occur within a short space, a yard or so; whereas, in long shades the gradation is much more gradually made. We notice these apparently trifling differences that readers may comprehend the importance of obtaining precisely the proper materials for each design. If we prescribe a certain article, it is because it and no other will give the effect. Transparent, white, or silver beads are usually worked with white silk, but clear glass beads, threaded on cerise silk, produce a peculiarly rich effect by the coloured silk shining through transparent glass. The silk used must be extremely fine, as the beads vary much in size. A change of material, which might appear of no consequence whatever, would completely spoil the effect of the design.

1874. Fleecy Wool is the sort of wool used for jackets and other large articles. Some of the tints are quite as brilliant as those of Berlin wool. It is made in 3, 4, 6, 8, and 12 threads, and is much cheaper than German wool. It does very well for grounding large pieces of canvas work.

1875. Shetland Wool is very fine and soft, is much used, and prized for shawls and neckties and for veils.

1876. Eis Wool .- A pure German wool of silky brightness, is used for the same purpose as Shetland wool excepting for veils. It is also used instead of silk for embroidering on velvet, as tea cosies, &c.

1877. Andalusian Wool is a medium wool, less thick than Berlin wool, is used for cuffs and shawls.

1878. - Other kinds of Wool .-There are also other names given to wools by the vendors or manufacturers of them : for instance, "The Peacock Wool" and "The Coral Wool" are trade marks, and not particular wools.

1879. Scotch Fingering Wool is used for knitting stockings and socks, and gentlemen's kilt hose.

1880. Thin Lambs' Wool and Wheeling Yarz .- Scotch yarns, used principally for children's socks and stockings. Digitized Dy 2 crosoft 1

265

1881. Merino Wool is the produce of a Spanish breed of sheep. The wool was introduced into this country about the close of the last century. George III. was a great patron of this breed. French Merino is made from this peculiarily soft wool; so also Berlin wool, used for canvas embroidery.

1882. Angola Wool.—The produce of an African breed of sheep; is a soft hairy wool. Is used for making Angola shawls and gloves, valued for their extreme softness and warmth. These were popular till the cotton manufacturers introduced a very poor imitation make entirely of cotton.

1883. Camel-hair Wool is the production of the llama, or al-lama, a native of South America. This ruminant animal resembles in its nature, but not in its form, a camel. The back and sides of the llama are clothed with fine long woolly hairs, becoming smooth, silky, and shining towards the tips, the general colours being of a uniform bright brown. The native Indians use it in the manufacture of stuffs, ropes, bags, and mats.

1884. Al-Paco produces the alpaca wool. This creature is also a species of camel, though different in shape. Cavier regarded the paco as a variety of the llama; so also the vicugua. The llama is generally used as a beast of burden, while the former are used chiefly for their flesh and wool.

1885. Yak Lace and Fringe.—This is said to be made from the tail hair of an animal resembling an ox, a horse, and sheep; the first for its shape, the next for its tail, and the third for its wool. The tail, under the Indian name of *Chourie*, is often mounted in horns and silver, and used as a switch to keep off flies. The yak inhabits the coldest parts of Tibet, India.

1886. Silk.—This well known production of the silk-worm in its natural state, as reeled from the cocoon, is termed 'raw silk;' and before this can be used for weaving it requires to be twisted, or, as it is technically termed, "thrown;"that is to say, it is not two threads twisted one over the other, but the single filament itself is twisted so as to render it firmer; this is termed "singles." The next process is termed "tram." This is two threads loosely twisted together. This usually constitutes the "weft" silk, which is thrown by the shuttle across the long threads, or "warp," of the piece-silk.

1887.—Organzine, or hard silk, generally constitutes the "warp," or length of the silk. This is made by first twisting each individual thread of silk, and then two or more of the threads are twisted together by the "throwing" mill (throw one thread over the other). In this state it must be boiled, to discharge the gum which renders the silk hard to the touch, and unfit to receive the dye. It is now boiled in scap and water for four hours, and then boiled in clear water to discharge the scap; after which it is glossy, soft, and fit for wearing.

1888. Filoselle Silk was formerly a "spun silk," and the product chiefly of the silkworm, which naturally eats its way through its cocoon. It is only comparatively of late years that this silk has been used. The short filaments are spun in the same way that cotton and wool are spun, and is afterwards woven. A great deal of this silk is used for stockings and socks. and for weaving in with wool-fabrics, but there is also another kind of Filoselle used in needlework. This is two-thread silk, or "tram." Eight or ten of these slightly twisted threads form a strand of silk, so that, according to the purpose required, one, two, or more threads of it can be used for

embroidery. This is glossy as satin. 1889. Floss Silk consists of several filaments of untwisted silk sufficient to make a strand of silk. It is used for working on the surface of wool stitches to heighten the effect and give brilliancy.

1890.—Tusseh Silk, or, as some term it, "Tussore," is spun from the silk of the perforated cocoon of the tusseh-moth. This silk is seldom

Digitized by Microsoft®

dyed, being the natural colour of the cocoon, which cannot be satisfactorily extracted; nor will it absorb dye perfectly.

1891. Embroidery Si'k is bright and lustrous, and composed of two rather loosely twisted large threads. Sadler's Silk and Purse-Silk have three threads. Seveng Silk has two. Tailor's Twist three threads.

1892. Chenille is of two kinds. Chenille a broder (the finest sort), and chenille ordinaire, which is stiff, and about the thickness of a quill : both are round. The extreme richness of the appearance of chenille makes it suitable for any work requiring great brilliancy; as the plumage of birds, some flowers, and arabesques. Silk canvas is much embroidered with chenille, but is extremely expensive, and very soon injured by dust. It should only be employed for articles intended to be glazed, such as polescreens, the tops of work-boxes, and screens.

1893. Arrasene is a perfectly flat silk—chenille—and is used for embroidery on all descriptions of material.

1894. Braids are of various kinds. Russian silk braids are generally employed for dresses, slippers, &c.; but for many of these purposes the new Albert braid recently manufactured in England is much richer and far more effective. Russian silk braid is generally narrow, and the plait is of that kind which is termed Grecian-all the strands going from the edge to the centre. In French braid, on the contrary, the plait of every two strands over each other. French braid, in silk, is very little used in this country. Slippers and other small articles worked in braid have the effect greatly improved by laying a gold thread on one or both sides of the braid.

1895. Victoria, Adelaide, or Coronation Braid (for the same article has been called by all these various names), is a cotton braid, which, when laid on net or muslin, looks something like satin-stitch. It is composed of

thick and thin parts alternately, and is made in only two sizes.

1896. Albert Braid is a sort of silk cord, made in many beautiful colours. It is intended for either application, in braiding, and being raised, looks extremely well, with very small outlay of time or money.

1897. Gold and Silver Braids are often used in Mosaic work, and for slippers, blotting-cases, &c. The Mosaic braid, which is comparatively cheap, is generally used.

1898. Various Stitches are used in embroidery with crewcls and silk.

1899. Stem Stitch, also Crewel stitch, is that used for stems and for ordinary filling-in of flowers and arabesques. Instead of working from right to left, the stitches are smoother if worked from left to right. In stems a long stitch is made, and then a second halfway the length of the first, and half-way beyond it, till a stem is formed ; and to complete it work from right to left, placing the needle under a stitch of the stem, not of the material, and so work back upon the top of the previous stitches. In the stem first worked only the tiniest piece of the material is taken up on the needle, so that the wool or silk is all on the surface.

1900.—Stem Stitch in Flowers, &c. —In flowers and arabesques the stemstitch is worked straight, but each stitch differing in length from the other, so as to make the wool smooth. Commence the work at the lowest part of the petals, and work upwards to the edge.

1901. Split Stem Stitch.—Having worked one stitch, in making the second split the first stitch in the centre with the needle. In the stitch, the thread is continued under the material.

1902. Couching is a laying down on the outline of the design, a thick strand of filoselle, or cord or wool or silk of any kind, and then over-stitching it down with a fine silk of the same, or a contrasting celour.

Digitized by Microsoft ®

1903. Basket-work Stitch and Diaper Stitch.—These are done with gold, silver, or silk cords, stitched on the material in patterns, with silk of another, or of the same colour. The cords are just passed through the back of the work to its surface; either one, two, or three at a time are held in place by the left hand, the overstitching being done by the right hand.

1904. Canvas for Gross-stitch Work. —The Penelope is now universally used where the ground is filled in. Formerly it resembled the silk canvas now used where no grounding is required, but by accident a manufacturer observing some cross-stitch work unpicked, took the hint, and the result was the "Penelope canvas," of which there are different degrees of fineness, determined by the number of doublecrossed threads that may fill the space of one inch.

1905. Elephant Penelope Canvas is extremely coarse—fitted for working rugs and eight or twelve thread wools.

1906. Silk Canvas requires no grounding; it is made of a cotton thread overcast with silk, and resembles coarse even-threaded cheese cloths, but is silky.

1907. Mode of doing Canvas Work. —This is always done by the thread, particular care should in all cases be taken that the size of the various materials is properly proportioned. Placing the canvas in a frame, technically termed dressing the frame, is an operation which requires considerable care. The frame itself, especially for a large piece of work, should be substantially made; otherwise the stress upon it will be apt to warp it, and drag the canvas. If this occurs to any extent, the injury can never be repaired.

1908. To Frame Canvas.—After herringboning the raw edges of the canvas, sew them, by the thread, to the webbing of the frame,—that is, to the top and bottom. Then stretch the ends till the canvas is extended to its utmost length, put in the pegs, and brace the sides with fine twine. If the canvas is too long for the frame, and any part has to be rolled over the end, let the wood be first covered with a few thicknesses of silver paper.

1909. Design on Cloth. - Sometimes, to save the trouble of grounding, a design is worked on cloth, over which canvas is laid. Whenever this is the case, the cloth must be carefully damped. to remove the gloss, before it is put into the frame. Then, as cloth will always stretch much more than canvas, it must be cut a little smaller both ways. The raw edges of the cloth should be turned in, and tacked to the canvas before they are framed. Some people withdraw the threads of canvas after the work is done; but it has a much richer effect if the threads of canvas are cut close to the outer stitches; and if there are any small spaces in the pattern, where the ground should be seen, they may be worked in wool of the colour of the ground.

1910. Stretching Work.—Should a piece of work be a little drawn when taken out of the frame, damp the back well with a clean sponge, and stretch it again in the frame in the opposite direction. Whenever Berlin-work is done on any solid thick material, as cloth, velvet, &c., a needle should be used with an eye sufficiently large to form a passage for this wool. This prevents the latter from being crushed and impoverished as it passes through.

1911. Stitches in Canvas Work. —There are five kinds of stitch used in canvas work—Cross Stitch, Tent Stitch, Tapestry Stitch, German Stitch, and Irish Stitch.

1912. Cross Stitch is generally known. The needle is brought up in one pole of the canvas and down on another, two threads higher and more to the right. The slanting thread is then crossed in the opposite direction. A cross-stitch covers two threads in each direction.

1913. Tent Stitch occupies onefourth the space of cross-stitch. It is taken from one hole to the next above, and on the right hand side of a previous stitch.

Digitized by Microsoft ®

268

EVERY ONE BASTETH THE FAT HOG, WHILE THE LEAN ONE BURNETH. 269

1914. Tapestry Stitch crosses two threads of the canvas in the length, and one in the width. It is sometimes called Gobelin stitch, because it resembles somewhat the Gobelin tapestry. It is not suited for coarse canvas, and, in working from a Berlin pattern, two straight stitches must be counted as one square cross stitch.

1915. German Stitch is worked diagonally, and consists of the first part of a cross stitch, and a tent stitch alternately worked.

1916. — Irish Stitch is worked parallel with the selvedges of the canvas. None of the stitches cross the threads in the width. In the first row, take the thread alternately over four and two threads; in all future rows take the stitches over four threads,—which, as they rise—first from the long and then from the short stitch, will produce the same appearance in others.

¹**1917.**—Handling Wool.—With regard to wools, they should never be wound, as the least handling crushes the pile and spoils them. Chenille needs still more careful handling.

1918. Stiffening Work. — To stiffen large pieces of work, wet the wrong side thoroughly with gum water or gum tragacanth, and dry it before a fire (the wet side nearest the fire), before removing it from the frame.

1919. Beads in Canvas Work have the treble merit of being at once brilliant, durable, and attractive.

1920. Tapestry Painting is an imitation of the famed Gobelin tapestry, which is hand-woven over fine cord. The imitation is painted on a machinewoven rep canvas: the term rep is a corruption of the Saxon term worepp, or rape, a cord, Dutch roop, from which we get the word rope. In the Gobelins the shading of the different tints of wool that form a picture, or other designs, are put in by hand work, or shuttles moved by the hand, and on the wong side of the picture, and the threads of wool, the weft run longitu-

dinally, not horizontally, so that when the design is finished the picture is turned horizontally, and is complete. In Tapestry Painting the rep of the canvas is from right to left (horizontal), and this is then painted over and forms a picture in imitation of the Gobelia tapestry. The latter is so named after its French inventor, Giles Gobelin, about 1520. He was a famous dyer who discovered the celebrated Gobelin's scarlet dye. The house in which he lived was purchased by Louis XIV. for a manufactory of tapestry for adorning palaces, the designs for which were drawn by Le Brun, a celebrated French painter, about 1666. Her Majesty Queen Victoria has recently caused to be established at Windsor. an establishment where the art of making "Gobelin Tapestry" is successfully taught.

1921. Tapestry of Auxerre.—This town, in the northern part of the province of Burgundy, was once famous for its tapestry of a peculiar make. The design was handwoven in small patches of colour, and then was sewed together at the back to form the picture. Tapestry painting in blocks or masses of a single colour successfully imitate this tapestry, only that where the joining is of the real Auxerre tapestry is in tapestry painting marked by a black outline.

1922. Terra Cotta Painting .-Terra Cotta is an Italian term for "burnt-earth." Bricks are a coarse kind of terra cotta. The new building erected at Kensington for the reception of valuable remains and subjects of natural history, is built entirely of terra cotta slabs. Terra Cotta vases of the early and late Etruscan period, such as those in the British Museum, are priceless. These are painted in various designs, and burnt in. The Doulton Ware is a close, if not exact, representation of these matchless specimens. Terra Cotta painting is simply vases and plates of red terra cotta, painted in Greek designs with ordinary black paint, and then varnished, or

plates painted with a similar medium, in flowers of various colours. These last, of course, are no imitations of the antique.

1923.—Lustra Painting is a recent invention that so much resembles silk embroidery as to be mistaken for it. The outline of a design is sketched either on Roman satin or any smooth fabric, and then bronze powders of different colours are rubbed in with a preparation which is a trade secret. The leaves and stems are outlined in silk, this rendering the imitations more complete.

1924. Hints upon Etiquette.*

1925. Introduction to Society.— —Avoid all extravagance and mannerism, and be not over-timid at the outset. Be discreet and sparing of your words. Awkwardness is a great misfortune, but it is not an unpardonable fault. To deserve the reputation of moving in good society, something more is requisite than the avoidance of blunt rudeness. Strictly keep to your engagements. Punctuality is the essence of politeness.

1926. The Toilet. — Too much attention cannot be paid to the arrangements of the toilet. A man is often judged by his appearance, and seldom incorrectly. A neat exterior, equally free from extravagance and poverty, almost always proclaims a rightminded man. To dress appropriately, and with good taste, is to respect yourself and others. A gentleman walking, should always wear gloves, this being one of the characteristics of good breeding. Fine linen, and a good hat, gloves, and boots, are evidences of the highest taste in dress.

1927. Visiting Dress.—A black coat and trousers are indispensable for a dinner, or a ball. Either a white or black waisteoat is proper on such occasions. Morning dress is sufficient for an ordinary visit of ceremony.

* See "Etiquette and Social Ethics." 1s. London: Houlston and Sons. 1928. Officers' Dress. — Upon public and state occasions all officers should appear in uniform.

1929. Ladies' Dress. — Ladies' dresses should be chosen so as to produce an agreeable harmony. Never put on a dark-coloured bonnet with a light spring costume. Avoid uniting colours which will suggest an epigram; such as a straw-coloured dress with a green bonnet.

1930. Arrangement of the Hair. —The arrangement of the hair is most important. Bands are becoming to faces of a Greeian caste. Ringlets bettet suit lively and expressive heads. Avoid the extremes of fashion, whatever the fashion may be, especially those fashions which tend to spoil the hair and render it unfitted for plainer styles.

1931. Excess of Lace and Flowers. —Whatever be your style of face, avoid an encess of lace, and let flowers be few and choice.

1932. Appropriateness of Grnaments.—In a married woman a richer style of ornament is admissible. Costly elegance for her—for a young girl, a style of modern simplicity.

1933. Simplicity and Grace.— The most elegant dress loses its character if it is not worn with grace. Young girls have often an air of eonstraint, and their dress seems to partake of their want of ease. In speaking of her toilet, a women should not convey the idea that her whole skill consists in adjusting tastefully some trifling ornaments. A simple style of dress is an indication of modesty.

1934. Cleanliness. — The hands should receive special attention. They are the outward signs of general cleanliness. The same may be said of the face, the neck, the cars, and the teeth. The cleanliness of the system generally, and of bodily apparel, pertains to Health, and is treated of under this head.

1935. The Handkerchief.—There is considerable art in using this accessory of dress and comfort. Avoid extreme patterns, styles, and colours. Never be without a handkerchief. Hold it freely in the hand, and do not roll it into a ball. Hold it by the centre, and let the corners form a fanlike expansion. Avoid using it too much. With some persons the habit becomes troublesome and unpleasant.

1936. Visits and Presentations. —i. Friendly calls should be made in the forenoon, and require neatness, without costliness of dress.

ii. Calls to give invitations to dinner-parties, or balls, should be very short, and should be paid in the afternoon.

iii. Visits of condolence require a grave style of dress.

iv. A formal visit should never be made before noon. If a second visitor is announced, it will be proper for you to retire, unless you are very intimate both with the host and the visitor announced; unless, indeed, the host expresses a wish for you to remain.

v. Visits after balls or parties should be made within a month.

vi. In the latter, it is customary to enclose your card in an envelope, bearing the address outside. This may be sent by post, if you reside at a distance.

vii. But, if living in the neighbourhood, it is polite to send your servant, or to call in person. In the latter case a corner should be turned down.

viii. Scrape your shoes and use the mat. Never appear in a drawing-room with mud on your boots.

ix. When a new visitor enters a drawing-room, if it be a gentleman, the ladies bow slightly, if a lady, the guests rise.

x. Hold your hat in your hand, unless requested to put it down. Then lay it beside you.

xi. The last arrival in a drawingroom takes a seat left vacant near the mistress of the house.

xii. A lady is not required to rise to receive a gentleman, nor to accompany him to the door.

xiii. When your visitor retires, ring the bell for the servant. You may then

accompany your guest as far towards the door as the circumstances of your friendship seem to demand.

xiv. Request the servant, during the visits of guests, to attend to the door the moment the bell rings.

xv. When you introduce a person, pronounce the name distinctly, and say whatever you can to make the introduction agreeable. Such as "an old and valued friend," a "schoolfellow of mine," "an old acquaintance of our family."

xvi. Never stare about you in a room as if you were taking stock of those who are present.

xvii. The gloves should not be removed during a visit.

xviii. Be hearty in your reception of guests; and where you see much diffidence, assist the stranger to throw it off.

xix. A lady does not put her address on her visiting card.

1937. Balls and Evening Parties.—i. An invitation to a ball should be given at least a week beforehand.

ii. Upon entering, first address the lady of the house; and after her, the nearest acquaintances you may recognise in the room.

iii. If you introduce a friend, make him acquainted with the names of the chief persons present. But first present him to the lady of the house, and to the host.

iv. Appear in full dress.

v. Always wear gloves.

vi. Do not wear rings on the outside of your gloves.

vii. Avoid an excess of jewellerv.

viii. Do not select the same partner frequently.

ix. Distribute your attentions as much as possible.

x. Pay respectful attention to elderly persons.

xi. Be cordial when serving refreshments, but not importunate.

xii. If there are more dancers than the room will accommodate, do not join in every dance. **xiii.** In leaving a large party it is unnecessary to bid farewell, and improper to do so before the guests.

xiv. In balls and large parties there should be a table for cards, and two packs of cards placed upon each table.

xv. Chess and all unsociable games should be avoided.

xvi. Although many persons do not like to play at cards except for a stake, the stakes agreed to at parties should be very trifting, so as not to create excitement or discussion.

xvii. The host and hostess should look after their guests, and not confine their attentions. They should, in fact, attend chiefly to those who, are the least known in the room.

xviii. Avoid political and religious discussions. If you have a hobby, keep it to yourself.

xix. After dancing, conduct your partner to a seat.

xx. Resign her as soon as her next partner advances.

(For the Figures of Dances, see pars. 139–159.—See HINTS UPON ETIQUETTE, par 2024.)

1938. Marriage Arrangements.

1939. Special Licences. — Special licences are dispensations from the ordinary rule, under which marriages can only take place canonically in the parish church, or other places duly licensed for that purpose. They can only be obtained from the Metropolitan or archbishop of the province, and often with no small difficulty, not being readily granted; and when obtained the fees are about £50.

1940. Common Licences enable persons of full age, or minors with consent of parents or guardians, to be married in the church of the parish in which one of them has resided for three weeks. They are procured from Doctors' Commons, or from any surrogate, at the cost of about £2 10s.

1941. Banns must be published three times in the parish church, in each place where the persons concerned

reside. The clerk is applied to on such occasions; his fee varies from 1s. 6d. upwards. When the marriage ceremony is over, the parties repair to the vestry, and enter their names in the parish registry. The registry is signed by the clergyman and the witnesses present, and a certificate of the registry is given to the bridegroom if desired. The charge for a certificate of marriage is 2s. 7d., including the penny stamp on the documents, as by law required, and the clergyman's fee varies accord-ing to circumstances. The clerk will at all times give information thereupon; and it is best for a friend of the bridegroom to attend to the pecuniary arrangements.

1942. Marriage by Registration. -An Act was passed in the reign of William the Fourth, by which it was rendered legal for persons wishing to be married by a civil ceremony, to give notice of their intention to the Registrar of Marriages in their district or districts. Three weeks' notice is necessary, to give which the parties call, separately or together, at the office of the registrar, who enters the names in a book. When the time of notice has expired, it is only necessary to give the registrar an intimation, on the previous day, of your intention to attend at his office on the next day, and complete the registration. The ceremony consists of merely answering a few questions, and making the declaration that you take each other to live as husband and wife. The fee amounts only to a few shillings, and in this form no wedding ring is required, though it is usually placed on the ring-finger of the bride's left hand, in the presence of the persons assembled. The married couple receive a certificate of marriage, which is in every respect lawful.

1943. Wedding Dress.—It is impossible to lay down specific rules for dress, as fashions change, and tastes differ. The great art consists in selecting the style of dress most becoming to the person. A stout person should adopt a different style from a

thin person; a tall one from a short one. Peculiarities of complexion, and form of face and figure, should be duly regarded; and in these matters there is no better course than to call in the aid of any respectable milliner and dressmaker, who will be found ready and able to give the best advice. The bridegroom should simply appear in morning dress, and should avoid everything eccentric and conspicuous in The bridesmaids should always style. be made aware of the bride's dress before they choose their own, which should be determined by a proper harmony with the former.

1944. The Order of Going to Church is as follows:—The BRIDE, accompanied by her *father*, occupies the *last carriage*. The father hands out the bride, and leads her direct to the altar, round which those who have been invited have already grouped themselves, leaving room for the father, the bride, and the bridesmaids, who usually await the bride's coming at the entrance to the church, or at the bottom of the chancel, and follow her to the communion rails.

1945. The Bridegroom, who has made his way to the church, accompanied by his "best man," or principal groomsman—an intimate friend or brother should be waiting at the communion rails to receive his future wife on her arrival. He and she then stand facing the altar, he being on the right of the bride, and the father or the gentleman who is to "give away" the bride, on the left.

1946. The Chief Bridesmaid occupies a place immediately behind the bride, to hold her gloves and handkerchief, and flowers; her companions range themselves close to, and slightly in the rear of the principal bridesmaid. If any difficulties occur from forgetfulness, or want of knowledge, the woman who is usually in attendance at the church can set everything right.

1947. Remember to take the License and the Ring with you.—The fee to a clergyman is according to the rank and fortune of the bridegroom; the clerk, if there be one, expects *five shillings*, and a trifle should be given to the pew opener, and other officials of the church. There is a fixed scale of fecs at every church, to which the parties married can add if they please.

1948. When the Ceremony is concluded, the bride, taking the bridegroom's arm, goes into the vestry, the others following; signatures are then affixed; and a registration made, after which the married pair enter their carriage, and proceed to the breakfast, everyone else following.

1949. The Order of Return from Church differs from the above only in the fact that the bride and bridegroom now ride together in the first carriage, the bride being on his left. The bridesmaids and other guests find their way home in the remaining carriages, but to prevent confusion some preconcerted arrangement is desirable.

1950. The Wedding Breakfast having been already prepared, the wedding party return thereto. If a large party, the bride and bridegroom occupy seats in the centre of the long table, and the two extremities should be presided over by the father and mother of the bride, or, failing these, by elderly relatives, if possible one from each family. Everyone should endeavour to make the occasion as happy as One of the senior members possible. of either the bride or bridegroom's family should, sometime before the breakfast has terminated, rise, and in a brief but graceful manner, propose the " Health and happiness of the wedded pair." It is much better to drink their healths together than separately; and, after a brief interval, the bridegroom should return thanks, which he may do without hesitation, since no one looks for a speech upon such an occasion. A few words, feelingly expressed. are all that is required. The breakfast generally concludes with the departure of the happy pair upon their wedding tour.

1951. Cards.—A newly married

AN HOUR IN THE MORNING IS WORTH TWO AT NIGHT.

couple send out cards immediately after the ceremony to their friends and acquaintance, who, on their part, return either notes or cards of congratulation on the event. As soon as the lady is settled in her new home, she may expect the calls of her acquaintance; for which it is not absolutely necessary to remain at home, although politeness requires that they should be returned as soon as possible. But, having performed this, any further intercourse may be avoided (where it is deemed necessary) by a polite refusal of invitations. Where cards are to be left, the number must be determined according to the various members of which the family called upon is composed. For instance, where there are the mother. aunt, and daughters (the latter having been iutroduced to society), three cards should be left. Recently, the custom of sending cards has been in a great measure discontinued, and instead of this, the words "No cards" are appended to the ordinary newspaper advertisement, and the announcement of the marriage, with this addition, is considered all sufficient.

1952. Reception .- When the married pair have returned, and the day of reception arrives, wedding cake and wine are handed round, of which every one partakes, and each expresses some kindly wish for the newly married couple. The bride ought not to receive visitors without a mother, or sister, or some friend being present, not even if her husband be at home. Gentlemen who are in professions, or have Government appointments, cannot always await the arrival of visitors; when such is the case, some old friend of the family should represent him, and proffer an apology for his absence.

1953. The Wedding Tour must depend upon the tastes and circumstances of the married couple. Homeloving Englishmen and women may find much to admire and enjoy without ranging abroad. Those whose time is somewhat restricted should visit some spot which may be reached without

difficulty. Cornwall and Devonshire. the Isle of Wight, &c., are each delightful to the tourist; and the former is now accessible by railway as far as the Land's End. The scenery of the North of Devon, and of both coasts of Cornwall, is especially beautiful. North Wales offers a delightful excursion ; the lakes of Westmoreland and Cumberland; the lakes of Killarney, in Ireland ; also the magnificent scenery of the Scottish lakes and mountains. To those who wish for a wider range, France, Germany, Switzerland, and the Rhine offer charms which cannot be surpassed.

1954. Wedding Cakes. - Four pounds of fine flour, well dried ; four pounds of fresh butter; two pounds of loaf sugar; a quarter of a pound of mace, pounded and sifted fine ; the same of nutmegs. To every pound of flour add eight eggs; wash four pounds of currants, let them be well picked and dried before the fire; blanch a pound of sweet almonds, and cut them lengthwise very thin; a pound of citron; one pound of candied orange; the same of candied lemon; half a pint of brandy. When these are made ready, work the butter with your hand to a cream; then beat in the sugar a quarter of an hour; beat the whites of the eggs to a very strong froth; mix them with the sugar and butter; beat the yolks half an hour at least, and mix them with the cake; then put in the flour, mace, and nutmeg, keep beating it well till your oven is ready-pour in the brandy, and beat the currants Tie three and almonds lightly in. sheets of white paper round the bottom of your hoop to keep it from running out ; rub it well with butter, put in your cake; lay the sweetmeats in layers; with cake between each layer ; and after it is risen and coloured cover it with paper before your oven is stopped up. It will require three hours to bake properly.

1955. Almond Icing for Wedding Cake. - Beat the whites of three eggs

274

MORNING FOR WORK, EVENING FOR CONTEMPLATION.

to a strong froth, pulp a pound of Jordan almonds very fine with rose water, mix them, with the eggs, lightly together; put in by degrees a pound of common loaf sugar in powder. When the cake is baked enough, take it out, and lay on the icing; then put it in to brown.

1956. Sugar Icing for Wedding Cake.-Beat two pounds of double refined sugar with two ounces of fine starch, sift the whole through a gauze sieve, then beat the whites of five eggs with a knife upon a pewter dish for half an hour; beat in the sugar a little at a time, or it will make the eggs fall, and injure the colour; when all the sugar is put in, beat it half an hour longer, and then lay on your almond icing, spreading it even with a knife. If put on as soon as the cake comes out of the oven, it will harden by the time the cake is cold.

1957. Marriages of Dissenters may be solemnized at any place of worship duly licensed, and in accordance with the forms of their worship. In some cases, the service of the Church of England is read, with slight additions or modifications. The clerk of the place of worship should be applied to for information.

1958. Christenings may be performed either in accordance with the rites of the Established Church, or of dissenting congregations; the time of birth, and the name of every child, must also be registered. The fees paid for christening vary with a variety of circumstances. Particulars should in each case be obtained of the clerk of the place of worship. It is usual to make a christening the occasion of festivity; but not in such a manner as to require special remark. The parents and god-parents of the child appear at church at the appointed hour. The child is carried by the nurse. The dress of the parties attending a christening should be what may be termed demi-costume, or half-costume: but the infant should be robed in the choicest manner that the circumstances will

allow. It is usual for the sponsors to present the child with a gift to be preserved for its future years. Silver spoons, a silver knife and fork, a claspbible, a silver cup, and other such articles, are usually chosen. It is usual, also, to give a trifling present to the nurse.

1959. Egistration of Births .--The law of registration requires the parents, or occupiers of houses in which the births happen, to register such birth at the registrar's office within six weeks after the date thereof. For registration, within the time specified, no charge is made. But after the expiration of the forty-second day from the birth, a fee of seven shillings and sixpence must be paid. After the expiration of six months from the date of the birth. no registration is allowed. It is therefore most important, immediately after the birth of a child, for the father, or the occupier of the house in which the birth took place, or the nurse or any one who may be deputed to do so by the father, to go to the office of the deputy registrar, residing in the district, and communicate the following particulars :---

1. Date when born.

2. Name of the child.

3. Boy or girl.

4. Name of the father.

5. Name and maiden name of the mother.

6. Rank or profession of the father.

7. Signature, description, and residence of the person giving the information.

8. Date of the registration.

1960. Baptismal Name.—If any child born in England, whose birth has been registered, shall, within six months of such registration, have any name given to it in baptism other than that originally registered, such baptismal name may be added to the previous registration, if, within seven days of such baptism, application be made to the registrar by whom the child was originally registered. For this purpose a certificate of the baptism must be procured of the clergyman, for which a fee of 2s. 7d. (including stamp) must be paid. This certificate must be taken to the registrar, who will charge another fee of one shilling for adding the baptismal name to the original registration.

1961. Choice of Names.—To choose names for children, parents should consult the list of names in *pars*. 971, 972.

1962. Children born at Sea. — If any child of an English parent shall be born at sea on board a British vessel, the captain or commanding officer shall make a minute of the particulars touching the birth of the child, and shall, on the arrival of the vessel at any part of the kingdom, or sconer, by any other opportunity, send a certificate of the birth through the post-office (for which no postage will be charged), to the Registrar General, General Registrar Office, London.

1963. Funerals and Registration of Deaths.—It is always best to place the direction of a funeral under a respectable undertaker, with the precaution of obtaining his estimate for the expenses, and limiting him to them. He can best advise upon the observances to be attended to, since the style of funerals differs with the station of the deceased's family, and is further modified 'by the customs of particular localities, and even by religious views.

1964. Registration of Deaths. — The father or mother of any child that dies, or the occupier of a house in which any person may die, must, within five days after such death, give notice to the registrar of the district. Some person present at the death should at the same time attend and give to the registrar an account of the circumstances or cause of the death, to the best of his or her knowledge or belief. Such person must sign his or her name, and give the place of abode at which he or she resides. The following are the particulars required :--

- 1. Date of Death.
- 2. Name in full. Digitized by

- 3. Sex and age.
- 4. Rank or profession.
- 5. Cause of death.

6. Signature, description, and residence

of the person giving the information.

7. Date of the registration.

A certificate of the cause of death must be obtained from the medical man in attendance, who is required to state when he last saw the patient.

1965. Persons dying at Sea.— The commander of any British vessel, on board of which a death occurs at sea, must act the same as in a case of birth.

1966. Certificates of Death. — Every registrar must deliver to the undertaker, *without fee*, a certificate of the death, which certificate shall be delivered to the officiating minister. No dead body can be buried without such certificate, under a peualty of £10.

1967. Observances of Deaths and Funerals.—It is usual, when a death takes place, to communicate it immediately, upon mourning note-paper, to the principal members of the family, and to request them to notify the same to the more remote relatives in their circle. A subsequent note should state the day and hour at which the funeral is fixed to take place.

1968. Special Invitations to funerals are not considered requisite to be sent to near relatives; but to friends and acquaintances such invitations should be sent.

1969. Gloves.—Most persons who attend funerals will provide themselves with gloves; but it is well to have a dozen pairs, of assorted sizes, provided in case of accident. An arrangement can be made for those not used to be returned.

1970. Hatbands and Cloaks will be provided by the undertaker.

1971. Mourning.—The dressmaker will advise upon the "degree" of mourning to be worn, which must be modified according to the age of the deceased, and the relationship of the mourner. The undertaker will advise respecting the degree of mourning to be displayed upon the carriages, horses, &c.

1972. In going to the Funeral the nearest relatives of the deceased occupy the carriages nearest the hearse. The same order prevails in returning. Only the relatives and most intimate friends of the family should return to the house after the funeral; and their visit should be as short as possible.

1973. In Walking Funerals it is considered a mark of respect for friends to become pall-bearers. In the funerals of young persons, the pall should be borne by their companions, wearing white gloves. It is a pretty and an affecting sight to see the pall over the coffin of a young lady borne by six of her female friends. Flowers may be placed upon the coffin, and strewed in and over the grave.

1974. As Funerals in England, when conducted in the ordinary way, with the usual display of hearse, mourning carriages, and costly mourning, are attended with considerable expense, societies have been formed in many parishes with the view of reducing the outlay resorted to on these occasions, and at a time perhaps when it would be better in many cases to observe the strictest economy. The members of these societies agree among themselves to do all that is possible to reduce expenditure at funerals, and to render the accompaniments of the sad ceremony as inexpensive as possible. Instead of going into mourning, many now content themselves with wearing a simple band of cloth round the left arm. This is done by women as well as by men.

1975. Visits of Condolence after funerals should be paid by relatives within from a week to a fortnight; by friends within the second week of the fortnight; friends of less intimacy should make enquiries and leave cards.

1976. Correspondence with Families in Mourning should be upon blackedged paper, if from members of the family; or upon the ordinary note-

paper, but sealed with black, if from friends.

1977. Ceremonies. — All ceremonies are in themselves superficial things; yet a man of the world should know them. They are the outworks of manners and decency, which would be too often broken in upon, if it were not for that defence which keeps the enemy at a proper distance. It is for that reason we always treat fools and concombs with great ceremony, true good-breeding not being a sufficient barrier against them.

1978. Love's Telegraph. - If a gentleman want a wife, he wears a ring on the first finger of the left hand; if he be engaged, he wears it on the second finger; if married, on the third; and on the fourth if he never intends to be married. When a lady is not engaged, she wears a hoop or diamond on her first finger; if engaged, on the second ; if married, on the third ; and on the fourth if she intends to die unmarried. When a gentleman presents a fan, flower, or trinket, to a lady with the left hand, this, on his part, is an overture of regard; should she receive it with the left hand, it is considered as an acceptance of his esteem ; but if with the right hand, it is a refusal of the offer. Thus, by a few simple tokens explained by rule, the passion of love is expressed; and through the medium of the telegraph, the most timid and diffident man may. without difficulty, communicate his sentiments of regard to a lady, and, in case his offer should be refused, avoid experiencing the mortification of an explicit refusal.

1979. Wedding Rings.—The custom of wearing wedding rings appears to have taken its rise among the Romans. Before the celebration of their nuptials, there was a meeting of friends at the house of the lady's father, to settle articles of the marriage contract, when it was agreed that the dowry should be paid down on the wedding day or soon after. On this occasion there was commonly a feast,

Digitized by Microsoft ®

at the conclusion of which the man gave to the woman, as a pledge, a ring, which she put on the fourth finger of her left hand, because it was believed that a nerve reached thence to the heart, and a day was then named for the marriage.

1980. Why the Wedding Ring is placed on the Fourth Finger. - "We have remarked on the vulgar error which supposes that an artery runs from the fourth finger of the left hand to the heart. It is said by Swinburn and others, that therefore it became the wedding finger. The priesthood kept up this idea by still retaining it as the wedding finger, but the custom is really associated with the doctrine of the Trinity; for, in the ancient ritual of English marriages, the ring was placed by the husband on the top of the thumb of the left hand, with the words, 'In the name of the father;' he then removed it to the forefinger, saying, 'In the name of the Son;' then to the middle finger, adding, 'And of the Holy Ghost;' finally, he left it as now, on the fourth finger, with the closing word, 'Amen.'" -The History and Poetry of Finger Rings.

1981. The Art of being Agreeable. - The true art of being agreeble is to appear well pleased with all the company, and rather to seem well entertained with them than to bring entertainment to them. A man thus disposed, perhaps may not have much learning, nor any wit; but if he has common sense and something friendly in his behaviour, it conciliates men's minds more than the brightest parts without this disposition; and when a man of such a turn comes up to old age, he is almost sure to be treated with respect. It is true, indeed, that we should not dissemble and flatter in company; but a man may be very agreeable, strictly consistent with truth and sincerity, by a prudent silence where he cannot concur, and a pleasing assent where he can. Now and then you meet a per-son so exactly formed to please, that he will gain upon everyone that hears or beholds him: this disposition is not merely the gift of nature, but frequently the effect of much knowledge of the world, and a command over the passions.

Manners. 1982.Artificial Artificial manners, and such as spring from good taste and refinement, can never be mistaken, and differ as widely as gold and tinsel. How captivating is gentleness of manner derived from true humility, and how faint is every imitation! That suavity of manner which renders a real gentlewoman courteous to all, and careful to avoid giving offence, is often copied by those who-merely subject themselves to certain rules of etiquette : but very awkward is the copy. Warm professions of regard are bestowed on those who do not expect them, and the esteem which is due to merit appears to be lavished on every one alike. And as true humility, blended with a right appreciation of self-respect, gives a pleasing east to the countenance, so from a sincere and open disposition springs that artlessness of manner which disarms all predjuice. Feeling, on the contrary, is ridiculous when affected. even and, when real, should not be too openly manifested. Let the manners arise from the mind, and let there be no disguise for the genuine emotions of the heart.

1983. Hints upon Personal Manners.—It is sometimes objected to books upon etiquette that they cause those who consult them to act with mechanical restraint, and to show in society that they are governed by arbitrary rules, rather than by an intuitive perception of what is graceful and polite.

1984. This Objection is unsound because it supposes that people who study the theory of etiquette do not also exercise their powers of observation in society, and obtain, by their intercourse with others, that freedom and ease of deportment which society alone ean impart.

1985. Books upon Etiquette are

useful, inasmuch as they expound the laws of polite society. Experience alone, however, can give effect to the precise manner in which those laws are required to be observed.

1986. Whatever Objections may be raised to the teachings of works upon etiquette, there can be no sound argument against a series of simple and brief hints, which shall operate as precautions against mistakes in personal conduct.

1987. Avoid Intermeddling with the affairs of others. This is a most common fault. A number of people seldom meet but they begin discussing the affairs of some one who is absent. This is not only uncharitable, but positively unjust. It is equivalent to trying a cause in the absence of the person implicated. Even in the criminal code a prisoner is presumed to be innocent until he is found guilty. Society, however, is less just, and passes judgment without hearing the defence. Depend upon it, as a certain rule, that the people who unite with you in discussing the affairs of others will proceed to your affairs and conduct in your absence.

1988. Be consistent in the Avowal of Principles. Do not deny to-day that which you asserted yesterday. If you do, you will stultify yourself, and your opinions will soon be found to have no weight. You may fancy that you gain favour by subserviency; but so far from gaining favour, you lose respect.

1989. Avoid Falsehood. There can be found no higher virtue than the love of truth. The man who deceives others must himself become the victim of morbid distrust. Knowing the deceit of his own heart, and the falsehood of his own tongue, his eyes must be always filled with suspicion, and he must lose the greatest of all happinessconfidence in those who surround him.

1990. The Following Elements of manly character are worthy of frequent meditation :-

i. To be wise in his disputes.

ii. To be a lamb in his home.

iii. To be brave in battle and great in moral courage.

iv. To be discreet in public.

v. To be a bard in his chair.

vi. To be a teacher in his household.

vii. To be a council in his nation.

viii. To be an arbitrator in his vicinity.

ix. To be a hermit in his church. x. To be a legislator in his country.

xi. To be conscientious in his

actions. xii. To be happy in his life.

xiii. To be diligent in his calling.

xiv. To be just in his dealing.

xv. To do whatever he doeth as being done unto God, and not unto men.

1991. Av. id Manifestations of Ill-temper. Reason is given for man's guidance. Passion is the tempest by which reason is overthrown. Under the effects of passion, man's mind becomes disordered, his face disfigured, his body deformed. A moment's passion has frequently cut off a life's friendship, destroyed a life's hope, embittered a life's peace, and brought unending sorrow and disgrace. It is scarcely worth while to enter into a comparative analysis of ill-temper and passion; they are alike discreditable, alike injurious, and should stand equally condemned.

1992. Avoid Pride.- If you are handsome, God made you so; if you are learned, some one instructed you; if you are rich, God gave you what you own. It is for others to perceive your goodness; but you should be blind to your own merits. There can be no comfort in deeming yourself better than you really are: that is self-deception. The best men throughout all history have been the most humble.

1993. Affectation is a Form of Pride.-It is, in fact, pride made ridiculous and contemptible. Some one writing upon affectation has remarked as follows :

"If anything will sicken and disgust a man, it is the affected, mincing way in

Digitized by Microsoft ®

which some people choose to talk. It is perfectly nauseous. If these young jackanapes, who screw their words into all manner of diabolical shapes, could only feel how perfectly disgusting they were, it might induce them to drop it. With many, it soon becomes such a confirmed habit that they cannot again be taught to talk in a plain, straightforward, manly way. In the lower order of ladies' boarding-schools, and indeed, too much everywhere, the same sickening, mincing tone is too often found. Do, pray, good people, do talk In your natural tone, if you don't wish to be utterly ridiculous and contemptible."

1994. We have adopted the foregoing Paragraph because we approve of some of its sentiments, but chiefly because it shows that persons who object to affectation may go to the other extreme—vulgarity. It is vulgar, we think, to call even the most affected people "jackanapes, who screw their words into all manner of diabolical shapes." Avoid vulgarity in manner, in speech, and in correspondence. To conduct yourself vulgarly is to offer offence to those who are around you; to bring upon yourself the condemnation of persons of good taste; and to incur the penalty of exclusion from good society. Thus, east among the vulgar, you become the victim of your own error.

1995. Avoid Swearing .- An oath is but the wrath of a perturbed spirit. It is mean. A man of high moral standing would rather treat an offence with contempt than show his indignation by an oath. It is vulgar, altogether too low for a decent man. It is cowardly, implying a fear either of not being believed or obeyed. It is ungentlemanly. A gentleman, according to Webster, is a genteel man-well-bred, refined. It is indecent, offensive to delieacy, and extremely unfit for human ears. It is foolish. "Want of decency is want of sense." It is abusive-to the mind which conceives the oath, to the tongue which utters it, and to the person at whom it is aimed. It is venomous, showing a man's heart to be as a nest of vipers; and every time he swears, one of them starts out from his head. It is *contemptible*, forfeiting the respect of all the wise and good. It is *wicked*, violating the Divine law, and provoking the displeasure of Him who will not hold him guiltless who takes His name in vain.

1996. Be a Gentleman.-Moderation, decorum, and neatness distinguish the gentleman; he is at all times affable, diffident, and studious to please. Intelligent and polite, his behaviour is pleasant and graceful. When he enters the dwelling of an inferior, he endeavours to hide, if possible, the difference between their ranks of life; ever willing to assist those around him, he is neither unkind, haughty, nor over-In the mansions of the rich, bearing. the correctness of his mind induces him to bend to etiquette, but not to stoop to adulation; correct principle cautions him to avoid the gamingtable, inebriety, or any other foible that could occasion him self-reproach. Gratified with the pleasures of reflection, he rejoices to see the gaieties of society, and is fastidious upon no point of little import. Appear only to be a gentleman, and its shadow will bring upon you contempt; be a gentleman, and its honours will remain even after you are dead.

1997. The Happy Man, or True Gentleman.

How happy is he born or taught, That serveth not another's will,

Whose armour is his honest thought, And simple truth his only skill:

Whose passions not his masters are, Whose soul is still prepared for death.

Not tied unto the world with care Of prince's ear, or vulgar breath :

Who hath his life from rumours freed, Whose conscience is his strong retreat;

Whose state can neither flatterers feed, Nor ruin make oppressors great:

Who God doth late and early pray More of His grace than gifts to lend; And entertains the harmless day

With a well-chosen book or friend!

280

This man is freed from servile bands, Of hope to rise or fear to fall; Lord of himself, though not of lands, And having nothing, yet hath all. Sir Henry Wotton, 1530.

1998. Be Honest.—Not only because "honesty is the best policy," but because it is a duty to God and to man. The heart that can be gratified by dishonest gains; the ambition that can be satisfied by dishonest means; the mind that can be devoted to dishonest purposes, must be of the worst order.

1999. Having laid down these General Principles for the government of personal conduct, we will epitomize what we would still enforce :---

2000. Avoid Idleness—it is the parent of many evils. Can you pray, "Give us this day our daily bread," an I not hear the reply, "Do thou this day thy daily duty"?

2001. Avoid telling Idle Tales, which is like firing arrows in the dark : you know not into whose heart they may fall.

2002. Avoid talking about yourself, praising your own works, and proclaiming your own deeds. If they are good they will proclaim themselves, it bad, the less you say of them the better.

2003. Avoid Envy; for it cannot benefit you, nor can it injure those against whom it is cherished.

2004. Avoid Disputation for the mere sake of argument. The man who disputes obstinately, and in a bigoted spirit, is like the man who would stop the fountain from which he should drink. Earnest discussion is commendable; but factious argument never yet produced a good result.

2005. Be Kind in Little Things. —The true generosity of the heart is more displayed by deeds of minor kindness, than by acts which may partake of ostentation.

2006. Be Polite.—Politeness is the poetry of conduct—and like poetry, it has many qualities. Let not your politeness be too florid, but of that gentle kind which indicates a refined nature.

2007. Ee Sociable—avoid reserve is society. Remember that the social elements, like the air we breathe, are purified by motion. Thought illumines thought, and smiles win smiles.

2008. Be Punctual.—One minute too late has lost many a golden opportunity. Besides which, the want of punctuality is an affront offered to the person to whom your presence is due.

2009. The foregoing Remarks may be said to apply to the moral conduct, rather than to the details of personal manners. Great principles, however, suggest minor ones; and hence, from the principles laid down, many hints upon personal behaviour may be gathered.

2010. Be Hearty in your salutations, discrete and sincere in your friendships.

2011. Prefer to Listen rather than to talk.

2012. Behave, even in the presence of your relations, as though you felt respect to be due to them.

2013. In Society never lerget that you are but one of many.

2014. When you Visit a Friend, conform to the rules of his household; lean not upon his tables, nor rub your feet against his chairs.

2015. Pry not into Letters that are not your own.

2016. Pay unmistakable Respect to ladies everywhere.

2017. Beware of Foppery, and of silly flirtation.

2018. In Public Places be not too pertinacious of your own rights, but find pleasure in making concessions.

2019. Speak Distinctly, look at the person to whom you speak, and when you have spoken, give him an opportunity to reply.

2020. Avoid Drunkenness as you would a curse; and modify all appetites, especially those that are acquired.

2021. Dress Well, but not superfluously; be neither like a sloven, nor like a stuffed model. 2022. Keep away all Uncleanly Appearances from the person. Let the nails, the teeth, and, in fact, the whole system receive *salutary* rather than *studied* care. But let these things receive attention at the toilet—not elsewhere.

2023. Avoid displaying Excess of Jewellery. Nothing looks more effeminate upon a man.

2024. Every one of these Suggestions may be regarded as the centre of many others, which the carnest mind cannot fail to discover. (See HINTS ON ETRUETTE, par. 1924.)

2025. Children.-Happy indeed is the child who, during the first period of its existence, is fed upon no other aliment than the milk of its mother, or that of a healthy nurse. If other food become necessary before the child has acquired teeth, it ought to be of a liquid form; for instance, biseuits or stale bread boiled in an equal mixture of milk and water, to the consistence of a thick soup; but by no means even this in the first week of its life. Children who are brought up by hand, that is to say, who are not nursed by mother or wet nurse, require an oceasional change of diet, and thin gruel affords a wholesome alternation to milk. When cows' milk is used it should be obtained, if possible, from one and the same cow, and diluted with boiled water. Swiss milk is recommended by some medical men. The Aylesbury Dairy Company furnish a speciality for young children under the name of "Artificial Human Milk." which is recommended.

2026. Flour or Meal ought never to be used for soup, as it produces viscid humours, instead of a wholesome nutritious chyle.

2027 After the first Six Months, weak veal or chicken broth may be given, and also, progressively, vegetables that are not very flatulent, for instance, carrots, endive, spinach, parsnips, with broth, and a little stewed fruit, such as apples, pears, plums, and cherries. 2028. When the Infant Is Weaned, and has acquired its proper tecth, it is advisable to let it have small portions of meat, and other vegetables, as well as dishes prepared of flour, &c., so that it may gradually become accustomed to every kind of strong and wholesome food.

2029. We ought, however, to be cattious, and not upon any account to allow a child pastry, confectionery, cheese, heavy dishes made of boiled or baked flour, onions, horseradish, nustard, smoked and salted meat, especially pork, and all compound dishes; for the most simple food is the most wholesome.

2030. Potatoes should be allowed only in moderation, and not to be eaten with butter, but rather with other vegetables, either mashed up or in broth.

2031. The Time of Taking Food is not a matter of indifference; very young infants make an exception; for, as their consumption of vital power is more rapid, they may be more frequently indulged with aliment.

2032. It is, however, advisable to accustom even them to a certain regularity, so as to allow them their victuals at stated periods of the day; for it has been observed that those children which are fed indiscriminately through the whole day, are subject to debility and disease. The stomach should be allowed to recover its tone, and to collect the juices necessary for digestion, before it is supplied with a new portion of food.

2033. The following Order of giving Food to children has been found proper, and conducive to their health: -After rising in the morning, suppose about six o'clock, a moderate portion of lukewarm milk, with well baked bread, which should by no means be new; at nine o'clock, bread with some fruit, or, if fruit be scarce, a small quantity of fresh butter; about twelve o'clock, the dinner, of a sufficient quantity; between four and five o'clock, some bread with fruit, or, in winter, some bread with fruit, or, in winter, 2034. On this Occasion, Children should be allowed to eat till they are satisfied, without surfeiting themselves, that they may not crave for a heavy supper, which disturbs their rest, and is productive of had humours: lastly, about seven o'clock they may be permitted a light supper, consisting either of milk, soup, fruit, or boiled vegetables and the like, but neither meat nor mealy dishes, nor any article of food which produces flatulency; in short, they ought then to eat but little, and remain awake at least for an hour after it.

2035. It has often been centended that Bread is hurtful to children; but this applies only to new bread, or such as is not sufficiently baked; for instance, nothing can be more hurtful or oppressive than rolls, muffins, and crumpets. Good wheaten bread, especially that baked by the aërated process, is extremely proper during the first years of infancy; but that made of whole wheat meal, or wheat flour from which the bran has not been eliminated is, perhaps, more conducive to health after the age of childhood.

2036. With respect to Drink, physicians are decidedly against giving it to children in large quantities, and at irregular periods, whether it consists of the mother's milk, or any other equally mild liquid.

2037. It is improper and pernicious to keep infants continually at the breast; and it would be less hurtful, nay, even judicious, to let them ery for a few nights, rather than to fill them incessantly with milk, which readily turns sour on the stomach, weakens the digestive organs, and ultimately generates scrofulous affections.

2038. In the latter part of the First Year, pure water, milk-andwater, or toast-and-water may occasionally be given. On no account should a young child be permitted to taste beer or wine, unless specially ordered by a medical man. Those parents who accustom their children to drink water only, bestow on them a

fortune, the value and importance of which will be sensibly felt through life.

2039. Many Children acquire a Habit of Drinking during their meals; it would be more conducive to digestion if they were accustomed to drink only after having made a meal. This salutary rule is too often neglected, though it is certain that inundations of the stomach, during the mastication and maceration of the food, not only vitiate digestion, but they may be attended with other bad consequences; as cold drink, when brought in contact with the teeth previously heated, may easily occasion cracks or chinks in these useful bones, and pave the way for their carious dissolution.

2040. If we Inquire into the Cause which produces the crying of infants, we shall find that it seldom originates from pain, or uncomfortable sensations; for those who are apt to imagine that such causes must always operate on the body of an infant, are egregiously mistaken; inasmuch as they conceive that the physical condition, together with the method of expressing consations, is the same in infants and adults.

2041. It requires, however, no demonstration to prove that the state of the former is essentially different from that of the latter.

2042. In the First Year of Infancy, many expressions of the tender organs are to be considered only as efforts of manifestations of power.

2043. We observe, for instance, that a child, as soon as it is undressed, or disencumbered from swaddling clothes, moves its arms and legs, and often makes a variety of strong exertions; yet no reasonable person would suppose that such attempts arise from a preternatural or oppressive state of the little agent.

On no account ld be permitted to re, unless specially lical man. Those m their children to bestow on them a of their lungs, and exercise the organs of respiration.

2045. Nature has wisely ordained that by these very efforts the power and utility of functions so essential to life should be developed, and rendered more perfect with every inspiration.

2046. Hence it follows, that those over-anxious parents or nurses, who continually endeavour to prevent infants crying do them a material injury; for, by such imprudent management, their children seldom or never acquire a perfect form of the breast, while the foundation is laid in the pectoral vessels for obstructions and other diseases.

2047. Independently of any particular causes, the cries of children, with regard to their general effects, are highly beneficial and necessary.

2048. In the First Period of Life, such exertions are almost the only exercises of the infant; thus the circulation of the blood, and all the other fluids, is rendered more uniform; digestion, nutrition, and the growth of the body are thereby promoted; and the different secretions, together with the very important office of the skin, or insensible perspiration, are duly performed.

3049. It is Extremely Improper to consider every noise of an infant as a claim upon our assistance, and to intrude either food or drink, with a view to satisfy its supposed wants. By such injudieious conduct, children readily acquire the injurious habit of demanding nutriment at improper times, and without necessity; their digestion becomes impaired; and consequently, at this early age, the whole mass of the fluids is gradually corrupted.

2050. Sometimes, however, the Mother or Nurse removes the child from its couch, earries it about frequently in the middle of the night, and thus exposes it to repeated colds, which are in their effects infinitely more dangerous than the most violent crites.

2051. We learn from Daily Experience, that children who have been

the least indulged, thrive much better, unfold all their faculties quicker, and acquire more muscular strength and vigour of nind, than those who have been constantly favoured, and treated by their parents with the most solicitous attention: bodily weakness and mental imbecility are the usual attributes of the latter.

2052. The First and Principal Rule of education ought never to be forgotten --that man is intended to be a free and independent agent; that his moral and physical powers ought to be *spontaneously* developed; that he should as soon as possible be made acquainted with the nature and uses of all his faculties, in order to attain that degree of perfection which is consistent with the structure of his organs; and that he was not originally designed for what we endeavour to make of him by artificial aid.

2053. The Greatest Art in educating children consists in a continued vigilance over all their actions, without ever giving them an opportunity of discovering that they are guided and watched.

2054. There are, however, Instances in which the loud complaints of infants demand our attention.

2055. Thus, if their Cries be unusually violent and long continued, we may conclude that they are troubled with colic pains; if, on such occasions, they move their arms and hands repeatedly towards the face, painful teething may account for the cause; and if other morbid phenomena accompany their cries, or if these expressions be repeated at certain periods of the day, we ought not to slight them, but endeavour to discover the proximate or remote causes.

2056. Infants cannot Sleep too Long; and it is a favourable symptom when they enjoy a calm and longcontinued rest, of which they should by no means be deprived, as this is the greatest support granted to them by nature.

2057. A Child lives comparatively

much faster than an adult; its blood flows more rapidly; every stimulus operates more powerfully; and not only its constituent parts, but its vital resources also, are more speedily zonsumed.

2058. Sleep promotes a more Calm and Uniform Circulation of the blood; it facilitates the assimilation of the nutriment received, and contributes towards a more copious and regular deposition of alimentary matter, while the horizontal posture is the most favourable to the growth and development of the child.

2059. Sleep ought to be in Proportion to the age of the infant. After the age of six months, the periods of sleep, as well as all other animal functions, may in some degree be regulated; yet, even then, a child should be suffered to sleep the whole night, and several hours both in the morning and in the afternoon.

2060. Mothers and Nurses should endeavour to accustom infants, from the time of their birth, to sleep in the night preferably to the day, and for this purpose they ought to remove all external impressions which may disturb their rest, such as noise, light, &c., but especially not to obey every call for taking them up, and giving food at improper times.

2061. After the Second Year of their age, children will not instinctively require to sleep in the forenoon, though after dinner it may be continued to the third and fourth year of life, if the child shows a particular inclination to repose; because, till that age, the full half of life may safely be allotted to sleep.

2062. From that period, however, sleep ought to be shortened for the space of one hour with every succeeding year, so that a child of seven years old may sleep about eight, and not exceeding nine hours: this proportion may be continued to the age of adolescence, and even manhood.

2063. To awaken Children from their sleep with a noise, or in an impetuous manner, is extremely injudicious and hurtful; nor is it proper to carry them from a dark room immediately into a glaring light, or against a dazzling wall; for the sudden impression of light debilitates the organs of vision. and lays the foundation of weak eyes, from early infancy.

2064. A Bedroom or Night Nursery ought to be spacious and lofty, dry, airy, and not inhabited through the day.

2065. No Servants, if possible, should be suffered to sleep in the same room, and no linen or washed clothes should ever be hung there to dry, as they contaminate the air in which so considerable a portion of infantile life must be spent.

2066. The Consequences attending a vitiated atmosphere in such rooms are serious, and often fatal.

2067. Feather Beds should be banished from nurseries, as they are unnatural and debilitating contrivances.

2068. The Windows should never be opened at night, but may be left open the whole day in fine clear weather.

2069. Lastly, the Bedstead must not be placed too low on the floor; nor is it proper to let children sleep on a couch which is made without any elevation from the ground; because the most mephitic and pernicious stratum of air in an apartment is that within one or two feet from the floor, while the most wholesome, or atmospheric air, is in the middle of the room, and the inflammable gas ascends to the top.

2070. Cookery for Children.

2071. Food for an Infant.—Take of fresh cow's m.k, one tablespoonful, and mix with two tablespoonfuls of hot water: sweeten with loaf sugar, as much as may be agreeable. This quantity is sufficient for once feeding a new-borninfant; and the same quantity may be given every two or three hours,—not oftener,—till the mother's breast affords natural nourishment.

2072. Milk for Infants Siz Mcnths Old.—Take one pint of milk, one pint of water ; boil it, and adc one tablespoonful of flour. Dissolve the flour first in half a teacupful of water; it must be strained in gradually, and boiled hard twenty minutes. As the child grows older, one-third water. If properly made, it is the most nutritious, at the same time the most delicate food that ean be given to young children.

2073. Broth, made of mutton, veal, or chicken, with stale bread toasted, and broken in, is safe and wholesome for the dinners of children when first weaned.

2074. Milk, fresh from the cow, with a very little loaf sugar, is good and safe food for young children. From three years old to seven, pure milk, into which stale bread is crumbled, is the best breakfast and supper for a child.

2075. For a Child's Lunchson. — Good sweet butter, with stale bread, is one of the most nutritious, at the same time the most wholesome articles of food that can be given children after they are weaned.

2076. Milk Porridge.-Stir four tablespoonsfuls of oatmeal, smoothly, into a quart of milk, then stir it quickly into a quart of boiling water, and boil it up a few minutes till it is thickened : sweeten with sugar. Oatmeal, where it is found to agree with the stomach, is much better for children, being a mild aperient as well as cleanser; fine flour in every shape is the reverse. Where biseuit-powder is in use, let it be made at home; this, at all events, will prevent them getting the sweepings of the baker's counters, boxes, and baskets. All the waste bread in the nursery, hard ends of stale loaves, &c., ought to be dried in the oven or screen, and reduced to powder in the mortar.

2077. Meats for Children.—Mutton and poultry are the best. Birds and the white meat of fowls are the most delicate food of this kind that can be given. These meats should be slowly cooked, and no gravy, if made rich with butter, should be eaten by a young child. Never give children hard, tough, halfcooked meats, of any kind.

2078. Vegetables for Children .- | put into the jar to eat with the fruit.

Eggs, &c.—For children rice ought to be cooked in no more water than is necessary to swell it; apples roasted, or stewed with no more water than is necessary to steam them; vegetables so well cooked as to make them require little butter, and less digestion; eggs boiled slowly and soft. The boiling of milk ought to be directed by the state of the bowels; if flatulent or bilious, a very little eurric-powder may be given with vegetables with good effect. Turmeric and the warm seeds (not hot peppers) are also particularly useful in such cases.

2079. Potatoes and Peas.—Potatoes, particularly some kinds, are not easily digested by children; but this may be remedied by mashing them very fine, and seasoning them with salt and a little milk. When peas are dressed for children, let them be seasoned with mint and salt, which will take off the flatulency. If they are old, let them be pulped, as the skins cannot be digested by children's stomachs. Never give them vegetables less stewed than would pulp through a cullender.

2080. Rice Pudding with Fruit.— In a pint of new milk put two large spoonfuls of rice, well washed; then add two apples, pared and quartered, or a few eurrants or rasins. Simmer slowly till the rice is very soft, then add one egg beaten to bind it : serve with cream and sugar.

2081. Puddings and Pancakes for Childron.—Sugar and egg, browned before the fire, or dropped as fritters into a hot frying-pan, without fat, will make a nourishing meal.

2082. To prepare Fruit for Children. —A far more wholesome way than in pies or puddings, is to put apples sliced, or plums, currants, gooseberries, &c., into a stone jar, and sprinkle among them as much sugar as necessary. Set the jar in the oven, with a teacupful of water to prevent the fruit from burning; or put the jar into a saucepan of water till its eontents be perfectly done. Slices of bread or some rice may be put into the jar to eat with the fruit. 2083. Rice and Apples.—Core as many nice apples as will fill the dish ; boil them in light syrup; prepare a quarter of a pound of rice in milk with sugar and salt; put some of the rice in the dish, put in the apples, and fill up the intervals with rice; bake it in the oven till it is a fine colour.

2084. A nice Apple Gake for Children.—Grate some stale bread, and slice about double the quantity of apples; butter a mould, and line it with sugar paste, and strew in some crumbs, mixed with a little sugar; then lay in apples, with a few bits of butter over them, and so continue till the dish is full; cover it with crumbs, or prepared rice; season with cinnamon and sugar. Bake it well.

2085. Fruits for Children.-That fruits are naturally healthy in their season, if rightly taken, no one who believes that the Creator is a kind and beneficent Being can doubt. And yet the use of summer fruits appears often to cause most fatal diseases, especially in children. Why is this? Because we do not conform to the natural laws in using this kind of diet. These laws are very simple, and easy to understand. Let the fruit be ripe when you eat it; and eat when you require food. Fruits that have seeds are much more wholesome than the stone fruits. But all fruits are better, for very young children, if baked or cooked in some manner, and eaten with bread. The French always eat bread with raw fruit. Apples and winter pears are very excellent food for children,-indeed, for almost any person in health,-but best when eaten for breakfast or dinner. If taken late in the evening, fruit often proves injurious. The old saying, that apples are gold in the morning, silver at noon, and lead at night, is pretty near the truth. Both apples and pears are often good and nutritious when baked or stewed, and when prepared in this way are especially suitable for those delicate constitutions that cannot bear raw fruit. Much of the fruit gathered when unripe might be rendered fit for food by preserving in sugar.

2086. Ripe Currants are exceilent food for children. Mash the fruit, sprinkle with sugar, and let them eat freely, taking some good bread with the fruit.

2087. Blackberry Jam. - Gather the fruit in dry weather; allow half a pound of good brown sugar to every pound of fruit; boil the whole together gently for an hour, or till the blackberries are soft, stirring and mashing them well. Preserve it like any other jam, and it will be found very useful in families, particularly for children, regulating their bowels, and enabling you to dispense with cathartics. It may be used in the ordinary way in roll-over puddings, and for tarts, or spread on bread instead of butter; and even when the blackberries are bought, it is cheaper than butter. In the country every family should preserve at least half a peck of blackberries.

2088. Blackberry Pudding or Pie.— A pudding or pie made of blackberries only, or of blackberries and apples mixed in equal proportions is excellent. For suitable suct crust see *par*. 1269, and for puff paste see *par*. 1257.

2089. To make Senna and Manna Palatable. — Take of senna leaves and manna a quarter of an ounce of each, and pour over them a pint of boiling water; when the strength is abstracted, pour the infusion over from a quarter to half a pound of prunes and two large tablespoonfuls of West India molasses. Stew tho whole slowly until the liquid is nearly absorbed. When cold it can be eaten with bread and butter, without detecting the senna, and is excellent for children when costive.

2090. Discipline of Children. - Children should not be allowed to ask for the same thing twice. This may be accomplished by parents, teacher, or whoever may happen to have the management of them, paying attention to their little wants, if proper, at once, when possible. Children should be instructed to understand that when they are not answered immediately, it is because it is not convenient. Let them learn patience by waiting.

2091. My Wife's Little Tea Parties.

My wife is celebrated for her little parties, - not tea parties alone, but dinner parties, pic-nic parties, music parties, supper parties-in fact, she is the life and soul of ALL PARTIES, which is more than any leading politician of the day can boast. But her great forte is her little tea parties-praised and enjoyed by everybody. A constant visitor at these little parties is Mrs. Hitching (spoken of elsewhere), and before a certain epoch in her life (See par. 215) she was wont to remark that she "never knew hany one who understood the hart of bringing so many *helegancies* together" as my wife. Nobody makes tea like her, and how she makes it she will impart at a future time. But for her little "nick hacks," as she calls them, which give a variety and a charm to the tea-table without trenching too deeply upon our own pocket, she has been kind enough to give a few receipts upon the present occasion.

2092. Good Plum Cake.—One pound of flour, quarter of a pound of butter, quarter of a pound of sugar, quarter of a pound of currants, three eggs, half a pint of milk, and a small teaspoonful of carbonate of soda or baking powder. The above is excellent. The cakes are always baked in a common earthen *flower-pot saucer*, which is a very good plan.

2093. Gingerbread Snaps.— One pound of flour, half a pound of treacle, half a pound of sugar, quarter of a pound of butter, half an ounce of best prepared ginger, sixteen drops of essence of lemon, potash the size of a nut dissolved in a tablespoonful of hot water.

2094. Drop Cakes.—One pint of flour, half a pound of butter, quarter of a pound of pounded lump sugar, half a nutmeg grated, a handful of currants, two eggs, and a large pinch of carbonate of soda, or a little baking powder. To be baked in a slack oven for ten minutes or a quarter of an hour. The above quantity will make about thirty excellent cakes.

2095. A very Nice and Cheap Cake.—Twopounds and a half of flour, three quarters of a pound of sugar, three quarters of a pound of butter, half a pound of currants or quarter of a pound of raisins, quarter of a pound of orange peel, two ounces of caraway seeds, half an ounce of ground cinnamon or ginger, four teasponfuls of carbonate of soda or some baking powder; mixed well, with rather better than a pint of new milk. The butter must be well melted previous to being mixed with the ingredients.

sists solely in the manner of cooking, and the shape consequent. Take two pounds of flour, six ounces of butter, six ounces of white sugar, a little nutmeg, ground ginger, and lemon peel; beat eight eggs, and knead them all well together; a taste of brandy will be an improvement. Roll the paste into a long mass about the thick . ness of your wrist; cut off a slice and roll it into an oval, about four inches long and three inches wide, not too thin; cut two slits in it, but not through either end, there will then be three bands. Pass the left one through the aperture to the right, and throw it into a brass or bell-metal skillet of BOILING lard or beef or mutton dripping. You may cook three or four at a time. In about two minutes turn them with a fork, and you will find them browned, and swollen or risen ip. two or three minutes more. Remove them from the pan to a dish, when they will dry and cool.

2097. Muffins.—Add a pint and a half of good ale yeast (from pale malt, if possible) to a bushel of the very best white flour; let the yeast lie all night in water, then pour off the water quite clear; heat two gallens of water just mik-warm, and mix the water, yeast,

and two ounces of salt well together for about a quarter of an hour. Strain the whole, and mix up your dough as light as possible, letting it lie in the trough an hour to rise ; next roll it with your hand, pulling it into little pieces about the size of a large walnut. These must be rolled out thin with a rolling-pin, in a good deal of flour, and if covered immediately with a piece of flannel, they will rise to a proper thickness; but if too large or small, dough must be added accordingly, or taken away; meanwhile, the dough must be also covered with flannel. Next begin baking; and when laid on the iron, watch carefully, and when one side changes colour, turn the other, taking care that they do not burn or become discoloured. Be careful also that the iron does not get too hot. In order to bake muffins properly, you ought to have a place built as if a copper were to be set; but instead of copper a piece of iron must be put over the top, fixed in form like the bottom of an iron pot, underneath which a coal fire is kindled when required. Toast the muffins crisp on both sides with a fork; pull them open with your hand, and they will be like a honeycomb; lay in as much butter as you intend; then clap them together, and set by the fire : turn them once, that both sides may be buttered alike. When quite donc, cut them across with a knife; but if you use a knife either to spread or divide them, they will be as heavy as lead. Some kinds of flour will soak up more water than others; when this occurs, add water; or if too moist, add flour: for the dough must be as light as possible.

2098. Unfermented Cakes, &c.—All cakes of this description may be made with the aid of a little bakingpowder, or egg-powder. For instructions respecting these preparations the reader is referred to pars. 1011, 1012

2099. Tea Cakes.—Take of flour one pound; sugar, one ounce; butter, one ounce; baking-powder, three teaspoonfuls; milk, six ounces; water, six ounces. Rub the butter and baking powder into the flour; dissolve the sugar in the water, and then add the milk. Pour this mixture gradually over the flour, and mix well together; divide the mass into three portions, and bake twenty-five minutes. Flat round tins or earthen-pans are the best to bake the cakes in. Buttermilk may be used instead of milk and water, if preferred.

2100. Unfermented Cake — Take of flour one pound and a half; baking powder, four teaspoonfuls; sugar, one ounce and a half; butter, one ounce and a half; milk, twenty ounces; currants, six ounces, more or less. Mix the baking powder and butter into the flour by rubbing them together; next dissolve the sugar in the milk, and add it gradually to the flour, mixing the whole intimately, and adding fruit at discretion. Bake in a tin or earthen pan.

2101. Luncheon' Cakes.—Take of flour one pound; baking powder, three teaspoonfuls; sugar, three ounces; butter, three ounces; currants, four ounces; milk, one pint, or twenty ounces: bake one hour in a quick oven.

2102. Nice Plum Cake.—Take of flour one pound; baking powder, three teaspoonfuls; butter, six ounces; loaf sugar, six ounces; currants, six ounces; three eggs; milk, about four ounces; bake for one hour and a half in a tin or pan.

2103. Lemon Buns.—Take of flour one pound; baking powder, three teaspoonfuls; butter, six ounces; loaf sugar, four ounces; one egg; essence of lemon, six or eight drops: make into twenty buns, and bake in a quick oven for fifteen minutes.

2104. Soda Cake.—Take of flour half a pound; bicarbonate of soda, two drachms; tartaric acid, two drachms; butter, four ounces; white sugar, two ounces; currants, four ounces; two eggs; warm milk, half a teacupful.

2105. Excellent Biscuits. — Take of flour two pounds; carbonate of ammonia, three drachms, in fine pow-

der; white sugar, four ounces; arrowroot one ounce; butter, four ounces; one egg: mix into a stiff paste with new milk, and beat them well with a rollingpin for half an hour; roll out thin, and cut them out with a docker, and bake in a quick oven for fifteen minutes.

2106. Wine Biscuits.—Take of flour half a pound; butter, four ounces; sugar, four ounces; two eggs; carbonate of ammonia, one drachm; white wine, enough to mix to a proper consistence. Cut out with a glass.

2107. Ginger Cakes. — To two pounds of flour add three quarters of a pound of good moist sugar, one ounce best Jamaica ginger well mixed in the flour; have ready three quarters of a pound of lard, melted, and four eggs well beaten: mix the lard and eggs together, and stir into the flour, which will form a paste; roll out in thin cakes, and bake in a moderately heated oven. Lemon biscuits may be made in a similar way, by substituting essence of lemon for ginger.

2108. Sponge Cake. - (Very Easy Method.)-The following receipt is as excellent as it is simple, it gives less trouble than any other, and has never been known to fail :-- Take five eggs and half a pound of loaf sugar, sifted; break the eggs upon the sugar, and beat all together with a steel fork for half an hour. Previously take the weight of two eggs and a half, in their shells, of flour. After you have beaten the eggs and sugar the time specified, grate in the rind of a lemon (the juice may be added at pleasure), stir in the flour, and immediately pour it into a tin lined with buttered paper, and let it be instantly put into rather a cool oven.

2109. Sponge Cake. — Take equal weight of eggs and sugar; half their weight in sifted flour; to twelve eggs add the grated rind of three lemons, and the juice of two. Beat the eggs carefully, white and yolks separately, before they are used. Stir the materials thoroughly together, and take in a quick oven, 2110. Almond Sponge Cake is made by adding blanched almonds to the above.

2111. Yule Cake. - Take one pound of fresh butter; one pound of sugar; one pound and a half of flour; two pounds of currants; a glass of brandy; one pound of sweetmeats; two ounces of sweet almonds: ten eggs; a quarter of an ounce of allspice; and a quarter of an ounce of cinnamon. Melt the butter to a cream, and put in the sugar. Stir it till quite light, adding the allspice and pounded cinnamon; in a quarter of an hour. take the yolks of the eggs, and work them two or three at a time; and the whites of the same must by this time be beaten into a strong snow, quite ready to work in. As the paste must not stand to chill the butter, or it will be heavy, work in the whites gradually, then add the orange peel, lemon, and citron, cut in fine strips, and the currants, which must be mixed in well, with the sweet almonds; then add the sifted flour and glass of brandy. Bake this cake in a tin hoop, in a hot oven, for three hours, and put twelve sheets of paper under it to keep it from burning.

2112. Cake of Mixed Fruits. -Extract the juice from red currants by simmering them very gently for a few minutes over a slow fire; strain it through folded muslin, and to one pound of the juice add a pound and a half of freshly gathered cooking apples, pared, and rather deeply cored, that the fibrous part may be avoided. Boil these quite slowly until the mixture is perfectly smooth; then, to evaporate part of the moisture, let the boiling be quickened. In from twenty-five to thirty minutes, draw the pan from the fire, and throw in gradually a pound and a quarter of sugar in fine powder; mix it well with the fruit, and when it is dissolved, continue the boiling rapidly for twenty minutes longer, keeping the mixture constantly stirred; put it into a mould, and store it, when cold, for winter use, or serve it for dessert, or for

the second course; in the latter case, decorate it with spikes of almonds, blanched, and heap solid whipped cream round it, or pour a custard into the dish. For dessert, it may be garnished with dice of the palest apple jelly.

2113. Banbury Cakes.—Roll out the paste about half an inch thick, and cut it into pieces; then roll again till each piece becomes twice the size; put some Banbury meat in the middle of one side; fold the other over it, and pinch it up into a somewhat oval shape; flatten it with your hand at the top, letting the seam be quite at the bottom : rub the tops over with the white of an egg, laid on with a brush, and dust loaf sugar over them : bake in a moderate oven.

2114. Meat for Eanbury Cakes.— The meat for Banbury cakes is made thus:—Beat up a quarter of a pound of butter until it becomes in the state of cream; then mix with it half a pound of candied orange and lemon peel, cut fine; one pound of currants, a quarter of an ounce of ground cinnamon; and a quarter of an ounce of allspice: mix all well together, and keep in a jar till wanted for use.

2115. Bath Buns.-A quarter of a pound of flour ; four yolks and three whites of eggs, with four spoonfuls of solid fresh yeast. Beat in a bowl, and set before the fire to rise; then rub into one pound of flour ten ounces of butter; put in half a pound of sugar, and caraway comfits; when the eggs and yeast are pretty light, mix by degrees all together; throw a cloth over it, and set before the fire to rise. Make the buns, and when on the tins, brush over with the yolk of egg and milk; strew them with caraway comfits; bake in a quick oven. If baking powder is used instead of yeast, use two teaspoonfuls, and proceed as directed, omitting to set the dough before the fire to rise, which is useless as regards all articles made with baking powder.

2116. Belvidere Cake for Breakfast or Tea.-Take a quart of four: four eggs; a piece of butter the size of an egg; a piece of lard the same size : mix the butter and lard well in the flour; beat the eggs light in a pint bowl, and fill it up with cold milk; then pour it gradually into the flour; add a teasponful of salt; work it for eight or ten minutes only: cut the dough with a knife to the size you wish it; roll them into cakes about the size of a breakfast plate, and bake in a quick oven.

2117. To Make Gingerbread Cake .- Take one pound and a half of treacle; one and a half ounces of ground ginger ; half an ounce of caraway seeds; two ounces of allspice; four ounces of orange peel, shred fine; half a pound of sweet butter; six ounces of blanched almonds; one pound of honey; and one and a half ounces of carbonate of soda; with as much fine flour as makes a dough of moderate consistence. Directions far making. Make a pit in five pounds of flour ; then pour in the treacle, and all the other ingredients, creaming the butter; then mix them altogether into a dough; work it well; then put in three quarters of an ounce of tartaric acid, and put the dough into a buttered pan, and bake for two hours in a cool oven. To know when it is ready, plunge a fork into it, and if it comes out sticky, put the cake in the oven again; if not it is ready. This is a good and simple test, which may be resorted to in baking bread and all kinds of cakes.

2118. Pic-Nic Biscuits .- Take two ounces of fresh butter, and well work it with a pound of flour. Mix thoroughly with it half a saltspoonful of pure carbonate of soda, two ounces of sugar; mingle thoroughly with the flour, make up the paste with spoonfuls of milk; it will require scarcely a quarter of a pint. Knead smooth, roll a quarter of an inch thick, cut in rounds about the size of the top of a small wineglass; roll these out thin, prick them well, lay them on lightly floured tins, and bake in a gentle oven until crisp. When cold put into dry canisters. Thin cream used instead of milk, in the paste, will enrich the biscuits. To obtain variety caraway seeds or ginger can be added at pleasure.

2119. Ginger Biscuits and Cakes .- Work into small crumbs three ounces of butter, two pounds of flour, and three ounces of powdered sugar and two of ginger, in fine powder; knead into a stiff paste, with new milk; roll thin, cut out with a cutter: bake in a slow oven until crisp through; keep of a pale colour. Additional sugar may be used when a sweeter biscuit is desired. For good ginger cakes, butter six ounces, sugar eight, for each pound of flour; wet the ingredients into a paste with eggs: a little lemon-peel grated will give an agreeable flavour.

2120. Sugar Biscuits.-Cut the butter into the flour. Add the sugar and caraway seeds. Pour in the brandy, and then the milk. Lastly, put in the soda. Stir all well with a knife, and mix it thoroughly, till it becomes a lump of dough. Flour your pasteboard, and lay the dough on it. Knead it very well. Divide it into eight or ten pieces, and knead each piece separately. Then put them all together, and knead them very well into one lump. Cut the dough in half, and lay it out into sheets, about half an inch thick. Beat the sheets of dough very hard on both sides with the rolling pin. Cut them out into round cakes with the edge of a tumbler. Butter tins and lay the cakes on them. Bake them of a very pale brown. If done too much they will lose their taste. Let the oven be hotter at the top than at the bottom. These cakes kept in a stone jar, closely covered from the air, will continue perfectly good for several months.

2121. Lemon Sponge.—For a quart mould—dissolve two ounces of isinglass in a pint and three quarters of water; strain it, and add three quarters of a pound of sifted loaf sugar, the juice of six lemons and the rind of one; boil the whole for a few minutes, strain it again, and let it stand till quite cold

and just beginning to stiffen; then beat the whites of two eggs, and put them to it, and whisk till it is quite white; put it into a mould, which must be first wetted with cold water. Salad oil is much better than water for preparing the mould for turning out jelly, blanemange, &c., but great care must be taken not to pour the jelly into the mould till quite cool, or the oil will float on the top, and after it is turned out it must be carefully wiped over with a clean cloth. This plan only requires to be tried once to be invariably adopted.

2122. Almond Custards. — Blanch and pound fine, with half a gill of rose water, six ounces of sweet and half an ounce of bitter almonds; boil a pint of milk, with a few coriander seeds, a little cinnamon, and some lemonpeel; sweeten it with two ounces and a half of sugar, rub the almonds through a fine sieve, with a pint of cream; strain themilk to the yolks of eight eggs, and the whites of three well beaten; stir it over a fire till it is of a good thickness, take it off the fire, and stir it till nearly cold, to prevent its curdling.

2123. Arrowroot Blancmange.—A teacupful of arrowroot to apint of milk; boil themilk with twelve sweet and six bitter almonds, blanched and beaten; sweeten with loaf sugar, and strain it; break the arrowroot with a little of the milk as smooth as possible; pour the boiling milk upon it by degrees, stir the while; put it back into the pan and boil a few minutes, still stirring: dip the shape in cold water before you put it in, and turn it out when cold.

2124. Red Currant Jelly.— With three parts of fine ripe red currants mix one of white currants; put them into a clean preserving-pan, and stir them gently over a clear fire until the juice flows from them freely; then turn them in a fine hair sieve, and let them drain well, but without pressure. Pass the juice through a folded muslin, or a jelly bag; weigh it, and then boil it *fast* for a quarter of an hour; add for each pound, eight ounces of sugar

292

coarsely powdered, stir this to it off the fire until it is dissolved, give the jelly eight minutes more of quick boiling, and pour it out. It will be firm, and of excellent colour and flavour. Be sure to clean off the scum as it rises, both before and after the sugar is put in, or the preserve will not be clear. Juice of red currants, three pounds ; juice of white currants, one pound: fifteen minutes. Sugar, two pounds : eight minutes. An excellent jelly may be made with equal parts of the juice of red and of white currants, and of raspberries, with the same proportion of sugar and degree of boiling as mentioned in the foregoing receipt.

2125. White Currant Jelly.— White currant jelly is made in the same way as red currant jelly, only double refined sugar should be used, and it should not be boiled above ten minutes. White currant jelly should be put through a lawn sieve.

2126. Another Receipt for White Currant Jelly. — After the fruit is stripped from the stalks, put it into the pan, and when it boils, run it quickly through a sieve: take a pound of sugar to each pint of juice, and let it boil twenty minutes.

2127. Black Currant Jelly.— To each pound of picked fruit allow one gill of water; set them on the fire in the preserving-pan to scald, but do not let them boil; bruise them well with a silver fork, or wooden beater; take them off and squeeze them through a hair sieve, and to every pint of juice allow a pound of loaf or raw sugar; boil it ten minutes.

2128. Apricot Jelly. — Divide two dozen ripe apricots into halves, pound half of the kernels in a gill of water, and a teaspoonful of lemon juice; reduce the fruit to a pulp, and mix the kernels with it; put the whole into a stewpan with a pound of sugar, boil thoroughly, skim till clear, and put into small pots.

2129. Ox-heel Jelly is made in the same way as Calves' Feet Jelly (See par. 2132). 2130. Arrowroot Jelly. — A tablespoonful of arrow-root, and cold water to form a paste; add a pint of boling water; stir briskly, boll for a few minutes. A little sherry and sugar may be added. For infants, a drop or two of the essence of caraway seed or cinnamon is preferable.

2131. An Excellent Jelly. (For the Sick room.)—Take rice, sego, pearl-barley, hartshorn shavings, each one ounce; simmer with three pints of water to one, and strain it. When cold, it will be a jelly, which give, dissolved in wine, milk, or broth, in change with the other nourishment.

2132. Calves' Feet Jelly.-It is better to buy the feet of the butcher, than at the tripe-shop ready boiled, because the best portion of the jelly has been extracted. Slit them in two, and take every particle of fat from the claws; wash well in warm water, put them in a large stewpan, and cover with water ; skim well, and let them boil gently for six or seven hours, until reduced to about two quarts, then strain and skim off any oily substance on the surface. It is best to boil the feet the day before making the jelly, as, when the liquor is cold, the oily part being at the top, and the other being firm, with pieces of blotting paper applied to it, you may remove every particle of the oily substance without wasting the liquor. Put the liquor in a stewpan to melt, with a pound of lump sugar, the peel of two lemons, and the juice of six, six whites and shells of eggs beat together, and a bottle of sherry or Madeira; whisk the whole together until it is on the boil, then put it by the side of the stove, and let it simmer a quarter of an hour; strain it through a jelly-bag: what is strained first must be poured into the bag again, until it is as bright and clear as distilled water ; then put the jelly in moulds, to be cold and firm; if the weather is too warm, it requires some ice or some of Nelson's gelatine. If required to be very stiff, half an ounce of isinglass may be added when the wine is put in. It may be

flavoured by the juice of various fruits and spices, &c., and coloured with saffron, cochineal, the juice of beetroot, spinach juice, claret, &c. It is sometimes made with cherry brandy, red noyeau, curaçoa, or essence of punch.

2133. Orange Marmalade.-Select the largest Seville oranges, as they usually contain the greatest quantity of juice, and take those that have clear skins, as the skins form the largest part Weigh the oranges, of the marmalade. and weigh also an equal quantity of loaf sugar. Peel the oranges, dividing the peel of each into quarters, and put them into a preserving-pan; cover them well with water, and set them on the fire to boil. In the meantime prepare your oranges; divide them into gores, then scrape with a teaspoon all the pulp from the white skin; or, instead of peeling the oranges, cut a hole in the orange and scoop out the pulp; remove carefully all the pips, of which there are innumerable small ones in the Seville orange, which will escape observation unless they are very minutely examined. Have a large basin near you with some cold water in it, to throw the pips and peels into-a pint is sufficient for a dozen oranges. Boil these in the water, and having strained off the glutinous matter which comes from them, add it to the other parts. When the peels have boiled till they are sufficiently tender to admit of a fork being stuck into them, scrape away all the pith from the inside of them; lay them in folds, and cut them into thin slices of about an inch long. Clarify the sugar; then throw the peels and pulp into it, stir it well, and let it boil for half an hour. Then remove it from the fire, and when it becomes cool, put it by in pots. Marmalade should be made at the end of March, or at the beginning of April, as Seville oranges are then in their best state.

2134. Apple Marmalade.—Peel and core two pounds of sub-acid apples —Wellingtons are excellent for the purpose—and put them in an enamelled saucepan with one pint of sweet cider, or half a pint of pure wine, and one pound of crushed sugar. Cook them by a gentle heat three hours, or longer, until the fruit is very soft, then squeeze it first through a cullender and then through a sieve. If not sufficiently sweet, add powdered sugar to taste, and put away in jars made air-tight by covering them with a piece of wet bladder.

2135. Plum, Green-gage, or Apricot Jam—After taking away the stones from the fruit, and cutting out any blemishes, put them over a slow fire, in a clean stewpan, with half a pint of water, and when scalded, rub them through a hair sieve. To every pound of pulp put one pound of sifted laaf sugar, put it into a preserving pan over a brisk fire, and when it boils skim it well, and throw in the kernels of the apricots and half an ounce of bitter almonds, blanched. Then boil it fast for a quarter of an hour longer, stirring it all the time. Store away in pots in the usual manner.

2136. Almond Flavour. (Es-SENCE OF PEACH KERNELS-QUNT-ESSENCE OF NOYEAU.)-Dissolve one ounce of essential oll of bitter almonds in one pint of spirit of wine. Use it as flavouring for cordials and pastry. In large quantities is exceedingly poisonous. A few drops only should be used to several pounds of syrups, pastry, &c. This and other flavourings may be bought in small bottles, ready for use, of grocers or oilmen.

2137. Syrup of Orange or Lemon Peel.—Of fresh outer rind of Seville orange or lemon-peel, three ounces, apothecaries' weight; boiling water, a pint and a half; infuse the peel for a night in a close vessel; then strain the liquor; let it stand to settle; and having poured it off clear from the sediment, dissolve in it two pounds of double refined loaf sugar, and make it into a syrup with a gentle heat.

2138. Indian Syrup. (A delicious summer drink.)-Five pounds of

lump sugar, two ounces of citric acid, a gallon of boiling water: when cold add half a drachm of essence of lemon and half a drachm of spirit of wine; stir it well and bottle it. About two tablespoonfuls to a glass of cold water.

2139. Apples in Syrup for Immediate Use.—Pare and core some hard round apples, throwing them into a basin of water as each is peeled. Clarify as much loaf sugar as will cover them; put theapples in water with the juice and rind of a lemon, and let them simmer till they are quite clear; great care must be taken not to break them. Place them on the dish they are to appear upon at table, and pour the syrup over.

2140. Pounding Almonds. — The almonds should be dried for a few days after being blanched. Set them in a warm place, strewn singly over a dish or tin. A little powdered lump sugar will assist the pounding. They may be first chopped small, and rolled with a rolling pin.—Almond Paste may be made in the same manner.

2141. Blanched Almonds. — Put the almonds into cold water, and heat them slowly to scalding; then take them out and peel them quickly, throwing them into cold water as they are done. Dry them in a cloth before serving

2142. Freezing without Ice or Acids .- The use of ice in cooling depends upon the fact of its requiring a vast quantity of heat to convert it from a solid into a liquid state, or in other words, to melt it; and the heat so required is obtained from those objects with which it may be in contact. A pound of ice requires nearly as much heat to melt it as would be sufficient to make a pound of cold water boiling hot : hence its cooling power is extremely great. But ice does not begin to melt until the temperature is above the freezing point, and therefore it cannot be employed in freezing liquids, &c., but only in cooling them. If, however, any substance is mixed with ice

which is capable of causing it to melt more rapidly, and at a lower temperature, a still more intense cooling effect is the result; such a substance is common salt, and the degree of cold produced by the mixture of one part of salt with two parts of snow or pounded ice is greater than thirty degrees below freezing. In making ice-creams and dessert ices, the following articles are required :- Pewter ice-pots with tightly-fitting lids, furnished with handles; wooden ice-pails, to hold the rough ice and salt-the pails should be stoutly made, about the same depth as the-ice pots, and nine or ten inches more in diameter, with a hole in the side, fitted with a good cork, in order that the water from the melted ice may be drawn off as required. In addition, a broad spatula, about four inches long, rounded at the end, and furnished with a long wooden handle, is necessary to scrape the frozen cream from the sides of the ice-pot, and for mixing the whole smoothly together. When making ices, place the mixture of cream and fruit to be frozen in the ice-pot, cover it with the lid, and put the pot in the ice-pail, which proceed to fill up with coarsely-pounded ice and salt, in the proportion of about one part of salt to three of ice; let the whole remain a few minutes (if covered by a blanket so much the better), then whirl the pot briskly by the handle for a few minutes, take off the lid, and with the spatula scrape the iced cream from the sides, mixing the whole smoothly; put on the lid, and whirl again, repeating all the operations every few minutes until the whole of the cream is well frozen. Great care and considerable labour are required in stirring, so that the whole cream may be smoothly frozen, and not in hard lumps. When finished, if it is required to be kept any time, the melted ice and salt should be allowed to escape, by removing the cork, and the pail filled up with fresh materials. It is scarcely necessary to add, that if any of the melted ice and salt is allowed to mix with the cream,

the latter is spoiled. From the difficulty of obtaining ice in places distant from large towns, and in hot countries, and from the impracticability of kceping it any length of time, or, in fact, of keeping small quantities more than a few hours, its use is much limited, and many have been the attempts to obtain an efficient substitute. For this purpose various salts have been employed, which, when dissolved in water, or in acids, absorb a sufficient amount of heat to freeze substances with which they may be placed in contact. We shall not attempt, in this article, to describe all the various freezing mixtures that have been devised, but speak only of those which have been found practically useful. Many of the freezing mixtures which are to be found described in books are incorrectly so named, for although they themselves are below the freezing point, yet they are not sufficiently powerful to freeze any quantity of water, or other substances, when placed in a vessel within them. In order to be efficient as a freezing mixture, as distinguished from a cooling one, the materials used ought to be capable of producing by themselves an amount of cold more than thirty degrees below the freezing point of water, and this the ordinary mixturcs will not do. Much more efficient and really freezing mixtures may be made by using acids to dissolve the salts. The cheapest, and perhaps the best, of these for ordinary use, is one which is frequently employed in France, both for making dessert ices, and cooling wines, &c. It consists of coarsely powdered Glauber salt(sulphate of sodium), on which is poured about two-thirds its weight of spirit of salts (hydrochloric acid). The mixture should be made in a wooden vessel, as that is preferable to one made of metal, which conducts the external heat to the materials with great rapidity; and when the substance to be cooled is placed in the mixture, the whole should be covered with a blanket, a piece of eld woollen carpet doubled or some other

non-conducting material, to prevent the access of the external warmth; the vessel used for icing wines should not be too large, that there may be no waste of the freezing mixture. This combination produces a degree of cold thirty degrees below freezing; and if the materials are bought of any of the wholesale druggists or drysalters, it is exceedingly economical. It is open, however, to the very great objection, however, to the very great objection, that the spirit of salt is an exceedingly corrosive liquid, and of a pungent, disagreeable odour: this almost precludes its use for any purpose except that of icing wincs.

2143. Further Directions. - Actual quanties—one pound of chloride of ammonium, or sal ammoniac, finely powdered, is to be intimately mixed with two pounds of nitrate of potasium or saltpetre, also in powder; this mixture we may call No. 1. No. 2 is formed by crushing three pounds of the best Scotch soda. In use, an equal bulk of both No. 1 and No. 2 is to be taken, stirred together, placed in the ice-pail, surrounding the ice-pot, and rather less cold water poured on than will dissolve the whole; if one quart of No. 1, and the same bulk of No. 2 are taken, it will require about one quart of water to dissolve them, and the temperature will fall, if the materials used are cool, to nearly thirty degrees below freezing. Those who fail, may trace their want of success to one or other of the following points :--- the use of too small a quantity of the preparation, - the employment of a few ounces; whereas, in freezing ices, the ice-pot must be entirely surrounded with the freezing material : no one would attempt to freeze with four ounces of ice and salt. Again, too large a quantity of water may be used to dissolve the preparation, when all the excess of water has to be cooled down instead of the substance it is wished to freeze. All the materials used should be pure, and as cool as can be obtained. The ice-pail in which the mixture is made must be of some non-conducting material, as wood,

which will prevent the access of warmth from the air; and the ice-pot, in which be of pewter, and surrounded nearly to its top by the freezing mixture. Bear in mind that the making of ice-crean, under any circumstances, is an operation requiring considerable dexterity and practice.

2144. To Make Dessert Ices, both Cream and Water.

2145. Strawberry Ice Gream.— Take one pint of strawberries, one pint of cream, nearly half a pound of powdered white sugar, the juice of a lemon; mash the fruit through a sieve, and take out the seeds: mix with the other articles, and freeze. A little new milk added makes the whole freeze more quickly.

2146. Raspberry Ice Gream.—The same as strawberry. These ices are often coloured by cochineal, but the addition is not advantageous to the flavour. Strawberry or raspberry jam may be used instead of the fresh fruit, or equal quantities of jam and fruit employed. Of course the quantity of sugar must be proportionately diminished.

2147. Strawberry-Water Ice.— One large pottle of scarlet strawberries, the juice of a lemon, a pound of sugar, or one pint of strong syrup, half a pint of water. Mix,—first rubbing the fruit through a sieve,—and freeze.

2148. Raspberry-Water Ice is made in precisely the same manner as Strawberry-water ice.

2149. Lemon-Water Ice.—Lemon juice and water, each half a pint; strong syrup, one pint: the rind of the lemons should be rasped off, before squeezing, with lump sugar, which is to be added to the juice; mix the whole; strain after standing an hour, and freeze. Beat up with a little sugar the whites of two or three eggs, and as the ice is beginning to set, work this in with the spatula, which will be found to much improve the consistence and taste.

2150. Orange-Water Ice is made in the same way as Lemon-water ice.

2151. Nitrate of Ammonium as a Freezing Mixture.-Another substance, which is free from any corrosive action or unpleasant odour, is nitrate of ammonium, which, if simply dissolved in rather less than its own weight of water, reduces the temperature about twenty-five degrees below freez-The objections to its use are ing. that its frigorific power is not sufficiently great to freeze readily; and if it be required to form dessert ices, it is requisite to renew the process, at the expiration of a quarter of an hour, a second time, and, if the weather is very hot, and the water used is rather warm, even a third or fourth time. Again, nitrate of ammonium is a very expensive salt; even in France, where it is manufactured expressly for this purpose, it is sold at the rate of three francs a pound; and in England it cannot be obtained under a much higher price. One great recommendation, however, attends its use, namely, that it may be recovered again, and used any number of times, by simply boiling away the water in which it is dissolved, by agentle fire, until a small portion, on being removed, crystallizes on cooling.

2152. Washing Soda as a Freezing Mixture.-If, however, nitrate of ammonium in coarse powder is put into the cooler, and there is then added twice its weight of freshly crushed washing soda, and an equal quantity of the coldest water that ean be obtained, an intensely powerful frigorific mixture is the result, the cold often falling to forty degrees below This is by far the most freezing. efficacious freezing mixture that can be made without the use of ice or acids. But, unfortunately, it has an almost insuperable objection, that the nitrate of ammonium is decomposed by the soda, and cannot be recovered by evaporation; this raises the expense to so great a height, that the plan is practically useless.

2153. Sal Ammoniac as a

Freezing Mixture .- If the ordinary sal ammoniae of the shops is used, it will be found both difficult to powder, and expensive; in fact, it is so exceedingly tough, that the only way in which it can be easily divided, except in a drug mill, is by putting as large a quantity of the salt into water which is actually boiling as the latter will dissolve; as the solution cools, the salt crystalizes out in the solid form, and if stirred as it cools, it separates in a state of fine division. As this process is troublesome, and as the sal ammoniac is expensive, it is better to use the crude muriate of ammonium, which is the same substance as sal ammoniac, but before it has been purified by This is not usually sublimation. kept by druggists, but may be readily obtained of any of the artificial manure merchants, at a very moderate rate; and its purity may be readily tested by placing a portion of it on a red-hot iron, when it should fly off in a vapour, leaving scarcely any residue.

2154. Coldness of the Materials Used.-It is hardly necessary to add, that in icing wines, or freezing, the effect is great in proportion to the coldness of the materials used ; therefore, every article employed, viz., the water, tubs, mixtures, &c., should be as cool as possible.

2155. Blackbirds. - The cock bird is of a deep black, with a yellow bill. The female is dark brown. It is difficult to distinguish male from female birds when young; but the darkest generally are males. Their food consists of German paste, bread, The same meat, and bits of apple. treatment as given for the thrush (See par. 2456) applies to the blackbird.

2156. Food of Blackbirds.-The natural food of the blackbird is berries, worms, insects, shelled snails, cherries, and other similar fruit; and its artificial food, lean fresh meat, eut very small, and mixed with bread, or German paste.

2157. Thrushes .- A cock may

darker back, and the more glossy appearance of the feathers. The belly also is white. Their natural food is insects, worms, and snails. In a domesticated state they will eat raw meat, but snails and worms should be procured for them. Young birds are hatched about the middle of April, and They should be kept very warm. should be fed with raw meat, cut small, or bread mixed in milk with hemp seed well bruised ; when they can feed themselves give them lean meat cut small, and mixed with bread or German paste, plenty of clean water, and keep them in a warm, dry, and sunny situation.

2158. Canaries.-To distinguish a cock bird from a hen, observe the bird when it is singing, and if it be a cock you will perceive the throat heaving with a pulse-like motion, a peculiarity which is scarcely percepti-ble in the hen. Feed young canaries with white and yolk of hard egg. mixed together with a little bread steeped in water. This should be pressed and placed in one vessel, while in another should be put some boiled rape seed, washed in fresh water. Change the food every day. When they are a month old, put them into separate cages. Cut the claws of cagebirds occasionally, when they become too long, but in doing so be careful not to draw blood.

2159. Treatment of Canaries. Care must be taken to keep canaries very clean. For this purpose, the cage should be strewed every morning with clean sand, or rather, fine gravel, for small pebbles are absolutely essential to life and health in cage-birds : fresh water must be given every day, both for drinking and bathing; the latter being in a shallow vessel; and, during the moulting season, a small bit of iron should be put into the water for drinking. The food of a canary should consist principally of summer rape seed that is, of those small brown rape seeds which are obtained from plants sown be distinguished from a hen by a | in the spring, and which ripen during

the summer; large and black rape seeds, on the contrary, are produced by such plants as are sown in autumn and reaped in spring. A little chickweed in spring, lettuce leaves in summer, and endive in autumn, with slices of sweet apple in winter, may be safely given; but bread and sugar ought to be generally avoided. Occasionally, also, a few poppy or canary seeds, and a small quantity of bruised hemp seed may be added, but the last very sparingly. Cleanliness, simple food, and fresh but not cold air, are essential to the well-being of a canary. During the winter, the cage should never be hung in a room without a fire, but even then, when the air is mild, and the sun shines bright, the little prisoner will be refreshed by having the window open. The cage should never be less than eight inches in diameter, and a foot high, with perches at different heights.

2160. Bullfinches. - Old birds should be fed with German Paste, (See par. 2164), and occasionally rapeseed. The Germans sometimes give them a little poppy-seed, and a grain or two of rice, steeped in Canary wine, when teaching them to pipe, as a reward for the progress they make. Bird organs, or flageolets, are used to teach them. They breed three or four times a year. The young require to be kept very warm, and to be fed every two hours with rape seed, soaked for several hours in cold water, afterwards scalded and strained, bruised, mixed with bread, and moistened with milk. Not more than one, two, or three mouthfuls should be given at a time.

2161. Linnets.—Cock birds are browner on the back than the hens, and have some of the large feathers of the wings white up to the quills. Canary and hemp seed, with occasionally a little groundsel, water-cress, chickweed, &c., constitute their food.

2162. Skylarks.—The cock is recognised by the largeness of his eye, the length of his claws, the mode of erecting his crest, and by marks of

white in the tail. It is also a larger bird than the hen. The cage should be of the following proportions :- Length, one foot five inches; width, nine inches; height, one foot three inches. There should be a circular projection in front to admit of a fresh turf being placed every two or three days, and the bottom of the cage should be plentifully and constantly sprinkled with river sand. All vessels containing food should be placed outside, and the top of the cage should be arched and padded, so that the bird may not injure itself by jump-ing about. Their food, in a natural state, consists of seeds, insects, and also buds, green herbage, as clover, endive, lettuce, &c., and occasionally berrics. When confined, they are usually fed with a paste made in the following manner:-Take a portion of bread, well-baked and stale, put it into fresh water, and leave it until quite soaked through, then squeeze out the water and pour boiled milk over it, adding two-thirds of the same quantity of barley meal well sifted, or, what is better, wheat meal. This should be made fresh every two days. Occasionally the yolk of a hard-boiled egg should be crumbled small and given to the birds, as well as a little hemp seed, meal, worms, and elder berries when they can be got. The cages of these birds should be kept very clean.

2163. Parrots may best be taught to talk by covering the cage at night, or rather in the evening, and then repeating to them slowly and distinctly, the words they are desired to learn. They should not be kept in places where they are liable to hear disagreeable noises, such as street cries, and the whistling and shouts of boys at play, for they will imitate them, and become too noisy to be tolerated. Parrots may be fed upon soaked bread, biscuit, mashed potatoes, and rape seed. They are fond of nuts. They should be kept very clean, and allowed a bath frequently. When parrots appear sickly in any way, it is best to keep them warm, change their food for a time,

and give them lukewarm water to bathe in.

2164. German Paste.—Good German paste for cage birds may be made in the following manner:—Boil four eggs until quite hard, then throw them into cold water; remove the whites and grate or pound the yolks until quite fine, and add a pound of white peameal and a tablespoonful of olive oil. Mix the whole up together, and press the dough through a tin cullender so as to form it into small grains like shot. Fry these over a gentle fire, gradually stirring them until of a light brown colour, when they are fit for use.

2165.—Insects in Lirdcages. —To keep away insects suspend a little bag of sulphur in the cage. This is said to be healthful for birds generally, as well as useful in keeping away insects by which they become infested.

2166. Squirrels.—In a domestic state these little animals are fed with hazel nuts, or indeed any kind of nuts; and occasionally bread and milk. They should be kept very clean.

2167. Rabbits should be kept dry and warm. Their best food is celery, parsley, and carrots; but they will eat almost any kind of vegetable, especially the dandelion, milk-thistle, &c. In spring it is recommended to give them tares. A little bran, and any kind of grain occasionally is beneficial, as too much green food is very hurtful. Care should be taken not to over-feed them. When fed upon dry food a little skim milk is good for them. Tea leaves also, in small quantities, may be given to them.

2168. White Mice are fed upon bread soaked in milk, peas, oats, beans, &c., and any kind of nuts.

2169. Monkeys feed upon bread, and fruit of any kind. Do not give them meat, but occasionally they may have small bones to pick.

2170. Guinea Pigs very much resemble rabbits in their mode of living, and may be treated in much the same manner. They should be kept dry, warm, and very clean.

2171. To Fatten Poultry.— Poultry should be fattened in coops, and kept very clean. They should be furnished with gravel, but with no water, except that with which their only food, barley-meal, is mixed. Their thirst makes them eat more than they would, in order to extract the moisture from the food. This should not be put in troughs, but laid upon a board, which should be washed clean every time fresh food is put upon it.

2172. To Fatten Fowls in a Short Time. — Mix together ground rice well scalded with milk, and add some coarse sugar. Feed them with this in the daytime, but do not give them too much at once; let it be rather thick.

2173. Egg Shells for Poultry.—It is a bad thing to give fowls egg-shells. They supply nothing that is not equally well furnished by lime, and especially bricklayers' rubbish, old ceilings, &c. Never do anything that has a tendency to make them cat eggs. They are apt scholars. If they find worms in a natural way they are good food, but it is a bad plan to give them by the handful.

2174.-Gold Fish.-Great care must be taken of gold fish, as they are very sensitive; and hence a loud noise, strong smell, violent or even slight shaking of the vessel, will sometimes destroy them. Small worms, which are common to the water, suffice for their food in general, but the Chinese, who bring gold fish to great perfection, throw small balls of paste into the water, of which they are very fond. They give them also lean pork, dried in the sun, and reduced to a very fine and Fresh river-water delicate powder. Fresh river-water should be given them frequently, if Gold-fish seldom deposit possible. spawn when kept in glass-vessels. In order to procure a supply, they must be put into reservoirs of a considerable depth, in some part at least, well shaded at intervals with water-lilies, and constantly supplied with fresh

300

2175. Dogs. - The est way to keep dogs healthy is to let them have plenty of exercise, and not to over feed them. Let them at all times have a plentiful supply of clean water, and encourage them to take to swimming. as it assists their cleanliness. Naldire's soap is recommended as bighly efficacious in ridding dogs of fleas. After using any soap rinse it well off with clean water. Properly treated, dogs should be fed only once a day. Meat boiled for dogs, and the liquor in which it is boiled thickened with barley meal, or oatmeal, forms capital food.

2176. Distemper in Dogs .- The distemper is liable to attack dogs from four months to four years old. It prevails most in spring and autumn. The disease is known by dulness of the eye, husky cough, shivering, loss of appetite and spirits, and fits. When fits occur, the dog will most likely die, unless a veterinary surgeon be called in. During the distemper, dogs should be allowed to run on the grass; their diet should be spare; and a little sulphur be placed in their water. Chemists who dispense cattle medicines can generally advise with sufficient safety upon the diseases of dogs, and it is best for unskilful persons to abstain from physicing them. In many diseases dogs will be benefited by warm baths.

2177. Hydrophobia in Dogs.-Hydrophobia is the most dreadful of all diseases. The first symptoms are sttended by thirst, fever, and languor. The dog starts convulsively in his sleep, and when awake, though restless, is languid. When a dog is suspected, he should be firmly chained in a place where neither children nor dogs nor cats can get near him. Any one going to attend him should wear thick leather gloves, and proceed with great caution. When a dog snaps savagely at an imaginary object, it is almost a certain indication of madness; and when it exhibits a terror of fluids, it is confirmed hydrophobia. Some dogs exhibit a great dislike of musical sounds, and when this is the case they are too frequently made sport of. But it is a dangerous sport, as dogs have sometimes been driven mad by it.

2178. Mange in Dogs. — The mange is a contagious disease, which it is difficult to get rid of when once contracted. The best way is to apply to a veterinary chemist for an ointment, and to keep applying it for some time after the disease has disappeared, or it will break out again.

2179. Cats.-It is generally supposed that cats are more attached to places than to individuals, but this is an error. They obstinately cling to certain places, because it is there they expect to see the persons to whom they are attached. A cat will return to an empty house, and remain in it many weeks. But when at last she finds that the family does not return, she strays away, and if she chance then to find the family, she will abide with them. The same rules of feeding which apply to dogs apply also to cats. They should not be over-fed, nor too frequently. Cats are liable to the same diseases as dogs ; though they do not become ill so frequently. A little brimstone in their milk occasionally is a good preventive. The veterinary chemist will also prescribe for the serious diseases of cats.

2180. Choice of Friends.—Dr. Blair has said: "We should ever have it fixed in our memories, that by the character of those whom we choose for our friends our own character is likely to be formed, and will certainly be judged of by the world. We ought, therefore, to be slow and cautious in contracting intimacy; but when a virtuous friend ship is once established, we must ever consider it as a sacred engagement."

2181. Words.—Soft words soften the soul—angry words are fuel to the flame of wrath, and make it blaze more freely. Kind words make other people good-natured—cold words freeze people, and hot words scorch them, and bitter words make them bitter, and wrathful words make wrathful. There is such a rush of all other kinds of

words in our days, that it seems desirable to give kind words a chance among them. There are vain words, and idle words, and hasty words, and spiteful words, and profane words, and empty words, and profane words, and boisterous words, and warlike words. Kind words also produce their own image on men's souls, and a beautiful image it is. They smooth, and quiet, and confort the hearer. They shame him out of his sour, and morose, and unkind feelings. We have not yet begun to use kind words in such abundance as they ought to be used.

2182. Gossiping .- If you wish to cultivate a gossiping, meddling, censorious spirit in your children, be sure when they come home from church, a visit, or any other place where you do not accompany them, to ply them with questions concerning what everybody wore, how everybody looked, and what everybody said and did; and if you find anything in this to censure, always do it in their hearing. You may rest assured, if you pursue a course of this kind, they will not return to you unladen with intelligence; and rather than it should be uninteresting, they will by degrees learn to embellish, in such a manner as shall not fail to call forth remarks and expressions of wonder from you. You will, by this course, render the spirit of curiosity, which is so early visible is children, and which, if rightly directed, may be made the instrument of enriching and enlarging their minds, a vehicle of mischief which will serve only to narrow them.

2183. Rules of Conduct.— The following rules of conduct were drawn up by Mrs. Fry, who combined in her character and conduct all that is truly excellent in woman:

i. Never lose any time, --- I do not think that time lost which is spent in amusement or recreation some part of each day; but always be in the habit of being employed.

ii. Never err the least in truth.

iii. Never say an ill thing of a person when thou canst say a good

thing of him; not only speak charitably, but feel so.

iv. Never be irritable or unkind to anybody.

v. Never indulge thyself in luxuries that are not necessary.

vi. Do all things with consideration; and when thy path to act right is most difficult, feel confidence in that Power alone which is able to assist thee, and exert thy own powers as far as they go.

2184. The Female Temper. -No trait of character is more agreeable in a female than the possession of a sweet temper. Home can never be happy without it. It is like the flowers that spring up in our pathway, reviving and cheering us. Let a man go home at night, wearied and worn by the toils of the day, and how soothing is a word dictated by a good disposition! It is sunshine falling on his heart. He is happy, and the eares of life are forgotten. Λ sweet temper has a soothing influence over the minds of a whole family. Where it is found in the wife and mother, you observe a kindness and love predominating over the natural feelings of a bad heart. Smiles, kind words and looks, characterize the children, and peace and love have their dwelling there. Study, then, to acquire and maintain a sweet temper.

2185. Counsels for the Young. —i. Never be cast down by trifles. If a spider break his thread twenty times, he will mend it again as often.

ii. Make up your mind to do a thing, and you will do it.

iii. Fear not if a trouble comes upon you; keep up your spirits, though the day be a dark one. If the sun is going down, look up to the stars. If the earth is dark, keep your eye on heaven. With God's promises, a man or a child may be cheerful.

iv. Mind what you run after. Never be content with a bubble that will burst—firewood that will end in smoke and darkness. Get that which you can keep, and which is worth keeping.

302

v. Fight hard against a hasty temper. Anger will come, but resist it strongly. A fit of passion may give you cause to mourn all the days of your life.

vi. Never revenge an injury. If you have an enemy, act kindly to him, and make him your friend. You may not win him over at once, but try again. Let one kindness be followed by another, till you have compassed your end. By little and little, great things are completed; and repeated kindness will soften the heart of stone.

vii. Whatever you do, do it willingly. A boy that is whipped to school never learns his lessons well. A man who is compelled to work cares not how badly it is performed. He that pulls off his coat cheerfully, turns up his sleeves in earnest, and sings while he works, is the man of action.

2186. Advice to Young Ladies.

i. If you have blue eyes you need not languish : if black eyes, you need not stare.

ii. If you have pretty feet there is no occasion to wear short petiicoats: if you are doubtful as to that point, there can be no harm in letting the petiicoats be long.

iii. If you have good teeth, do not laugh in order to show then: if bad teeth do not laugh less than the occasion may warrant.

iv. If you have pretty hands and arms, you may play on the harp if you play well: if they are disposed to be clumsy, work tapestry.

v. If you have a bad voice, speak in a subdued tone : if you have the finest voice in the world, never speak in a high tone.

vi. If you dance well, dance but seldom; if ill, never dance at all.

vii. If you sing well, make no previous excuses: if indifferently, do not hesitate when you are asked, for few people are judges of singing, but every one is sensible of a desire to please.

viii. To preserve beauty, rise early. ix. To preserve esteem, be gentle. x. To obtain power, be condescending.

xi. To live happily, try to promote the happiness of others.

2187. Daughters.-Mothers who wish not only to discharge well their own duties in the domestic circle, but to train up their daughters for a later day to make happy and comfortable firesides for their families, should watch well, and guard well, the notions which they imbibe and with which they grow up. There will be many persons ready to fill their young heads with false and vain fancies. and there is so much always afloat in society opposed to duty and common sense, that if mothers do not watch well, their children may contract ideas very fatal to their future happiness and usefulness, and hold them till they grow into habits of thought or feeling. A wise mother will have her eyes open, and be ready for every emergency. A few words of common, downright practical sense, timely uttered by her, may be enough to counteract some foolish idea or belief put into her daughter's head by others, whilst if it be left unchecked, it may take such possession of the mind that it cannot be corrected at a later time. One false notion rife in the present age is the idea that women, unless compelled to it by absolute poverty, are out of place when engaged in domestic affairs. Now mothers should have a care lest their daughters get hold of this conviction as regard themselves-there is danger of it; the fashion of the day engenders it, and even the care that an affectionate family take to keep a girl, during the time of her education, free from other occupations than those of her tasks, or her recreations, may lead her to infer that the matters with which she is never asked to concern herself are, in fact, no concern to her, and that any attention she may ever bestow on them is not a matter of simple duty, but of grace, or concession, or stooping, Let mothers bring up on her part. their daughters from the first with the idea that in this world it is required to

304 WHEN FORTUNE SMILES, SHE OFTEN DESIGNS THE MOST MISCHIEF.

give as well as to receive, to minister as well as to enjoy : that every person is bound to be useful in his own sphere, and that a woman's first sphere is the house, and its concerns and demands. Once really imbued with this belief, a young girl will usually be anxious to learn all that her mother is disposed to teach, and will be proud and happy to aid in any domestic occupations assigned to her. These need never be made so heavy as to interfere with the peculiar duties or enjoyments of her age. If a mother wishes to see her daughter become a good, happy, and rational woman, never let there be contempt for domestic occupations, or suffer them to be deemed secondary.

2188. A Wife's Power.-The power of a wife for good or evil is irresistible. Home must be the seat of happiness, or it must be for ever unknown. A good wife is to a man wisdom, and courage, and strength, and endurance. A bad wife is confusion, weakness, discomfiture, and despair. No condition is hopeless where the wife possesses firmness, decision, and economy. There is no outward prosperity which can counteract indolence, extravagance, and folly at home. No spirit can long endure bad domestic influence. Man is strong, but his heart is not adamant. He delights in enterprise and action; but to sustain him he needs a tranquil mind, and a whole heart. He needs his moral force in the conflicts of the world. To recover his equanimity and composure, home must be to him a place of repose, of peace, of cheerfulness, of comfort; and his soul renews its strength again, and goes forth with fresh vigour to encounter the labour and troubles of life. But if at home he find no rest, and is there met with bad temper, sullenness, or gloom, or is assailed by discontent or complaint, hope vanishes, and he sinks into despair.

2189. Husband and Wife.— Being hints to each other for the good of both, as actually delivered at our own table :—

2190. Hints for Wives .- If your husband occasionally looks a little troubled when he comes home, do not say to him, with an alarmed countenance, "What ails you, my dear?" Don't bother him; he will tell you of his own accord, if need be. Be observant and quiet. Let him alone until he is inclined to talk; take up your book or your needlework pleasantly and cheerfully; and wait until he is inclined to be sociable. Don't let him ever find a shirt-button missing. A shirt-button being off a collar or wristband has frequently produced the first impatient word in married life.

2191. Hints for Husbands.-If your wife complain that young ladies of the present day are very forward, don't accuse her of jealousy. A little concern on her part only proves her love for you, and you may enjoy your triumph without saying a word. Don't evince your weakness either, by complaining of every trifling neglect. What though her knitting and crochet seem to absorb too large a share of her attention; depend upon it, that as her eyes watch the intertwinings of the threads, and the manœuvres of the needles, she is thinking of the events of byegone times, which entangled your two hearts in the network of love, whose meshes you can neither of you unravel or escape.

2192. Hints for Wives .- Never complain that your husband pores too much over the newspaper, to the exclusion of that pleasing converse which you formerly enjoyed with him. Don't hide the paper, but when the boy leaves it at the door, take it in pleasantly, and lay it down before him. Think what man would be without a newspaper, and how much good newspapers have done by exposing bad husbands and bad wives, by giving their errors to the eye of the public. When your husband is absent, instead of gossiping or looking into shop windows, sit down quictly, and look over that paper; run your eye over its home and foreign news; glance

rapidly at the accidents and casualties; carefully scan the leading articles; and at tea-time, when your husband again takes up the paper, make some brief remarks on what you have read, and, depend upon it, he will put it down again. If he has not read the information, he will hear it all from your lips, and when you have read, he will ask questions in his turn, and, gradually, you will get into as cosy a chat as you ever enjoyed; and you will soon discover that, rightly used, the newspaper is the wife's real friend, for it keeps the husband at home, and supplies capital topics for every-day table-talk.

2193. Hints for Husbands .- You can hardly imagine how refreshing it is to occasionally call up the recollection of your courting days. How tediously the hours rolled away prior to the appointed time of meeting; how swiftly they seemed to fly when you had met; how fond was the first greeting; how tender the last embrace; how vivid your dreams of future happiness, when, returning to your home, you felt yourself secure in the confessed love of the object of your warm affections ! Is your dream realised?-are you as happy as you expected ? Consider whether, as a husband, you are as fervent and constant as you were when a lover. Remember that the wife's claims to our unremitting regard, great before narriage, are now exalted to a much higher degree. She has left the world for you-the home of her childhood, the fireside of her parents, their watchful care and sweet intercourse have all been yielded up for you. Look, then, most jealously upon all that may tend to attract you from home, and to weaken that union upon which your temporal happiness mainly depends; and believe that in the solemn relationship of husband is to be found ene of the best guarantees for man's honour and happiness.

2194. Hints for Wives. — Perchance you think that your husband's disposition is much changed; that he is no longer the sweet-tempered, ardent lover he used to be. This may be a mistake. Consider his struggles with the world-his everlasting race with the busy competition of trade. What is it makes him so eager in the pursuit of gain-so energetic by day, so sleepless by night-but his love of home, wife, and children, and a dread that their respectability, according to the light in which he has conceived it, may be encroached upon by the strife of existence? This is the true secret of that silent care which preys upon the hearts of many men; and true it is, that when love is least apparent, it is nevertheless the active principle which animates the heart, though fears and disappointments make up a cloud which obscures the warmer element. As above the clouds there is glorious sunshine, while below are showers and gloom, so with the conduct of man behind the gloom of anxiety is a bright fountain of high and noble feeling. Think of this in those moments when clouds seem to lower upon your domestic peace, and, by tempering your conduct accordingly, the gloom will soon pass away, and warmth and brightness take its place

2195. Hints for Husbands.-Summer is the season of love and innocent enjoyment. What shall the husband do when summer returns to gladden the earth, and all who live upon it? Must he still pore over the calculations of the counting-house, or ceaselessly pursue the toils of the work-roomsparing no moment to taste the joys which Heaven measures out so liberally? No! Let him ask his wife once more to breathe with him the fresh air of heaven, and look upon the beauties of earth. The summers are few that they may dwell together; so let him not give them all to Mammon, but seek invigorating and healthrenewing recreation abroad, which shall make the hearts of each glow with emotions of renewed love.

2196. Hints for Wives. — "It was!" "It was not!" "It was!" 306 TRUTH IS A ROCK LARGE ENOUGH FOR ALL TO STAND UPON.

"It was not !" "Ah !" "Ha !"_ Now who's the wiser or the better for this contention for the last word? Does obstinacy establish superiority or elicit truth? Decidedly not! Woman has always been described as clamouring for the last word, and men, generally, have agreed in attributing this trait to her, and in censuring her for it. This being so, it remains for some one of the sex, by an exhibition of noble example, to aid in sweeping away the unpleasant imputation. The wife who will establish the rule of allowing her husband to have the last word, will achieve for herself and her sex a great moral vietory ! Is he right ?--- it were a great error to oppose him. Is he wrong? -he will soon discover it, and applaud the self-command which bore unvexed his pertinacity. And gradually there will spring up such a happy fusion of feelings and ideas, that there will be no "last word" to contend about, but a steady and unruffled flow of generous sentiment.

2197. Cider.-A beverage made from the juice of the apple, and for which sour and rough-tasted apples are generally preferred. The process of making cider varies in different localities, but in every case essentially consists of the collection of the fruit, and the expression and fermentation of the juice. The collection of the fruit should not be commenced before it has become sufficiently mature. The apples, after being gathered, are usually left for fourteen or fifteen days in a barn or loft to mellow, during which time the mucilage is decomposed, and alcohol and carbonic acid developed. The expression of the juice is the next step in cider-making. The apples are ground to a pulp in a mill, consisting of two fluted cylinders of hard wood or east iron working against each other. The pulp is afterwards put into coarse strong bags, and pressed with a heavy weight so as to squeeze out all the juice. This is then placed in large open tubs, and kept at a heat of about sixty degrees. After two or three days

for weak cider, and eight or ten days for strong cider, or as soon as the sediment has subsided, the liquor is drawn off into clean casks. The casks are then stored in a cellar, shaded barn, or other cool place, where a low and regular temperature can be insured, and are left to mature and ripen until the following spring. The refuse pulp may be given to pigs and store cattle.

2198. Bottling Cider.-Preparatory to bottling cider, it should always be examined, to see whether it is clear and sparkling. If not so, it should be elarified, and left for a fortnight. The night previous to bottling, the bung should be taken out of the cask, and the filled bottles should not be corked down until the day after; as, if this is done at once, many of the bottles will burst by keeping. The best corks should be used. Champagne bottles are the best for cider. When the cider is wanted for immediate use, or for consumption during the cooler season of the year, a small piece of lump sugar may be put into each bottle before cork-When intended for keeping, it ing it. should be stored in a cool cellar, when the quality will be greatly improved by age.

2199. Cider Champagne.— Cider, eighteen gallons; spirit, three pints; sugar, five pounds. Mix and let them rest for a fortnight, then fine with one pint of skimmed milk. Bottle in champagne bottles: when opened, it will be found to approach very nearly to genuine champagne.

2200. Properties of Cider.— Cider is a pleasant and refreshing beverage, and with persons in good health is not unwholesome when drunk in moderation. By persons suffering from indigestion, however, it should be carefully avoided; nor should it be drunk by persons when they are overheated, as it is apt to cause colic and other disagreeable symptoms. Persons who suffer from rheumatism, or have a tendency to it should not drink cider.

2201. Perry.-A beverage made

from pears. The fruit used for this purpose should contain a large proportion of sugar, and be likewise astringent, or the liquor from it will be acetous when it ceases to be saccharine. In the making of perry, the pears are pressed and ground in precisely the same manner as apples are in the making of cider. The method of fermenting perry is nearly the same as that for cider ; but the former does not afford the same indications as the latter by which the proper period of racking off may be known. The thick scum that collects on the surface of cider rarely appears in the juice of the pear, and during the time of the suspension of its fermentation, the excessive brightness of the former liquor is seldom seen in the latter; but when the fruit has been regularly ripe, its produce will generally become moderately clear and quiet in a few days after it is made, and it should then be drawn off from its grosser lees. In the after management of perry the process is the same as that of cider; but it does not so well bear situations where it is much exposed to change of temperature. In bottle it almost always retains its good qualities, and in that situation it is always advisable to put it, if it remain sound and perfect at the conclusion of the first succeeding summer.

2202. Servants.-There are frequent complaints in these days, that servants are bad, and dependents and aiding hands generally are bad. It may be so. But if it is so, what is the inference? In the working of the machine of society, class moves pretty much with class; that is, one class moves pretty much with its equals in the community (equals so far as social station is concerned), and apart from other classes, as much those below as those above itself ; but there is one grand exception to this general rule, and that is, in the case of domestic servants. The same holds, though in less degree, with assistants; and in less degree only; because in this last case, the difference of grade is slighter.

Domestic servants, and assistants in business and trade, come most closely and continually into contact with their employers; and they are about them from morning till night, and see them in every phase of character, in every style of humour, in every act of life. How powerful is the force of example! Rectitude is promoted, not only by precept but by example, and, so to speak, by contact it is increased more widely. Kindness is communicated in the same way. Virtue of every kind acts like an electric shock. Those who come under its influence imbibe its principles. The same with qualities and tempers that do no honour to our nature. If servants come to you bad, you may at least improve them ; possibly almost change their nature. Here follows, then, a receipt to that effect :- Receipt for obtaining good servants.—Let them observe in your conduct to others just the qualities and virtues that you would desire they should possess and practise as respects you. Be uniformly kind and gentle. If you reprove, do so with reason and with good temper. Be respectable, and you will be respected by them. Be kind, and you will meet kindness from them. Consider their interests, and they will consider yours. A friend in a servant is no contemplatie thing. Be to every servant a friend; and heartless, indeed, will be the servant who does not warm in love to you.

2203. Oyster Ketchup.—Take some fresh oysters; wash them in their own liquor, strain it, pound them in a marble mortar; to a pint of oysters add a pint of sherry; boil them up, and add an ounce of salt, two drachms of pounded mace, and one of eayenne; let it just boil up again, skim it, and rub it through a sieve; and when cold, bottle it, cork well, and seal it down.

2204. Walnut Ketchup.—Take two sieves of green walnut shells, put them into a tub, mix them up well with from two to three pounds of common salt, let them stand for six days, frequently beating and mashing them. By this time the shells become soft and

pulpy, then by banking the mass up on one side of the tub, and at the same time raising the tub on that side, the liquor will drain clear off to the other; then take that liquor out : the mashing and banking-up may be repeated as often as liquor is found. The quantity obtained will be about six quarts. When done, let it be simmered in an iron boiler as long as any scum arises ; then bruise a quarter of a pound of ginger, a quarter of a pound of allspice, two ounces of long pepper, and two ounces of cloves. Let it slowly boil for half an hour with the above ingredients; when bottled, let an equal quantity of the spice go into each bottle. Before corking, let the bottles be filled quite up : cork them tight, scal them over, and put them into a cool and dry place for one year before they are used.

2205. Essence of Mushrooms. —This delicate relish is made by sprinkling a little salt over either flap or button mushrooms: three hours after, mash them,—next day, strain off the liquor that will flow from them, put it into a stewpan, and boil it till it is reduced one half. It will not keep long, but is preferable to any of the ketchups containing spice, &c., to preserve them, which overpowers the flavour of the mushrooms. An artificial mushroom bed will supply these all the year round.

2206. Essence of Celery.— This is prepared by soaking for a fortnight half an ounce of the seeds of celery in a quarter of a pint of brandy. A few drops will flavour a pint of soup or broth equal to a head of celery.

2207. Tincture of Allspice —Bruised allspice, one ounce and a half; brandy, a pint. Steep for a fortnight, occasionally shaking, then pour off the clear liquor. This is excellent for many of the uses of allspice, such as making bishop, mulling wine, flavouring gravies, potted meats, &c.

2208. Horseradish Vinegar. —Pour a quart of best vinegar on three ounces of scraped horseradish, an ounce of minced shalot, and one drachm of cayenne; let it stand a week, and you will have an excellent relish for cold beef, salads, &c., costing but little Horseradish is in the highest perfection about November.

2209. Mint Vinegar.—Put into a wide-mouthed bottle, fresh nice clean mint leaves enough to fill it loosely; then fill up the bottle with good vinegar; and after it has been corked close for two or three weeks, pour it off clear into another bottle, and keep well corked for use. Serve with lamb when mint cannot be obtained.

2210. Cress Vinegar.-Dry and pound half an ounce of cress seed (such as is sown in the garden with mustard), pour upon it a quart of the best vinegar, let it steep for ten days, shaking it up every day. This is very strongly flavoured with cress, and is useful for salads, and as a sauce for cold meats, &c. Celery vinegar may be made in the same manner.

2011. Cheap and Good Vinegar.—To eight gallons of clear rain water, add three quarts of molasses; turn the mixture into a clean, tight cask, shake it well two or three times, and add three spoonfuls of good yeast; place the cask in a warm place, and in ten or fiftcen days add a sheet of common wrapping paper, smeared with molasses, and torn into narrow strips, and you will have good vinegar. The paper is necessary to form the "mother," or life of the vinegar.

2212. Cayenne Pepper. —Dr. Kitchiner says (in his excellent book, "The Cook's Oracle" *)—" Weadvise all who are fond of cayenne not to think it too much trouble to make it of English chilis, —there is no other way of being sure it is genuine, — and they will obtain a pepper of much finer flavour, without half the heat of the foreign. A hundred large chilis, costing only two shillings, will produce you about two ounces of cayenne, —so it is as cheap as the commonest cayenne. Four hundred chilis,

* London: Houlston & Sons.

308

when the stems were taken off, weighed half a pound; and when dried produced a quarter of a pound of cayenne pepper. The following is the way to make it: — Take away the stalks, and put the pods into a cullender; set them before the fire, — they will take full twelve hours to dry; — then put them into a mortar, with one-fourth their weight of salt, and pound them and rub them till they are as *fine as possible*, and put them into a well-stoppered bottle."

2213. Peas Powder. — Pound in a marble mortar half an ounce each of dried mint and sage, a drachm of celery seed, and a quarter of a drachm of cayenne pepper; rub them together through a fine sieve, this gives a very savoury relish to pea soup and even to gruel. A drachm of allspice, or black pepper, may be pounded with the above as an addition, or instead of the cayenne.

2214. Horseradish Powder. —The time to make this is during November and December: slice the radish the thickness of a shilling, and lay it to dry very gradually in a Dutch oven (a strong heat soon evaporates its flavour); when dry enough, pound it and bottle it.

2215. Curry Powder (a genuine Indian receipt).—Turmeric, coriander, black pepper, four ounces each; fcnugreek,three ounces; ginger, two ounces; cummin seed, ground rice, one ounce each; cayenne pepper, cardamums, half an ounce each.

2216. Another Curry Powder. - Coriander, twelve ounces; black pepper, six ounces; turmeric, four ounces and three-quarters; cummin seed, three ounces; cayenne, one ounce and a half; ground rice, one ounce; cardamums, half an ounce; cloves, quarter of an ounce.—It is best to have the above receipts prepared at a chemist's.

2217. Another Curry Powder. — Taketwoouncesof turmeric, six ounces of coriander seed, half an ounce of powdered ginger, two drachms of cinnamon, six drachms of cayenne pepper, four drachms of black pepper, one drachm of mace and cloves, powdered fine, two drachms of pimento, four drachms of nutmeg, and an ounce and a half of fennel seed; powder finely, mix, dry, and bottle for use.

2218. Another Curry Powder. —Take of coriander seed and turmeric, each six drachms; black pepper, four drachms; fennel seed and powdered ginger, each two drachms; cayenne pepper, half a drachm: powder finely, mix, dry, and bottle for use.

2219. True Indian Curry Powder.—Turmeric, four ounces; coriander seeds, eleven ounces; cayenne, half an ounce; black pepper, five ounces; pimento, two ounces; cloves, half an ounce; cinnamon, threeounces; ginger, two ounces; cummin seed, three ounces; shalots, one ounce. All these ingredients should be of a fine quality, and recently ground or powdered.

2220. Oyster Powder.-Open the oysters carefully, so as not to cut them, except in dividing the gristle which adheres to the shells. Put them into a mortar, and when you have got as many as you can conveniently pound at once, add salt in the proportion of about two drachms to a dozen oysters ; pound them, and rub them through the back of a hair sieve, dry them thoroughly, and put them into the mortar again. with as much flour as will convert them into a paste; roll this paste out several times, and lastly, flour it, and roll it out the thickness of half a crown, and cut it into pieces about one inch square ; lay them in a Dutch oven, where they will dry so gently as not to get burned ; turn them every half hour, and when they begin to dry, crumble them. They will take about four hours to dry. Pound them, sift them, and put them into dry bottles; cork and seal them. Three dozen of natives require seven ounces and a half of flour to make them into a paste weighing eleven ounces, which, when dried, is reduced to six and a half ounces. To make half a pint of sauce, put one ounce of butter into a stewpan with three drachms of ovster powder, and six tablespoonfuls of milk; set it on a slow fire, stir it till it boils,

and season it with salt. As a sauce, it is excellent for fish, fowls, or rump steaks. Sprinkled on bread and butter, it makes a good sandwich.

2221. AnchovyButter.—Scrape the skin from a dozen fine anchovies, take the flesh from the bones, pound it smooth in a mortar; rub through a hair sieve, put the anchovies into the mortar with three-quarters of a pound of fresh butter, a small quantity of cayenne, and a saltspoonful of grated nutmeg and mace; beat together until thoroughly blended. If to serve cold, mould the butter in small shapes, and turn it out. For preservation, press the butter into jars, and keep cool.

2222. Lobster Butter is made in the same manner as anchovy butter. A mixture of anchovy butter and lobster butter is considered excellent.

2223. Liver Sauce for Fish.— Boil the liver of the fish, and pound it in a mortar with a little flour, stir it into some broth, or some of the liquor the fish was boiled in, or melted butter, with some chopped parsley, a few grains of cayenne, and a little essence of anchory, soy, or ketchup;—give the whole a boil up, and rub it through a sizeve; a little lemon juice, or lemon cut in dice, may be added, if liked.

2224. Sauce for Fish.—Twentyfour anchovies, chopped; ten shalots; two ounces of horseradish, scraped; four blades of mace; one lemon, sliced; twelve cloves; one quarter of an ounce of black pepper, whole; one gill of the anchovy liquor; one quart of best vinegar; one quart of water. Let the whole simmer on the fire, in a covered saucepan, until reduced to one quart, strain, and bottle for use. If required for long keeping, add a quarter of an ounce of cayenne pepper.

2225. Apple Sauce.—Pare and core three good-sized baking apples, put them into a well-tinned pint saucepan, with two tablespoonfuls of cold water; cover the saucepan close, and set it on a trivet over a slow fire a couple of hours before dinner,—some apples will take a long time stewing, others will be ready in a quarter of an hour. When the apples are done enough pour off the water, let them stand a few minutes to get dry; then beat them up with a fork, with a bit of butter about as big as a nutmeg, and a teaspoonful of powdered sugar; some persons add lemon-peel, grated or minced fine,—or boil a small piece with the apples. Many persons are fond of apple sauce with cold pork.

2226. Grill Sauce.—To a quarter of a pint of gravy add half an ounce of butter and a dessertspoonful of flour, well rubbed together; the same of mushroom or walnut ketchup; a teaspoonful of lemon juice; half a teaspoonful of made mustard, and of minced capers; a small quantity of black pepper; a little lemon-peel grated very thin; a saltspoonful of essence of anchovies; a very small piece of minced shalot, and a little chili vinegar, or a few grains of cayenne; simmer together for a few minutes; pour a portion of it over the grill, and send up the remainder in a sauce-tureen.

2227. Tomato Sauce.—Twelve tomatoes, ripe and red; take off the stalk; cut in halves; put them in a stewpan with a capsicum, and two or three tablespoonfuls of beef gravy; set on a slow stove till properly melted; rub them through a sieve into a clean stewpan; add a little white pepper and salt, and let them simmer a few minutes.—French cooks add an onion or shalot, a clove or two, or a little tarragon vinegar.

2228. Beef Gravy Sauce (Or Brown Sauce for Regout, Game, Poultry, Fish, $\{c.\}$)—If you want gravy, put in a thick and well-tinned stewpan a thin slice of fat ham or bacon, or an ounce of butter, and a middling-sized onion; on this lay a pound of nice juicy gravy-beef (as the object in making gravy is to extract the nutritious qualities of the meat, it must be beaten so as to reduce the containing vessels, and scored to render the surface more susceptible to the action of the water); cover the stewpan, set

it on a slow fire; when the meat begins to brown, turn it about, and let it get slightly browned (but take gare it is not at all burnt): then your in a pint-and-a-half of boiling water, set the pan on the fire ;--when it boils, carefully catch the' scum, and then put in a crust of bread toasted brown (don't burn it), a sprig of winter savoury, or lemon thyme and parsley, a roll of thin-cut lemon peel, a dozen berries of allspice, and a dozen of black pepper; cover the stewpan close, let it stew very gently for about two hours, then strain it through a sieve into a basin. If you wish to thicken it, set a clean stewpan over a slow fire, with about an ounce of butter in it; when it is melted, dredge into it (by degrees) as much flour as will dry it up, stirring them intimately; when thoroughly mixed, pour in a little of the gravy,stir it well together, and add the remainder by degrees : set it over the fire, let it simmer gently for fifteen or twenty minutes longer, and skim off the fat, &c., as it rises: when it is about as thick as cream, squeeze it through a tamis or fine sieve, and you will have a fine rich brown sauce, at a very moderate expense, and without much trouble. Observe-If you wish to make it still more relishing-for poultry, you may pound the liver with a piece of butter, rub it through a sieve, and stir it into the sauce when you put in the thickening.

2229. Chutney .- One pound of salt, one pound of mustard seed, one pound of stoned raisins, one pound of brown sugar, twelve ounces of garlic, six ounces of cayenne pepper, two quarts of unripe gooseberries, two quarts of best vinegar. The mustard seed gently dried and bruised; the sugar made into a syrup with a pint of the vinegar; the gooseberries dried and boiled in a quart of the vinegar; the garlie to be well bruised in a mortar. When cold, gradually mix the whole in a large mortar, and with the remaining vinegar thoroughly amalgamate them. To be tied down close. The longer it is kept the better it will become.

2230. Wow Wow Sauce .-- Chop parsley leaves fine; take two or three pickled cucumbers, or walnuts, and divide into small squares, and set them by in readiness; put into a saucepan a piece of butter as big as an egg; when it is melted, stir into it a tablespoonful of fine flour, and half a pint of the broth of the beef; add a tablespoonful of vinegar, one of mushroom ketchup, a. port wine, or both, and a tablespoonful of made mustard; simmer together till it is as thick as you wish, put in the parsley and pickles to get warm, and pour it over the beef, or send it up in a sauce-tureen. This is excellent for stewed or boiled beef.

2231. Sage - t,nd - Onion, or Goose-Stuffing Sauce. —Chopvery fine an ounce of onion and half an ounce of green sage leaves, put them into a stewpan with four spoonfuls of water, cimmer gently for ten minutes, then put in a teaspoonful of pepper and salt, and one ounce of fine bread-crumbs; mix well together; then pour to it a quarter of a pint of broth, or gravy, or melted butter; stir well together, and simmer it a few minutes longer. This is an excellent relish for roast pork, poultry, geese or ducks, or green peas.

2232. Garnishes.—i. Parsley is themostuniversal garnish for all kinds of cold meat, poultry, fish, butter, cheese, and so forth. Horseradish is the garnish for roast beef, and for fish in general; for the latter, slices of lemon are sometimes laid alternately with the horseradish.

ii. Slices of lemon for boiled fowl, turkey, and fish, and for roast veal and calf's head.

iii. Carrot in slices for boiled beef, hot or cold.

iv. Barberries, fresh or preserved, for game.

v. Red beetroot sliced for cold meat, boiled beef, and salt fish.

vi. Fried smelts as garnish for turbot.

vii. Fried sausages or forcemeat balls are placed round turkey, capon, or fowl.

viii. Lobster coral and parsley round boiled fish.

ix. Fennel for mackerel and salmon, either fresh or pickled.

x. Currant jelly for game, also for custard or bread pudding.

xi. Seville orange or lemon in slices for wild ducks, widgeons, teal, and so forth.

xii. Mint, either with or without parsley, for roast lamb, either hot or cold.

xiii. Pickled gherkins, capers, or onions, for some kinds of boiled meat and stews.

2233. Relish for Chops, &c. —Pound fine an ounce of black pepper, and half an ounce of allspice, with an ounce of salt, and half an ounce of scraped horseradish, and the same of shalots, peeled and quartered; put these ingredients into a pint of mushroom ketchup, or walnut pickle, and let them steep for a fortnight, and then strain it. Observe.—A teaspoonful or two of this is generally an acceptable addition, mixed with the gravy usually sent up for chops and steaks; or added to thick melted butter.

2234. Mock Crab.—Take any required quantity of good fat mellow cheese, pound it well in a mortar, incorporating made mustard, salad oil, vinegar, pepper (cayenne is the best), and salt sufficient to season and render it about the consistence of the cream of a crab. Add and mix well half a pint or more of pickled shrimps, and serve in a crab-shell, or on a dish, garnished with slices of lemon.

2235. Female Dress.-It is well known that a loose and easy dress contributes much to give the sex the fine proportions of body that are observable in the Greeian statues, and which serve as models to our present artists, nature being too much disfigured among us to afford any such. The Greeks knew nothing of those ligatures and bandages with which our bodies are compressed. Their women were ignorant of the use of stays, by which ours distort their shape instead of displaying it. This practice, earried to excess as it is in England, is in bad taste. To behold a woman cut in two in the

Digitized by Microsoft®

middle, as if she were like a wasp, is as shocking to the eye as it is painful to the imagination. Such a deformity would be shocking in a naked figure ; wherefore, then, should it be esteemed a beauty in one that is dressed? Everything, that confines and lays nature under restraint is an instance of bad taste. This is as true in regard to the ornaments of the body as to the embellishments of the body as to the embellishments of the bind. Life, health, reason, and convenience ought to be taken first into consideration. Gracefulness cannot subsist without ease.

2236. How to take care of your Hat .-- i. Should you get caught in a shower, always remember to brush your hat well while wet. When dry, brush the glaze out, and gently iron it over with a smooth flat iron. ii. If your hat is vERY wet, or stained with sea water, get a basin of clean cold water, and a good stiff brush; wash it well all over, but be careful to keep the nap straight; brush it as dry as you can, then put it on a peg to dry. When dry, brush the glaze out, and gently iron it over as above. iii. Should you get a spot of grease on your hat, just drop one drop of benzine or sapine on the place, and then rub it briskly with a piece of eloth until out. iv. Should you be travelling, always tie your hat up in a handkerchief before putting it into your case ; this will save it from getting rubbed or damaged through the friction of the rail or steamboat. v. Never put your hat flat on the brim, as it will spoil its shape: but always hang it up on a peg. vi. Never put your hat, wet or dry, in front of the fire, as it will soften it, and throw it all out of shape. viii. Before putting your hat down, be careful to see if the place is free from spots of grease, beer, sugar, &c., as these things often spoil a good hat more than a twelvemonths' wear, and are often very difficult to remove. These simple rules will save a good hat for a very long time.

2237. French Folishes. - i.

Naphtha Polish. — Shell-lac, three pounds; wood naphtha, three quarts. Put the shell-lac in the naphtha and let it dissolve. ii. Spirit Polish.—Shelllac, two pounds; powdered mastic and sandarac, of each one ounce; copal varnish, half a pint; spirits of wine, one gallon. Digest in the cold till dissolved.

2238. French Polish for Boots and Shoes.—Mix together two pints of the best vinegar and one pint of soft water; stir into it a quarter of a pound of gkue, broken up, half a pound of logwood chips, a quarter of an ounce of finaly powdered indigo, a quarter of an ounce of the best soft soap, and a quarter of an ounce of isinglass. Put the mixture over the fire, and let it boil for ten minutes or more. Then strain the liquid, and bottle and cork it: when cold it is fit for use. Apply it with a clean sponge.

2239. To Polish Enamelled Leather.—Two pints of the best cream, one pint of linseed oil; make them each lukewarm, and then mix them well together. Having previously cleaned the shoe, &c., from dirt, rub it over with a sponge dipped in the mixture : then rub it with a soft dry cloth until a brilliant polish is produced.

2240. Boots and Shoes should be cleaned frequently, whether they are worn or not, and should never be left in a damp place, nor be put too near to the fire to dry. In cleaning them, be careful to brush the dirt from the seams, and not to scrape it off with a knife, or you may cut the leather. Let the hard brush do its work thoroughly well, and the polish will be all the brighter.

2241. Blacking. — Blacking is generally made with ivory black, treacle, linseed, or sweet oil, and oil of vitriol. The proportions vary in the different directions, and a variable quantity of water is added, as paste or liquid blacking is required; the mode of making being otherwise precisely the same.

2242. Liquid Blacking. - Ivory

black and treacie, of each, one pound ; sweet oil and oil of vitriol, of each, a quarter of a pound. Put the first three together until the oil is perfectly mixed or " killed ; " then add the oil of vitriol. diluted with three times its weight of water, and after standing three hours add one quart of water or sour beer. The ivory black must be very finely ground for liquid blacking, otherwise it settles rapidly. The oil of vitriol is powerfully corrosive when undiluted, but uniting with the lime of the ivory black, it is partly neutralized, and does not injure the leather, whilst it much improves the quality of the blacking.

2243. Paste Blacking. — Ivory black, two pounds; treacle, one pound; olive oil and oil of vitriol, of each, a quarter of a pound. Mix as before, adding only sufficient water to form into a paste.

2244. Eest Blacking for Boots and Shoes.—Ivory black, one ounce and a half; treacle, one ounce and a half; sperm oil, three drachms; strong oil of vitriol, three drachms; common vinegar, half a pint. Mix the ivory black, treacle, and vinegar together, then mix the sperm oil and oil of vitriol separately, and add them to the other mixture.

2245. Waterproofing for Boots and Shoes.—Linseed oil, one pint; oil of turpentine, or camphine, a quarter of a pint; yellow wax, a quarter of a pound; Burgundy pitch, a quarter of a pound. Melt together with a gentle heat, and when required for use, warm and well rub into the leather before a fire, or in the hot sun. The composition should be poured, when melted, into small gallipots, or tin boxes.

2246. To Render Shoes Waterproof.—Warm a little bees'-wax and mutton suet until it is liquid, and rub some of it slightly over the edges of the sole, where the stitches are.

2247. Directions for putting on Gutta-Percha Soles.—Dry the old sole, and rough it well with a rasp, after which, put on a thin coat of warm

313

solution of gutta percha with the finger, rub it well in ; let it dry, then hold it to the fire, and whilst warm, put on a second coat of solution thicker than the first; let it dry. Then take the gutta percha sole, and put it in hot water until it is soft ; take it out, wipe it, and hold the sole in one hand and the shoe in the other to the fire, and they will become sticky; immediately lay the sole on, beginning at the toe, and proceed gradually. In half an hour, take a knife and pare it. The solution should be warmed by putting as much as you want to use in a cup, and placing it in hot water, taking care that no water mixes with it.

2248. Boot Tops.—Clean boot tops with one ounce of white vitriol, and one ounce of oxalic acid dissolved in a quart of warm water. Apply with a clean sponge. Or, sour milk, one pint; gum arabic, half an ounce; juice of a lemon, white of an egg, and one ounce of vitriol, well mixed.

2249. Boot-top Liquid.— Oxalic acid and white vitriol, of each one ounce; water, one pint and a half. To be applied with a sponge to the leather, previously washed, and then wiped off again. This preparation is poisonous.

2250. Care of Gloves.— Nothing looks worse than shabby gloves; and, as they are expensive articles in dress, they require a little management. A good glove will outlast six cheap ones with care. Do not wear your best gloves at night, the heat of the gas, &c., gives a moisture to the hands, that spoils the gloves; do not wear them in very wet weather; as carrying umbrellas, and drops of rain, spoil them.

2251. To Clean Kid Gloves.— Make a strong lather with curd soap and warm water, in which steep a small piece of new flannel. Place the glove on a flat, clean, and unyielding surface —such as the bottom of a dish, and having thoroughly soaped the flannel (when squeezed from the lather), rub the kid till all dirt be removed, cleaning and re-soaping the flannel from time to time. Care must be taken to omit no part of the glove, by turning the fingers, &c. The glove must be dried in the sun, or before a moderate fire, and will present the appearance of old parchment. When quite dry, they must be gradually "pulled out," and will look new.

2252. To Clean French Kid Gloves.—Put the gloves on your hand and wash them, as if you were washing your hands, in some spirits of turpentine, until quite clean; then hang them up in a warm place, or where there is a current of air, and all smell of the turpentine will be removed.

2253. How to Wash Kid Gloves .- Have ready a little new milk in one saucer, and a piece of brown soap in another, and a clean cloth or towel folded three or four times. On the cloth, spread out the glove smooth and neat. Take a piece of flannel, dip it in the milk, then rub off a good quantity of soap to the wetted flannel. and commence to rub the glove downwards towards the fingers, holding it firmly with the left hand. Continue this process until the glove, if white, looks of a dingy yellow, though clean ; if coloured, till it looks dark and spoiled. Lay it to dry; and old gloves will soon look nearly new. They will be soft, glossy, smooth, well-shaped, and elastic.

2254. Preserving the Colour of Dresses .- The colours of merinos, mousseline-de-laines, ginghams, chintzes, printed lawns, &c., may be preserved by using water that is only milk warm; making a lather with white soap, before you put in the dress, instead of rubbing it on the material ; and stirring into a first and second tub of water a large tablespoonful of oxgall. The gall can be obtained from the butcher, and a bottle of it should always be kept in every house. No coloured articles should be allowed to remain long in the water. They must be washed fast, and then rinsed through two cold waters. In each rinsing water stir

a teaspoonful of vinegar, which will help to brighten the colours; and after rinsing, hang them out immediately. When ironing-dry (or still a little damp), bring them in ; have irons ready heated, and iron them at once-as it injures the colours to allow them to remain damp too long-or sprinkle and roll them up in a cover for ironing next day. If they cannot be conveniently ironed immediately, let them hang till they are quite dry, and then damp and fold them on the following day, a quarter of an hour before ironing. It is better not to do coloured dresses on the day of the general wash, but to give them a morning by themselves. They should only be undertaken in clear bright weather. If allowed to freeze, the colours will be irreparably injured. We need scarcely say that no coloured articles should ever be boiled or scalded. If you get from a shop a slip for testing the durability of colours, give it a fair trial by washing it as above; afterwards pinning it to the edge of a towel, and hanging it to dry. Some colours (especially pinks and light greens), though they may stand perfectly well in washing, will change as soon as a warm iron is applied to them ; the pink turning purplish, and the green bluish. No coloured article should be smoothed with a hot iron.

2255. To Renovate Silks.— Sponge faded silks with warm water and soap, then rub them with a dry cloth on a flat board; afterwards iron them on the *inside* with a smoothing iron. Old black silks may be improved by sponging with spirits; in this case, the ironing may be done on the right side, thin paper being spread over to prevent glazing.

2256. Black Silk Reviver.— Boil logwood in water for half an hour ; then simmer the silk half an hour ; take it out, and put into the dye a little blue vitriol, or green copperas ; cool it, and simmer the silk for half an hour. Or, boil a handful of fig-leaves in two quarts of water until it is reduced to one pint; squeeze the leaves, and bottle the liquor for use. When wanted, sponge the silk with this preparation.

2257. Restoring Colour to Silk.—When the colour has been taken from silk by acids, it may be restored by applying to the spot a little hart'shorn, or sal volatile.

2258. To Remove Water Stains from Black Crape .- When a drop of water falls on a black crape veil or collar, it leaves a conspicuous white mark. To obliterate this, spread the crape on a table (laying on it a large book or a paper-weight to keep it steady), and place underneath the stain a piece of old black silk. With a large camel's-hair brush dipped in common ink go over the stain, and then wipe off the ink with a small piece of old soft silk. It will dry at once, and the white mark will be seen no more.

2259. To Remove Stains from Mourning Dresses.—Boil a handful of fig-leaves in two quarts of water until reduced to a pint. Bombazines, crape, cloth, &c., need only be rubbed with a sponge dipped in this liquor, and the stains will be instantly removed.

2260. Wax may be taken out of cloth by holding a red hot iron within an inch or two of the marks, and afterwards rubbing them with a soft clean rag.

2261. Grease Spots from Silk. —Upon a deal table lay a piece of woollen cloth or baize, upon which lay smoothly the part stained, with the right side downwards. Having spread a piece of brown paper on the top, apply a flat iron just hot enough to scorch the paper. About five or eight seconds is usually sufficient. Then rub the stained part briskly with a piece of whity-brown paper.

2262. Liquid for Preserving Furs from Moth.—Warm water, one pint; corrosive sublimate, twelve grains. If washed with this, and afterwards dried, furs are safe from moth. Care should be taken to label the liquid—*Poison*.

2263. When Velvet gets Crushed from pressure, hold the parts over a basin of *hot* water, with the lining of the article next the water; the pile will soon rise, and assume its original beauty.

2264. Worsted and Lambs'-Wool Stockings should never be mended with worsted or lambs'-wool, because; the latter being new, it shrinks more than the stockings, and draws them up till the toes become short and narrow, and the heels have no shape left.

2265. All Flannels should be soaked before they are made up, first in cold, then in hot water, in order to shrink them.

2266. Flannel should always be washed with white soap, and in warm but not boiling water.

2267. Brewing .- The best time of the year for brewing is the autumn. The spring is also suitable, but less so. It is a great object to secure a moderate temperature for the cooling of the worts, and to insure gradual fermentation. To those who wish to enter upon the practice, without any previous knowledge, we would advise their calling in the aid of some one practically acquainted with the process for the first operation. By so doing they will save a great deal of trouble, disappointment, and expense. In all places, town or country, there are persons who have worked in brewing establishments, or in gentlemen's families where they have superintended the operations of the brew-house, and the aid of such persons would be valuable. With such assistance, the following receipts will be of importance, since many who are able to go through the manipulations of brewing are unaware of the proper proportions to employ :--

2268. Ale.—Take three bushels of malt, three pounds of hops, fifty-two gallons of water, for two workings. Or, —malt, two bushels and a half; sugar, three pounds; hops, three pounds; coriander seeds, one ounce; capsicum, a drachm. Thirty-six gallons. This gives a pleasant ale, with a good body.

2269. Amber Ale.-Three bushels

of amber malt, three quarters of a bushel of pale amber malt, two pounds of hops, a tablespoonful of salt. Three mashes, forty to fifty gallons. Skim, and fine with isinglass.

2270. Burton Ale.—One quarter of pale malt, eight pounds and a half pale hops; mash three times. Work the first mash at 170°, second at 176°, third at 150°. Boil the first wort by itself; when boiling add three pounds of honey, a pound and a half of coriander seeds, one ounce of salt. Mix the worts when boiled, cool to 61°, set to work with a pint and a half of yeast. As soon as the liquor gets yeasty, skim the head half off; rouse the rest with another pint and a half of yeast, three quarters of an ounce of bay salt, and a quarter of a pound of malt or bean This makes a hogshead. flour.

2271. Edinburgh Ale.—Mash two barrels per quarter, at 183°; mash for three quarters of an hour; let it stand one hour, and allow half an hour to run off. Or, mash one barrel per quarter, at 190°; mash three quarters of an hour, let it stand three quarters of an hour, and tap.

2272. Porter.-Brown amber and pale malt, in equal quantities; turn them into the mash-tub. Turn on the first liquor at 165°; mash one hour, then coat the whole with dry malt. In one hour set the tap. Mix ten pounds of brown hops to a quarter of malt, half old, half new; boil the first wort briskly with the hops for three quarters of an hour, after putting into the copper one pound and a half of sugar, and one pound and a half of extract of liquorice to the barrel, turn it into coolers, rousing the wort the while. Turn on the second liquor at 174°, set tap again in an hour. The second wort having run off, turn on again at 145°; mash an hour, and stand an hour; boil the second wort with the same hops for one hour. Turn into the coolers, and let into the tub at 64°, mixing the yeast as it comes down. Cleanse the second day at 80°, previously adding a mixture of flour and salt, and rousing well.

2273. Wines from Rhubarb, Unripe Grapes, Currants, Gooseberries, &c.-The whole art of wine-making consists in the proper management of the fermenting process; the same quantity of fruit, whether it be rhubarb, currants, gooseberries unripe grapes, leaves, tops, and tendrils, water, and sugar, will produce two different kinds of wine, by varying the process of fermentation only-that is, a dry wine like sherry, or a brisk beverage like champagne; but neither rhubarb, currants, nor gooseberries will produce a wine with the true champagne flavour; it is to be obtained only from the fruit of the grape, ripe or unripe, its leaves, tops, The following receipt and tendrils. will do for rhubarb, or any of the above-mentioned fruits.

2274. English Champagne. -Take fifty pounds of rhubarb and thirty-seven pounds of fine moist sugar. Provide a tub that will hold from fifteen to twenty gallons, taking care that it has a hole for a tap near the bottom. In this tub bruise the rhubarb; when done, add four gallons of water; let the whole be well stirred together; cover the tub with a cloth or blanket, and let the materials stand for twenty-four hours; then draw off the liquor through the tap; add one or two more gallons of water to the pulp, let it be well stirred. and then allowed to remain an hour or two to settle, then draw off; mix the two liquors together, and in it dissolve the sugar. Let the tub be made clean. and return the liquor to it, cover it with a blanket, and place it in a room the temperature of which is not below 60° Fahr.; here it is to remain for twentyfour, forty-eight, or more hours, until there is an appearance of fermentation having begun, when it should be drawn off into the ten-gallon cask, as fine as possible, which cask must be filled up to the bung-hole with water, if there is not liquor enough; let it lean to one side a little, that it may discharge itself; if there is any liquor left in the tub not quite fine, pass it through flannel, and

fill up with that instead of water. As the fermentation proceeds and the liquor diminishes, it must be filled up daily, to encourage the fermentation, for ten or twelve days ; it then becomes more moderate, when the bung should be put in, and a gimlet hole made at the side of it, fitted with a spile; this spile should be taken out every two or three days, according to the state of the fermentation, for eight or ten days, to allow some of the carbonic acid gas to escape. When this state is passed, the cask may be kept full by pouring a little liquor in at the vent-hole once a week or ten days, for three or four weeks. This operation is performed at long intervals, of a month or more. till the end of December, when on a fine frosty day it should be drawn off from the lees as fine as possible; and the turbid part passed through flannel. Make the cask clean, return the liquor to it, with one drachm of isinglass (pure) dissolved in a little water ; stir the whole together, and put the bung Choose a clear dry day in in firmly. March for bottling. The bottles should be champagne bottles-common wine bottles are not strong enough; secure the corks in a proper manner with wire, &c. The liquor is generally made up to two or three pints over the ten gallons, which is bottled for the purpose of filling the cask as it is wanted. The wine contains spirit enough without the addition of brandy, which spoils all wines; a proper fermentation producing spirit enough. The way to obtain a dry wine from these materials is to keep the cask constantly filled up to the bung-hole, daily or every other day, as long as any fermentation is perceptible by applying the ear near to the hole; the bung may then be put in lightly for a time, before finally fixing it; it may be racked off on a fine day in December, and fined with isinglass as above directed, and bottled in March.

2275. Parsnip Wine. — Take fifteen pounds of sliced parsnips, and boil until quite soft in five gallons of

water; squeeze the liquor well out of them, run it through a sieve, and add three pounds of coarse lump sugar to every gallon of liquor. Boil the whole for three quarters of an hour. When it is nearly cold, add a little yeast on toast. Let it remain in a tub for ten days, stirring it from the bottom every day; then put it into a cask, in which it should remain for a year. As it works over, fill it up every day.

2276. Turnip Wine.— Take a large number of turnips, pare and slice them; then place in a cider-press, and obtain all the juice you can. To every gallon of juice add three pounds of lump sugar, and half a pint of brandy. Pour the liquor into a cask, and when it has done working, bung it close for three months, and draw off into another cask. When it is fine, bottle, and cork well.

2277. Blackberry Wine. -Gather the fruit when ripe, on a dry day. Put into a vessel, with the head out, and a tap fitted near the bottom; pour on boiling water to cover it. Mash the berries with your hands, and let them stand covered till the pulp rises to the top and forms a crust, in three or four days. Then draw off the fluid into another vessel, and to every gallon add one pound of sugar; mix well, and put it into a cask, to work for a week or ten days, and throw off any remaining lees, keeping the cask well filled, particularly at the commencement. When the working has ceased, bung it down; after six to twelve months it may be bottled.

2278. Black or White Elderberry Wine.— Gather the berries ripe and dry, pick them, bruise them with your hands, and strain them. Set the liquor by in glazed earthen vessels for twelve hours, to settle ; put to every pint of juice a pint and a half of water, and to every gallon of this liquor three pounds of good moist sugar; set in a kettle over the fire, and when it is ready to boil, clarify it with the white of four or five eggs ; let it boil one hour, and when it is almost cold, work it with strong ale yeast, and tun it, filling up the vessel from time to time with the same liquor, saved on purpose, as it sinks by working. In a month's time, if the vessel holds about eight gallons, it will be fine and fit to bottle, and after bottling, will be fit to drink in twelve months.

2279. Arrack (Imitation).— Dissolve two scruples of flowers of benjamin in a quart of good rum, and it will impart to the spirit the fragrance of arrack,

2280. Devonshire Junket.— Put warm milk into a bowl, turn it with a little rennet, then add some scalded cream, sugar, and cinnamon on the top, without breaking the curd.

2281. A Nightcap for Travellers .- Take your pocket handkerchief, and laying it out the full square, double down one-third over the other part. Then raise the whole and turn it over, so that the third folded down shall now be underneath. Take hold of one of the folded corners, and draw its point towards the centre ; then do the same with the other, as in making a cocked-hat, or a boat, of paper. Then take hold of the two remaining corners, and twisting the hem of the handkerchief, continue to roll it until it meets the double corners brought to the centre, and catches them up a little. Lift the whole, and you will see the form of a cap, which, when applied to the head, will cover the head and ears, and, being tied under the chin, will not come off. Very little practice will enable you to regulate the size of the folds so as to fit the head.

2282. Scotch Punch, or Whisky Toddy.—Pour about a wineglassful of boiling water into a half-pint tumbler, and sweeten according to taste. Stir well up, then put in a wineglassful of whisky, and add a wineglassful and a half more boiling water. Be sure the water is boiling. Never put lemon into toddy. The two in combination, in almost every instance, produce acidity in the stomach. If possible, store your whisky in the wood, not in bottles, as keeping it in the cask mellows it, and dissipates the coarser particles.

2283. Athol Brose.—Put a wineglassful of whisky into a half-pint tumbler; sweeten with a large teaspoonful of honey, and fill up with milk that has been *nearly* brought to boiling over a clear fire. Remember that "milk boiled is milk spoiled."

2284. Buttered Rum.—Put a wincglassful of good rum into a halfpint tumbler, with a lump or two of sugar and a piece of butter the size of a filbert. Fill up with *boiling* water. This is excellent for hoarseness and husky condition of the throat.

2285. Raspberry Vinegar.-Put a pound of very fine ripe raspberries in a bowl, bruise them well, and pour upon them a quart of the best white wine vinegar; next day strain the liquor on a pound of fresh ripe raspberries; bruise them also, and the following day do the same, but do not squeeze the fruit, or it will make it ferment; only drain the liquor as dry as you can from it. Finally, pass it through a canvas bag, previously wet with the vinegar, to prevent waste. Put the juice into a stone jar, with a pound of sugar, broken into lumps, to every pint of juice ; stir, and when melted, put the jar into a pan of water; let it simmer, and skim it; let it cool, then bottle it; when cold it will be fine, and thick, like strained honey, newly prepared.

2286. Ginger Beer .- The fellowing receipt is taken from the celebrated treatise of Dr. Pereira on Diet. The honey gives the beverage a peculiar softness, and from not being fermented with yeast, it is less violent in its action when opened, but requires to be kept a somewhat longer time before use. White sugar, five pounds; lemon juice, one quarter of a pint; honey, one quarter of a pound; ginger, bruised, five ounces; water, four gallons and a half. Boil the ginger in three quarts of the water for half an hour, then add the sugar, lemon juice and honey, with the remainder of the water, and strain through a cloth; when cold add a

quarter of the white of an egg, and a small teaspoonful of essence of lemon; let the whole stand four days, and bottle; it will keep for many months. This quantity will make 100 hottles.

2287. Ginger-beer Powders. - Blue paper ; Carbonate of soda, thirty grains ; powdered ginger, five grains; ground white sugar, one drachm to one drachm and a half; essence of lemon, one Add the essence to the sugar, drop. then the other ingredients. A quantity should be mixed and divided, as recommended for Seidlitz powders .- White paper ; Tartaric acid, thirty grains. Directions .- Dissolve the contents of the blue paper in water; stir in the contents of the white paper, and drink during effervescence. Ginger-beer powders do not meet with such general acceptation as lemon and kali, the powdered ginger rendering the liquid slightly turbid.

2288. Lemonade. — Powdered sugar, four pounds; citric or tartaric acid, one ounce; essence of lemon, two drachms; mix well. Two or three teaspoonfuls make a very sweet and agreeable glass of extemporaneous lemonade.

2289. Milk Lemonade.—Dissolve three quarters of a pound of loaf sugar in one pint of boiling water, and mix with them one gill of lemon juice, and one gill of sherry, then add three gills of cold milk. Stir the whole well together, and strain it.

2290. Champagne Lemonade, composed of two bottles of champagne, one bottle of seltzer water, three pomegranates, threelemons, and of sugar sufficit, is a princely beverage in hot weather; only care must be taken that perspiration is not hereby too much encouraged.

2291. Summer Champagne. —To four parts of seltzer water add one of Moselle wine (or hock), and put a teaspoonful of powdered sugar into a wineglassful of this mixture; an effervescence takes place, and the result is a sort of champagne, which is me e wholesome in hot we ther than the genuine wine known by that name.

2292. Lemon and Kali, or Cherbet .- Large quantities of this wholesome and refreshing preparation re manufactured and consumed every summer: it is sold in bottles, and also as a beverag, made by dissolving a large teaspoonful in a tumbler twothirds filled with water. The ingrelients are-ground white sugar, half a pound: tartaric acid and carbonate of soda, of each a quarter of a pound; essence of lemon, forty drops. All the powders should be well dried; add the essence to the sugar, then the other powders; stir all together, and mix by passing twice through a hair sieve. Must be kept in tightly-corked b atles, into which a damp spoon must not The sugar must be be inserted. ground, or very finely pulverized, in a pestle and mortar. The powdered sugar sold for icing cakes will do.

2293. Soda Water Powders. —One pound of carbonate of soda, and thirteen and a half ounces of tartaric acid, supply the materials for 256 powders of each sort. Put into blue papers thirty grains of carbonate of soda, and into white papers twentyfive grains of tartaric acid. Directions. —Dissolve the contents of the blue paper in half a tumbler of water, stir in the other powder, and drink during effervoscence. Soda powders furnish a saline beverage which is very slightly laxative, and well calculated to allay the thirst in hot weather.

Scidlitz Powders.-2294.Seidlitz powders are usually put up in two papers. The larger blue paper contains tartarized soda (also eilled Rochelle salt) two drachms, and carbonate of soda two scruples; in practice it will be found more convenient to mix the two materials in larger quantity by passing them twice through a sieve, and then divide the mixture either by weight or measure, than to make each powder separately. One pound of tartarized soda, and five ounces and a half of carbonate of soda, will make sixty powders. The smaller powder, usually put up in white paper, consists of tartaric

acid, half a drachm. Directions for Use.—Dissolve the contents of blue paper in half a tumbler of cold water, stir in the other powder, and dink during effervescence. (See par. 2291.)

2295. Economy of Tea.—A given quantity of tea is similar to malt—only imparting strength to a given quantity of water, therefore any additional quantity is waste. Two small teaspoonfuls of good black tea, and one three parts full of green, is sufficient to make three teacupfuls agreeable, the water being put in, in a boiling state, at once; a second addition of water gives a vapid flavour to tea.

2296. In Preparing Tea a good economist will be careful to have the best water, that is, the softest and least impregnated with foreign mixture; for if tea be infused in hard and in soft water, the latter will always yield the greatest quantity of the tannin matter, and will strike the deepest black with sulphate of iron in solution.

2297. Tea -making. — Dr. Kitchiner recommends that all the water necessary should be poured in at once, as the second drawing is bad. When much tea is wanted, it is better to have two tea-pots instead of two drawings.

2298. Another Method.—The water should be fresh boiled, not exhausted by long boiling. Scald the teapot and empty it; then put in as much water as necessary for the first cups; put the tea on it as in brewing, and close the lid as quickly as possible. Let it stand three minutes and a half, or, if the quantity be large, four minutes, then fill the cups. This is greatly superior to the ordinary method, the aroma being preserved instead of escaping with the steam, as it does when the water is poured on the tea.

. One pound of tarfive ounces and a half oda, will make sixty naller powder, usually per, consists of tartaric 2299. Substitute for Cream in Tea or Coffee.--Beat the white of an egg to a froth, put to it a very small lump of butter, and mix well. Then stir it in gradually, so that it

320

PERSEVERANCE IS THE BRIDGE BY WHICH DIFFICULTY IS OVERCOME 321

may not curdle. If perfectly mixed, it will be an excellent substitute for cream.

2300. In making Coffee, observe that the broader the bottom and the smaller the top of the vessel, the better the coffee will be.

2301. Turkish Mode of Making Coffee.-The Turkish way of making coffee produces a very dif. ferent result from that to which we are accustomed. A small conical saucepin something like our beer-warmer, with a long handle, and calculated to hold about two tablespoonfuls of water, is the vessel used. The fresh roasted berry is pounded, not ground, and about a dessertspoonful is put into the minute boiler; it is then nearly filled with water, and thrust among the embers. A few seconds suffice to make it boil, and the decoction, grounds and all, is poured out into a small cup, which fits into a brass socket, much like the cup of an acorn, and holding the china cup as that does the acorn itself. The Turks seem to drink this decoction boiling, and swallow the grounds with the liquid. We allow it to remain a minute, in order to leave the sediment at the bottom. It is always taken plain; sugar or cream would be thought to spoil it; and Europeans, after a little practice, are said to prefer it to the clear infusion druck in France. In every hut these coffee boilers may be seen suspended, and the means for pounding the reasted berry are always at hand.

2302. Coffee Milk.—(FOR THE SIGK-ROOM.)—Boil a dessertspoonful of ground coffee, in nearly a pint of milk, a quarter of an hour, then put into it a shaving or two of isinglass, and clearit; letit boil a few minutes, and set it by the side of the fire to clarify. This is a very fine breakfast beverage; but it should be sweetened with sugar of a good quality.

2303. Iceland Moss Chocolate (FOR THE SIGN-ROOM).—Iceland moss has been in the highest repute on the Continent as the most efficacious remedy in incipient pulmonary complaints; combined with chocolate, it will be found a nutritious article of diet, and may be taken as a morning and evening beverage. Directions.— Mix a teaspoonful of the chocolate with a teaspoonful of boiling water or milk, stirring it constantly until it is completely dissolved.

2304. Alum Whey.—A pint of cow's milk boiled with two drachms of alum, until a curd is formed. Then strain off the liquor, and add spirit of nutmeg, two ounces; syrup of cloves, an ounce. It is useful in diabetes, and in uterine fluxes, &c.

2305. Barley Water. — Pearl barley, two ounces; wash till freed from dust, in cold water. Boil in a quart of water a few minutes, strain off the liquor, and throw it away. Then boil the barley in four pints and a-half of water, until it is reduced one half.

2306. Agreeable Effervescent Drink for Heartburn, &c.— Orange juice (of one orange), water, and lump sugar to flavour, and in proportion to acidity of orange, bicarbonate of soda about half a teaspoonful. Mix orange juice, water, and sugar together in a tumbler, then put in the soda, stir, and the effervescence ensues.

2307. Apple Water.— A tart apple well baked and mashed, on which pour a pint of boiling water. Beat up, cool, and strain. Add sugar if desired. Cooling drink for sick persons.

2308. Tincture of Lemon Peel.—A very easy and economical way of obtaining and preserving the flavour of lemon peel, is to fill a widemouthed pint bottle half full of brandy, or proof spirit; and when you use a lemon pare the rind off very thin, and put it into the brandy, &c. : in a fortnight it will impregnate the spirit with the flavour very strongly.

2309. Camomile Tea. — One ounce of the flowers to a quart of water boiling. Simmer for fifteen minutes and strain. Emetic when taken warm; tonic when cold. *Dose*, from a wineglassful to a breakfast cup.

2310. Borax and its Uses. The utility of borax for medicinal purposes, such as relieving soreness of the throat, and for the cure of thrush in young children, has long been known, but it is only in the present day that its good qualities as an antiseptic have become known, and its use in every kind of domestic work, in the laundry, in the garden, vinery, and greenhouse, and even for the toilet, under various forms and in different preparations bearing the general name of "Patent Californian Borax," specially prepared for all personal and domestic purposes, has been promoted by its production in small packets, varying in price from 1d. to 6d., which may be purchased of almost any chemist, oilman, grocer, or dealer, throughout the world.

2311. Its Antiseptic Qualities.-The Patent Borax, which consists of a combination of boron and sodium, acts in a marvellous manner as an arrester of decay, and as such is useful for the preservation of meat, milk, butter, and all articles of animal food liable to taint and decay, especially in hot weather. When infused in small quantities in water, it preserves and softens it for drinking, cooking, washing, and all household purposes; it whitens linen and cleanses it far better than soda, it kills harmful insect life, though perfectly harmless to human beings and domestic animals; it cleanses and heals ulcers, restering wounds, sore throat, &c.; is useful in the nursery for washing the heads of children, cleans sponges, destroys unpleasant and unwholesome smells, and is beneficial to teeth and gums when used as a tooth-powder, or put in water used for washing the teeth.

2312. Borax as a Disinfectant.— Alvne or dissolved in water, and used freely to pour down closets, sinks, &c., it removes all noisome smells, acting as a purifier, and rendering even impure water wholesome. It should be used frequently where sewer gas is suspected.

2313. Borax for Cleansing Pur-

poses. — A solution Patent in hot water, allowed to cool, is useful for washing any kind of glass or china, imparting a lustre and brightness to them that they never exhibit when washed in the ordinary way. When it is put into water used for washing floors it destroys all vermin with which the solution comes in contact.

2314. Borax as a Vermin Killer. —When spriukled in the form of powder on places infested with insects, black beetles, &c., these troublesome pests will soon isappear.

2315. Its Use in Cleansing Marble. —Sprinkle some botax on the marble wherever it is stained or soiled, and then wash the marble with hot water and a little borax soap puwder, applied with a soit flannel.

2316. Borax in Cookery.—A few grains added to the tea before the water is poured on it, greatly improves the flavour of the infusion. When used intsead of soda, or carbonate of soda, in cooking vegetables, such as greens, peas, beans, &c., it improves their flavour, preserves their colour, and renders them tender. Vegetables, eaten in an uncooked state, as salad, are rendered more crisp and of better flavour, by steeping them for a short time before they are brought to table in a solution of borax.

2317. Borax as a Preservative of Meat, &c.-Meat may be preserved, and taint removed by soaking it for a short time in a solution of Patent Californian Borax, or by sprinkling it with the dry powder. Game, poultry, hams, bacon, and all kinds of meat may be thus preserved. Milk cans should be washed with the solution, and milk itself may be preserved and kept sweet for some time by adding to each quart about half a thimbleful of this prepared borax dissolved in a tablespoonful of hot water. Butter may also be preserved by washing it in a solution of borax, or sprinkling the powder over it, or the cloths in which it is wrapped.

2318. Borax in the Laundry .-

For washing add a threepenny packet to every ten gallons of hot water used; let the clothes soak all night in the solution ; in the morning give them a slight boil, adding a little more Patent Borax, if they be very greasy By this means the clothes or dirty. are rendered whiter, soap is saved, and the hands are uninjured. It acts, moreover, as a disinfectant, if the clothes have been taken from the bed or person of anyone who is suffering from any infectious disorder. Flannels are rendered softer, and the appearance of lace, fine articles, coloured prints, soiled ribbons, &c., greatly improved by washing them in this solution. teaspoonful to each pint of starch, when hot, will add to the stiffness and gloss of linen when ironed.

2319. To Revive Black Lace.— Lay the lace on a piece of clean smooth board, and moisten it all over with a piece of black silk dipped in a solution of a teaspoonful of Patent Borax to a pint of warm water. Iron while damp, after covering the lace with a piece of black silk or cloth.

2320. Borax for the Toilet .- As a wash for the mouth add half a teaspoonful of spirits of camphor, and a teaspoonful of tincture of myrrh to a pint of hot water, in which a penny packet of Patent Borax has been dissolved, and use a wineglassful of this mixture in half a tumbler of water, when brushing the teeth. When the mouth is washed out with this solution, it removes the smell of tobacco and any unpleasant odour arising from decayed teeth. Camphorated chalk dentrifice is improved as a tooth powder by the addition of a little powdered borax. For washing hair brushes, sponges, etc., a solution of a small packet in a pint of hot water should be used.

2321. Borax in the Nursery.—A little borax added to water for bathing infants and children has a beneficial affect on the skin. For cleaning the hair and removing scurf or dandriff wash the head with a solution of a small packet of borax in a pint of hot water, after which the head should bo rinsed with cold water, and carefully dried. This wash may be improved by the addition of half an ounce of rosemary spirit sold by any chemist.

2322. Borax in the Garden .- A solution made by dissolving borax in hot water in the proportion of a penny packet of the former to a pint of the latter, will kill the green fly on roses, and other plants. A weaker solution may be used for syringing the plants. When applied to the stems of fruit trees, and other trees, it destrovs all insects in and about the bark, and clears the blight on apple trees. For these purposes the solution should be applied with a brush. For washing the shelves, boards, and woodwork of greenhouses, the solution is especially valuable, and when used for syringing vines in the proportion of a pint of the solution to ten gallons of water, and half a pound of borax dry soap, as soon as the grapes have been thinned, it will keep them free from red spider and all other insects.

2323. In all cases of Fever or infectious diseases, it should be freely used in the room by dusting the dry powder over floors, carpets, mats, &c. (it will not injure the finest fabrics), and by placing in dishes or other vehicles. into which hot water should be poured. It has no smell, but quickly removes all smells. In cases of death it is most valuable; the corpse may be kept perfectly sweet by merely dusting into ears, nose, mouth, under arm-pits, fect, &c., or when any moisture exudes. It will preserve features and skin fresh as in life for many weeks, and keep the corpse free from decomposition.

2324. Vaseline.—What it is. —This indispensable household requisite is a product of petroleum, from which it is obtained by an elaborate system of filtration, without the addition or aid of any chemical whatever. The substance thus produced, to which the name of "Vaseline" has been given, is in the form of a lemon-coloured jelly, completely

devoid of either smell or taste, and of exquisite softness and smoothness to the touch. This jelly, which is one of the finest emollients known, and is possessed of healing and other medicinal properties, forms the basis of many preparations which are now widely used all the world over.

2325. Vaseline for Medicinal Use .- The pure jelly itself, without any addition, is an invaluable family remedy for burns, chilblains, chapped hands, and skin roughened by exposure to wind and water in cold weather; as well as for sun-burns, wounds, sprains, and all diseases of the skin; for inflamed eyelids, and for preventing pitting in small-pox, when used externally as an ointment. When taken internally, in doses of half a teaspoonful, or in smaller quantities, it forms a cure for diseases of the throat, chest, and stomach, and gives speedy relief in cases of diphtheria, croup, &c. For convenience in using it, a confection is prepared from it for complaints of the throat and lungs. No one need fear to use it, for although it is a product of petroleum, it is the only one that is not dangerous to use, and is possessed of no poisonous qualities. It may be procured from or through any chemist and druggist.

2326.Vaseline for the Toilet .- The toilet soap and tar soap made from vaseline are superior in emollient and healing properties, to similar preparations from glycerine. For the hair, an excellent hair tonic and pomade are supplied, which have the effect not only of strengthening, but of promoting its growth. For the complexion, vaseline cold cream should be used, and for the lips, when sore and chapped by cold winds or any other cause, vaseline camphor ice.

2327. Vaseline for the Household,—As time progresses there can be no doubt that this valuable preparation will be turned to good a count for many domestic uses. It has already been found an excellent anti-

Digitized by Microson

corrosive, being an efficient protection against rust, when smeared over guns, bicycles, arms, knives, tools, and steel goods, of any kind in general household use. An excellent boot and shoe paste is prepared from it, which renders boots and shoes absolutely waterproof, and over which any ordinary blacking may be used to produce a polisb.

2328. Vaseline in the Stable. -When mixed with graphite, vaseline affords a valuable lubricant for application to the axles of light and heavy carriages of every description, and for all bearings in machinery of any kind, especially where great speed is required. A paste is also prepared from it which renders leather harness soft, pliable, impervious to wet, and free from any tendency to crack, thus increasing its durability. Another preparation is found most useful for the cure of injuries and diseases of cattle and domestic animals. This, which is supplied under the name of Veterinary Vaseline, has been found to promote the growth of the hair, unchanged in colour, in the case of broken knees. Its use will also improve the condition of the coat on horses, and will keep off the flies, and cure the mange, and all skin diseases commonly met with in the stable, including injuries to the frogs, hoofs, and fetlocks.

2329. Damp Situations, Remedy for.-People who live in damp localities, particularly near undrained land, are apt to think that there is no help for them save in removal. They are mistaken. Successful experiments have shown that it is possible to materially improve the atmosphere in such neighbourhoods by the planting of the laurel and the sunflower. The laurel gives off an abundance of ozone, whilst the sunflower is potent in destroying the maisrial condition. These two, if planted on the most restricted scale in a garden or any ground close to the house, will be found to speedily increase the dryness and salubrity of the atmosphere.

2330. Plant Skeletons .- The leaves should be put into an earthen or glass vessel, and a large quantity of rain water poured over them; after this they must be left in the open air, and to the heat of the sun, without covering the vessel. As the water evaporates and the leaves become dry, more water must be added; the leaves will by this means putrefy, but the time required for this varies; some plants will be finished in a month, others will require two months or longer, according to the toughness of their parenchyma. When they have their parenchyma. been in a state of putrefaction for some time, the two membranes will begin to separate, and the green part of the leaf to become fluid ; then the operation of clearing is to be performed. The leaf is to be put upon a flat white earthen plate, and covered with clear water; and being gently squeezed with the finger, the membranes will begin to open, and the green substance will come out at the edges ; the membranes must be carefully taken off with the finger, and great caution must be used in separating them near the middle rib. When once there is an opening towards this separation, the whole membrane always follows easily ; when both membranes are taken off, the skeleton is finished, and it has to be washed clean with water, and then dried between the leaves of a book.

2331. Fruit Skeletons.-Fruits are divested of their pulp and made into skeletons in a different manner. Take, for an instance, a fine large pear which is soft, and not tough; let it be carefully pared without squeezing it, and without injuring either the crown or the stalk; put it into a pot of rain water, covered, set it over the fire, and let it boil gently till perfectly soft, then take it out and lay it in a dish filled with cold water; then holding it by the stalk with one hand, rub off as much of the pulp as you can with the finger and thumb, beginning at the staik and rubbing it regularly towards the crown. The fibres are most teuder towards the extremitics, and are therefore to be treated with great care there. When the pulp has thus been cleared pretty well off, the point of a fine penkrife may be of use to pick away the pulp sticking to the core. In order to see how the operation advances, the soiled water must be thrown away from time to time, and clean poured on in its place. When the pulp is in this manner perfectly separated, the clean skeleton is to be preserved in spirits of wine.

2332. To make Impressions of Leaves -Prepare two rubbers by tying up wool or any other substance in wash-leather; then prepare the colours in which you wish to print leaves, by rubbing up with cold drawn linseed oil the tints that are required, as indigo for blue, chrome for yellow, indigo and chrome for green, &c. Get a number of leaves the size and kind you wish to stamp, then dip the rubbers into the paint, and rub them one over the other, so that you may have but a small quantity of the composition up n the rubbers; place a leaf upon one rubber and moisten it gently with the other; take the leaf off and apply it to the substance on which you wish to make an imprint of the leaf. Upon the leaf place a piece of white paper, press gently, and a beautiful impression of all the veins of the leaf will be obtained.

2333. To make a Fac-simile of a Leaf in Copper.-This beautiful experiment can be performed by any person in possession of a common galvanic battery. The process is as follows:-Soften a piece of gutta percha over a candle, or before a fire; knead it with the moist fingers upon a table, until the surface is perfectly smooth, and large enough to cover the leaf to be copied; lay the leaf flat upon the surface, and press every part well into the gutta-percha In about five minutes the leaf may be removed, when, if the operation has been carefully performed, a perfect impression of the leaf will be made in the gutta percha. This must

now be attached to the wire in connection with the zinc end of the battery (which can easily be done by heating the end of the wire, and pressing it into the gutta percha), dusted well over with the best blacklead with a camelhair brush-the object of which is to render it a conductor of electricity ; it should then be completely immersed in a saturated solution of sulphate of copper. A piece of copper attached to the wire in connection with the copper end of the battery must also be inserted into the copper solution facing the gutta percha, but not touching it; this not only acts as a conductor to the electricity, but also maintains the solution of copper of a permanent strength. In a short time the copper will be found to creep over the whole surface of the gutta percha, and in about twenty-four hours a thick deposit of copper will be obtained, which may then be detached from the mould. The accuracy with which a leaf may thus be cast is truly surprising.

Leaf Printing.-After 2334.warming the leaf between the hands apply printing ink, by means of a small leather ball containing cotton, or some soft substance, or with the end of the finger. The leather ball (and the finger, when used for that purpose), after the ink is applied to it, should be pressed several times on a piece of leather, or some smooth surface, before each application to the leaf, that the ink may be smoothly and evenly applied. After the under surface of the leaf has been sufficiently inked, apply it to the paper where you wish the impression to be; and, after covering it with a slip of paper, use the hand or roller to press upon it.

2335. Directions for Taking Leaf Impressions. — Hold oiled paper in the smoke of a lamp or of pitch, until it becomes coated with the smoke; to this paper apply the leaf of which you wish an impression, having previously warmed it between your hands, that it may be pliable. Place the lower surface of the leaf upon the

blackened surface of the oil-paper, that the numerous veins, which are so prominent on this side, may receive from the paper a portion of the smoke. Lay a paper over the leaf, and then press it gently upon the smoked paper with the fingers, or with a small roller covered with woollen cloth, or some similarly soft material, so that every part of the leaf may come in contact with the sooted oil-paper. A coating of the smoke will adhere to the leaf. Then remove the leaf carefully, and place the blackened surface on a sheet of white paper, or in a book prepared for the purpose, covering the leaf with a clean slip of paper, and pressing upon it with the fingers, or roller, as before. Thus may be obtained the impression of a leaf, showing the perfect outlines, together with an accurate exhibition of the veins which extend in every direction through it, more correctly than the finest drawing. And this process is so simple, and the materials so easily obtained, that any person, with a little practice to enable him to apply the right quantity of smoke to the oilpaper, and give the leaf a proper pressure, can prepare beautiful leaf impressions, such as a naturalist would be proud to possess.

2336. Dry Botanical Specimens for Preservation. - The plants to be preserved should be gathered when the weather is dry. Place the ends in water, and let them remain in a cool place till the next day. When about to be submitted to the process of drying, place each plant between several sheets of blotting paper, and iron it with a large smooth heater, pretty strongly warmed, till all the moisture is dissipated. Colours may thus be fixed, which otherwise become pale, or nearly white. Some plants require more moderate heat than others, and herein consists the nicety of the experiment; but it is generally found that if the iron be not too hot, and is passed rapidly yet carefully over the surface of the blotting paper, it answers the

\$26

purpose equally well with plants of almost every variety of hue and thickness. In compound flowers, with those also of a stubborn and solid form, as the Centaurea, some little art is required in cutting away the under part, by which means the profile and forms of the flowers will be more distinctly exhibited. This is especially necessary when the flowers are fixed down with gum upon the paper previous to ironing, by which means they become almost incorporated with the surface. When this very delicate process is attempted, blotting-paper should be laid under every part excepting the blossoms, in order to prevent staining the white paper. Great care must be taken to keep preserve specimens in a dry place.

2337. Collecting and Laying out Sea-weeds .- "First wash the sca-weed in fresh water, then take a plate or dish (the larger the better), cut your paper to the size required, place it in the plate with fresh water, and spread out the plant with a goodsized camel-hair pencil in a natural form (picking out with the pin gives the sea-weed an unnatural appearance, and destroys the characteristic fall of the branches, which should be carefully avoided); then gently raise the paper with the specimen out of the water, placing it in a slanting position for a few moments, so as to allow the superabundant water to run off ; after which place it in the press. The press is made with either three pieces of board or pasteboard. Lay on the first board two sheets of blotting-paper; on that lay your specimens; place straight and smooth over them a piece of old muslin, fine cambric, or linen; then s me more blotting-paper, and place another board on the top of that, and continue in the same way. The blotting-paper and the muslin should be carefully removed and dried every day, and then replaced ; at the same time, those specimens that are sufficiently dried may be taken away. Nothing now remains but to write on each the name, date, and la- skull, tail, hoofs, &c., entire.

cality. You can either gum the specimens in a scrap-book, or fix them in, as drawings are often fastened, by making four slits in the page, and inserting each corner. This is by far the best plan, as it admits of their removal, without injury to the page, at any future period, if it be required either to insert better specimens, or intermediate species. Some of the large algæ will not adhere to the paper, and consequently require gumming. The following method of preserving them has been communicated by a botanical friend :- 'After well cleaning and pressing, brush the coarser kinds of algæ over with spirits of turpentine, in which two or three small lumps of gum mastic have been dissolved, by shaking in a warm place ; two-thirds of a small phial is the proper proportion, and this will make the specimens retain a fresh appearance." "-Miss Gifford's Marine Botanist.

2338. To Preserve Fungi .-Receipt of the celebrated botanist, William Withering, by which specimens of fungi may be beautifully preserved. " Take two ounces of sulphate of ccpper, or blue vitriol, and reduce it to powder; pour upon it a pint of boiling water; and when cold, add half a pint of spirits of wine; cork it well, and call it 'the pickle.' To eight pints of water, add one pint and a half of spirits of wine, and call it 'the liquor.' Be provided with a number of wide-mouthed bottles of different sizes, all well fitted with corks. The fungi should be left on the table as long as possible, to allow the moisture to evaporate; they should then be placed in the pickle for three hours, or longer, if necessary; then place them in the bottles intended for their reception, and fill with the liquor. They should then be well corked and sealed, and arranged in order, with their names in front of the bottles."

2339. To Stuff Birds, Quadrupeds, &c.-Large animals should be carefully skinned, with the horns, Then

, î

rub the inside of the skin thoroughly with the mixture of salt, pepper, and alum, and hang up to dry. Large birds may be treated in the same way, but should not be put into spirits.

2340. Small Birds may be preserved as follows :- Take out the entrails, open a passage to the brain, which should be scooped out through the mouth; introduce into the cavities of the skull and the whole body, some of the mixture of salt, alum, and pepper, putting some through the gullet and whole length of the neck; then hang the bird in a cool, airy placefirst by the feet, that the body may be impregnated by the salt, and afterwards by a thread through the under mandible of the bill, till it appears to be free from smell; then hang it in the sun, or near a fire: after it is well dried, clean out what remains loose of the mixture, and fill the cavity of the body with wood, oakum, or any soft substance, and pack it smooth in paper.

2341. Birds' Eggs. -In selecting eggs for a cabinet, always choose those which are newly laid; make a mediumsized hole at the sharp end with a pointed instrument, and one at the blunt end: let this last hole be as small as possible; this done, apply your mouth to the blunt end, and blow the contents through the sharp end. If the yolk will not come freely, run a pin or wire up into the egg, and stir the yolk well about; now get a cupful of water, and immersing the sharp end of the shell into it, apply your mouth to the blunt end and suck up some of the water into the empty shell; then put your finger and thumb upon the two holes, shake the water well within, and after this, blow it out. The water will clear the egg of any remains of yolk or of white which may stay in after blowing. If one injection of water will not suffice, make a second or third. An egg, immediately after it is produced, is very clear and fine ; but by staying in the nest, and coming in contact with the feet of the bird, it soon assumes a dirty appearance. To

remedy this, wash it well in soap and water, and use a nail-brush to get the dirt off. The eggshell is now as it ought to be, and nothing remains to be done but to prevent the thin white membrane (which is still inside) from corrupting. Take a wineglass and fill it with a solution of corrosive sublimate in alcohol, then immerse the sharp end of the eggshell into it, keeping the finger and thumb which hold the egg just clear of the solution. Apply the mouth to the little hole at the blunt end, and suck up some of the solution into the shell. There need be no fear of getting the liquor into the mouth, for as soon as it rises in the shell the cold will strike the finger and thumb, and then the sucking must be immedia'ely discontinued. Shake the shell in the same manner as when the water was in it, and then blow the solution back into the glass. The cggshell will now be beyond the reach of corruption; the membrane for ever retains its pristine whiteness, and no insect, for the time to come, will ever venture to prev upon If you wish your egg to appear it. extremely brilliant, give it a coat of mastic varnish, put on very sparingly with a camel-hair pencil: green or blue eggs must be done with gum arabic, as the mastic varnish is apt to injure the colour.

2342. Fishes.—Large fishes should be opened in the belly, the entrails taken out, and the inside well rubbed with pepper, and stuffed with oakum. Small fishes may be put inspirit, as well as reptiles, worms, and insects (except butterflies and moths); insects of fine colours should be pinned down in a box prepared for that purpose, with their wings expanded.

2343. Tracing Paper.—Mix together by a gentle heat, one ounce of Canada balsam, and a quarter of a pint of spirits of turpentine; with a soft brush spread it thinly over one side of good tissue paper. The composition dries quickly, is very transparent, and not greasy, and therefore, does not stain the paper to which it is applied.

-

2344. Impressions from Coins. —Melt a little isinglass glue with brandy, and pour it thinly over the medal, &c., so as to cover its whole surface; let it remain on for a day or two, till it has thoroughly dried and hardened, and then take it off, when it will be fine, clear, and hard, and will present a very elegant impression of the coin. It will also resist the effects of damp air, which occasions all other kinds of glue to soften and bend if not prepared in this way.

2345. Method of Hardening Objects in Plaster of Paris .-Take two parts of stearine, two parts of Venetian soap, one part of pearlash, and twenty-four to thirty parts of a solution of caustic potash. The stearine and soap are cut into slices, mixed with the cold lye, and boiled for about half an hour, being constantly stirred. Whenever the mass rises, a little cold lye is added. The pearlash, previously moistened with a little rain water, is then added, and the whole boiled for a few minutes. The mass is then stirred until cold, when it is mixed with so much cold lye that it becomes perfectly liquid, and runs off the spoon without coagulating and contracting. Previously to using this composition, it should be kept for several days well covered. It may be preserved for years. Before applying it to the objects, they should be well dusted, the stains scraped away, and then coated, by means of a thick brush, with the wash, as long as the plaster of Paris absorbs it, and left to dry. The coating is then dusted with leather, or a soft brush. If the surface bas not become shining, the operation must be repeated.

2346. Modelling in Cork, Gutta Percha, Leather, Paper, Plaster of Paris, Wax, Wood, &c.-Modelling, in a general sense, signifies the art of constructing an original pattern, which is to be ultimately carried out on an enlarged scale, or copied exactly.

2347. When Models are con-

structed to give a miniature representation of any great work, elevation, or topographical information, they are executed in detail, with all the original parts in just and due proportions, so that the work may be conducted or comprehended better; and if the model is a scientific one, viz., relating to machinery, physical science, &c., then it requires to be even still more accurate in its details. In fact, all models should be constructed on a scale, which should be appended to them, so that a better idea may be obtained of the proportions and dimensions.

.2348. The Materials used in modelling are plaster of Paris, wax, whiting, putty, elay, pipeclay; common and factory cinders; sand of various colours ; .powdered fluor-spar, oystershells, bricks, and slate; gums, acacia and tragacanth ; starch ; paper, white and brown, cardboard and millboard ; cork sheets, cork raspings, and old bottle-corks; gutta percha; leather and leather chips; wood; paints, oil, water, and varnish; moss, lichen, ferns, and grass ; tale, window and looking-glass; muslin and net; chenille; carded wool; tow; wire; hay and straw; various varnishes, glue, and cements.

2349. The Tools consist of brushes for paints, varnishes, and cements; two or three bradawls; a sharp penknife; a chisel, hammer, and punches; scissors and pencil.

2350. Caves may be modelled readily in cork, wood, starch-paste, or cinders covered with brown paper soaked in thin glue.

2351. To Construct Caves of Cinders.—Arrange the cinders, whether common or factory, in such a manner as to resemble the intended design; then cover in such parts as require it with brown paper soaked in thin gluo until quite pulpy. When nearly dry, dust over with sand, powdered brick, slate, and chopped lichen or moss, from a pepper-box; touch up the various parts with either oil, water, or varnish colours; and if necessary, form

Digitized LM/2Microsoft ®

your trees of wire, covered with brown paper and moss, glued on.

2352. When a Cave is constructed in the above manner, on a large scale, and the interior sprinkled with powdered fluor-spar or glass, the effect is very good by candle-light.

2353. Stalactites may be represented by rough pieces of wood, which must be smeared with glue, and sprinkled with powdered fluor-spar, or glass.

2354. To Model Caves in Cork.— Construct the framework of wood, and fill up the outline with old bottlecorks. The various projections, reco-ses, and other minutæ, must ba affixed afterwards with glue, after being formed of cork, or hollowed out in the necessary parts, either by burning with a hot wire and scraping it afterwards, or by means of a sharppointe i bradawl.

2355. If Small Cork Models are constructed, the trees should be formed by transfixing short pieces of shuded chenille with a fine wire (.), and sticking them into the cork.

2356. Various Parts of the Model must be touched up with oil, water, or varnish colours; and powdered brick, slate, and ch pped l chen, or moss, dusted on as usual.

2357. Wooden Models are Constructed roughly in deal, according to the proper design, and the various fine parts afterwards affixed with glue or brads.

2358. In Forming the Finer Parts of the wooden model, a vast amount of unnecessary labour may be saved, and a b-ttee effect obtained, by burning much of the outline, instead of carving it. By this plan, deeper tones of colouring, facility of operating, and saving of time and labour, are the result.

2359. In common with other Models, those constructed of wood require the aid of lichen, moss, powdered slate, &c., and colours, to complete the effect.

2360. When Water issues from

the original cave, and it is desirable to copy it in the model, a piece of lookingglass should be glued on the stand, and the edges surrounded by glue, and paper covered with sand. Sometimes it is requisite to cut away the wood of the stand, so as to let in the lookingglass; this, however, is only when the water is supposed to be much lower than the surface of the land.

Starch-Paste Models are 2361. formed in the usual way, of the following composition :- Soak gum tragacanth in water, and when soft, mix it with powdered starch till of a proper consistence. It is much improved by adding some double-refined sugar finely powdered. When the model is finished, it must be coloured correctly, and varnished with white varnish, or left p'ain. This is the composition used by confectioners for mcdelling the various ornaments on cakes.

2362. Ancient Cities may be constructed of cork or statch-paste, in the same manner as directed abave; bearing in mind the necessity for always working models according to a sale, which should be afterwards affixed to the stand of the model.

2363. Modern Cities are better made of cardboard, starch-paste, or pipe-clay; the houses, public buildings, and other parts being constructed according to scale.

2364. Houses should be cut out of a long thin strip of cardboard, parttially divided by three strokes of a penknife, and glued together; this must afterwards be marked with a pencil, or pen and ink, to represent the windows, doors, stones, &c. ; and the roof-cut out of a piece of square cardboard, equally and partially divided - is then to be glued on, and the chimn-yformed of a piece of lucifer match, or wood notched at one end and flat at the other-is to be glued on. A square piece of cardboard must be glued on the top of the chimney; a hole made with a pin in the card and wood; and a piece of grey worsted, thinned at the end, fixed into the hole for smcke.

2365. Cathedrals, Churches, and other Public Buildings ars made in the same way; but require the addition of small chips of wood, ends of lucifer matches, cork raspings, or small pieces of cardboard, for the various ornaments, if on a large scale, but only a pencil-mark if small.

2366. When Constructed of Starch-Paste, or pipeclay, the material is rolled flat on a table or marble slab, and the various sides cut out with a sharp penknife; they are then gummed together, and coloured properly.

2367. If Large Models of Houses or buildings are made, the windows are constructed of tale or thin glass, covered with net or muslin. The frames of the windows are made of cardboard, neatly cut out with a sharp penknife.

2368. Countries should be made of Cork, because it is easier to work. Although the starch-paste is very agreeable to model with, yet it is liable to shrink, and therefore, when in the mass, one part dries quicker than another, so that there is not equal c.ntraction—a great objection to its employment in accurate models. Cork, on the contrary, may be easily cut into all forms, and from abounding with pores, it is remarkably light—n.o. little consideration to travellers.

2369. Topographical Models may, however, be formed of plaster of Paris, but the weight is an objection. A model of a country on a moderate scale —say one-eighth of an inch to a square mile — with its mountains, valleys, and towns, may be thus made :— A model having been first made in clay, according to scale and plan, moulds should then be taken of various parts in gutta percha, rendered soft by dipping it into hot water, and the parts cast in paper coment.

2370. Paper Cement.—i. Reduce paper to a smooth paste by boiling it in water; then add an equal weight each of sifted whiting and good size; boil to a proper consistence, and use. ii. Take equal parts of paper, paste, and size, sufficient finely-powdered plaster of Paris to make into a good paste, and use as soon as possible after it is mixed. This composition may be used to cast architectural ornaments, busts, statues, &c., being very light, and susceptible of a good polish, but it will not stand weather.

2371. The Several Monntains and other parts being formed, join them together in their proper places with some of the No. i. paper cement, rendered rather more fluid by the addition of a little thin glue. The towns are made of a piece of cork, cut and scratched to the form of the town; steeples of cardboard, and trees of blades of moss. Sand is sprinkled in one part; looking-glass in others, for the lakes, bays, and rivers; and green baize flock for the verdant fields.

2372. Monuments, Ancient or Modern, are better constructed of cork, on account of the lightness and facility in working, more especially the ancient ones.

2373. Ruins should be Constructed of cork, according to the directions given above, and when it is necessary to represent the monldering walls covered with moss or ivy, a little green baize flock, or moss chippings, should be attached by mucilage to the part; and oftentimes a brush of raw sienna, combined with varnish, requires to be laid underneath the moss or flock, in order to improve the effect. Prostrate columns and huge blocks are effectively represented in cork, and should be neatly cut out with a sharp knife, and the various parts supposed to be destroyed by age picked away with a pin or blunt knife afterwards.

2374. Cities and Temples. — We will suppose that the model is to represent the Temple of Theseus, at Athens, which was built by Cimon, the son of Miltiades. In the first place we must obtain the necessary dimensions, and then, reducing the number of feet to fractional parts of an incb, form a scale suitable for carrying out the whole. S

piece of wood of the necessary size is procured, the plan marked out in pencil, and the ground on which it stands initated in cork, by cutting away the parts that are not required with a sharp penknife, and adding others with glue. The floor of the temple is now to be glued on with common glue, for we should remark that the liquid glue does not dry quickly enough for cork modelling, and is not so good as the old plan; the sides and ends are formed of cork sheets, marked with a lead pencil to represent the blocks of stone; and tuined and broken parts imitated, by pricking the cork with a blunt penknife or needle. The frieze, representing the battle between the Centaurs and Lapithæ and the metopes in mezzorelievo, containing a mixture of the labours of Hercules and Theseus, should be drawn upon the sheets of cork according to scale, and coloured with a little lampblack and raw sienna, to represent the subject intended, if the scale is small: but if the model admits of it, the groups may be neatly carved with a sharp penknife from the cork, which has been previously outlined with pencil. The next thing we shall have to do is to strengthen the interior of the model, and this is done by glueing small pieces of cork, at irregular intervals, at the angles formed by the junction of any parts; these are put on the inside, and lastly, the roof is affixed. Any parts that require to be coloured. may be touched up with varnish or water colours, and lichen, &c., affixed with mucilage where it is requisite.

2375. To Model from Living Objects, — We will imagine that the reader desires to model the features of some friend, and as there is some difficulty in the matter, on account of the person operated upon having a natural teudency to distort the features when the liquid plaster is poured upon the face, and some danger of suffocation if the process is not well managed, we will proceed at once to describe the various stages of operating :—

2376. Mix the Plaster of Paris

with warm water, and have it about as thick as cream, but do not mix it until all is ready. Lay the person upon his back, and having raised his head to the natural position when walking, by means of a pillow of bran or sand, cover the parts intended to be cast with oil of almonds er olives, applied by means of a feather, brush, or lump of cotton : plug the ears with cotton or wool, and insert two quills into the nostrils, and plug the space between each quill and the nostril very carefully with cotton.

2377. Cover the Face with the Plaster, beginning at the upper part of the forehead, and spread it downwards over the eyes, which should be kept firmly closed, but not in such a manner as to produce any distortion by too violent compression-and continue the plaster as far as the lower border of the chin; cover that part of the chest and arms that is to be represented, and carry the plaster upwards, so as to join the cast of the face; then carefully remove each, and season for casting, by soaking or brushing with linseed oil boiled with sugar of lead or litharge. Some persons boil the moulds in the oil; and many, instead of casting the face in one piece, and the chest in another, lay threads across the face and up and down it, leaving the ends out. As the plaster sets, or is nearly set, the threads are pulled through, so as to divide the cast into four, five, or more pieces.

2378. The Back Part of the Head is moulded by having an oval trencher sort of vessel, deeper than half the head, and generally made of plaster, and boiled in oil. The back of the head being oiled, and this trencher partially filled with liquid plaster of Paris, the head is lowered into it, and the cast taken. The back of the neck is cast with the person turned over on his face.

2379. Each Part of the Mould is marked so as to secure accurate junction with the adjoining part or parts; sometimes with a \times or $\|$, which.

passing over the junction of two pieces, serves to distinguish them.

2380. To Model the Face, join the several pieces, and tie them together with twine; then wrap some rag round the joints, to prevent the plaster oozing ont, and pour in the plaster, made tolerably fluid, taking care to oil the inside of the mould very carefully first. When the outer part of the mould is nearly set, scoop out the centre with a spoon, and let the whole dry; then remove the strings, &c., and smooth off the edges of the joints upon the model with a sharp penknife, and carve out the eyes from the mass, otherwise they will appear as if closed.

2381. Wax Models may be made from the moulds used for the plaster; but when the wax sets at the outside to about one eighth of an inch, the rest should be poured out of the mould; or, a smaller portion being poured in, it may be shaken about the inside of the mould until it is coated. The pieces are removed, and the seams trimmed up, as in the plaster cast.

2382. If a Cast be made in Gutta Percha from the model in plaster—or, what is still better, in fusible metal, then, by pressing basil leather, moistened with water, into the mould, and strengthening the back and centre with chips of wood affired by liquid glue, a very nice model may be obtained in leather, which, when varnished, will took like oak carving—especially if it be stained with Stephens's Oak Stain.

2383. Rustic-Work Seats, &c., may be constructed of wire twisted to the proper shape and size, and then covered with gutta percha, rendered soft by being dipped in hot water. The gutta percha should be twisted round the wire previously warmed, and gently heated over a spirit lamp, or dipped again into hot water, so as to allow the various parts to be covered with it. When the model is finished, it should be touched up here and there with oil colours—green, yellow, sienna, and Venetian red—according to fancy, and the tflect produced will be very good.

2384. Dr. Clark's Pills for Nervous Headache. — Socotine aloes, powdered rhubarb, of each one drachm; compound powder of cinnamon, one scruple; hard soap, half a drachm; syrup enough to form the mass. To be divided into fifty pills, of which two will be sufficient for a dose; to be taken occasionally.

2385. Pains in the Head and Face.—A severe attack of tic-douloureux is said to have been cured by the following simple remedy :—Take half a pint of rose water, add two teasponfuls of white vinegar, to form a lotion. Apply it to the part affected three or four times a day. It requires fresh linen and lotion at each application; this will, in two or three days, gradually take the pain away.

2386. Sore Throat.-Those subject to sore throat will find the following preparation simple, cheap, and highly efficacious when used in the early stage : Pour a pint of boiling water upon twenty-five or thirty leaves of common sage ; let the infusion stand for half an hour. Add vinegar sufficient to make it moderately acid, and honey according to the taste. This combination of the astringent and the emoilient principle seldom fails to produce the desired effect. The infusion must be used as a gargle several times a day. It is pleasant to the taste, and if swallowed, contains nothing to render it dangerous in any way.

2387. Deafness.—It is now considered injurious to nse water for the ear in cases of ear complaint. Pure glycerine has been found to act most beneficially as a solvent. In some forms of ear complaint powdered borax, as a constituent of the "drops" to be used has been found useful, and tannic acid in other forms. Carbolic acid mixed with glycerine is used when a disinfectant is necessary. So delicate, however, is the structure of the internal ear that in all cases it is desirable to consult a medical practitioner.

itized by Microsoft G

2388. A Cure for Weak and Sore Eyes.—Sulphate of zinc, three grains; tincture of opium, ten drops; water, two ounces. To be applied three or four times a day.

2389. Squinting. — Squinting frequently arises from the unequal strength of the eyes, the weaker eye being turned away from the object, to avoid the fatigue of exertion. Cases of squinting of long standing have often been cured by covering the stronger eye, and thereby compelling the weaker one to exertion.

2390. Pills for Gout and Rheumatism.—Acetic extract of colchicum, two grains; powderel ipecacuanha, four grains; compound extract of colocynth, half a drachm; blue pill, four grains. Divide into twelve pills; one to be taken night and morning.

2391. Gout Mixture — Wine of colchicum, one ounce; spirit of nitrous ether, one ounce; iodido of potassium, two scruples; distilled water, two ounces. A teaspoonful of this mixture to be taken in camonile tea two or three times a day.

2392. for Mixture Rheumatic Gout or Acute Rheumatism.-Half an ounce of nitre (saltpetre), half an ounce of sulphur, half an ounce of flour of mustard, half an ounce of Turkey rhubarb, quarter of an ounce of powdered gum guaia-A teaspoonful to be taken cum. in a wineglassful of cold water, every other night for three nights, and omit three nights. The water should have been well boiled.

2393. To Arrest Bleeding at the Nose.—Introduce, by means of a probe, a small piece of lint or soft cotton, previously dipped into some mild styptic, as a solution of alum, Friar's balsam, solution of blue stone, or even cold water. This will generally succeed; but should it not, cold water may be snuffed up the nostrils. Should the bleeding be very profuse, medical advice should be procured. In cases of hæmorrhage of a severe character, Ruspini's styptic is most beneficial, and may be recommended.

2394. Biting the Nails.—This is a habit that should be immediately corrected in children, as, if persisted in for any length of time, it permanently deforms the nails. Dipping the finger-ends in some bitter tincture will generally prevent children from putting them into their mouth; but it this fails, as it sometimes will, each finger-end ought to be encased in a stall until the propensity is erad-cated.

2395. To Prevent Galling in Invalids.—The white of an egg beaten to a strong froth; then drop in gradually, whilst you are beating, two teaspoonfuls of spirits of wine; put it into a bottle, and apply occisionally with a feather.

2396. Jaundice.—One pennyworth of allspice, ditto of flowers of brimstone, ditto of turmeric; these to be well pounded together, and afterwards to be mixed with half a pound of treacle. Two tablespoonfuls to be taken every day.

2397. Convulsions.-The following remarkable case, in which a surgeon saved the life of an infant in convulsions, by the use of chloroform, will be read with interest. He commenced the use of it at nine o'clock one evening, at which period the child was rapidly sinking, numerous reme-dies having been already tried without effect. He dropped half a drachm of chloroform into a thin muslin handkerchief, and held it about an inch from the infant's face. In about two minutes the convulsions gave way, By and the child fell into a sleep. slightly releasing the child from the influence of the chloroform, he was able to administer food, by which the child was nourished and strengthened. The chloroform was continually administered, in the manner described, from Friday evening at nine o'clock until Monday morning at nine. This treatment lasted sixty hours, and sixteen ounces of chloroform were used. No injurious effects, however trivial,

from the treatment adopted, subsequently appeared.

2398. Asthma.—The following is recommended as a relief:—Two ounces of the best honey, and one ounce of castor oil, mixed. A teaspoonful to be tak n night and merning.

2399. Coughs.—It is said that a small piece of resin dipped in the water which is placed in a vessel on a stove (not an open fireplace), will add a peculiar property to the atmosphere of the room which will give great relief to persons troubled with a cough. The beat of the stove is sufficient to throw off the aroma of the resin, and gives the same relief that is afforded by the combustion, because the evaporation is more durable. The same resin may be used for weeks.

2400. For a Cough.—Syrup of poppies, oxymel of squills, simple oxymel, in equal parts, mixed, and a teaspoonful taken when the cough is troublesome. It is best to have it made up by a chemist. The cost is triffing.

2401. A Mixture for a Bad Cold and Cough.—Solution of acetate of ammonia, two ounces; ipecacuanha wine, two drachms; antimony wine, two drachms; solution of muriate of morphine, half a drachm; tr-acle, four drachms; water, add eight ounces. Two tablespoonfuls to be taken three times a day.

2402. Pills for a Bad Cough. —Compound ipecaenanha powder, half a drachm; fresh dried squills, ten grains; ammoniacum, ten grains; sulphate of quinine, six grains; treacle, sufficient quatity to make a mass. Divide into twelve pills; one to be taken night and morning.

2403. Hooping Cough.—J'issolve a scruple of salt of tarter in a quarter pint of water; add to it ten grains of cochineal; sweeten it with sugar. Give to an infant a fourth part of a tablespoonful four times a day; two years old, half a spoonful; from four years, a tablespoonful. Great care is required in the admi istration of medicines to infants. 2404. Roche's Embrocation for Hooping Cough.—Olive oil, two ounces; oil of amber, one ounce; oil of cloves, one drachm. Mix: to be rubbed on the chest at bedtime.

2405. Offensive Breath.—For this purpose, almost the only substance that should be admitted at the toilette is the concentrated solution of chloride of soda; from six to ten drops of it in a wineglassful of pure spring water, taken immediately sfter the operations of the morning are completed. In some cases, the odour arising from carious teeth is combined with that of the stomach. If the month be well rinsed with a teaspoonful of the solution of the chloride in a tumbler of water, the bad dour of the teeth will be removed.

2406. Breath tainted by Onions.-Leaves of parsley, eaten with vinegar, will prevent the disagreeable consequences of eating onions.

2407. Mixture for Indigestion. — Infusion of calumba, six ounces; earbonate of potass, one drachm. Compound tincture of gentian, three drachms. *Dose*, two or three tablespoonfuls daily at noon.

2408. Ointment for Sore Nipples.—Take of tincture of tou, two drachms; spermaceti ointment, half an ounce; powdered gum, two drachms. Mix these materials well together to make an ointment. The white of an erg mixed with brandy is the best application for sore nipples; the person should at the same time use a nipple shield.

2409. Ointment for the Piles, or Hæmorrnoids.—Take of good lard, four ounces; camphor, two drachms; powdered galls, one ounce; laudanum, half an ounce. Apply the ointment made with these ingredients every night at bed-time.

2410. Ointment for Broken Chilblains or Chapped Hands, &c.—Sweet oil, one pint; Venice turpentine, three ounces; hog's-lard, half a pound; bees'-wax, three ounces. Put all into a pipkin over a slow fire, and stirit with a wooden spoon till the bees'

wa's is all melted, and the ingredients simmer. It is fit for use as soon as oold, but the longer it is kept the better it will be. It must be spread very thin on soft rag, or (for chaps or cracks) rubbed on the hands when you go to bed.

2411. Camphor Balls to prevent Chaps.—Melt three drachms of spermaceti, four drachms of white wax, with one ounce of almond oil, and stir in three drachms of camphor (previously powdered by moistening it with a little spirits of wine); pour small quantities into small gallipots, so as to turn out in the form of cakes.

2412. Cramp in Bathing.— For the cure of the cramp when swimming, Dr. Franklin recommends a vigorous and violent shock of the part affected, by suddenly and forcibly stretching out the leg, which should be darted out of the water into the air if possible.

2413. Cramp in the Legs.— Stretch out the heel of the leg as far as possible, at the same time drawing up the toes as far as possible. This will often stop a fit of the cramp after it has commenced.

2414. Hiccough or Hiccup.— This is a spasm of the diaphragm, eaused by flatulency, indigestion, or acidity. It may be relieved by the sudden application of cold, also by two or three mouthfuls of cold water, by eating a small piece of ice, taking a pinch of snuff, or anything that excites counteraction.

2415. Scratches. — Trifling as scratches often seem, they ought never to be neglected, but should be covered and protected, and kept clean and dry, until they have completely healed. If there is the least appearance of inflammation, no time should be lost in applying a large bread-and-water or linsced-meal poultice, or hot flannels may be repeatedly applied. Leeches should be applied only when ordered by a medical man, as in some cases erysipelas may be the consequence.

2416. Ringworm .- The head

should be washed twice a day with soft soap and waren soft water, and when dry the places should be rubbed with a piece of linen rag dipped in ammonia from gas tar. The patient should take a little sulphur and treacle, or some other gentle aperient, every morning. Brushes and combs should be washed every day, and the ammonia kept tightly corked.

2417. Ointment for Scurf in the Heads of Infants.—Lard, two ounces; sulphuric acid, diluted, two drachms; rub them together, and anoint the head once a day.

2418. Scurf in the Head.— Into a pint of water drop a lump of fresh quicklime, the size of a walnut; let it stand all night, then pour the water off clear from sediment or deposit, add a quarter of a pint of the best vinegar, and wash the head with the mixture, which is perfectly harmless, and forms a simple and effectual remedy.

2419. To Restore Hair when removed by Ill-health or Age. —Rub onions frequently on the part requiring it. The stimulating powers of this vegetable are of service in restoring the tone of the skin, and assisting the capillary vessels in sending forth new hair; but it is not infallible. Should it succeed, however, the growth of these new hairs may be assisted by the oil of myrtle-berries, the repute of which, perhaps, is greater than its real efficacy. Even if they do no good, these applications are harmless.

2420. Baldness.—The decoction of boxwood, which has been found successful in some cases of baldness, is thus made :—Take of the common box, which grows in garden borders, stems and leaves four large handfuls; boil in three pints of water, in a closely covered vessel, for a quarter of an hour, and let it stand in a covered earthenware jar for ten hours or more : strain, and add an ounce and a half of eau-de-Cologne or lavender-water, to mako it keep. The head should be well washed with this solution every morning. 2421. Lotion for the Cure and Prevention of Baldness.— Eau-de-Cologne, two ounces; tincture of cantharides, two drachms; oil of rosemary, oil of nutmeg, and oil of lavender, each ten drops. To be rubbed on the bald part of the head every night.

Remedy for Rheu-2422. matism, Lumbago, Sprains, Bruises, Chilblains, and Bites of Insects .- One raw egg well beaten, half a pint of vinegar, one ounce of spirits of turpentine, a quarter of an ounce of spirits of wine, a quarter of an ounce of camphor. These ingredients to be beaten well together, then put in a bottle and shaken for ten minutes, after which, to be corked down tightly to exclude the air. In half an hour it is fit for use. Directions. -To be well rubbed in, two, three, or four times a day. For rheumatism in the head, to be rubbed at the back of the neck and behind the ears. This mixture should not be used for broken chilblains.

2423. Excellent Remedy for Sprains.—Put the white of an egg into a saucer; keep stirring it with a piece of alum about the size of a walnut, until it becomes a thick jelly; apply a portion of it on a piece of lint or tow large enough to cover the sprain, changing it for a fresh one as often as it feels warm or dry. The limb should be kept in a horizontal position by placing it on a chair.

2424. Remedy for Blistered Feet.—Rub the feet, on going to bed, with spirits mixed with tallow, dropped from a lighted candle into the palm of the hand.

2425. Boils.—These should be brought to a head by warm poultices of camonile flowers, or boiled white lily root, or onion root; by fermentation with hot water, or by stimulating plasters. When perfectly ripe and ready to break, they may be discharged by a needle or the lancet. Constitutional treadment:—Peruvian bark, and port wine, and sea-bathing are desirable. Gentle purgatives should be given occasionally.

2426. Bunions may be checked in their early development by binding the joint with adhesive plaster, and keeping it on as long as any uneasiness is felt. The bandaging should be perfect, and it might be well to extend it round the foot. An inflamed bunion should be poulticed, and larger shoes be worn. Iodine, twelve grains; lard or spermaceti ointment, half an ounce, makes a capital ointment for bunions. It should be rubbed on gently twice or thrice a day.

2427. Cure of Warts .- The easiest way to get rid of warts is to pare off the thickened skin which covers the prominent wart ; cut it off by successive layers; shave it till you come to the surface of the skin, and till you draw blood in two or three places. When you have thus denuded the surface of the skin, rub the part thoroughly over with lunar caustic. One effective operation of this kind will generally destroy the wart; if not, cut off the black spot which has been occasioned by the caustic, and apply the canstic again, or acetic acid may be applied in order to get rid of it.

2428. Corns.—Any remedy for these painful growths, to be effectual, must include removal of the usual cause—pressure by tight or ill-fitting boots. Strong acetic acid may be used, but great care is necessary in applying it, to avoid burning the adjacent parts. Soft corns may be cured by extract of lead.

2429. A very Good Remedy for Corns is that known as "Celandine," which is harmless and easily applied. Any chemist will supply it.

2430. To Cure Stings of Bees and Wasps.—The sting of a bee is generally more virulent than that of a wasp, and with some people attended with very violent effects. The sting of a bee is barbed at the end, and is consequently always left in the wound; that of a wasp is pointed only, so that the latter insect can sting more than once, which a bee cannot When stung by a bee, let the do. sting be instantly pulled out; for the longer it remains in the wound, the deeper it will pierce, owing to its peculiar form, and emit more of the poison. The sting is hollow, and the poison flows through it, which is the sole cause of the pain and inflammation. The pulling out of the sting should be done carefully, and with a steady hand; for if any part of it breaks in, all remedies then, in a great measure, will be ineffectual. When the sting is extracted, suck the wounded part, if possible, and very little inflammation, if any, will ensue. If hartshorn drops are immediately afterwards rubbed on the part, the cure will be more complete.

2431. A Cure for Bee Stings, etc.-Among other simple remedies for this purpose, rubbing the part affected with sweet oil, the juice of onion, or the blue bag used in washing, slightly moistened, will be found efficacious.

2432. The Sting of a Nettle may be cured by rubbing the part with rosemary, mint, or sage leaves. Dock leaves are also said to supply an effectual remedy.

2433. Arnica for Bites.-A correspondent of the Times says :-"Noticing in your paper an account of the death of a man from the bite of a cat, I beg to trouble you with the following case, which occurred to myself about three weeks ago :-- I took a strange dog home, which produced consternation among the cats. One of them I took up, to effect a reconciliation between her and the dog. In her terror, she hit me so severely on the first finger of the left hand, as not only to cause four of the teeth of her lower jaw to enter the flesh, but so agonizing was her bite that the pressure of her palate caused the finger to swell at the joint on the opposite side to where the lower teeth entered the finger. In a minute or two the pain was about as excruciating as anything | ner, only three drops, but beware of

I ever feit-certainly greater than I have suffered from a wound. I got some tincture of amica, diluted with about twelve times the quantity of water, and proceeded to bathe the finger well with it. In about half a minute the blood began to flow freely, the pain ceased, and the swelling abated, and up to this moment 1 have had no further inconvenience or pain, not even soreness."

2434. Cure for Burns.-Of all applications for a burn, there are nonc equal to a simple covering of common wheat flour. This is always at hand ; and while it requires no skill in using, it produces most astonishing effects. The moisture produced upon the surface of a slight or deep burn is at once absorbed by the flour, and forms a paste which shuts out the air. As long as the fluid matters continue flowing, they are absorbed, and prevented from producing irritation, as they would do if kept from passing off by oily or resinous applications, while the greater the amount of those absorbed by the flour, the thicker the protective covering. Another advantage of the flour covering is, that next to the surface it is kept moist and flexible. It can also be readily washed off, without further irritation in re-It may occasionally be moving. washed off very carefully, when the crust that it forms has become dry, and a new covering be sprinkled on.

2435. Remedy for Burns and Scalds .- Take chalk and linseed, or common olive oil, and mix them in such proportions as will produce a compound as thick as thin honey; then add vinegar so as to reduce it to the thickness of treacle; apply with a soft bru-h or feather, and renew the application from time to time. Each renewal brings fresh relief, and a most grateful coolness. If the injury is severe, especially if it involve the chest, give ten drops of laudanum to an adult, and repeat it in an hour, and again a third time. To a child of ten years give, in like man-

giving any to an infant. This plan with an internal stimulant, according to age, as brandy, or salvolatile, or both, should be at once adopted, until the arrival of the medical attendant.

2436. Lime-Water beaten up with sweet oil is an excellent application for burns.

2437. Pitting in Small Pox. -The following is a simple process that has been adopted most successfully, not only in cases of small pox, in which it completely prevented pitting, Lut in all eruptive diseases genesuch as measles, scarlatina, rally, nettlerash, chicken pox, &c., relieving the itching, tingling, and irritation of those complaints, and thereby affording great relief, especially in the case of children. It consists in smearing the whole surface of the body, after the eruption is fairly out, with bacon fat; and the simplest way of employing it is to boil thoroughly a small piece of bacon with the skin on, and when cold to cut off the skin with the fat adhering to it, which is to be scored crosswise with a knife, and then gently rubbed over the surface once, twice, or thrice a day, according to the extent of the eruption and the recurrence of itching and irritation. Another plan, practised by Dr. Allshorn, of Edinburgh, is to mix three parts of oil with one of white wax, by heat, and while warm and fluid to paint over the face and neck with a camel-hair brush. As this cools and hardens it forms a mask, which effectually excludes the air, and prevents pitting. It is said that if light is admitted into the patient's room through yellow blinds, so that the red and blue rays of the sun are excluded, pitting will be prevented.

2438. Cutaneous Eruptions. —The following mixture is very useful in all cutaneous eruptions: Ipecacuanha wine, four drachms; flowers of sulphur, two drachms; tincture of cardamoms, one ounce. Mix: one teaspoonful to be taken three times a day, in a wineglassful of water.

2439. Wash for a Blotched

Face. — Rose water, three ounces: sulphate of zinc, one drachm. Mix; wet the face with it, gently dry it, and then touch it over with cold cream, which also dry gently off.

2440. Freckles. — To disperse them, take one ounce of lemon juice, a quarter of a drachm of powdered borax, and half a drachm of sugar; mix, and let them stand a few days in a glass bottle till the liquor is fit for use, then rub it on the hands and face occasionally.

2441. To Remove Freckles.-Dissolve, in half an ounce of lemon juice, one ounce of Venice soap, and add a quarter of an ounce each of oil of bitter almonds, and deliquated oil of tartar. Place this mixture in the sun till it acquires the consistency of oint-When in this state add three ment. drops of the oil of rhodium and keep it for use. Apply it to the face and hands in the manner following :-- Wash the parts at night with elder-flower water, then anoint with the ointment. In the morning cleanse the skin by washing it copiously in rose water.

2442. Wash for Sunburn. — Take two drachms of borax, one drachm of Roman alum, one drachm of camphor, half an ounce of sugar candy, and a pound of ox-gall. Mix and stir well for ten minutes or so, and repeat this stirring three or four times a day for a fortnight, till it appears clear and transparent. Strain through blottingpaper, and bottle up for use.

2443. Teething .- Young children, whilst cutting their first set of teeth, often suffer severe constitutional disturbance. At first there is restlessness and peevishness, with slight fever, but not unfrequently these are followed by convulsive fits, as they are commonly called, which are caused by the brain becoming irritated; and sometimes under this condition the child is either cut off suddenly, or the foundation of serious mischief to the brain is laid. The remedy, or rather the safeguard against these frightful consequences, is triffing, safe, and almost certain, and consists merly in lancing the gum

covering the tooth which is making its way through. When teething is about it may be known by the spittle constantly drivelling from the mouth and wetting the frock. The child has its fingers often in its mouth, and bites hard any substance it can get hold of. If the gums be carefully looked at, the part where the tooth is pressing up is swollen and redder than usual; and if the finger be pressed on it the child shrinks and cries, showing that the gum is tender. When these symptoms occur, the gum should be lanced, and sometimes the tooth comes through the next day, if near the surface; but if not so far advanced the eut heals and a scar forms, which is thought by some objectionable, as rendering the passage of the tooth more difficult. This, however, is not so, for the scar will give way much more easily than the uncut gum. If the tooth do not come through after two or three days, the lancing may be repeated; and this is more especially needed if the child be very fractious, and seems in much pain. Lancing the gums is further advantageous, because it empties the inflamed part of its blood, and so relieves the pain and inflammation. The relief children experience in the course of two or three hours from the operation is often very remarkable, as they almost immediately become lively and cheerful.

2444. Cure for Toothache.— Two or three drops of essential oil of cloves put upon a small piece of lint or cotton wool, and placed in the hollow of the tooth, will be found to have the active power of curing the toothache without destroying the tooth or injuring the gums.

2445. Gutta Percha Tooth-Stopping.—Since the introduction of gutta-percha, the use of metallic succedaneum for filling decayed teeth has been supersceled, especially in cases where the cavities are large. The guttapercha is inodorous, cheap, and can be renewed as often as required. It is only necessary to soften it by warmth, either by holding it before a fire, or immersing it in boiling water. Succedaneum is best when the decayed spots are very small.

2446. Succedaneum.-Take an old silver thimble, an old silver coin, or other silver article, and with a very fine file convert it into filings. Sift through gauze, to separate the coarse from the fine particles. Take the finer portion, and mix with sufficient quicksilver to form a stiff amalgam, and while in this state, fill the cavaties of decayed teeth. This is precisely the same as the metallic amalgam used by all dentists. Caution.-As it turns black under the action of the acids of the mouth, it should be used sparingly for front teeth. A tooth should never be filled while it is aching.

2447. Rose Lipsalve.—i. Oil of almonds, three ounces; alkanet, half an ounce. Let them stand together in a warm place, then strain. Melt one ounce and a half of white wax and half an ounce of spermaceti with the oil; stir it till it begins to thicken, and add twelve drops of otto of roses. ii. White wax, one ounce; almond oil, two ounces; alkanet, one drachm; digest in a warm place, stir till sufficiently coloured, strain and stir in six drops of otto of roses.

2448. Ventilating Bedrooms. —A sheet of finely perforated zinc, substituted for a pane of glass in one of the upper squares of a chamber window, is the cheapest and best form of ventilator; there should not be a bedroom without it.

2449. A Simple Method of Ventilation.-Get a piece of deal two two inches wide and one inch thick, and as long as the width of the sashes of the window in which it is to be used. Care should be taken to ascertain the width of the sashes exactly, which may be done by measuring along the top of the lower sash, from one side of the sash frame to the other. Raise the lower sash-drop in the piece of wood, so that it rests on the bottom part of the window frame, the ends being within the stops on either side, and then close the sash upon it. If

THE QUIET MIND ENJOYS THE SWEETEST REST.

properly planed up, no draught can enter between the wood and the bottom of the sash; but the air can enter the room in an upward direction, through the opening between the top of the lower sash and the bottom of the upper sash, any direct draught into the interior of the room being prevented by the position of the lower sash.

2450. Bedclothes.—The perfection of dress, for day or night, where warmth is the purpose, is that which confines around the body sufficient of its own warmth, while it allows escape to the exhalations of the skin. Where the body is allowed to bathe protractedly in its own vapours we must expect an unhealthy effect upon the skin. Where there is too little allowance for ventilation, insensible perspiration is checked, and something analogous to fever supervenes; foul tongue, ill taste, and lack of morning appetite betray the evil.

2451. Vapour Baths may be made by putting boiling water in a pan, and placing a cane-bottom chair in the pan, the patient sitting upon it, cnveloped from head to foot in a blanket covering the bath. Sulphur, spirit, medicinal, herbal, and other baths may be obtained in the same manner. They should not be taken except under medical advice.

2452. Vapour Bath at Home. —Another equally easy but far more effectual method of procuring a vapour bath at home is to attach one end of a pieceof gutta-percha tubing to the spout of a kettle on the fire, and to introduce the other end below the chair, on which the parson who requires the bath is sitting, enveloped in a blanket as described above.

2453. Hot Water.—In bruises, hot water is the most efficacious, both by means of insertion and fomentation, in removing pain, and totally preventing discoloration and stiffness. It has the same effect after a blow. It should be applied as quickly as possible, and as hot as it can be borne. The efficacy of hot water in preventing the ill effects of fatigue is too wellknown to require notice.

2454. Thinning the Blood.-It is desirable to consider the means of thinning the blood, when it has been deprived, by too profuse transpiration in hot, dry winds, of its aqueens particles, and rendered thick and viscid. Water would easily supply this want of fluidity if it were capable of mingling with the blood when in this state; acid matter cannot be ultimately combined with the blood when the body is in this state. In order to find a menstruum by which water may be rendered capable of combining ultimately with the blood, of remaining long in combination with it, and of thinning it, we must mix it with a substance possessing the property of a soap, and consequently fit to dissolve viscous matters, and make them unite with water. The soap must contain but little salt, that it may not increase the thirst of the parched throat. It must not have a disagreeable taste, that it may be possible to drink a considerable quantity of it: and it must be capable of recruiting the strength without overloading the stomach. Now all these qualities are to be found in the yolk of egg. No beverage, therefore, is more suitable (whilst it is very agreeable) for hot, dry weather than one composed of the yolk of an egg beaten up with a little sugar according to taste, and mixed with a quart of cool spring or filtered water, half a glass of Moselle or any other Rhenish wine, and some lemon juice. The wine, however, may be omitted, and only the lemon juice be used ; in like manner, hartshorn shavings boiled in water may be substituted for the yolk of egg. Equal quantities of beef tea and whey are good for delicate infants.

2455. Beverage for Hot Weather.—The yolk of eggs beaten up, lump sugar (to taste), Rhenish wine or not, citric acid powdered, or tartarie acid (small quantity, exact quantity soon found); one or two drops of essence of lemon on a lump of sugar, to make it mix readily with the water; one quart of water. This is really an excellent, agreeable, and, without the wine, an inexpensive beverage.

2456. To Ascertain the State of the Lungs .- Persons desirous of ascertaining the true state of their lungs should draw in as much breath as they conveniently can, they are then to count as far as they are able, in a slow and audible voice, without drawing in more breath. The number of seconds they can continue counting must be carefully observed; in cases of consumption the time does not exceed ten, and is frequently less than six seconds ; in pleurisy and pneumonia it ranges from nine to four seconds. When the lungs are in a sound condition, the time will range as high as from twenty to thirty-five seconds.

2457. To Avoid Catching Cold.-Accustom yourself to the use of sponging with cold water every morning on first getting out of bed. It should be followed by a good deal of rubbing with a wet towel. It has considerable effect in giving tone to the skin, and maintaining a proper action in it, and thus proves a safeguard to the injurious influence of cold and sudden changes of temperature. Sir Astley Cooper said, "The methods by which I have preserved my own health are-temperance, early rising, and sponging the body every morning with cold water, immediately after getting out of bed,-a practice which I have adopted for thirty years without ever catching cold."

2458. How to Prepare Sea Water. - By far the simplest plan consists in the evaporation of sea-water in large quantities, preserving the resulting salt in closely-stopped vessels to prevent the absorption of moisture, and supplying it in this form to the consumer. The proportion ordered to be used is six ounces of salts to the gallon of water, the mixture to be stirred well until the salt is dissolved. Tidman's Sea Salt, which can be procured of most chemists, is specially prepared to enable persons to have a salt-water bath at home.

2459. Change the Water in which Leeches are kept.—Once a month in winter, and once a week in summer, is sufficiently often, unless the water becomes discoloured or bloody, when it should be changed every day. Either clean pond water or clean rain water should be employed.

2460. Damp Linen.—Few things are attended with more serious consequences than sleeping in damp linen. Persons are frequently assured that the sheets have been at a fire for many hours, but the question is as to what sort of fire, and whether they have been properly turned, so that every part has been exposed to the fire. The fear of creasing the linen, we know, prevents many from unfolding it, so as to be what we consider sufficiently aired : but health is of more importance than appearances; with gentleness there need be no fear of want of neatness.

2461. Dried Orange Peel added to camomile flowers, in the proportion of half the quantity of the flowers, improves the tonic.

2462. Gingerbread Aperient. —Gingerbread, made with catmeal or with barley flour, is a very agreeable aperient for children. Beware of giving children medicines too frequently.

2463. Cod-Liver Oil.-Cod-liver oil is neither more nor less than cod oil clarified; and consequently, two-thirds of its medicinal qualities are abstracted thereby. Cod oil can be purchased pure at any wholesale oil warehouse, at about one-thirtieth part of the price charged for the so-ealled cod-liver oil. Many persons who have used cod oil pure as imported, have found it to answer much better than the cod-liver oil purchased of a druggist. The best vehicle for taking cod-liver oil in is new milk, and the disagreeable flavour of the drug can be disguised, though not entirely removed by the addition of one drachin of orange peel to every eight ormes of the oil.

2464. Camomile Flowers should be gathered on a fine day, and dried upon a tray placed in the sun. All herbs for medicinal purposes and uses should be treated in the same manner.

2465. Decoction of Sarsaparilla.—Take four oncess of the root, slice it down, put the slices into four pints of water, and simmer for four hours. Take out the sarsaparilla, and beat it into a mash; put it into the liquor again, and boil down to two pints, then strain and cool the liquor. Dose, a wineglassful three times a day. Use—to purify the blood after a course of mercury; or, indeed, whenever any taint is given to the constitution, vitiating the blood, and producing eruptive affections.

2466. Preston Salts .- Take of sal-ammoniac and salts of tartar of each about two ounces; pound up the salammoniac into small bits, and mix them gently with the salts of tartar. After being well mixed, add a few drops of oil of lavender, sufficient to scent, and also a little musk; stop up in a glass bottle, and when required for use, add a few drops of water, or spirits of hartshorn, when you will immediately have strong smelling salts. The musk being expensive, may be omitted, as the salts will be good without it. Any person can for a few pence obtain these ingredients at any druggist's, and they will make salts, which, to buy prepared, would cost, at the least, eighteen pence.

2467. Destruction of Rats.— The following receipt for the destruction originated with Dr. Ure, and is highly recommended as the best known means of getting rid of these most obnoxious and destructive vermin.—Melthog's-lard in a bottle plunged in water, heated to about 150 degrees of Fahrenheit; introduce into it half an cunce of phosphorus for every pound of lard; then add a pint of proof spirit, or whisky; cork the bottle firmly after its contents have been heated to 150 degrees, taking it at the same time out of the water, and agitate smartly till the phosphorus

becomes uniformly diffused, forming a milky-looking liquid. This liquid, being cooled, will afford a white compound of phosphorus and lard, from which the spirit spontaneously separates, and may be poured off to be used again for the same purpose, but not for drinking, for none of it enters into the combination, but it merely serves to com. minute the phosphorus, and diffuse it in very small particles through the lard. This compound, on being warmed very gently, may be poured out into a mixture of wheat flour and sugar, incorporated therewith, and then flavoured with oil of rhodium, or not, at pleasure. The flavour may be varied with oil of aniseed, &c. This dough, being made into pellets, is to be laid into rat-holes. By its luminousness in the dark, it attracts their notice, and being agreeable to their palates and noses, it is readily eaten, and proves certainly fatal.

2468. To Kill Slugs.—Take a quantity of cabbage leaves, and either put them into a warm oven, or heat them before the fire till they get quite soft; then rub them with unsaited butter, or any kind of fresh dripping, and lay them in places infested with slups. In a few hours the leaves will be found covered with snails and slugs, which may then, of course, be destroyed in any way the gardener may think fit.

2469. To Destroy Slugs. — Slugs are very voracious, and their ravages often do considerable damage, not only to the kitchen garden, but to the flower-beds also. If, now and then, a few slices of turnip be put about the beds, on a summer or autumnal evening, the slugs will congregate thereon, and may be destroyed.

2470. To Exterminate Beetles.-i. Place a few lumps of unslaked lime where they fr queut.

ii. Set a dish or trap containing a little beer or syrup at the bottom, and place a few sticks shanting against its sides, so as to form a sort of gangway for the beetles to climb up it, when they will go headlong into the bait set for them.

Digitized by Microsoft®

iii. Mix equal weights of red lead, sugar, and flour, and place it nightly near their haunts. This mixture, made into sheets, forms the beetle wafers sold at the oil shops.

2471. To Kill Cockroaches.— A teacupful of well-bruised plaster of Paris, mixed with double the quantity of oatmeal, to which a little sugar may be added, although this last-named ingredient is not essential. Strew it on the floor, or in the chinks where they frequent.

2472. Earwigs are very destructive insects, their favourite food being the petals of roses, pinks, dahlias, and other flowers. They may be caught by driving stakes into the ground, and placing on each an inverted flower-pot, for the earwigs will climb up and take refuge under the pot, when they may be taken out and killed. Clean bowls of tobacco-pipes, placed in like manner on the tops of smaller sticks, are very good traps : or very deep holes may be made in the ground with a crowbar, into which they will fall, and may be destroyed by boiling water.

2473. To Destroy Ants.—Drop some quicklime on the mouth of their nest, and wash it in with boiling water; or dissolve some camphor in spirits of wine, then mix with water, and pour into their haunts; or tobacco-water, which has been found effectual. They are averse to strong scents. Camphor, or a sponge saturated with creosote, will prevent their infesting a eupboard. To prevent their elimbing up trees, place a ring of tar about the trunk, or a circle of rag moistened occasionally with creosote.

2474. To Prevent Moths.—In the month of April or May, beat your fur garments well with a small cane or elastic stick, then wrap them up in linen, without pressing the fur too hard, and put betwixt the folds some camphor in small lumps; then put your furs in this state in boxes well closed. When the furs are wanted for use, beat them well as before, and expose them for twentyfour hours to the air, which will take away the smell of the camphor. If the fur has long hair, as bear or fox, add to the camphor an equal quantity of black pepper in powder.

2475. To get rid of Moths. i. Procure shavings of cedar wood, and enclose in muslin bags, which can be distributed freely among the clothes.

ii. Procure shavings of campher wood, and enclose in bags.

iii. Sprinkle pimento (allspice) berries among the clothes.

iv. Sprinkle the clothes with the seeds of the musk plant.

v. To destroy the eggs, when deposited in woollen cloths, &c., use a solution of acetate of potash in spirits of rosemary, fifteen grains to the pint.

2476. Bugs.—Spirits of naphtha rubbed with a small painter's brush into every part of a bedstead is a certain way of getting rid of bugs. The mattress and binding of the bed should be examined, and the same process attended to, as they generally harbour more in these parts than in the bedstead. Three pennyworth of naphtha is sufficient for one bed.

2477. Bug Poison. - Proof spirit, one pint; camphor, two ounces; oil of turpentine, four ounces; corrosive sublimate, one ounce, Mix. A correspondent says, "I have been for a long time troubled with bugs, and never could get rid of them by any clean and expeditious method, until a friend told me to suspend a small bag of camphor to the bed, just in the centre, overhead. I did so, and the enemy was most effectually repulsed, and has not made his appearance since-not even for a reconnaissance!" This is a simple method of getting rid of these pests, and is worth a trial to see if it be effectual in other cases.

2478. Mixture for Destroying Flies.—Infusion of quassia, one pint; brown sugar, four ounces; ground pepper, two ounces. To be well mixed together, and put in small shallow dishes when required.

2479. To Destroy Flies in a

room, take half a teaspoonful of black pepper in powder, one teaspoonful of brown sugar, and one tablespoonful of cream, mix them well together, and place them in the room on a plate, where the flies are troublesome, and they will soon disappear.

2480. Flies.—Cold green tea, very strong, and sweetened with sugar, will, when set about the room in saucers, attract flies and destroy them.

2481. Inks.— There are many receipts published for making ink; the following is as useful and economical a mode of producing good ink as any of them:—

2482. Dr. Ure's Ink. — For twelve gallons of ink take twelve pounds of bruised galls, five pounds of gum, five pounds of green sulphate of iron, and twelve gallons of rain-water. Boil the galls with nine gallons of the water for three hours, adding fresh water to supply that lost in vapour; let the decoction settle, and draw off the clear liquor. Add to it the gum, previously dissolved in one and a half gallons of water; and mix the whole.

2483. Ink Powder is formed of the dry ingredients for ink, powdered and mixed. Powdered gal's, two pounds; powdered green vitriol, one pound; powdered gum, eight ounces. Two ounces of this mixture will make one p nt of ink. Cost: galls, 1s. 4d. per pound; green vitriol, 1d. per pound; powdered gum, 1s. 5d. per ponnd.

2484. Red Writing Ink.--Best pround Brazil wood, four ounces; diluted acetic acid, one pint; alum, half an ounce. Boil the ingredients slowly in an enamelled vessel for one hour, strain, and add an ounce of gum.

2485. Marking Ink without Preparation. — There are several receipts for this ink, but the following is said to be one of the best of its kind: —Dissolve separately, one ounce of nitrate of silver, and one and a half ounce of best washing soda in distilled or rain water. Mix the solutions, and collect and wash the precipitate in a filter; whilst still moist, rub it up in a marble or Wedgwood mortar with three drachms of tartaric acid; add two ounces of distillel water, mix six drachms of white sugar, and ten drachms of powderel gum arabic, half an ounce of archil, and water to make up six ounces in measure.

2486. Ink for Zinc Garden Labels.—Verdigris, one ounce; salammoniac, one ounce; lampblack, half an ounce; water, half a pint. Mix in an earthenware mortar, without using a metal spatula. *Directions.*—To be shaken before use, and u-el with a clean quill pen, on bright zinc. Nde Another kind of ink for zinc is also used, made of chloride of platinum, five grains, dissolved in one ounce of distilled or rain watr; but the first, which is much less expensive, answe s perfectly, if used as directed, on clean bright zinc.

2486* Manifold Writing. - The demand for a rapid and simple method of multiplying letters, circulars, &c., has led in recent years to the invention of several ingenious processes. So few copies are obtainable by the ordinary reporters' system of sheets of tissue paper, or "fimsv," interleaved with sheets of prepared black paper. that various kinds of "grap's" have been produced, by which upwards of a hundred, and in some cases many more, copies may be produced from one writing. The "graph" process usually consists of transferring a writing made in an aniline dye on to a gelatine surface, from which, by the application of succes-ive sheets of paper, subjected to a smoothing pressure by the hand, a number of copies may be obtained, in a manner very similar to the ordinary lithographic process. All those which may be classed as "gelatine transfer " processes are, however, open to the objection that, after a certain number of copies, the colour grows very faint. Some other methods of manifold writing, such as the Edison, the Trypograph, the Cyclostyle, &c. (by which 1,000 copies can be taken from one writing), do not possess this fault, being based on a principle of a fine stencil on prepared paper, and squeezing ink through the minute perforations on to a sheet of paper fixed underneath. The writing in these stencil systems, however, has a "dotty" and broken appearance, displeasing to many eyes-the Cyclostyle being, perhaps, least faulty in this respect. For those who would like to make a gelatine "graph," we append the following recipe : - Six parts by weight of pure glycerine, four parts by weight of water, two parts of barium sulphate, and one part of sugar. Mix them, and let them soak for twenty-four hours; then melt at a gentle heat, stir until thoroughly mixed, and pour the composition into a tray. Any chemist will supply an aniline dye for the ink.

2487. Cements. -Theterm"cement" includes all those substances employed for the purpose of causing the adhesion of two or more bodies, whether originally separate, or divided by an accidental fracture. As the various substances that may require comenting differ very much in texture, &c., a number of cements possessed of very differ nt properties are required, because a cement that answers admirably under one set of circumstances may be perfectly useless in others. The general principles upon which the success or failure of cementing usually depends are :- The different parts of a solid are held together by an attraction. between their several particles, which is termed the attraction of cohesion. This attraction acts only when the particles are in the closest possible contact: even air must not be between them. If, after breaking any substance, we could bring the particles into as close a contact as before, and perfectly exclude the air, they would re-unite, and be as strongly connected as ever. But in general this is impossible: small particles of grit and dust Digitized by M get between them ; the film of interposed air cannot be removed; and thus, however firmly we press the edges of a broken cup together, it remains cracked china still. The cohesion between the particles of the cement is very much less than the adhesion of the cement to other bodies : and if torn apart, the connected joint gives way, not by the loosening of the adhesion, but by the layer of cement splitting down the centre. Hence the important rule that the less cement in a joint the stronger it is. To unite broken substances with a thick cement is disadvantageous, the object being to bring the surfaces as closely together as possible. The general principles that ought always to be borne in mind having been mentioned, the manufacture and uses of some of the more useful cements may be described.

2488. Mouth Glue.—The very useful preparation sold under this title is merely a thin eake of soluble glue, which, when moistened with the tongue, furnishes a ready means of uniting papers, &c. It is made by dissolving one pound of fine glue or gelatinein water, and adding half a pound of brown sugar, boiling the whole until it is sufficiently thick to become solid on cooling; it is then poured into moulds, or on a slab slightly greased, and cut into the required shape when cool. (See Liquip GLUE, No. 2491.)

2489. Paste is usually made by rubbing up flour with cold water, and boiling; it a little alum is mixed before boiling it is much improved, being less clammy, working more freely in the brush, and thinner, a less quantity is required, and it is therefore stronger. If required in large quantity, as for papering rooms, it may be made by mixing one quartern of flour, one quarter pound of alum, and a little warm water; when mixed, the requisite quantity of boiling water should be poured on whilst the mixture is being stirred. Paste is only adapted to cementing paper; when used it should spread on one side of the paper, icroson ®

which should then be folded with the pasted side inwards, and allowed to remain a few minutes before being opened and used; this swells the paper, and permits its being more smoothly and securely attached. If kept for a few days, paste becomes mouldy, and after a short time putrid; this inconvenience may be obviated by the use of—

2490. Permanent Paste, made by adding to each half-pint of flour paste without alum, fifteen grains of corrosive sublimate, previously rubbed to powder in a mortar, the whole to be well mixed; this, if prevented from drying, by being kept in a covered pot, remains good any length of time, and is therefore convenient; but unfortunately it is extremely poisonous, though its excessively nauseous taste would prevent its being swallowed accidentally. It possesses the great advantage of not being liable to the attacks of insects.

2491. Liquid Glue.—The liquid glue of the shops is made by dissolving shellac in water, by boiling it along with borax, which possesses the peculiar property of causing the solution of the resinous lac. This preparation is convenient from its cheapness and freedom from smell; but it gives way if exposed to long-continued damp, which that made with naphtha resists.

2492. Common Glue.-Of the use of common glue very little need be said : it should always be prepared in a gluepot or double vessel, to prevent its being burned, which injures it very materially. The chief objection to the use of this contrivance is, that it renders it impossible to heat the glue in the inner vessel to the boiling point ; this, however, can be obviated by employing in the outer vessel some liquid which boils at a higher temperature than pure water, such as a saturated solution of salt (made by adding onethird as much salt as water). This boils at 224° Fahr., 12° above the heat of boiling water, and enables the glue in the inner vessel to be heated to

a much higher temperature than when pure water is employed. If a saturated solution of nitre is used, the temperature rises still higher.

Diamond Cement.-2493.Soak isinglass in water till it is soft; then dissolve it in the smallest possible quantity of proof spirit, by the aid of a gentle heat; in two ounces of this mixture dissolve ten grains of ammoniacum, and whi st still liquid add half a drachm of mastic, dissolved in three drachms of rectified spirit; stir well together, and put into small bottles for sale. Directions for Use .--Liquefy the cement by plunging the bottle in hot water, and use it directly. The cement improves the oftener the bottle is thus warmed; it resists the action of water and moisture perfectly.

2494. Rice Flour Cement .--An excellent cement may be made from rice flour, which is at present used for that purpose in China and Japan. It is only necessary to mix the rice flour intimately with cold water, and gently simmer it over a fire, when it readily forms a delicate and durable cement, not only answering all the purposes of common paste, but admirably adapted for joining together paper, cards, &c., in forming the various beautiful and tasteful ornaments which afford much employment and amusement to the ladies. When made of the consistence of plaster-clay, models, busts, basrelievos, &c., may be formed of it; and the articles, when dry, are susceptible of high polish, and are very durable.

2495. The White of an Egg, well beaten with quicklime, and a small quantity of very old cheese, forms an excellent substitute forcement, when wanted in a hurry, either for broken china or old ornamental glassware.

2496. Cement for Broken China, Glass, &c.—This cement being nearly colourless, possesses advantages which liquid glue and other cements do not.—Dissolve half an ounce of gum acacia in a winegless of 348 AT NIGHT NATURE IS IN MOURNING FOR THE LOSS OF THE SUN.

boiling water; add plaster of Paris sufficient to form a thick paste, and apply it with a brush to the parts required to be commented together.

2497. Lime and Egg Cement is frequently made by moistening the edges to be united with white of egg, dusting on some lime from a piece of muslin, and bringing the edges into contact. A much better mode is to slake some freshly-burned lime with a small quantity of boiling water; this occasions it to fall into a very fine dry powder, if excess of wa'er has not been added. The white of egg used should be intimately and thoroughly mixed, by beating with an equal bulk of water, and the slaked lime added to the mixture, so as to form a thin paste, which should be used speedily, as it soon sets. This is a valuable cement, possessed of great strengh, and capable of withstanding boiling water. Cements made with lime and blood, scraped cheese or curd, may be regarded as inferior varieties of it.

2498. White Lead as Cement. —Cracked vessels of earthenware and glass may often be nsefully, though not ornamentally, repaired by white lead spread on strips of calico, and secured with bands of twine.

2499. Marine Glue.—In point of strength, all ordinary cements yield the palm to Jeffery's Patent Marine Glue, a compound of India-rubber, shellae, and coal-tar naphtha. Small quantities can be purchased at most of the tool warehouses, at cheaper rates than it can be made. The colour of this glue, however, prevents its being much used.

2500. Coaguline.—An exceedingly strong, and at the same time a transparent and colourless cement is made by Messrs. Kay Brothers, of Stockport, and is sold by most fancy stationers and chemists under the name of Coaguline. It is easily and quickly applied, and will be found extremely serviceable in repairing glass, china, and stone articles. It is inexpensive.

2501. Red Cement which is

employed by instrument makers for cementing glass to metals, and which is very cheap, and exceedingly useful for a variety of purposes, is made by melting five parts of black rosin, ane part of yellow wax, and then stirring in gradually one part of red ochre or Venetian red, in fine powder, and previously well dried. This cement requires to be me ted before use, and it adheres hetter if the objects to which it is applied are warmed.

2502. A Soft Cement for Corks.—A soft cement, of a somewhat similar character to that just described, is useful for covering the corks of preserved fruit, and other bottles. It is made by melting yellow wax with an equal quantity of rosin, or of common turpentine (not oil of turpentine, but the resin), using the latter for a very soft cement, and stirring in, as before, some dried Venetian r.d.

2503. Mastic Cement.-This is employed for making a superior coating to inside walls, but must not be confounded with the resin mastic. It is made by mixing twenty parts of wellwashed and sifted sharp sand with two parts of litharge and one of freshly burned and slaked quicklime, in fine dry powder. This is made into a putty, by mixing with linseed oil. It sets in a few hours, having the appearance of light stone; and we mention it. as it may be frequently employed with advantage in repairing broken stonework (as steps), by filling up the missing parts. The employment of Roman cement, plaster, &c., for masonry work, hardly comes within the limits of Dome-tic Manipulation.

2504. Cement for Leather and Cloth.—An adhesive material for uniting the parts of boots and shoes, and for the seams of articles of clothing, may be made thus:—Take one pound of gutta-percha, four ounces of India rubber, two ounces of pitch, one ounce of shellac, two ounces of oi'. The ingredients are to be melted together, and used hot.

2505. Birdlime. - Take any

quantity of lin-eed oil, say half a pint ; put it into an old pot, or any vessel that will stand the fire without breaking —the vessel must not be more than onethird full ; put it on a slow fire, stir it eccasionally until it thickens as much as required; this will be known by cooling the stick in water, and trying it with the fingers. It is best to make it rather harder than for use. Then pour it into cold water. It can be brought back to the consistency required with a little Archangel tar.

2506. Anglo-Japanese Work. -This is an elegant and easy domestic Take yellow withered leaves, art. dissolve gum, black paint, copal varnish, &c. Any articles, such as an old tea-caddy, flower-pots, fire-screens, screens of all descriptions, work-boxes, &c., may be ornamented with these simple materials. Select perfect leaves, dry and press them between the leaves of books; rub the surface of the article to be ornamented with fine sand paper, then give it a coat of fine black paint, which should be procured mixed at a colour shop. When dry rub smooth with pumice-stone, and give two other coats. Dry. Arrange leaves in any manner and variety, according to taste. Gum the leaves on the under side, and press them upon their places. Then dissolve some isinglass in hot water, and brush it over the work. Drv. Give three coats of copal varnish, allowing ample time for each coat to dry. Articles thus ornamented last for years, and are very pleasing.

2507. Ornamental Leather Work.—An excellent imitation of carved oak, suitable for frames, boxes, vaces, and ornaments in endless variety, may be made of a description of leather called basil. The art consists in simply cutting out this material in imitation of natural objects, and in impressing upon it by simple tools, either with or without the aid of heat, such marks and characteristics as are necessary to the imitation. The rules given with regard to the imitation of leaves and

flowers apply to ornamental leather work. Begin with a simple object, and proceed by degrees to those that are more complicated. Cut out an ivy or an oak leaf, and impress the veins upon it; then arrange these in groups, and affix them to frames, or otherwise. The tools required are ivory or steel points of various sizes, punches, and tin shapes, such as are used for confectionery. The points may be made out of the handles of old tooth-brushes. Before cutting out the leaves the leather should be well soaked in water, until it is quite pliable. When dry, it will retain the artistic shape. Leaves and stems are fastened together by means of liquid glue, and varnished with any of the drying varnishes, or with sealingwax dissolved to a suitable consistency in spirits of wine. Wire, cork, guttapercha, bits of stems of trees, &c., may severally be used to aid in the formation of groups of buds, flowers, seedvessels. &c.

2508. Black Paper Patterns. —Mix some lamp-black with sweet oil. With a piece of flannel cover sheets of the paper dry with the mixture; dab the paper dry with a bit of fine linen. When using, put the black side on another sheet of paper, and fasten the corners together with small pins. Lay on the back of the black paper the pattern to be drawn, and go over it with the point of a steel drawing pencil : the black will then leave the impression of the pattern on the undersheet, on which you may draw it with ink.

2509. Patterns on Cloth or Muslin are drawn with a pen dipped in stone blue, a bit of sugar and a little water; wet to the consistence wanted.

2510. Feather Flowers: Materials.—Procure the best white swan or goose feathers; have them plucked off the fowl with care not to break the web; free them from down, except a small quantity on the shaft of the feather. Get also a little fire wire, different sizes; a few skeins of fine floss silk, some good cotton wool or

350 EATING AND DRINKING SHOULDN'T KEEP US FROM THINKING.

wadding, a reel of No. 4 Moravian cotton, a skein of Indian silk, some starch and gum for pastes, and a pair of small sharp scissors, a few sheets of coloured silk paper, and some water colours.

2511. Patterns for Petals.— Having procured two good specimens of the flower you wish to imitate, carefully pull off the petals of one, and, with a piece of tissue paper, cut out the shape of each, taking care to leave the shaft of the feather at least half an inch longer than the petal of the flower. Carefully bend the feather with the thumb and finger to the proper shape; mind not to break the web.

2512. Stem and Heart of a Flower .-- Take a piece of wire six inches long; across the top lay a small piece of cotton wool, turn the wire over it, and wind it round until it is the size of the heart or centre of the flower you are going to imitate. If a single flower, cover it with paste or velvet of the proper colour, and round it must be arranged the stamens; these are made of fine Indian silk, or feathers may be used for this purpose. After the petals have been attached, the silk or feather is dipped into gum, and then into the farina. Place the petals round, one at time, and wind them on with Mo ravian cotton, No. 4. Arrange them as nearly like the flower you have for a copy as possible. Cut the stems of the feathers even, and then make the calyx of feathers, cut like the pattern or natural flower. For the small flowers the calyx is made with paste. Cover the stems with paper or silk the same as the flowers; the paper must be cut in narrow strips, about a quarter of an inch wide.

2513. Pastes of Calyx, Hearts, and Buds of Flowers.—Take common white starch and mix it with gum water until it is the substance of thick treacle; colour it with the dyes used for the feathers, and keep it from the air.

2514. To make the Farina.— Use common ground rice, mixed into a stiff paste with any dye; dry it before the fire, and when quite hard, pound it to a fine powder. The buds, berries, and hearts of some double flowers are made with eotton wool, wound around wire, moulded to the shape with thumb and finger. Smooth it over with gum water, and when dry, cover the buds, berries, or calyx with the proper eoloured pastes; they will require one or two coats, and may be shaded with a little paint, and then gummed and left to dry.

2515. Flowers of Two or more Shades are variegated with water colours, mixed with lemon juice, ultramarine and ehrome for blue; and to produce other effects, gold may also be used in powder, mixed with lemon juice and gum water.

2516. To Dye Feathers Blue. Into two pennyworth of oil of vitriol mix two pennyworth of the best indigo in powder; let it stand a day or two; when wanted shake it weil, and into a quart of boiling water put one tablespoonful of the liquid. Stir it well, put the feathers in, and let them simmer a few minutes.

2517. Yellow.—Put a tablespoonful of the best turmeric into a quart of boiling water; when well mixed put in the feathers. More or less of the turmeric will give them different shades, and a very small quantity of soda will give them an orange hue.

2518. Green. — Mix the indigo liquid with turmeric, and pour boiling water over it; let the feathers simmer in the dye until they have acquired the shade you want them.

2519. Pink. — Three good pink saucers in a quart of boiling water, with a small quantity of cream of tartar. If a deep colour is required, use four saucers. Let the feathers remain in the dye several hours.

2520. Red.—In a quart of boiling water dissolve a teaspoonful of creap of tartar; put in one tablespoonful of prepared cochineal, and then a few drops of muriate of tin. This dye is expensive, and scarlet flowers are best made

with the plumage of the red ibis, which can generally be had of a bird-fancier or bird-stuffer, who will give directions how it should be applied.

2521. Lilac. — About two teaspoonfuls of cudbear into about a quart of boiling water; let it simmer a few minutes before you put in the feathers. A small quantity of cream of tartar turns the colour from lilac to amethyst.

2522. Black; Crimson.—See Instructions upon Dyeing, par. 2682, et seq. 2523. Preparation of Fea-

2523. Preparation of Feathers for Dyeing.—The feathers must be put into hot water, and allowed to drain before they are put into the dyes. After they are taken out of the dye, rinse them two or three times in clear cold water (except the red, which must only be done once), then lay them on a tray, over which a cloth has been spread, before a good fire; when they begin to dry and unfold, draw each feather gently between your thumb and finger, until it regains its proper shape.

2524. Leaves of the Flowers. —These are made of preen feathers, cut like those of the natural flower, and serrated at the edge with a very small pair of scissors. For the calyx of a moss-rose the down is left on the feather, and is a very good representation of the moss on the natural flower.

2525. Waxen Flowers and Fruit.—There is no art more easily acquired, nor more encouraging in its immediate results, than that of modelling flowers and fruit in wax. The art, however, is attended by this drawback—that the materials required are somewhat expensive.

2526. Materials for Wax Flowers.—The appliances required for commencing the making of waxen flowers will cost from 20s. to 30s., and may be obtained at most fancy repositories in large towns. Persons wishing to commence the art would do well to inquire for particulars, and see specimens of materials; because in this, as in every other pursuit, there are novelties and improvements being

introduced, which no book can give an idea of.

2527. Petals and Leaves of Wax Flowers are made of sheets of coloured wax, which may be purchased in packets of assorted colours.

2528. The Stems are made of wire of suitable thicknesses, covered with silk, and overlaid with wax; and the leaves are frequently made by thin sheets of wax pressed upon leaves of embossed calico. Leaves of various descriptions are to be obtained of the persons who sell the materials for wax flower making.

2529. Models for Wax Flowers. —Ladies will often find among their discarded artificial flowers, leaves and buds that will serve as the base of their wax models.

2530. Natural Models for Wax Flowers.—The best guide to the construction of a flower—far better than printed diagrams or patterns—is to take a flower, say a *tulip*, a rose, or a *camellia*. If possible, procure *two* flowers, nearly alike; and carefully pick one of them to pieces; lay the petals down in the order in which they are taken from the flower, and then cut paper patierns from them, and number them from the centre of the flower, that you may know their relative positions.

2531. Putting Petals together.-The perfect flower will guide you in getting the wax petals together, and will enable yon to give, not only to each petal but to the contour of the flower. the characteristics which are natural to it. In most cases, they are merely pressed together and held in their places by the adhesiveness of the wax. From the paper patterns the wax petals or other portions of the flowers They should be cut may be cut, singly, and the seissors should be frequently dipped into water, to prevent the wax adhering to the blades.

2532. Utilisation of Scraps of Wax.—The scraps of wax that fall from the cutting will be found useful for making seed vessels, and other parts of the flowers.

2533. Leaves of Flowers.— Where the manufactured foundations cannot be obtained, patterns of them should be cut in paper; the venous appearance may be imparted to the wax by pressing the leaf upon it.

2534. Sprigs of Plants.—In the construction of sprigs, it is most important to be guided by sprigs of the natural plant, as various kinds of plants have many different characteristics in the grouping of their flowers, leaves, and branches.

2535. Selection of Sheets of Wax.—When about to copy a flower, take care in the selection of good sheets of wax, and see that their colours are precisely those of the flower you desire to imitate.

2536. Imitation of Tints, Stripes, Spots, &c.—For the tints, stripes, and spots of variegated flowers, you will be supplied with colours among the other materials; and the application of them is precisely upon the principle of water-colour painting.

2537. Fruit, &c., in Wax.-For the imitating of fruit in wax, very different rules are to be observed. The following directions may, however, be generally followed:-The material of which moulds for waxen fruit should be composed is the best plaster of Paris, such as is used for plaster casts, &c. If this cannot be procured, the inferior plaster, from the oil-shop, may be substituted, if it can be obtained quite fresh. If, however, the plaster is faulty, the results of the modelling will of course be more or less faulty also. It is the property of plaster of Paris to form a chemical union with water, and to form a paste which rapidly "sets" or hardens into a substance of the density of firm chalk. The mould must therefore be formed by impression from the object to be imitated, made upon the plaster before it sets.

2538. Causes of Want of Accuracy.—The use of an elastic fruit in early experiments leads to a want of accuracy in the first steps of the operation, which causes very annoying difficulties afterwards; and therefore a solid, inelastic body—an egg boiled hard—is recommended as the first object to be imitated.

2539. Making the Moulds— First Half.—Having filled a small pudding basin about three-quarters full of damp sand (the finer the better), lay the egg lengthways in the sand, so that half of it is above, and half below, the level of the sand, which should be perfectly smooth around it. Then prepare the plaster in another basin, which should be half full of water. Sprinkle the plaster in quickly till it comes to the top of the water, and then, having stirred it for a moment with a spoon, pour the whole upon the egg in the other basin.

2540. Making the Moulds. Second Half.-While the half mould thus made is hardening thoroughly, carefully remove every particle of plaster from the basin in which it was mixed, and also from the spoon which has been used. This must be done by placing them both in water and wiping them perfectly clean. This is highly important, since a small quantity of plaster which has set will destroy the quality of a second mixing if it is incorporated therewith. In about five minutes the half mould will be fit to remove, which may be done by turning the basin up with the right hand (taking care not to lose the sand), so that the mould falls into the left hand. The egg should then be genily allowed to fall back on the sand out of the mould; if, however, it adheres, lightly scrape the plaster from the edge of the mould, and then shake it out into the hollow of the hand. If, however, the exact half of the egg has been immersed in the sand, no such difficulty will arise; this shows how important is exactness in the first position of the object from which a casting is to be taken. The egg being removed and laid aside, the mould or casting must be "trimmed;" that is, the sand must be brushed from

the flat surface of the mould with a nail-brush very slightly, without couching the extreme and sharp edges where the hollow of the mould commences. Then upon the broad edge from which the sand has been brushed, make four equi-distant hollows (with the round end of a table-knife), like the deep impression of a thimble's-end. These are to guide hereafter in the fixing of the second half of the mould. The egg should now be replaced in the casting, and the edge of the cast, with the holes, thoroughly lubricated with sweet oil, laid on with a feather, or what is better, a large camel-hair brush.

2541. Casting Second Half of Mould.—Into the small pudding basin from which the sand has been emptied, place with the egg uppermost the half mould, which, if the operation has been managed properly, should fit close at the edges to the side of the vessel; then prepare some more liquid plaster as before, and pour it upon the egg and mould, and while it is hardening, round it with the spoon as with the first half.

2542. Completion of Mould. —In due time remove the whole from the basin; the halves will be found readily separable, and the egg being removed, the mould is ready to cast in, after it has been set aside for an hour or two, so as to completely harden. This is the simplest form of mould, and all are made upon the same principle.

2543. Casting Egg in Wax. —The casting of an egg is not merely interesting as the first step in a series of lessons, but as supplying a means of imitating peculiarly charming objects, which the student of natural history tries almost in vain to preserve. We shall proceed, then, with the directions for the casting of an egg in the mould.

2544. Materials required.—For the first experiments, common yellow wax may be used as the material, or the ends of half-burnt wax candles. The materials of the hard (not tallow) composition mould candles will also answer.

2545. Large Castings made Hollow .- Every large object to be imitated in wax should be cast hollow ; and therefore, though the transparent lightness required in the imitation of fruits is not requisite in an artificial egg, the egg may be cast upon the same principle as a piece of fruit, in the following manner. Firstly. The two pieces of the plaster of Paris mould must be soaked in hot water for ten minutes. Secondly. The wax should in the meantime bevery slowly melted in a small tin sancepan, with a spout to it, care being taken not to allow it to boil, or it will be discoloured. As to the quantity of wax to be melted, the following is a general rule :- If a lump, the size of the object to be imitated, be placed in the saucepan, it should be sufficient for casting twice, at least. Thirdly. As soon as the wax is melted thoroughly, place the saucepan on the hob of the grate, and taking the parts of the mould from the hot water, remove the moisture from their surfaces by pressing them gently with a hand-kerchief or soft cloth. It is necessary to use what is called in some of the arts "a very light hand" in this operation, especially in drying moulds of fruita whose aspect possesses characteristic irregularities-such as those on the orange, the lemon, or the cucumber. The mould must not be wiped, but only pressed. If the water has not been hot enough, or if the drying is not performed quickly, the mould will be too cold, and the wax will congeal too rapidly, and settle in ridges and streaks; on the other hand, if the wax has been made too hot, it will adhere to the mould, and refuse to come out entire. Fourthly. Having laid the two halves of the mould so that there can be no mistake in fitting the one in its exact place quickly on the other, pour from the saucepan into one of the half moulds nearly as much wax as will fill the hollow made by the model (egg), quickly Dignized by Microson B

fit the other half on the top of it, squeeze the two pieces tightly together in the hand, and still holding them thus, turn them over in every possible position, so that the wax which is slowly congealing in the internal hollow of the mould may be of equal thickness in all parts. Having continued this process at least two minutes, the hands (still holding and turning the mould) may be immersed in cold water to accelerate the cooling process. The perfect congealment of the wax may be known after a little experience by the absence of the sound of fluid on shaking the As soon as the mould. Fifthly. mould is completely cooled, the halves may be separated carefully, the upper being litted straight up from the under, and if the operation has been properly managed, a waxen egg will be turned out of the mould. Lastly. The egg will only require trimming, that is, removing the ridge which marks the line at which the halves of the mould joined, and polishing out the scratches or inequalities left by the knife with a piece of soft rag, wet with spirits of turpentine or spirits of wine. It is always desirable to make several castings of the same object, as the moulds are apt to get chipped when laid by in a cupboard; and for this reason, as well as for the sake of practice, we recommend our pupils to make at least a dozen waxen eggs before they proceed to any other object. If they succeed in this completely, they may rest assured that every difficulty which is likely to meet them in any future operation will be easily overcome.

2548. Colouring the Wax. — While the wax is yet on the hob, and in a fluid state, stir into it a little *flake* white, in powder, and continue to stir the mixture while it is being poured into the half mould. It will be found that unless the fixing and shaking of the moulds is managed quickly, the colouring matter will settle on the side of the half into which the mixture is ponred; a little care in manipulation is, therefore again requisite. The colouring of the wax is a matter which comes easily enough by experiment. Oranges, lemons, large gooseberries, small cucumbers, &c., &c., are excellent objects for practice.

2547. Close Imitation of the Surface.—It will be noted by the accurate observer that the shell of the common hen's egg has a number of minute holes, which destroy the perfect smoothness of its appearance. This peculiarity is imitated in the following simple manner:—Iu the first place, very slightly prick with a fine needle the surface of your waxen egg, and then, having smeared it with spirits of turpentine, rub the surface all over; so as nearly to obliterate the marks of the needle point.

2548. Diaphanie.—This is a beautiful, useful, and inexpensive art, easily acquired, and producing imitations of the richest and rarest stained glass; and also of making blinds, screens, skylights, Chinese lanterns, &c., in every variety of colour and design.

2549. Imitation of Coloured Glass,-In decorating his house an Englishman spends as much money as he can conveniently spare; the elegances and refinements of modern taste demand something more than mere comfort ; yet though his walls are hung with pictures, his drawingrooms filled with bijoutcrie, how is it that the windows of his hall, his library, his staircase, are neglected? The magnifi-The reason is obvious. cent historical old stained glass might be envied, but could not be brought within the compass of ordinary means. Recent improvements in printing in colours led the way to this beautiful invention, by which economy is combined with the most perfect results. A peculiar kind of paper is rendered per. fectly transparent, upon which designs are printed in glass colours (vitre de couleurs), which will not change with the light. The paper is applied to the glass with a clear white varnish, and when dry, a preparation is finally ap-

plied, which increases the transparency, and adds tenfold brilliancy to the effect.

2550. Imitation of Half-Light .- There is another design, printed in imitation of the half-light (abat-jour); this is used principally for a ground, covering the whole surface of the glass, within which (the necessary spaces having been previously cut out before it is stuck on the glass) are placed medallion centres of Watteau figures, perfectly transparent, which derive increased brilliancy from the semi-transparency of the surrounding ground. This is by far the cheapest method, though involving extra trouble, as the plain grounds printed in sheets are only a fourth the price of the sheets which contain the medallion Watteau centres or other small designs suitable for the purpose.

2551. Sheets of Designs.— The transparent sheets measure 20½ in. by 16½, and are ready for immediate use. The other articles required are some clear white varnish, some liqueur diaphane, brushes, metal palettes, and ivory sticks. These are all the appliances required.

2552. Calculation of Quantities.—To ascertain the quantity of designs required, measure your glass carefully, and then calculate how many sheets it will take (the sheets being 20½ in. by 16½ in. as given above). The sheets are arranged so that they can be joined together continuously, or cut to any size or shape.

2553. Practical Instructions -Choose a fine day for the operation, as the glass should be perfectly dry, and unaffected by the humidity of the atmosphere. Of course, if you have a choice, it is more convenient to work on your glass before it is fixed in the frame. If you are working on a piece of unattached glass, lay it on a, fat table (a marble slab is preferable), over which you must previously lay a piece of baize or cloth to keep the glass steady. The glass being thus fixed, clean and polish the side on which you intend to

operate (in windows this is the inner side), then with your brush lay on it very equably a good coat of the prepared varnish ; let this dry for an hour, more or less, according to the dryness of the atmosphere and the thickness of the coat of varnish; meantime cnt and trim your designs carefully to fit the glass (if it is one entire transparent sheet you will find little trouble); then lay them on a piece of paper, face downwards, and damp the back of them with a sponge, applied several times, to equalize the moisture. In this operation arrange your time so that your designs may now be finally left to dry for fifteen minutes before application to the glass, the varnish on which has now become tacky or sticky, and in a proper state to receive them. Apply the printed side next to the glass without pressure ; endeavour to let your sheet fall perfectly level and smooth on your glass, so that you may avoid leaving creases, which would be fatal. Take now your palette, lay it flat on the design, and press out all the air-bubbles, commencing in the centre, and working them out at the sides; an ivory stick will be found useful in removing creases; you now leave this to dry, and after twenty-four hours apply a slight coat of the liqueur diaphane, leaving it another day, when, if dry, apply a second coat of the same kind, which must be left several days; finally, apply a coat of varnish over all.

2554. Probable Besults.—If these directions are carefully followed, your glass will never be affected by time or any variations in the weather; it will defy hail, rain, frost, and dust, and can be washed the same as ordinary stained glass, to which, in some respects, it is even superior.

2555. Application of Diaphanie.—It is impossible to enumerate the variety of articles to the manufacture of which Diaphanie may be successfully applied, as it is not confined to glass, but can be done on silk, parchment, paper, linen, &c., after they have been made transparent, which

may be accomplished in the following manner:-

2556. Management of Paper, &c.—Stretch your paper, or whatever it may be, on a frame or drawing board, then apply two successive coats (a day between each) of diaphanous liquor, and after leaving it to dry for several days, cover it with a thin layer of very clear size, and when dry it will be in a fit state to receive the coat of varnish and the designs.

2557. Management of Textile Fabrics.—Silk, linen, or other stuffs should be more carefully stretched, and receive a thicker coat of size than paper or parchment; the latter may be strained on a drawing or any other smooth board, by damping the sheet, and after pasting the edges, stretching it down while damp. Silk, linen, and other stuffs require to be carefully stretched on a suitable frame. Whatever you use, take great care to allow time to dry before applying the liqueur diaphane.

2558. Screens, &c:, in Diaphanie.—All kinds of screens, lamp shades and glasses, lanterns, &c., &c., may be made in this way, as heat will produce no effect upon them. The transparent pictures are successful, because they may be hung on a window frame or removed at will, and the window blinds are superior to anything of that kind yet produced.

2559. Vitremanie is a process of imitating painting on glass similar to Diaphanie, and Potichomanie is a process of like nature by which glass plates, vases, &c., are made to resemble porclain.

2560. Decalcomanie. — This recently discovered and beautiful art consists in transferring coloured drawings to glass, porcelain, china, wood, silk, furniture, plaster of Paris, alabaster, ivory, paper, paper hangings, windows, tea trays, oil cloth, and all kinds of fancy articles; in short, materials of any kind, shape, or size, provided they possess a smooth surface, can be decorated with Decalcomanic; the immediate result being an exact resemblance to painting by hand. The art itself is simple and ingenious, and while affording agreeable occupation to ladies, it may be made to serve many useful purposes, on account of the numerous objects which will admit of being thus ornamented.

2561. Materials Employed in Decalcomanie.—i. A bottle of transfervarnish forfixing the drawings. ii. A bottle of light varnish to pass over the drawings when fixed. iii. A bottle of spirit to clean the brushes, and to remove those pictures which may not be successful. iv. A piece of beaver cloth about nine inches square. v. A paper-knife and roller. vi. Two or three camel-hair brushes. vii. A basin of water. viii. A bottle of opaque varnish.

2562. Instructions. — Thoroughly clean and free from grease the article to be decorated; then, having cut off the white paper margin of the drawing, dip one of the brushes into the transfer varnish, and give it a very light coat, being especially careful to cover the whole of the coloured portion, but not to allow it to touch the blank paper; then lay the drawing, face downwards, on the object to be ornamented, taking care to place it at once where it is to remain, as it would be spoilt by moving. If the varnish, on its first application, is too liquid, allow the picture to remain for about ten minutes to set. Moisten the cloth with water, and lay it gently on the drawing which has been previously laid in its place on the object to be decorated; then rub it over with the paper-knife or roller, so as to cause the print to adhere in every part; this done, re-move the cloth, well soak the paper with a camel-hair brush dipped in water, and immediately after lift the paper by one corner, and gently draw it off. The picture will be left on the object, while the paper will come off perfectly white. Care must be taken that the piece of cloth, without being too wet, is sufficiently so to saturate

Digitized by Microsoft ®

the paper completely. The drawing must now be washed with a camelhair brush, in clean water, to remove the surplus varnish, and then left till quite dry. On the following day, cover the picture with a light coat of the fixing varnish, to give brilliancy to the colours.

2563. To Ornament Dark-coloured Objects, such as the bindings of books. Russia leather, blotting-cases, leathern eags, &c., the picture must be previously covered with a mixture of opaque white varnish, taking care not to pass beyond the outline of the design. On the following day, proceed according to the instructions given in the preceding paragraph.

2564. To ornament Silk, Paper, or Articles which will not bear wetting. -Varnish the picture with the transfer varnish, as previously explained, following the outline of the design, then allow it to dry for an hour or two; when quite dry, pass a damp sponge over the entire surface of the sheet, so as to remove the composition which surrounds the picture, and which may spoil the object. Let the paper dry once more, and varnish the picture again with the transfer varnish; in about ten minutes, place it face downward on the object to be decorated, and rub it with the paper-knife or roller, over the whole of its surface. Finally, moisten the paper with a wet brush, allow it to remain sufficiently long to become moist, then strip the paper off. To remove a spoilt picture from any object. dip a soft rag in the essence, and rub it over the surface.

2565. To insure a Successful Result, care must be taken to give a very light coating of varnish to the parts to be transferred. When the varnish is first applied it is very liquid, and must remain ten minutes, the best condition for transferring being when the varnish is only just sticky, without being too dry.

2566. The Following Designs will be found the most Elegant and Appropriate.—English flowers of every variety, houquets, tropical birds, flowers and fruits in imitation of aquatint; garlands with cupids after Watteau, and garlands with birds; domestic scenes; pears and cherries, apples and plums, white grapes and plums, black grapes and peaches, plums and mulberries, large bouquet of roces; bouquets of moss roses and pansies; bouquets of small camellias; bouquets of wall-flowers and poppies; bouquets of orange-blossom, medallions, various subjects; birds'-nests; Gothic initials and monograms, fleurs-de-lis; borders various.

2567. Heraldic Decalcomanie is an extended application of this art, the arms and crests of persons or families being emblazoned in their proper colours according to the rules of heraldry, and prepared for Decalcomanie. Armorial bearings, thus embellished, serve admirably to ornament and identify the books of a library and pictures of a gallery, to decorate menus for dinner, the invitations to a soirée, &c. By their brilliant colours they give an elegant effect to the table decorations.

2568. Croquet.—This out-door pastime is of comparatively modera creation, and until quite lately was very much in vogue. It nay be played by persons of all ages and of either sex; but it is especially adapted for ladies and young persons, as it demands but slight personal exertion, while it affords delightful and health-giving sport.

2569. The Ground is preferably a grass plot of an oblong form; but an ordinary lawn or expanse of even turf will answer the purpose, so long as it is of sufficient extent for the operations of the game.

2570. The Implements are balls, mallets, starting and turning pegs, croquet clips or markers, hoops or arches.

2571. Arrangement of the Hoops. —As much of the interest of this game depends upon the arrangement of the hoops, it is essential that they should be fixed in the ground on definite principles. In the first place, the starting peg is driven in at one end of the ground, and the turning peg is driven in at the other extremity. From each of these pegs a space of twelve feet intervenes; here a hoop is fixed; another space of ten feet intervenes, when a second hoop is fixed ; a space of eight feet then succeeds, and at this point is formed what may be termed the base, on each side of which, at a distance of twenty feet, and succeeding each other at intervals of ten feet, three hoops are driven in. By this arrangement, a square is formed, the starting peg leading into its centre, and the turning peg leading from it. Where the ground is small, the distances may be contracted pro-Other arrangements of portionally. the hoops may be made at the discretion of the players, but the first-named plan will be found best worthy of adoption. as it affords the most excellent opportunities for the display of address and skill.

2572. The Game consists in striking the balls from the starting peg through the hoops to the peg at the opposite extremity. The balls are then driven back again to the starting The game may be played by any peg. number of persons not exceeding eight. A larger number renders the game The best number is four. tedious. If two only play, each player may take two balls, and when as many as eight play, there should be two sides or sets. Each player takes a mallet, ball, and croquet clip of the same colour or number, the clip being used to indicate the hoop at which, in his turn, he aims. The division into sides, choice of balls, mallets, &c., is determined by the players among themselves.

2573. Laws of Groquet.—In this game, as with many other sports when first established, there were differences of opinion on certain points of practice. In 1870, however, at a conference of Groquet players, the following rules were settled and adopted. They are now accepted by all players.

i. There shall be no restriction to the number, weight, size, shape, or insterial of the mallets : nor as to the attitude or position of the striker.

ii. The players shall toss for choice of lead and of balls: and a succession of games shall take the lead alternate y, and keep the same balls.

iii. In commencing, each ball shall be placed at one foot from the first hoop in a direct line between the pegs, and a ball having been struck is at once in play, and croquetable whether it shall have made the first hoop or not.

iv. A stroke is considered to have been taken if a ball is moved perceptibly ; but should the player have struck it accidentally, and the umpire be satisfied that the stroke was accidental, the bal is replaced and the stroke taken again.

v. If the player make a foul stroke he loses his turn and all the points made therein, and the balls remain where they lie, at the option of the adversivy. The following are considered foul strokes:

(a) To strike with the mailet anoth r ball instead of or besides one's own in making the stroke. (b) To spoon, that is, to push a ball without an audible knock. (c) To strike a ball twice in the same stroke. (d) To stop a ball with the foot in taking a loose Croquet. (e) To allow a ball to touch the mallet in rebounding from the turning peg. (f) To fail to stir the passive ball in taking Croquet. (q) If a player, in striking at a ball which lies against a peg or wire, should move it from its position by striking a peg or wire, the ball must be replaced, and the stroke taken again.

vi. A player continues to play so long as he makes a point or hits a ball. A point consists in making a hoop or hitting the turning peg in order.

vii. The ball has made its hoop when, having passed through from the playing side and ceased to roll, it cannot be touched by a straight-edge placed across the wires on the side from which it was played.

viii. A player who hits a ball must take Croquet: that is, must strike his own ball while in contact with the

other, so as perceptibly to stir both. In doing this he is not allowed to place his foot on his ball. A player, when his turn comes round, may hit and Croquet each ball in succession, and can do this again after each point made, but between the points can only take Croquet once off each ball.

ix. A playing ball which hits another after making a point is in hand, and the striker can score no point till he has taken Croquet. After hitting another, a ball may be stopped by any player; but should it, in rolling, displace any of the other balls, such balls mu-t remain where they are driven.

x. When, at the commencement of a turn, two balls are found touching, Croquet must be taken at once, without repeating the hit.

xi. When a player, in his stroke, hits one or more balls, he must take Croquet off the ball that is struck first; but if he has hit two simultaneously, he may choose from which of them he will take it, and in both cases a second hit is required before he can take it from the other ball.

xil. Should the ball in making its hoop strike another that lies beyond the hoop and then pass through it, the hoop and the hit both count; but, should any part of the ball that is hit have been lying beneath the hoop, the Croquet must be taken, but the hoop does not count.

xiii. A rover which strikes or is driven by another ball against the winning peg is out of the game, and must be removed from the ground.

 $\mathbf{x}i\mathbf{v}$. A player who pegs out a rover by a first hit cannot take Crequet from it, as the ball is out of the game, and he is not entitled to another stroke.

xv. Should a player play out of his turn, or with a wrong ball, and this be discovered by his antagonist before a second stroke in error has been made, the turn is lost, and all points made after the mistake, and the balls shall remain as they lay at the time the mistake was discovered, or be replaced to the satisfaction of the antagonist. But if he has made a second stroke before the error is discovered, he continues his break, and the next player follows with the ball that is next in rotation to the one with which he has played, and is liable to lose his turn, and all points made therein, if he plays with that which would have been the right ball if no mistake had been made.

xvi. Should a player make the wrong hoop by mistake, or Croquet a ball that he is not entitled to Croquet, and the mistake be discovered before he has made a second stroke, he loses his turn, and any point so made in error; but if he has made a second stroke before the discovery, he shall be allowed to continue his treak.

xvii. In order to prevent the occurrence of the errors noticed in the above rules (Nos. xv. and xvi.), a player is bound, upon being appealed to, to declare truly what is his next hoop or point in order, and is entitled to demand of his antagonist what he has played last, and to insist upon his clip being properly placed.

EVIII. When clips are used they should be moved by the umpire, or with his cognisance, at the end of each turn, and their position shall be conclusive as to the position of the balls in the game.

xix. Should a ball in play be accidentally stopped by the umpire, he places it where he considers that it would have rolled to. Should it be stopped by a player, it will rest with the side opposed to that player to say whether the ball shall remain where it stopped, or be placed by the umpire, or the stroke be taken again.

xx. If a ball lies within a mallet's length of the boundary, and is not the playing ball, it must at once be put out three feet at right angles from the boundary; but if it is the playing ball, it may, at the discretion of the player, either be put out or played from where it lies.

xxi. If it is found that the height of the boundary interferes with the

stroke, the player may, at the umpire's discretion, bring out the ball so far as to allow of the free swing of the mallet, and in taking a Croquet both the balls.

xxii. Should a player, in trying to make his hoop, knock a wire out of the ground with his ball or mallet, the stroke shall be taken again.

xxiii. Any player may set upright a peg or hoop except the one next in order; and that, however loose, awry, or slanting it may be, must not be altered except by the umpire.

xxiv. No ball may be moved because of its lying in a hole or on bad ground, except by the umpire or with his permission.

xxv. Where there is no umpire present, permission to move a ball, or to set up a hoop or peg or other indulgence for which an umpire would have been appealed to, must be asked of the other side.

xxvi. The decision of the umpire shall in all cases be final. His duties are: (a) To move the clips, or see that they are properly moved; (b) to decide on the application of the laws; (c) to satisfy any player as to the point that is next to be made, or the right ball to play; (d) to keep the score. But he shall not give his opinion, or notice any error that may be made, unless appealed to by one of the players.

xxvii. It was also decided that the mallet should be held within twelve inches of its head.

2574. Supplementary Laws. —The following were added from the Draft Club Laws of Croquet.

i. If a ball be driven partly through its hoop from the non-playing side, and remain so that a straight-edge placed in contact with the boop on the nonplaying side touches the ball, the ball cannot run its hoop at its next stroke.

ii. If in taking Croquet the striker's ball go off the ground, the striker loses the remainder of his turn; but if by the same stroke the striker make a point or a Croquet, he continues his turn.

iii. If, after a Croquet, the striker's

ball, while rolling, be touched by the striker or his partner, the stroke is foul.

2575. Difference between Old and New Laws .- The chief difference (says Captain Crawley) between these and previous laws will be found in the method of taking Croquet. The new laws say the that the foot must not be placed on the player's ball; the generally accepted practice was to take the Croquet by putting your foot on your ball and striking it so as to send the other ball off to a distance; or if the other ball belonged to your partner to merely tap it in the direction desired. The foot-practice is still observed by many players ; and some think with advantage.

2576. Technical Terms Used in Croquet.

i. Roquet.—To strike another ball with your own.

ii. Croquet.—When two balls are in contact, the player strikes the other away, either with or without putting the foot on your own ball, as may be previously arranged.

iii. A loose Croquet is made by striking your opponent's ball without putting your foot on your own ball. In taking "two off" it is, however, necessary that the ball should be seen to move.

iv. Wired.—A ballisin contact with a hoop, so as to prevent it going through.

v. Bridge Ball.—One that has bassed the first arch.

• vi. Dead Ball.—One in han! after having roqueted another.

vii. To Peg.—To play for either of the pegs in regular order.

viii. *The Tour.*—The run given to each player till he fails to strike through a hoop.

ix. To Dismiss a ball is to Croquet it to a distance.

x. Rover.—You become a Rover when you have completed the hoops from point to point, and instead of hitting the starting-peg and retiring, you prefer to strike your ball to any part of the ground, croqueting friends or foes.

xi. The terms side stroke, straight stroke, following ball, over-running

a bridge, running a bridge, &c., explain themselves.

2577. Bagatelle. — An indoor game played on an oblong board usually from six to ten feet long by a foot and a half to three feet in width. The bed of the table is of slate covered with a fine green cloth; and at the upper end, which is rounded, there are mine holes or cups, numbered from 1 to 9, thus:—



Into these holes ivory balls are driven by a leather pointed cue. The player stands at the lower end of the table; and his object is to hole the balls succ-ssively into the several cups. Nine balls are used, eight white and one red; or seven white with two coloured balls. The red is placed on a spot just in front of the 1 hole; and the game is played according to the following

2578. Rules.—i. Any number of persons may play, whether singly or on sides.

ii. Each player strings for lead, and he whose ball falls into the highest hole begins.

iii. The winner of the lead plays the nine balls successively up the table from baulk, first striking at the red ball on the spot.

iv. The red ball counts double when holed, and each white ball scores towards game a number corresponding to that marked in the hole (when two coloured balls are used, each counts double).

v. The red ball must be first struck; and the rest of the balls are played up to the holes, the sum total of all the holes filled being the striker's score.

vi. Any number of rounds agreed on may be played, and the highest aggregate total by a player or by partners wins the game.

vii. A ball rebounding beyond the baulk line, or forced off the table, is put aside and not re-used in that round.

2579. The French Game (or Saus Egal) is played as follows :- The player who wins the lead takes four balls, leaving the other four for his opponent, and placing the black ball on the spot. He plays at it from baulk, and scores all he can. The other player then strikes up one of his balls, and so on alternately; the maker of the highest number of points winning. While the coloured ball is on the table, it must be struck, and when it is holed it counts double, in addition to any other score made by the same stroke. If either player hole his adversary's ball he forfeits to him the number scored by the stroke. If he fail to strike the black ball he forfeits five points. The rules as to rebounding balls, foul strokes, &c., are the same as in the ordinary game.

2580. Old Canon Game, sometimes played on a table without holes or pockets, consists entirely of canons-two balls struck in succession by the player's ball. Thegame, 50 or 100 up, each canon counting two points, is played with three balls only-a white, spot-white, and black (or red) ball. When played on the ordinary bagatelle table, the holes filled after making a canon score to the player. One point is forfeited for missing the white, five points for missing the red; and all points made without a canon. The players go on alternately, the first who scores the stipulated number winning the game.

2581. Mississippi, Trou Madame, Cockamaroo, and other toygames are sometimes played on the bagatelle table; but they need no description. To play well at any of the games, however, requires great care Much depends on the and nicety. manner of holding and using the cue, and the slight degree of force employed in making the stroke. Some experts are able to fill all the holes at one essay, placing the coloured balls in the 8 and 7 at the first stroke, and then playing direct at the cups or at the cushion, till all the balls are holed. At the French Game a hundred or

ş

N 2

more canons at a break is by no means runusual.

2582. Billiards. - This wellknown game of skill is played on a rectangular table with three ivory balls. -white, spot-white, and red; the object being to drive one or other of them into either of the six pockets. and to strike one ball against the two others. The first stroke is known as a hazard, and the second as a canon. The instrument for striking at the ball. is a long tapering stick called a cue; and the game is scored by hazards, canons, misses, and forfeitures. The ball struck with the cue is known as the player's ball; the ball played as the object ball. A ball struck into a pocket, is a winning hazard; the player's ball falling into a pocket after contact with the white or red, is a losing hazard. Three principal games are played on the billiard table-the English game, or Billiards, Pyramids, and Pool.

2583. English Billiards, - the best of all the games, — is usually played 50 or 100 up. The points reckoned, are three for each winning hazard, two for each losing hazard. and two for each canon. A coup-that is running in a pocket, or off the table without striking a ball-is a forfeiture of three points,-a miss gives one point to the adversary. The game commences by stringing for lead and choice of balls. The red ball is placed on the spot at the top of the table, and the first player either strikes at it, or gives a miss. Every time the red ball is pocketed, it is replaced on the spot. He who makes a hazard or eanon goes on playing till he fails to score. Then the other goes on, and so they play alternately till one or other completes the required number of points, and wins the game.

2584. Pyramids is a game played by two persons, or by four in sides, two against two. Fifteen balls are placed close together in the form of a triangle or pyramid, with the apex towards the player, thus—



The centre of the apex ball covers the second or pyramid spot; and the first player strikes at the mass with a white ball from baulk. Pyramids is a game consisting entirely of winning bazards, and he who succeeds in pocketing the greatest number of balls, wins. A single point is scored for each winning hazard, and a forfeiture of a point for each losing hazard; the game being usually played for a stake — so much (say 6d.) a ball, and so much (say 1s. 6d.) for the game.

2585. Pool .- A game played by two or more persons, consisting of winning hazard only. Each player subscribes a certain stake to form a pool or gross sum, and at starting has three chances or lives. He is then provided with a marked or coloured ball, and the game proceeds thus :--The white ball is placed on the spot, and the red is played on to it from baulk. If the player pocket the white he receives the price of a life from the owner of the ball ; but if he fail, the next player (yellow) plays on the red; and so on alternately till all have played, or till a ball is pocketed. When a ball is pocketed, the striker plays at the ball nearest his own, and goes on playing as long as he can score. The first player who loses his three lives can start : that is, he can purchase as many lives as is held by the lowest number remaining in the pool. The order of play is usually red upon white, yellow upon red, green upon yellow, brown upon green, blue upon brown, black upon blue, spot-white upon black, white upon spot-white; and this order is retained so long as all the original players remain in the game. When the number of players is reduced to two, they can, if they possess an equality of lives, as two each, or one each, divide the stake; or they may by agreement play out the game for the entire pool.

GREAT JALKERS ARE NOT GREAT DOERS.

2586. Single Pool is a game for two players, the white winning game, originally played with two balls, for a money stake upon each life.

2587. Nearest Ball Pool is the same as ordinary pool, except that the player, after taking a life, plays upon the ball nearest to the upper or outer side of the baulk; or, if his ball be in hand, upon the ball nearest the baulk semi-circle.

2588. Black Pool is ordinary pool with the addition of a black ball, which is placed on the centre spot. When, after pocketing the ball proper to be played on, the black is struck into a pocket, each player pays the price of a life to the striker.

2589. Skittle Pool is pool with three balls and twelve little skittles, placed in order round the table. A stake is determined on, and a price paid out of the pool for every skittle knocked over after striking a ball. An amusing game for a party of ladies and gentlemen.

2590. Penny Pot is pool without restriction as to the number of lives, played by any number of players, who pay a penny each to the taker of every life or winning hazard. For the scientific principles of billiards, and the full rules of the several games played on the billiard-table, the reader is referred to the excellent little shilling volume, "Billiards Made Easy,"* and the more elaborate treatise by Captain Crawley.

2591. Boss; or the Fifteen Puzzle.—Apparently simple, this game is really difficult of solution. Fifteen cubes of wood, severally marked from 1 to 15, are placed indifferently in a box made to hold sixteen; thus—

• Billiards made Easy. With the scientific Principles of the Spot-stroke, and the Side-stroke, familiarly explained: By Winning Hazard. Illustrated by practical diagrams. With a chapter on Bagatelle: Houlston and Sons.

9	11	3	7		1	2	3	4			
8	14	10	15	-	5	6	7	3			
6	12	13	2		9	10	11	12			
5	1	4	101	100	13	14	15				
Pt le consiste in cliding the ouhor											

The puzzle consists in sliding the cubes from square to square, without lifting them or removing them from the box, until they are placed in their natural order. It is easy enough move the squares up to 12; to but to get the last three into order is often a puzzle indeed. If the figures fall in either of the following positions -13, 15, 14; 13, 14, 15; or 15, 14, 13 -the problem is unsolvable; it follows, therefore, that the last row must be either 14, 15, 13; or 15, 13, 14. If you get the cubes into either of these positions, you can easily bring them right; but if you cannot, the only way is to begin the game all over again. Several other ways are suggested. Cavendish (Mr. H. Jones) thinks he solves the puzzle by turning the box half round ; but as this is only possible when the figures are on circular pieces of wood, his solution merely cuts the knot, instead of unravelling it.

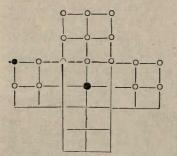
2592. The Thirty - Four Puzzle.—This is an adaptation of the old magic square, which amused the philosophers of old. A sketch of it appears in Albert Durer's painting of Melancholia. Sixteen discs or squares, numbered from 1 to 16, are placed indifferently on the table—or they may be in the fifteen box; and the puzzle is to so arrange them as to make the sum of the figures add up to 34, whether counted up, down, across cr angularly. Here is the solution :—

1	15	14	4		1	8	13	12
12	6	7	9		14	11	2	7
8	10	11	5	3	4	5	16	9
13	3	2	16		15	10	8	6

This is the simplest; but a more elaborate plan is to so arrange the figures that any form of the blocks will form a square sum of 34. See the annexed solution, which the ingenious may still further complicate :--


16	3	2	13	
5	10	11	8	
9	6	7	12	
4	15	14	1	

2593. Fox and Geese.—This old-fashioned game is played on a solitaire board. Seventeen geese occupy the upper part of the board lines, with the fox in the middle, thus.—



The object of the game is to confine the fox in a corner, so that he cannot move. The geese march forward in straight lines, not on the diagonals; and whenever a goose is on the spot next the fox, the latter can take him, as in draughts, by jumping over to the vacant spot beyond. The fox can move backwards, forwards, or sideways on the straight lines; but the geese must go forward, and are not allowed to retreat. Properly played, the geese must win; but when the number of geese is reduced to six, it is impossible for them to confine the fox. There

are several ways of playing the game, by placing the fox and geese in other positions, or by insisting on the fox catching all the geese. In the latter case, the fox chooses his own starting place. The game may also be played with eight geese and a fox. Another way of playing this game is on an ordinary draughtboard, with four white men for the geese, and a black king for the fox. The geese can only move. forward, but the fox moves either way. The object of the geese is to pen up the fox so that he cannot move ; the object of the fox is to break through the line of defence. If the game be properly played, the geese must win. Place them on the draughtboard thus-



The secret is to keep the geese in a line. The fox tries to prevent this; and if he can succeed in doubling the geese, or getting one to stand before the other, he is nearly sure to pass through them.

2594. The Royal Game of Goose.—In the old German game the figure of a goose is printed on a large sheet of paper, and divided into 63 squares or divisions. 'The object of the players,—any number of whom may join in the game—is to make 63 points by successive throws of two dice. A pool is made by equal contributions by the players, the first of whom gaining the required number wins. The players throw alternately and all each individual throw to that already made. Each player's position is shown on the goose by a counter, a wafer, or any small article. Any number beyond 63 sends the thrower back as many points as he exceeds 63. Thus if he were 58, and by a 6 and 5 he threw eleven he would go forward 5 squares to 63, and back 6 squares from 63. In addition to this, certain numbers on the goose are barred; and if the player make them he is fined two counters, which are added to the pool. The numbered goose is sold at most toy shops, but a numbered draughtboard will serve as well.

2595. Troco or Lawn Billiards. -This is a game that may be played by any number of persons in a field or open space. The implements are wooden balls and long-handled cues at the ends of which are spoonlike ovals of iron. In the centre of the Troco ground is fixed a ring of iron, which moves freely on a pivot, the spike of the ring being driven into a piece of wood let into the ground. The wooden ball is lifted from the ground by means of the spoon-ended cue, and thrown towards the ring-the object of the player being to pass the ball through the ring: and he who succeeds in making any given number of points by fairly ringing his ball, or canoning against the other balls, wins the game. Canons are made by the player striking two balls successively with his own ball fairly delivered from his spoon. Thus (says the most recent writer on the game) a clever player may make a large number of points-five, seven, or more at a stroke : two the first canon, two for a second canon, and three for This, however, is very the ring. seldom accomplished. Considerable skill is required in throwing the ball, as the ring, turning freely on its pivot, twists round on being struck. To "make the ring," it is necessary, therefore, that the ball be thrown fairly through its centre. But in order to get nearer to it a judicious player will endeayour to make two or three canons, if the salls lie within a convenient distance and at a proper angle to each other. If the ball be thrown with sufficient force, it will glance off from the ball struck in a line corresponding to its first or original line of projection.

2596. Rules.—i. Troco may be played by two or more persons, each of whom is provided with a ball and a cue. When more than two play, sides are chosen, and the side which first makes the requisite number of points wins the game.

ii. The players stand in a circle, in the centre of which is set up the pivotring.

iii. Each player starts from any portion of the circle distant not less than four yards from the ring. The first player lifts his ball with the spoon-cue, and throws it towards the ring; each of the others taking his turn alternately—the balls remaining on the ground where they stop rolling.

iv. If the first player fail to "make his ring," the next goes on, who may either throw at the ring or at the ball in the eircle.

v. Partners may assist each other in getting near the ring; but no player, at starting, may step within four yards of the ring.

vi. Two points are counted for every canon, and three for every fairly-made ring; and successive points are reckoned for any number of rings or canons.

vii. Each player goes on till he fails to canon or ring his ball; when the next plays; and so on, till the required number of points are made.

viii. One point is taken off the player's score for every foul stroke. Foul strokes are made by touching a ball with hand or person while it is in play; by playing with a wrong ball; by playing out of turn; by overturning the ring; and by making two or more steps while throwing the ball.

ix. Each player, after the start, must go on from the place at which his ball was left after the previous stroke.

x. All disputed points must be

settled by the umpire, whose decision is final.

xi. No ball in-play must be removed from its position except by a stroke from another ball, and every ball is onsidered to be in-play while it is within the circle, which may be of any dimensions chosen by the players previous to the commencement of the game.

xii. Any player leaving a game before it is finished, loses it.

The game is played fifteen, twentyone, or any other determined number of points. The balls should be perfectly round and smooth. They are generally made of boxwood or lignum vite, and weigh about three to five lbs. each; the balls, cues, &c., are sold by most dealers in croquet implements.

2597. Habits of a Man of Business.—A sacred regard to the principles of justice forms the basis of every transaction, and regulates the conduct of the upright man of business. The following statements afford a bird's-eye view, as it were, of his habits, practice, and mode of procedure :—

i. He is strict in keeping his engagements.

ii. He does nothing carelessly or in a hurry.

iii. He employs nobody to do what he can easily do himself.

iv. He keeps everything in its proper place.

v. He leaves nothing undone that ought to be done, and which circumstances permit him to do.

vi. He keeps his designs and business from the view of others.

vii. He is prompt and decisive with his customers, and does not over-trade his capital.

viii. He prefers short credits to long ones; and cash to credit at all times, either in buying or selling; and small profits in credit cases with little risk, to the chance of better gains with more hazard.

ix. He is clear and explicit in all his bargains.

x. He leaves nothing of consequence

to memory which he can and ought to commit to writing.

xi. He keeps copies of all his important letters which he sends away, and has every letter, invoice, &c., belonging to his business, titled, classed, and put away.

xii. He never suffers his desk to be confused by many papers lying upon it.

xiii. He is always at the head of his business, well knowing that if ho leaves it, it will leave him.

xiv. He holds it as a maxim that he whose credit is suspected is not one to be trusted.

 \mathbf{xv} . He is constantly examining his books, and sees through all his affairs as far as care and attention will enable him.

xvi. He balances regularly at stated times, and then makes out and transmits all his accounts current to his customers, both at home and abroad.

\mathbf{xvii}. He avoids as much as possible all sorts of accommodation in money matters, and lawsuits where there is the least hazard.

xviii. He is economical in his expenditure, always living within his income.

xix. He keeps a memorandum-book in his pocket, in which he notes every particular relative to appointments, addresses, and petty cash matters.

xx. He is cautious how he becomes security for any person; and is generous when urged by motives of humanity.

Let a man act strictly to these habits —ever remembering that he hath no profits by his pains whom Providence doth not prosper—and success will attend his efforts.

2598. Taking a Shop or Place of Business.—If you are about to take a place of business, you will do well to consider the following remarks:—

2599. Small Capitalists.—Let us take the case of a person who has no intimate knowledge of any particular trade, but having a very small capital, is about to embark it in the exchange

366

of commodities for eash, in order to obtain an honest livelihood thereby. It is clear, that unless such a person starts with proper precaution and judgment, the capital will be expended without adequate results; rent and taxes will accumulate, the stock will lie dead or become deteriorated, and loss and ruin must follow. For the last absorption acting upon a small capital will soon dry up its source; and we need not picture the trouble that will arise when the mainspring of a tradesman's success abides by him no more.

2600. Larger Capitalists.—The case of the larger capitalist can scarcely be considered an exception to the same rule. For it is probable that the larger capitalist, upon commencing a business, would sink more of his funds in a larger stock—would incur liability to a heavier rent; and the attendant taxes, the wages of assistants and servants would be greater, and, therefore, if the return came not speedily, similar consequences must sconer or later ensue.

2601. Localities.—Large or small capitalists should, therefore, upon entering on a shopkeeping speculation, consider well the nature of the locality in which they propose to carry on trade, the number of the population, the habits and wants of the people, and the extent to which they are already supplied with the goods which the new adventurer proposes to offer them.

2602. New Neighbourhoods. -There is a tendency among small capitalists to rush into new neighbourhoods with the expectation of making an early connection. Low rents also serve as an attraction to these localities. General experience, however, tends to show that the early suburban shops seldom succeed. They are generally entered upon at the very earliest moment that the state of the locality will permit-often before the house is finished the shop is tenanted, and goods exposed for sale-even while the streets are unpaved, and while the roads are as rough and uneven as country lanes.

The consequence is, that as the few inhabitants of these localities have frequent communication with adjacent centres of business, they, as a matter of habit or of choice, supply their chief wants thereat : and the newly arrived shopkeeper has to depend principally for support upon the accidental forgetfulness of his neighbour, who omits to bring something from the cheaper and better market; or upon the changes of the weather, which may sometimes favour him by rendering a "trip to town" exceedingly undesirable.

2603. Failures .- "While the grass is growing the horse is starving ;" and thus, while the new district is becoming peopled the funds of the small shopkeeper are gradually eaten up, and he puts up his shutters just at the time when a more cautious speculator steps in to profit by the connection already formed, and to take advantage of the new improved condition of the locality. It seems, therefore, desirable for the small capitalists rather to run the risk of a more expensive rent, in a wellpeopled district, than to resort to places of slow and uncertain demand; for the welfare of the small shopkeeper depends entirely upon the frequency with which his limited stock is cleared out and replaced by fresh supplies.

2604. Precautions. - But should the small capitalist still prefer opening in a suburban district, where competition is less severe, and rents and rates less burdensome, there are certain precautions which he will do well to observe. He should particularly guard against opening a shop to supply what may be termed the superfluities of life; for the inhabitants of new suburban districts are those who, like himself, have resorted to a cheap residence for the sake of economy. Or if this be not the case—if they are people of independent means, who prefer the "detached villa" to the town house, squeezed up on both sides, they have the means of riding and driving to

town, and will prefer choosing articles of taste and luxury from the best marts, anriched by the finest display.

2605. Necessaries or Luxuries. -The suburban shopkeeper should, therefore, confine himself to supplying the necessaries of life. Hungry people dislike to fetch their bread from five miles off; and to bring vegetables from a long distance would evidently be a matter of considerable inconvenience. The baker, the butcher, the greengrocer, the beer retailer, &c., are those who find their trade first established in suburban localities. And not until these are doing well should the tailor. the shoemaker, the hatter, the draper, the hosier, and others, expect to find a return for their capital and reward for their labour.

2606. Civility,-In larger localities, where competition abounds, the small shopkeeper frequently outstrips his more powerful rival by one element of success, which may be added to any stock without cost, but cannot be withheld without loss. That element is civility. It has already been spoken of elsewhere, but must be enforced here, as aiding the little means of the small shopkeeper to a wonderful degree. A kind and obliging manner carries with it an indescribable charm. It must not be a manner which indicates a mean, grovelling time-serving spirit, but a plain, open, and agreeable demeanour, which seems to desire to oblige for the pleasure of doing so, and not for the sake of squeezing an extra penny out of a customer's pocket.

2607. Integrity. — The sole reliance of the shopkeeper should be in the integrity of his transactions, and in the civility of his demeanour. He should make it the interest and the pleasure of the customer to come to his shop. If he does this, he will form the very best "connections," and so long as he continues this system of business, they will never desert him.

2608. Duties of a Shopkeeper.— He should cheerfully render his best labour and knowledge to serve those

who approach his counter, and place confidence in his transactions; make himself alike to rich and poor, but never resort to mean subterfuge and deception to gain approbation and support. He should be frugal in his expenditure, that in deriving profits from trade, he may not trespass unduly upon the interest of others: he should so hold the balance between man and man that he should feel nothing to reprove his conscience when the day comes for him to repose from his labours and live upon the fruits of his industry. Let the public discover such a man, and they will flock around him for their own sakes.

2609. A very useful book, "The Handy Book of Shopkeeping, Shopkeeper's Guide" * (published at one shilling), enlarges upon these subjects in a very able manner, and gives most useful hints to people in every department of trade.

2610. Early Rising.—The difference between rising every morning at six and eight, in the course of forty years, amounts to 29,200 hours, or three years one hundred and twenty-one days and sixteen hours, which are equal to eight hours a day for exactly ten years. So that rising at six will be the same as if ten years of life (a weighty consideration) were added, wherein we may command eight hours every day for tho cultivation of our minds and the despatch of business.

2611. Frugality.-i. The great philosopher, Dr. Franklin, inspired the mouthpiece of his own eloquence, "Poor Richard," with "many a genu of purest ray serene," encased in the homely garb of proverbial truisms. On the subject of frugality we cannot do better than take the worthy Mentor for our text, and from it address our remarks. A man may, if he knows not how to save as he gets, "keep his nose all his life to the grindstone, and die not worth a groat at A fat kitchen makes a lean last. will."

. Houlston and Sons, London.

- "Many estates are spent in getting, Bince women for tea forsook spinning and knitting,
 - And men for punch forsook hewing and splitting."

ii. If you would be wealthy, think of saving as well as of getting. The Indies have not made Spain rich, because her out-goes are greater than her incomes.

iii. Away with your expensive follies, and you will not have so much cause to complain of hard times, heavy taxes, and chargeable families.

iv. "What maintains one vice would bring up two children."

v. You may think, perhaps, that a little tea, or superfluities now and then, diet a little more costly, clothes a little finer, and a little entertainment now and then, can be no great matter; but remember, "Many a little makes a mickle."

vi. Beware of little expenses: "A small leak will sink a great ship," as Poor Richard says; and again, "Who dainties love, shall beggars prove;" and moreover, "Fools make feasts and wise men eat them."

vii. Here you are all got together to this sale of fineries and nick-nacks. You call them goods; but if you do not take care they will prove evils to some of you. You expect they will be sold cheap, and perhaps they may, for less than they cost; but if you have no occasion for them they must be dear to you.

viii. Remember what Poor Richard says, "Buy what thou hast no need of, and ere long thou shalt sell thy necessaries."

ix. "At a great pennyworth, pause awhile." He means, perhaps, that the cheapness is apparent only, and not real; or the bargain, by straightening thee in thy business, may do thee more harm than good; for in another place he says, "Many have been ruined by buying good pennyworths."

x. "It is foolish to lay out money in the purchase of repentance;" and

yet this folly is practised every day at auctions for want of minding the Almanack.

2612. Cash and Credit.-If vou would get rich, don't deal in bill books. Credit is the "Tempter in a new shape." Buy goods on trust, and you will purchase a thousand articles that cash would never have dreamed of. A shilling in the hand looks larger than ten shillings seen through the perspective of a three months' bill. Cash is practical, while credit takes horribly to taste and romance. Let cash buy a dinner, and you will have a beef-steak flanked with onions. Send credit to market, and he will return with eight pairs of woodcocks and a peck of mushrooms. Credit believes in diamond pins and champagne suppers. Cash is more easily satisfied. Give him three meals a day, and he doesn't care much if two of them are made up of roasted potatoes and a little salt. Cash is a good adviser, while credit is a good fellow to be on visiting terms with. If you want double chins and contentment, do business with cash.

2613. Hints upon Money Matters.-Have a supply of change in hand-shillings, sixpences, halfpence. This will obviate the various inconveniences of keeping people at the door, sending out at unreasonable times, and running or calling after any inmate in the house, supposed to be better provided with "the needful." The tradespeople with whom you regularly deal will always give you extra change, when you are making purchases or paying bills; while those to whom you apply for it, on a sudden emergency, may neither be willing nor able to do so. Some housekeepers object to this arrangement, that, "as soon as five-pound notes or sovereigns are changed, they always seem to go, without their understanding how; but to such persons I would humbly intimate, that this is rather the fault of their not getting understanding, than any inevitable consequence of

getting change. The fact is, that it is the necessity of parting with your money which obliges you to get the larger pieces changed, and not the circumstance of having smaller coin that necessitates your parting with your money, though it certainly facilitates your doing so when the necessity arrives. However, as it is easier to count a few sovereigns than many shillings, and loose money is most objectionable, it is well to put up reserve change in small collective packets, and to replenish the housekeeping purse from these daily or weekly, as may be most convenient.

2614. If Money for daily expenses has to pass through the hands of a servant, it is a time-and-trouble-saving plan to settle with her every night, and to make up her cash in hand to a certain similar sum. This will prevent such puzzling calculations as the following :-- " Let me see : I gave you 10s. on Saturday, and 9d. the day before. Was it 9d.? No, it must have been 11d., for I gave you 1s., and you gave me 1d. out for the beggar; then there was 6s. 6d. on Monday, and 8d. you owed me from last money; and then the 1s. 6d. your master gave you for a parcel-you brought him 2d. back, and 3d1. out of the butcher's bill; no-you had to give 31d. to the batcher, but you came to me for the id., and I had no coppers, so we still owe him the 1d.; by the way, don't forget to pay him the next time you go. Then there's the baker -no, I paid the baker myself, and I think the housemaid paid the butterman; but you got in the cheese the day before, and I have a sort of recollection that I may possibly owe you for that, all but a few pence you must have had left of mino, that I told you to take from off the chimney-piece. Well, cook, I think that's nearly all ! Now how do your accounts stand ?" This the poor cook, who is a cook, and not a conjuror, finds it no easy matter to discover ; all that she is quite certain of is, that her disbursements have

somewhat exceeded her receipts, and being an honest woman, though a poor one, she wishes to cheat neither her mistress nor herself; but what with her memory and her want of it, her involved payments, and different receipts; what she owed her mistress, and what her mistress owes her: what she got from her master, and what was partly settled by the housomaid; the balance from the butcher's bill, and the intricacies of the cheese account, the poor woman is perfectly She counts again and bewildered. again; recapitulates her mistress's data and her own; sums upwards, backwards, and forwards, and endeavours to explain the differences between them; then, if she can read and write, she brings her slate to "explain the explanation," and the united calculations of maid and mistress, which are after all entirely unavailing to produce a more correct account, probably consume more time, and are expressed in more words, than would suffice to fill another volume like the present. 'Two minutes' daily reckoning from a regular sum in hand would do the business effectually, and prevent either party from being out of pocket or out of temper. Thus, for instance, the maid has her usual sum of five shillings to account for; she pays during the day, for-

					÷.	u.
Bread .		,			1	9
Beer .					C	6
Vegetables	and	fruit			0	10
Milk .	1.				0	4
Matches.					0	1
Parcel .					1	0
					-	
		Tot	al		4	6

This is easily reckoned, even by the unlearned; the mistress enters the items in her day-book takes the remaining sixpence, and again gives het servant 5s., in convenient change, ta be as readily accounted for on the succeeding day."—Home Truths for Home Peace; or, "Muddle Defeated."

2615. Don't Run in Debt.	Spend your silver and gold as you please;
"Don't run in debt;"—never mind, never mind	But mind you, the man who his bill has to pay
If your clothes are faded and torn :	Is the man who is never at ease.
Mend them up, make them do; it is better	Kind husbands, don't run into debt any
and the second se	more;
by far	'Twill fill your wives' cup full of sorrow
Than to have the heart weary and worn.	To know that a neighbour may call at your
Who'll love you the more for the shape of	door,
your hat,	With a claim you must settle to-morrow.
Or your ruff, or the tie of your shoe,	Oh ! take my advice-it is good, It is true !
The cut of your vest, or your boots, or cravat,	But, lest you may some of you doubt it,
If they know you're in debt for the new?	I'll whisper a secret now, seeing 'tis you-
There's no comfort, I tell you, in walking	I have tried it, and know all about it ;
the street	The chain of a debtor is heavy and cold,
In fine clothes, if you know you're in	Its links all corrosion and rust;
debt,	Gild it o'er as you will, it is never of gold,
And feel that, perchance, you some trades-	Then spurn it aside with disgust.
man may meet,	Then spark a aside wan anyast.
Who will sneer-" They're not paid for	2616. Carving Ceremonies of
yet."	the Table, &c A dinner-table should
Good friends, let me beg of you, don't run	be well laid, well lighted, and always
in debt;	afford a little spare room. It is better
If the chairs and the sofas are old,	to invite one friend less in number,
They will fit your back better than any new	than to destroy the comfort of the
set,	
Unless they are paid for-with gold;	whole party.
If the house is too small, draw the closer	2617. The Laying out of a Table
together,	must greatly depend upon the nature
Keep it warm with a hearty good-will;	of the dinner or supper, the taste of
the second se	the host, the description of the com-
A big one unpaid for, in all kinds of weather,	pany, and the appliances possessed. It
Will send to your warm heart a chill.	would be useless, therefore, to lay
Don't run in debt-now, dear girls, take	down specific rules. The whiteness of
a hint,	the table-cloth, the clearness of glass,
If the fashions have changed since last	the polish of plate, and the judicious
season,	distribution of ornamental groups cf
Old Nature is out in the very same tint,	fruits and flowers, are matters deserv-
And old Nature, we think, has some	ing the utmost attention.
reason;	2618. A Sideboard will greatly re-
But just say to your friend, that you	lieve a crowded table, upon which may
cannot afford	be placed many things incidental to
To spend time to keep up with the	the successive courses, until they are
fashion;	required.
That your purse is too light, and your	2619. A Bill of Fare or Menu at
honour too bright,	large dinner parties, where there are
To be tarnished with such silly passion.	several courses, should be provided,
Men, don't run in debt-let your friends, if	neatly inscribed upon small tablets,
they can,	
Have fine houses, and feathers, and	and distributed about the table, that
flowers;	the diners may know what there is to
But, unless they are paid for, be more of a	come.
man	2620. Napkins should be folded
Than to envy their sunshiny hours.	neatly. The French method, which is
If you've money to spare, I have nothing	very easy, of folding the napkin like a
to say-	fan, placing it in a glass, and spreading

Digitized by Microsoft®

out the upper part, is very pleasing. But the English method of folding is like a slipper, and placing the bread inside its folds is convenient as well as neat.

2621. Bread should be cut into thick squares, the last thing after the table is laid. If cut too early it becomes dry. A tray should be provided, in which there should be a further supply of bread, new, stale, and brown. For cheese, pulled bread should be provided.

2622. Carving - knives should be "put in edge" before the dinner commences, for nothing irritates a good carver, or perplexes a bad one, more than a knife which refuses to perform its office; and there is nothing more annoying to the company than to see the carving-knife gliding to and fro over the steel while the dinner is getting cold, and their appetites are being exhausted by delay.

2623. Joints that require Carving should be set upon dishes sufficiently large. The space of the table may be economised by setting upon small dishes those things that do not require carving.

2624. The Carver should have plenty of Room, however closely the diners are compelled to sit together.

2625. The Vegetables, if the table is very crowded, may be placed upon the sideboard, and handed round by those who wait upon the guests.

2626. Geese, Turkeys, Poultry, Sucking-pigs, &c., should be CARVED RFFORE BEING SET ON TABLE; especially in those cases where the whole or the principal part of such dishes is likely to be consumed.

2627. The Carver should supply the plates, and the waiter hand them round, instead of putting the question to each guest as to which part he prefers, and then striving to serve him with it, to the prejudice of others present.

2628. Ladies should be helped before gentlemen

2629. Waiters should present dishes on the left hand; so that the diner may help himself with his right.

2630. Wine should be taken after the first course; and it will be found more convenient to let the waiter serve it, than to hand the decanters round, or to allow the guests to fill for themselves.

2631. Waiters should be instructed to remove whatever articles upon the table are thrown into disuse by the progress of the dinner, as soon as they are at liberty.

2632. Finger-glasses, or glass bowls, filled with water, slightly scented or not, as may be preferred, and slightly warm in winter, and iced in summer, should be handed round.

2633. When the Dessert is served, the wine should be set upon the table, and the decanters passed round by the company.

2634. Fried Fish should be divided into suitable slices, before the fire, as soon as it leaves the frying-pan.

2635. God's Head and Shoulders. —The thick part of the back is best. It should be carved in unbroken slices, and each solid slice should be accompanied by a bit of the sound, from under the back-bone, or from the cheek, jaws, tongue, &c., of the head.

2636. Hake, if sent to table, simply boiled, is served as cod. The better way of dressing hake is to cut it transversely to the length into slices about one inch in thickness. These should be fried and sent to table garnished with parsley.

2637. Turbot. — Strike the fishslice along back-bone, which runs from head to tail, and then serve square slices from the thick part, accompanying each slice with some of the gelatinous skin of the fins and thin part, which may be raised by laying the fish-slice flat.

2638. Brill is served in the same manner.

2639. John Dory is also served in the same way. This fish has a favourite piece on the cheek.

2640.—Plaice and Flat-fish generally, are served in the same manner.

2641. Soles, when large, may be served as turbot; but when small they should be sliced across.

2642. Salmon.—Serve a slice of the thick with a smaller slice of the thin part. Keep the flakes of the thick part as unbroken as possible.

2643. Macketel should be served in pieces cut through the side when they are large. If small, they may be divided through the back-bone, and served in halves. The shoulder part is considered the best.

2644. Haddock and Gurnet are served as directed for mackerel.

2645. Whiting are usually fried and curled; they should be cut in halves down the back, and served. The shoulder-part is best.

2646. Eels are usually cut into several pieces, either for stewing or frying. The thick parts are considered best.

2647. Tront, if small, are served whole; if large, they may be divided through the back-bone and served in halves. The same applies to perch and other smaller fresh-water fish.

2648. Pike and Jack should be served in thick unbroken pieces taken from the side or shoulder of the fish accompanied by a piece of the stuffing with which these fish are usually filled.

2649. Remarks.—The roes of mackarel, the sound of cod, the head of carp, the check of John Dory, the liver of cod, &c., are severally considered delicacies, though not by all persons.

2650. Saddle of Mutton. — Cut thin slices parallel with the back-bone; or slice it obliquely from the bone to the edge.

2651. Haunch of Mutton or Venison. — Make an incision across the inckle-end, right into the bone, and set free the gravy. Then cut thin slices the whole length of the aunch. Serve pieces of fat with slices of lean.

2652. Rump or Sirloin of Beef,

-The undercut, called the "fillet," is exceedingly tender, and some carvers will turn the joint and serve the fillet first, reserving the meat on the upper part to be eaten cold. From the upper part, whether hot or cold, the slices should be cut lengthways from top to bottom, so that the fat and lean may be distributed in fair proportions.

2653. Ribs of Beef are carved in the same way as the sirloin; but there is no fillet.

2654. Round of Beef.—First cut away the irregular outside pieces, to obtain a good surface, and then serve thin and broad slices. Serve bits of the udder fat with the lean.

2655. Brisket of Beef. — Cut off the outside, and then serve long slices, cut the whole length of the bones.

2656. Shoulder of Mutton.—Make a cross incision on the fore-part of the shoulder, and serve slices from both sides of the incision; then cut slices lengthways along the shoulderblade. Cut fat slices from the round corner. Another and more economical way, is to cut slices from the under part when first brought to table. The joint then presents a better appearance when cold.

2657. Leg of Mutton.—Make an incision across the centre, and serve from the knuckle-side, or the opposite, according to choice. The knuckle-side will be generally found well done, and the opposite side underdone, for those who prefer it.

2658. Loin of Mutton.-Cut down between the bones, into chops.

2659. Quarter of Lamb. — Lay the knife flat, and cut off the shoulder. The proper point for incision will be indicated by the position of the shoulder. A little lemon juice may be squeezed over the divided part, and a little Cayenne pepper, and the shoulder transferred to another dish, for the opposite end of the table. Next separate the brisket, or short bones, by cutting lengthways along the breast. Then serve from either part as desired.

2660. Loin of Veal may be cut

across through the thick part; or slices may be taken in the direction of the bones. Serve pieces of kidney and fat with each plate.

2661. Fillet of Veal is carved as a round of beef. The browned bits of the outside are esteemed, and should be shared among the company, with bits of fat, and of forcemeat from the centre.

2662. Breast of Veal should be divided by cutting the BRISKET, or soft bones, the same as the brisket of lamb. When the sweetbread comes to table with the breast, a small piece should be served on each plate.

2663. Sucking-Pig should be sent to table in two halves, the head divided, and one half laid at each end of the dish. The shoulders and legs should be taken off by the obvious method of laying the knife under them, and lifting the joint out. They may be served whole, or divided. The ribs are easily divided, and are considered choice.

2664. Tongues are cut across in tolerably thick slices.

2665. Calves' Heads are carved across the check, and pieces taken from any part that is come-at-able. The tongue and brain sauce are served separate.

2666. Knuckle of Veal is carved by cutting off the outside pieces, and then obtaining good slices, and apportioning the fat to the lean, adding bits of the sinew that lie around the joint.

2667. Leg of Pork is carved as a ham, but in thicker slices; when stuffed, the stuffing must be sought for under the skin at the large end.

2668. Loin of Pork is carved the same as a loin of mutton.

2669. Spare-rib of Pork is carved by separating the chops, which should previously have been jointed. Cut as far as the joint, then return the knife to the point of the bones, and press over, to disclose the joint, which may then be relieved with the point of the knife.

2670. Hams are cut in very thin slices from the knuckle to the blade.

2671. Pheasants.—Carve the breast in slices. Then take off the legs and wings.

2672. Fowls.—Fix the fork firmly into the breast, then slip the knife under the legs, and lay it over and disjoint; detach the wings in the same manner. Do the same on both sides. The smaller bones require a little practice, and it would be well to watch the operations of a good carver. When the nerry-thought has been removed (which it may be by slipping the knife through at the point of the breast), and the neck-bones drawn out, the trunk may be turned over, and the knife thrust through the back-bone.

2673. Partridges are best carved by cutting off the breast, and then dividing it. But for more economical carving, the wings may be cut with a small breast slice attached.

2674. Woodcocks may be cut right through the centre, from head to tail. Serve with each portion a piece of the toast upon which they come to table.

2675. Pigeons may be carved as woodcocks, or as partridges.

2676. Snipes may be carved the same as woodcocks.

2677. Turkey.—Cut slices from each side of the breast down to the ribs; the legs may then be removed, and the thighs divided from the drumsticks, which are generally tough; but the pinions of the wing are very good, and the white part of the wing is preferred by many to the breast. The stuffing is usually put in the breast; but when truffles, mushrooms, or oysters are put into the body, an opening must be made into it by cutting through the apron.

2678. Gosse.—The apron must be cut off in a circular direction, when a glass of port wine, mixed with a teaspoonful of mustard, may be poured into the body or not. Some of the stuffing should then be drawn out, and, the neck of the gosse being turned a little towards the carver, the flesh of the breast should be sliced on each side of the bone. The wings may then be

taken off, then the legs. The other parts are carved the same as a fowl.

^{2679.} Ducks may be carved, when large, the same as geese; but when young, like chickens. The thigh joints, however, lie much closer into the trunk than those of fowls.

2680. Hares should be placed with their heads to the left of the carver. Slices may be taken down the whole length of the back; the legs, which, next to the back, are considered the best eating, may then be taken off, and the flesh divided from or served upon them, after the small bones have been parted from the thighs. The shoulders, which are not much esteemed, though sometimes liked by sportsmen, may be taken off by passing the knife between the joint and the trunk. When a hare is young, the back is sometimes divided at the joints into three or four parts, after being freed from the ribs and under-skin.

2681. Remarks.—Sufficient general instructions are here given to enable the carver, by observation and practice, to acquit himself well. The art of carving does not consist merely in dissecting the joints sent to table, but in the judicious and economical distribution of them, and the grace and neatness with which this distribution is effected. Every dish should be sent to table properly garnished (where needed), and the carver should preserve the neatness of the arrangement as much as possible.

2682. Dyeing .- The filaments from which stuffs of all kinds are fabricated are derived either from the animal or vegetable kingdom. We recognise the former by the property they possess of liberating ammonia on being treated with potash; while the latter afford a liquor having an acid reaction under the same treatment. The animal kingdom furnishes three varieties-silk, wool, and the furs, &c., of various animals ; the vegetable kingdom also three-flax, hemp, and cotton : all of which require certain preliminary preparations to render them fit

for the dyer, which do not come within our province, our space only admitting of a rapid glance at the production of the various colours.

2683. General Observations.—The various shades produced by colouring matters may be classed in one or other of the following groups:—

- 1. Blues
- 2. Reds
- 3. Yellows
- 4. Violets
- 5. Orange colours
- 6. Greens
- 7. Compound colours | Ternary.
- 8. Black

Some colours adhere at once to the stuff, and are called substantial colours ; while others require that the material to be dyed should undergo some previous preparation in order to render it permanent. The substances used to fix the colouring matters are called mordants, which should possess four qualifications :--- i. They should possess an equal affinity for the fibre of the material and the colouring matter. ii. They should be incapable of injuring or destroying either by prolonged action. iii. They should form, with the colour, a compound capable of resisting the action of air and water. iv. They should be capable of readily conforming to the various operations of the dyer.

2684. The Mordants. - For the reasons just given, the acetate or tartrate of iron is preferable to the sulphate; and the acetate or tartrate of alumina to alum. For reds, yellows. green, and pinks, aluminous mordants are to be used. For blacks, browns. puces, and violets, the acetate or tartrate of iron must be employed. For scarlets, use a tin mordant, made by dissolving in strong nitric acid oneeighth of its weight of sal-ammoniac, then adding by degrees one-eighth of its weight of tin, and diluting the solution with one-fourth of its weight of water.

2685. Calico, Linen, and Muslin.

Simple.

Binary.

Blue.—Wash well to remove dressing, and dry; then dip in a strong solution of sulphate of indigo—partly saturated with potash—and hang up. Dry a piece to see if the colour is deep enough; if not dip again. Saxon Blue. —Boil the article in alum, and then dip in a strong solution of chemical blue.

2686. Calico, Linen, and Muslin. Buff.—Boil an ounce of anatto in three quarts of water, add two ounces of potash, stir well, and put in the salico while boiling, and stir well for five minutes; remove and plunge into cold pump water, hang up the articles without wringing, and when almost dry, fold.

2687. Calico, Linen, and Muslin. *Pink.*—Immerse in the acetate of alumina mordant, and then in the colouring of a pink saucer.

2688. Calico, Linen, and Muslin. Green.—Boil the article in an alum mordant, and then in a solution of indigo mixed with any of the yellow dyes until the proper colour is obtained.

2689. Calico, Linen, and Muslin. Yellow. — i. Cut potato tops when in flower, and express the juice; steep articles in this for forty-eight hours. ii. Dip in a strong solution of weld after boiling in an aluminous mordant. Turmeric, fustic, anatto, &c., will answer the same as weld.

2690. Cloth, *Black*.—Impregnate the material with the aceta'e of iron mordant, and then boil in a decoction of madder and logwood.

2691. Cloth. Madder Red.—Boil the cloth in a weak solution of pearlash—an ounce to a gallon of water, wash, dry, and then steep in a decoction of bruised nutgalls. After drying it is to be steeped twice in dry alum water, then dried, and boiled in a decoction made of three quarters of a pound of madder to every pound of the article. It should then be taken out and dried, and steeped in a second bath in the same manner. When dyed, the articles should be washed in warm soap and water, to remove a dun-coloured matter given out by the madder.

2692. Cloth. Soarlet. - Three quarters of a pint of a tin mordant, made by dissolving three pounds of tin in sixty pounds of hydrochloric acid, is added to every pound of lac dye, and digested for six hours. To dye twentyfive pounds of cloth, a tin boiler of seventy-five gallons capacity should be filled nearly full with water, and a fire kindled under it. When the heat is 150° Fahr., half a handful of bran and two ounces of tin mordant are to be thrown into it. The froth which arises is skimmed off, the liquor is made to boil, and two pounds and three quarters of lac dye, previously mixed with a pound and three quarters of the solvent, and fourteen ounces of the tin solvent, are added. Immediately afterwards two pounds and three quarters of tartar, and a pound of ground sumach, both tied up in a linen bag, are to be added, and suspended in the bath for five minutes. The fire being withdrawn, five gallons of cold water and two pints and three quarters of tin more : being poured into the bath, the cloth is immersed in The fire is then replaced, and the it. liquid made to boil r. sidly for an hour, when the cloth is removed and washed in pure water.

2693. Cloth. *Yellow*.—Use No. ii. for calico. Quercitron and weld produce a solid yellow; fustic a very brilliant tint; while turmeric yields a less solid yellow.

2694. Feathers. Black.—Use the same as for cloth.

2695. Feathers. *Blue.* — Every shade may be given by indigo—or dip in silk dye.

2696. Feathers. Crimson. — Dip in acctate of alumina mordant, then in a boiling-hot decoetion of Brazil-wood —and, last of all, pass through a bath of cudbear.

2697. Feathers. *Pink*, or *Rose*colour, is given by safflower and lemon juice.

2698. Feathers. Deep Red.—Proceed as for crimson, omitting the cudbear bath. 2699. Feathers. Yellow.—Mordant with acetate of alumina, and dip in a bath of turmeric or weld.

2700. Hair. Black.—As the object in view is simply to dye the hair without tingeing the skin, the following will be found the best:—Take equal parts of litharge and lime; mix well, and form into a paste with water, if a black is desired; with milk if brown. Clean the head with a small tooth comb, and then well wash the hair with soda and water to free it from grease; then lay on the paste pretty thick, and cover the head with oilskin or a cabbage-leaf, after which go to bed. Next morning the powder should be carefully brushed away, and the hair oiled.

2701. Leather. Black.-Use No. iv. black stain (see par. 1430), and polish with oil.

2702. Gloves. Nankeen.-Steep saffron in boiling-hot soft water for about twelve hours; sew up the tops of the gloves, to prevent the dye staining the insides, wet them over with a sponge dipped in the liquid. A teacupful of dye will do a pair of gloves.

2703. Gloves. *Purple.*—Boil four ounces of logwood and two ounces of roche alum in three pints of soft water till half wasted; strain, and let it cool. Sew up the tops, go over the outsides with a brush or sponge twice; then rub off the loose dye with a coarse cloth. Beat up the white of an egg, and rub it over the leather with a sponge. Vinegar will remove the stain from the hands.

2704. Silk. Black.—The same as for cloth, but black dyeing is difficult.

2705. Silk. Blue. - 1. Wash quite elean, rinse well, and then dip in a hot solution of sulphate of iron; after a short time take it out and rinse again. Have ready in another vessel a hot solution of prussiate of potash, to which a small quantity of sulphuric acid has been added. Dip the silk in this liquid; on removal rinse in clean water, and expose to the air to dry. ii. Wash well, rinse, wring out, and then dip in the following :-Boil a pound of indigo, two pounds of woad, and three ounces of alum, in a gallon of water. When the silk is of a proper colour, remove, rinse, and dry.

2706. Silk. Carnation. — Boil two gallons of wheat and an ounce of alum in four gallons of water; strain through a fine sieve; dissolve half a pound more of alum and white tartar; add three pounds of madder, then put in the silk at a moderate heat.

2707. Silk. Crimson.—Take about a spoonful of cudbear, put it into a small pan, pour boiling water upon it; stir and let it stand a few minutes, then put in the silk, and turn it over in a short time, and when the colour is full enough, take it out; but if it should require more violet or crimson, add a spoonful or two of purple archil to some warm water; steep, and dry it within doors. It must be mangled, and ought to be pressed.

2708. Silk. Lilac.—For every pound of silk, take one and a half pounds of archil, mix it well with the liquor; make it boil for a quarter of an hour, dip the silk quickly, then let it cool, and wash it in river water, and a fine half violet, or lilac, more or less full, will be obtained.

2709. Silk. Madder Red-Use the dye for cloth.

2710 Silk. Yellow.—Take clear wheat bran liquor fifteen pounds, in which dissolve three quarters of a pound of alum; boil the silk in this for two hours, and afterwards take half a pound of weld, and boil it till the colour is good. Nitre used with alum and water in the first boiling fixes the colour.

2711. Wool, *Blue*.—Boil in a decoction of logwood and sulphate or acetate of copper.

2712. Wool. Brown.-Steep in an infusion of green walnut-peels.

2713. Wool. Drab.—Impregnate with brown oxide of iron, and then dip in a bath of quercitron bark. If sumach is added, it will make the colour a dark brown.

378

2714. Wool. Green.—First imbue with the blue, then with the yellow dye.

2715. Wool. Orange.—Dye first with the red dye for cloth, and then with a yellow.

2716. Wool. Red.-Take four and a half pounds of cream of tartar, four and a quarter pounds of alum : boil the wool gently for two hours ; let it cool, and wash it on the following day in pure water. Infuse twelve pounds of madder for half an hour with a pound of chloride of tin, in lukewarm water ; filter through canvas, remove the dye from the canvas, and put it in the bath, which is to be heated to 100° Fahr. : add two ounces of aluminous mordant, put the wool in, and raise to boiling heat. Remove the wool, wash, and soak for a quarter of an hour in a solution of white soap in water.

2717. Wool. Yellow.-Dye with that used for calico, &c.

2718. Dyeing Bonnets.—Chip and straw bonnets or hats may be dyed black by boiling them three or four hours in a strong liquor of logwood, adding a little green copperas occasionally. Let the bonnets remain in the liquor all night, then take out to dry in the air. If the black is not satisfactory, dye again after drying. Rub inside and out with a sponge moistened in fine oil. Then block.

2719. To Dye Hair and Feathers Green.—Take of either verdigris or verditer one ounce; gum water, one pint; mix them well, and dip the hair or feathers into the mixture, shaking them well about.

2720. To Clean White Satin and Flowered Silks.—i. Mix sifted stale bread-crumbs with powder blue, and rub it thoroughly all over the article; then shake it well, and dust it with clean soft cloths. Afterwards, where there are any gold or silver flowers, take a piece of crimson ingrain velvet, rub the flowers with it, which will restore them to their original lustre. ii. Pass them through a solution of fine hard soap of a moderate heat, drawing them through the hand; rinse in lukewarm water, dry, and finish by pinning out. Brush the flossy or bright side with a clean clothes-brush, the way of the nap. Finish them by dipping a sponge into a size, made by boiling isinglass in water, and rub the wrong side. Rinse out a second time, and brush, and dry near a fire in a warm room.—Silk may be treated in the same way, but not brushed.

2721. Cleaning Silk, Satins, Coloured Woollen Dresses, &c. —Four ounces of soft soap, four ounces of honey, the white of an egg, and a wineglassful of gin; mix well together, and scour the article with a rather hard brush thoroughly; afterwards rinse it in cold water, leave to drain, and iron whilst quite damp.

2722. To Clean Black Cloth Clothes.-Clean the garments well, then boil four ounces of logwood in a boiler or copper containing two or three gallons of water for half an hour; dip the clothes in warm water and squeeze dry, then put them into the copper and boil for half an hour. Take them out, and add three drachms of sulphate of iron; boil for half an hour, then take them out and hang them up for an hour or two: take them down, rinse them thrice in cold water, dry well, and rub with a soft brush which has had a few drops of olive oil applied If the clothes are to its surface. threadbare about the elbows, cuffs, &c., raise the nap with a teasel or half worn hatter's card, filled with flocks, and when sufficiently raised, lay the nap the right way with a hard brush.

2723. To Clean Furs.—Strip the fur articles of their stuffing and binding, and lay them as nearly as possible in a flat position. They must then be subjected to a very brisk brushing, with a stiff clothes-brush; after this, any moth-eaten parts must be cut out, and neatly replaced by new bits of fir to match. Sable, chinchilla, squirrel, fitch, &c., should be treated as follows: Warm a quantity of new bran in a pan,

taking care that it does not burn, to prevent which it must be actively stirred. When well warmed, rub it thoroughly into the fur with the hand. Repeat this two or three times : then shake the fur, and give it another sharp brushing until free from dust. White furs, ermine, &c., may be cleaned as follows :- Lav the fur on a table, and rub it well with bran made moist with warm water; rub until quite dry, and afterwards with dry bran. The wet bran should be put on with flannel, and the dry with a piece of book muslin. The light furs, in addition to the above, should be well rubbed with magnesia, or a piece of book muslin, after the bran process. Furs are usually much improved by stretching, which may be managed as follows : To a pint of soft water add three ounces of salt, dissolve; with this solution, sponge the inside of the skin (taking care not to wet the fur) until it becomes thoroughly saturated : then lay it carefully on a board with the fur side downwards, in its natural position ; then stretch as much as it will bear, and to the required shape, and fasten with small tacks. The drying may be accelerated by placing the skin a little distance from the fire or stove.

2724. Cleansing Feathers of their Animal Oil .- The following r-c-ipt gained a premium from the Society of Arts :- Take for every gallon of clean water one pound of quicklime, mix them well together, and when the undissolved lime is precipitated in fine powder, pour off the clean lime water for use. Put the feathers to be cleaned in another tub, and add to them a quantity of the clean lime water, sufficient to cover them about three inches when well immersed and stirred about therein. The feathers, when thoroughly moistened, will sink, and should remain in the lime water three or four days: after which the foul liquor should be separated from them, by laying them in a sieve. The feathers should be afterwards well washed in clean water. and dried upon nets, the meshes of

which may be about the fineness of cabbage nets. The feathers must be from time to time shaken on the nets, and, as they get dry, they will fall through the meshes, and must be collected for use. The admission of air will be serviceable in drying. The process will be completed in three weeks. When thus prepared, the feathers need only be beaten to get rid of the dust.

2725. To Clean White Ostrich Feathers. – Four ounces of white soap, cut small, dissolved in four pints of water, rather hot, in a large basin; make the solution into a lather, by beating it with birch rods, or wires. Introduce the feathers, and rub well with the hands for five or six minutes. After this soaping, wash in clean water, as hot as the hand can bear. Shake until dry.

2726. Cleaning Straw Bonnets.—They may be washed with soap and water, rinsed in clear water, and dried in the air. Then wash them over with white of egg well beaten. Remove the wire before washing. Old straw bonnets may be picked to pieces, and put together for children, the head parts being cut out.

2727. To Bleach a Faded Dress.—Wash it well in hot suds, and boil it until the colour seems to be gone, then wash, and rinse, and dry it in the sun; if still not quite white, repeat the boiling.

2728. Bleaching Straw Bonnets, &c.—Wash them in pure water, scrubbing them with a brush. Then put them into a box in which has been set a saucer of burning sulphur. Cover them up, so that the fumes may bleach them.

2729.Clothes Balls.—Take some fullers' earth, dried till it crumbles to powder; moisten it with the juice of lemon, add a small quantity of pearlash, work and kneed carefully together till it forms a thick paste; make into balls, and dry them in the sun. Moisten the spot on clothes with water, then rub it with the ball. Wash out the spot with pure water.

Jightized by Microsoft B

O HEART ! BUT TRY IT ONCE ;- 'TIS EASY GOOD TO BE,

2730. To Wash China Crape Scarves, &c.-If the fabric be good. these articles of dress can be washed as frequently as may be required, and no diminution of their beauty will be discoverable, even when the various shades of green have been employed among other colours in the patterns. In cleaning them, make a strong lather of boiling water; suffer it to cool; when cold or nearly so, wash the scarf quickly and thoroughly, dip it immediately in cold hard water in which a little salt has been thrown (to preserve the colours), rinse, squeeze, and hang it out to dry in the open air; pin it at its extreme edge to the line, so that it may not in any part be folded together: the more rapidly it dries the clearer it will be.

2731. To Wash a White Lace Veil.-Put the veil into a strong lather of white soap and very clear water, and let it simmer slowly for a quarter of an hour; take it out and squeeze it well, but be sure not to rubit: rinse it twice in cold water, the second time with a drop or two of liquid blue. Have ready some very clear weak gum arabic water, or some thin starch, or rice water; pass the veil through it, and clear it by clapping; then stretch it out evenly, and pin it to dry on a linen cloth, making the edge as straight as possible, opening out all the scallops, and fastening each with pins. When dry, lay a piece of thin muslin smoothly over it, and iron it on the wrong side.

2732. Blond Lace may be revived by breathing upon it, and shaking and flapping it. The use of the iron turns the lace vellow.

2733. Washing Bed Furniture, &c.—Before putting into the water, see that you shake off as much dust as possible, or you will greatly increase your labour. Use no soda, or pearlash, or the articles will lose their colour. Use soft water, not hot, but warm : have plenty of it. Rub with mottled soap. On wringing out the second liquor, dip each piece into cold hard water for finishing. Shake

out well, and dry quickly. If starch is desired, it may be stirred into the rinsing water.

2734. Washing with Lime.— Half a pound of soap; half a pound of soda; quarter of a pound of quick-lime. Cut up the soap and dissolve it in half a gallon of boiling water; pour half a gallon of boiling water; pour half a quick-lime to cover it. The lime must be quick and fresh; if quick, it will bubble up when the hot water is poured over it. Prepare each of these in separate vessels; put the dissolved lime and soda together, and boil them for twenty minutes; then pour them into a jar to settle.

2735.After having made the Preparation, set aside the flannels and coloured articles, as they must not be washed in this way. They may be washed in the usual way while the others are boiling. The night before, the collars and wristbands of shirts, the feet of stockings, &c., should be rubbed well with soap and set to soak. In the morning pour ten gallons of water into the copper, and having strained the mixture of lime and soda well, taking great care not to disturb the settlings, put it, together with the soap, into the water, and make the whole boil before putting in the clothes. A plate should be placed at the bottom of the copper, to prevent the clothes from burning. Boil each lot of clothes from half an hour to an hour, then rinse them well in cold blue water. When dry they will be beautifully white. The same water will do for Wash the finer things three lots. first.

2736. Washing.—(Supremacy of Soopsuds over Lime).—To save your linen and your labour,—pour on half a pound of soda two quarts of boiling water, in an earthenware pan; take half a pound of soap, shred fine; put it into a saueepan with two quarts of cold water; stand it on a fire till it boils; and when perfectly dissolved and boiling, add it to the former. Mix

it well, and let it stand till cold, when it will have the appearance of a strong jelly. Let your linen be soaked in water, the seams and any other soiled part rubbed in the usual way, and remain till the following morning. Get your copper ready, and add to the water about a pint basin full; when *lukewarm* put in your linen, and allow it to boil for twenty minutes. Rinse it in the usual way, and that is all which is necessary to get it clean, and to keep it in good colour. Housekeepers will find the above receipt invaluable.

2737. When Water is Hard, and will not readily unite with soap, it will always be proper to boil it before use; which will be found sufficiently efficacious, if the hardness depends solely upon the impregnation of lime. Even exposure to the atmosphere will produce this effect in a great degree upon spring water so impregnated, leaving it much fitter for lavatory purposes. In both cases the water ought to be carefully poured off from the sediment, as the neutralized lime, when freed from its extra quantity of carbonic acid, falls to the bottom by its own gravity. To economize the use of soap, put any quantity of pearlash into a large jar, covered from the dust, in a few days the alkali will become liquid, which must be diluted in double its quantity of soft water, with an equal quantity of new-slacked lime. Boil it half an hour, frequently stirring it; adding as much more hot water, and drawing off the liquor, when the residuum may be boiled afresh, and drained, until it ceases to feel acrid to the tongue.

2738. Much Labour in Washing has been saved by the introduction of washing machines, by which the toil of washing day, formerly so severe, has been much abridged. Suitable machines for washing, wringing, and mangling may be purchased at comparatively low prices of any of the makers of what is termed "labourtaving machinerr," such as Kent,

Bradford, Twelvetrees, &c. Preparations for softening water, and facilitating the process, exist in the Extract of Soap, and the various washing powders now to be purchased of most grocers and oil and colourmen. Cold water soap, too, has achieved considerable popularity, for by its use a lather can be quickly produced, even in the hardest water.

2739. Soap and labour may be saved by dissolving alum and chalk in bran water, in which the linen ought to be boiled, then well rinsed out, and exposed to the usual process of bleaching.

2740. Soap may be dispensed with, or nearly so, in the getting up of muslins and chintzes, which should always be treated agreeably to the Oriental manner; that is, to wash them in plain water, and then boil them in rice water; after which they ought not to be submitted to the operation of the smoothing iron, but rubbed smooth with a polished stone. This work, which is known as "calendering," is very heavy and laborious, and is done by men.

2741. The Economy which must result from these processes renders their consideration important to every family, in addition to which, we must state that the improvements in philosophy extend to the laundry as well as to the wash-house.

2742. Gum Arabic Starch.-Procure two ounces of fine white gum arabic, and pound it to powder. Next put it into a pitcher, and pour on it a pint or more of boiling water, according to the degree of strength you desire, and then, having covered it, let it set all night. In the morning, pour it carefully from the dregs into a clean bottle, cork it, and keep it for use. A tablespoonful of gum water stirred into a pint of starch that has been made in the usual manner will give to lawns (either white or printed) a look of newness to which nothing else can restore them after washing. It is also good (much diluted) for thin white muslin and bobbinet.

2743. Mildew out of Linen. —Rub the linen well with soap; then scrape some fine chalk, and rub it also on the linen. Lay it ou the grass. As it dries, wet it a little, and the mildew will come out with a second application.

1

2744. To render Linen, &c., Incombustible.—All linen, cotton, muslins, &c., &c., when dipped in a solution of tungstate of soda or common alum, will become incombustible.

2745. Sweet Bags for Linen, —These may be composed of any mixtures of the following articles : flowers, dried and pounded; powdered cloves, mace, nutmeg, cinnamon; leaves —dried and pounded—of mint, balm, dragon-wort, southernwood, groundivy, laurel, hyssop, sweet marjoram, origanum, rosemary; woods, such as cassia, juniper, rhodium, sandal-wood, and rosewood; roots of angelica, zedoary, orris; all the fragrant balsams ambergris, musk, and civet. These latter should be carefully used on linen.

2746. Rings which have stones in them should always be taken off the finger when the hands are washed, or they will become discoloured.

2747. Adulterations.-A series of papers were published in the Lancet and elsewhere a few years back on the subject of Adulteration. These brought about a parliamentary inquiry; the inquiry ended in demonstrating that nearly everything we ate and drank was adulterated—in many cases with ingredients very prejudicial to human health. The result of the inquiry was the passing of an Act of Parliament in 1875 for the purpose of putting a stop to this wholesale adulteration by making it a criminal offence. The Act is called the "Sale of Foods and Drugs Act," and the following are the most important clauses it contains :-

"No person shall mix, colour, stain, or powder any article of food with any ingredient or material, so as to render the article injurious to health, with the intent that the same may be sold in that state, and no person shall sell such article under a penalty not exceeding ± 50 ."

"No person shall sell to the prejudice of the purchaser any article of food, or any dr g which is not of the nature, substance, and quality of the article demanded under a penalty not exceeding £20."

The Act also provides for the ap pointment of public analysts for counties and borouchs. The effect of passing thit. Act has been to reduce to a mutuum the adulteration of our food and drink, as tradesmen do not care to risk the heavy penalties for the very small advantage to be gained by adulterating their goods. We purpose, however, giving the names of a few of the chief articles of consumption that are liable to be adulterated, and when possible how to detect the adulteration, or the best mode of avoiding it.

2748. Bread.-The chief adulteration of bread is alum. This is added to give the bread a pure white colour, which is supposed to be an advantage, thus enabling the baker to use inferior or damaged flour. The presence of alum can be detected by soaking a piece of the bread in an ammoniacal tincture of logwood. If alum be present the bread will be turned blue, whereas pure bread will remain pink. Recent investigations have proved that the presence of alum is extremely injurious, especially to children, affecting the coats of the stomach and impairing the digestion.

2749. Butter is made heavy by water, being beaten up with it. Cheap samples are sometimes adulterated with other fats and grease, which however require an experienced analyst to detect.

9750. Gayenne Pepper. — The Cayenne of commerce is adulterated with brickdust, red wood dust, cochineal, vermilion, and red lead. The last two are highly injurious. These can be detected by any one possessing a good microscope. The best way to

avoid the impurities is to purchase the capsicums or chilies, pounding them with a pestle and mortar, and rubbing through a sieve, in small quantities as required. The pepper is far better flavoured when fresh ground.

2751. Chocolate and Cocoa.— Those who prefer the pure cocoa can obtain the "nibs," or more properly "beans," and grind them. But many prefer the soluble cocoa, which is simply cocoa modified by admixture with less stimulating substances.

2752. Coffee.—Coffee is adulterated with roasted beans, peas, and acorns; but chiefly with chicory. Having your own mill, buy the roasted beans; find out a respectable grocer, ascertain his roasting-days, and always buy from a fresh roast. If you like the flavour of chicory, purchase it separately, and add to taste. Chicory in small quantities is not injurious, but you need not pay the coffee price for it. Grind your coffee, and mix it with chicory for yourself.

2753. Milk is "adulterated" by skimming off part of the cream, also by the addition of water.

2754. Mustard is adulterated with flour and turmeric; as, however, mustard is usually sold in tins it is easy to obtain it pure, as under the Sale of Foods and Drugs Act, all that is mixed with flour and other flavourings has to be labelled as such on the cutside of the package. Many prefer this mixture to the pure article.

2755. Pepper is adulterated with inferior grain, husks of seeds, and even dust of a variety of descriptions. Having your pepper-mill, purchase the seed whole, and grind for yourself. You will then obtain the pure article at a moderate cost.

2756. tausages.— The most offensive of all adulterations are found in these savoury morsels. Horseflesh, diseased animals, and odds and ends of every description appear in the tempting guise of "sausages." To escape this evil, make your own sausages by the aid of the sausage machine, which

will enable you to add many savoury morsels to the attractions of your table. The same machine may be used for *chopping eegetables*, which it will do to such perfection that they will perfectly dissolve in sonps and stews, and afford most delicious made-dishes. And in this you will soon save the cost of the machine.

2757. Tea is all examined now by the Customs' authorities before "duty" is allowed to be paid upon it; it is, therefore, practically pure. This was only done about a year ago.

2758. Water. - This perhaps is more often adulterated than any other article of consumption. As a rule the water supplied by the companies to the large towns is exceedingly pure, that supplied by the London companies being analysed every month by a government official; but the adulteration chiefly rests with the consumer or householder, in not keeping the cisterns clean, dust, soot, and even dead mice. cockroaches, &c., being allowed to contaminate the water; also by permitting the overflow pipe to be connected with the soil pipe, or drain, whence the water absorbs poisonous gases. The overflow pipes should in all cases be entirely disconnected with all drains, and the cisterns should, if possible have a cover. The cisterns should invariably be cleaned out thoroughly at least every three months. In places where the water is drawn from wells great care should be taken that the well cannot be contaminated by any drain or cesspool leaking into it. Many cases of serious illness, notably diphtheria, have been traced to this cause. When there is the least reason to doubt the purity of the well all the water for drinking purposes should be boiled before using, and no time should be lost in having it examined by an experienced analyst. All water that is used for drinking should be first filtered through a charcoal filter. Small glass filters for the table can now be obtained in every town for two or three shillings.

2759. Other Evils besides "Adulterations." - The butcher cannot adulterate the beef and the mutton, but he can send home short weight; and in casting up a bill, he can reckon the odd ounces at one penny each, instead of one halfpenny; and the baker, besides putting alum into the bread, to make it white and retain water, can send home deficient weight; the same with the grocer, the greengrocer, and the coal merchant; the publican can give short measure, and froth up the porter to fill the jug and disguise the shortness of quantity; and the draper can slip his scissors on the wrong side of his finger, and make a yard contain only thirty-three inches. We don't mean to say that they do this, nor do we mean to say that they don't. We argue, that people ought to possess the means of ascertaining who among shopkeepers are honest, and who are not; then the just would meet with justice, and the unjust would suffer for their own sins.

2760. Bread contains eighty nutritious parts in 100; meal, thirty-four in 100; French beans, ninety-two in 100; common beans, eighty-nine in 100; peas, ninety-three in 100; lentils, ninety-four in 100; cabbages and turnips, the most aqueous of all the vegetables compared, produce only eight pounds of solid matter in 100 pounds; carrots and spinach produce fourteen in the same quantity; whilst 100 pounds of potatoes contain twenty-five pounds of dry substance. From a general estimate it results, that one pound of good bread is equal to two pounds and a half or three pounds of potatoes; that seventy-five pounds of bread and thirty of meat may be substituted for 300 pounds of potatoes. The other substances bear the followed proportions: four parts of cabbage to one of potatoes; three parts of turnips to one of potatoes; two parts of carrots and spinach to one of potatoes; and about three parts and a half of potatoes to one of rice, lentils, beans, French beans, and dry peas.

2761. Use of Fruit .- Instead

of standing in any fear of a generous consumption of ripe fruits, we regard them as conducive to health. We have no patience in reading the endless rules to be observed in this particular department of physical comfort. No one ever lived longer or freer from disease by discarding the fruits of the land in which he finds a home. On the contrary, they are necessary to the preservation of health, and are therefore designed to make their appearance at the very time when the condition of the body, operated upon by deteriorating causes not always understood, requires their renovative influences.

2762. Blackberries are very beneficial in cases of dysentery. The berries are healthful eating. Tea made of the roots and leaves is good; and syrup made from the berries excellent.

2763. Sloe Wine is useful in cases of diarrhœa, the astringent properties of this fruit tending to counteract relaxation of the bowels. It is made by steeping sloes in water, and letting them stand therein until a thick coating of mildew is formed on the surface. This is removed, and the liquor is then strained and bottled, and tightly corked down. Not more than from half a wine-glassful to a wine-glassful should be taken when required.

2764. "Morning's Milk," says an eminent German philosopher, "commonly yields some hundredths more cream than the evening's at the same temperature. That milked at noon furnishes the least; it would therefore be of advantage, in making butter, &c., to employ the morning's milk, and keep the evening's for domestic use."

2765. Lawn Tennis.—This fashionable and delightful game, suitable for both ladies and gentlemen, is generally played on a lawn or grassplat by two, three, or four players, with balls and racquet bats. The object of the game is to strike a ball over a net and keep it in play backwards and forwards within certain limits. The court or ground may be of any

size consistent with the lawn, the base lines being marked out by chalk, or tapes slightly pinned to the turf, which should be frequently mown and rolled. The mode of play may be seen from the following leading rules, which are now generally accepted by all players.

2766. Rules of Lawn Tennis.

i. The Court, for a single-handed game, should be 78 ft. long and 27 ft. wide, and for a double-handed game the same length, but 36 ft. wide, divided across the centre by a net attached to two upright posts. The net should be 3 ft. 6 in. high at the posts, and 3 ft. at the centre. At each end of the court, parallel with the net, are the base lines, whose extremities are connected by the side lines. The half-court line is halfway between the side lines and parallel with them. The service lines are 21 ft. from the net and parallel with it.

ii. The *balls* should be 2½ in. in diameter and 2 oz. in weight.

. iii. The players stand on opposite sides of the net. The player who first delivers the ball is called the *server*, the other the *striker-out*.

iv. At the end of each game the striker-out becomes server, and the server striker-out.

v. The server stands with one foot beyond the base line, and delivers the service from the right and left courts alternately.

vi. The bails served must, without touching the net, drop within the court nearest to the net, diagonally opposite to that from which the striker serves it.

vii. If the service be delivered from the wrong court it is a *fault*. It is also a fault if the server does not stand in the manner as stated above, or if the ball served drop in the net or beyond the service line, or if it drop out of court, or go in the wrong court.

viii. A fault must not be taken, that is, played back to the server.

ix. The striker-out may not colley the service. Volleying is striking the ball back before it has touched the ground. x. The ball, having been returnedmust be kept in play either by volleying it, or striking it back after the kist bounce. A ball bouncing twice is out of play.

xi. If, in serving, the ball touch the net and go over into the proper court, it counts to neither server nor striker-out.

xii. The server scores if the strikerout volley the service, or fail to return the service in such a way that the ball would fall within the opponents' cc urt.

xiii. Two consecutive faults count a stroke against the server.

xiv. If the ball when in play touch either player it scores a stroke for uis opponent.

 $\mathbf{x}\mathbf{v}$. The first stroke won by either player scores 15 to that player; the second, won by the same player; raises his score to 30, his third stroke to 40, and his fourth counts game. If, however, the players have both scored 40, it is called *deuee*, and the next stroke won by either is called *adrantage* to the winner of it, and if he also win the following stroke he scores gams. Should he lose it the score returns to *deuce*. The player winning two consecutive strokes directly following a *deuce* scores game.

xvi. Whichever player first scores six games is considered to win the set.

2767. Three - Handed and Four-Handed Lawn Tennis.

i. The laws as given above apply equally to these games. The difference in the width of the court has been stated.

ii. In Four-handed Tennis the players deliver the service in turns: thus supposing A and B are partners opposed to C and D; A serves in the first game, C in the second, B serves in the third, and D in the fourth, and so on.

iii. In Three-handed Tennis the single player serves in each alternate game.

iv. No player may return a service that has been delivered to his partner.

2768. Badminton is a game similar to Lawn Tennis, but it is played with shuttlecocks instead of balls, and over a higher net.

THAT THOU MAYEST INJURE NO MAN, DOVE-LIKE BE.

2769. Bills of Exchange and	2770. Percentages or					
Promissory Notes.	Discounts.					
INLAND BILL OF EXCHANGE, Draft, or Order for the payment to the bearer, or to order, at any time, otherwise than en demand, of any sum of money, — Duty, £ s. d. Not above	Showing the Reduction per \pounds on Discounts allowed for Cash Purchases, at Rates ranging from 1 to 50 per cent. 5. d , f					

2771. A Table of the Number of Days, from any Day of any one Month to the same Day of any other Month.

From	Jan.	Feb.	Mar.	Apr	May	June	July	Aug.	Sep.	Oct.	Nov.	Dec
lo January	365	834	306	275	245	214	184	153	122	92	61	31
February	31	365	337	306	276	245	215	184	153	123	92	62
March	59	28	365	334	304	273	243	212	181	151	120	90
April	90	59	31	365	335	304	274	243	212	182	151	121
Мау	120	89	61	30	365	334	304	273	242	212	181	151
June	151	120	92	61	31	365	335	304	273	243	212	182
July	181	150	122	91	61	30	365	334	303	278	242	212
August	212	181	153	122	92	61	31	365	334	304	273	243
September	243	212	184	153	123	92	62	31	365	335	304	274
October	273	242	214	183	153	122	92	61	30	365	334	804
November	304	273	245	214	184	153	123	92	61	31	365	335
December	334	803	275	244	214	183	153	122	91	61	30	365

USE OF THE ABOVE TABLE.

Digitized by Microsoft®

AND SERPENT-LIKE, THAT NONE MAY INJURE THEE.

2772. For Mistresses and Servants: Table of Expenses, Income and Wages.

Showing at one view what any sum, from £1 to £1,000 per Annum, is per Day, Week, or Month.

4400000										
Per Per Month. Per	Week. Per Day.	Per Year.	Per Month	Per Week.	Per Day.	Per Year.	Per Month.	Per Week.	Per Day.	
$\begin{array}{cccccccccccccccccccccccccccccccccccc$	01134 4 444444 333 4 44444 4 4 4 4 4 5 0 01		15 0 15 9 16 8 17 6 18 4 19 3 0 1 1 0 1 8 2 9 3 4		*.000000000000000000000000000000000000	300 0 400 0 500 0 600 0 700 0 800 0 900 0	$\begin{array}{c ccccccccccccccccccccccccccccccccccc$	$\begin{array}{cccccccccccccccccccccccccccccccccccc$	$\begin{array}{c} \begin{array}{c} \begin{array}{c} \begin{array}{c} \ \ \ \ \ \ \ \ \ \ \ \ \ \ \ \ \ \ \$	

2773. Interest Table for Savings, Investments, &c.

Showing what any sum, from £1 to £500, will produce for a given number of days, which may be, by simple addition, calculated at £5 per cent. for Months or Years, for sums up to £5,000 or any other amount:

_												
Ser C	1 Day.	2 Days.	3 Days.	4 Days.	5 Days.	6 Days.	7 Days.	8 Days.	9 Days.	10 Days.	20 Days.	30 Days
£1234567890	d. 000000000000000000000000000000000000	s.000000000000000000000000000000000000	s. d. 0 0 0 0 0 0 0 0 0 0 0 0 0 0 0 0 0 0 0	0 04 0 1 0 1		s. 0 0 0 0 0 0 0 0 0 0 0 0 0 0 0 0 0 0 0	s. 0 0 0 0 0 1 1 1 1 2 2	8.000000000000000000000000000000000000	8,000000000000000000000000000000000000	4. 000000000000000000000000000000000000	£ s. d. 0 0 0 14 0 0 0 14 0 0 0 22 0 0 0 34 0 0 0 34 0 0 0 55 0 0 0 55 0 0 66	4 9401920000000000000000000000000000000000
20 30 40 50 60 70 80 90 100 200 800 400	00011112222369		0001234567897531	0 1 0 2 0 3 0 5 0 6 0 9 0 10 0 11 1 2 2 4 4 4	0 43 0 61 0 8 0 93 0 111 1 1 1 23 1 1	0 35974 Mentensen 1 1 1 1 1 1 1 1 5 5 7 8 1 1 1 1 1 1 5 5 7 8 1 1 1 1 1 1 5 5 7 8 1 1 1 1 1 1 1 5 7 8 1 1 1 1 1 1 1 1 1 1 1 1 1 1 1 1 1 1	0 4 6 9 0 0 1 1 1 4 4 1 6 8 1 1 1 1 4 1 6 8 1 1 1 3 1 0 5 9	0 10 ² 1 1 3 ³ 6 ⁴ 1 1 2 4 ⁴ 1 2 4 ⁴ 6	0 8 0 11 1 2 2 2 1 1 1 1 1 2 2 5 2 2 5 2 2 4 11 7 4 2 4	0111112580710 011112580710 01111222258	$\begin{array}{c} 0 & 1 & 1 \\ 0 & 1 & 71 \\ 0 & 2 & 21 \\ 0 & 2 & 21 \\ 0 & 3 & 21 \\ 0 & 3 & 10 \\ 0 & 4 & 11 \\ 0 & 5 & 51 \\ 0 & 10 & 115 \\ 0 & 10 & 155 \\ \end{array}$	$\begin{array}{c} 0 & 4 & 11 \\ 0 & 4 & 11 \\ 0 & 5 & 9 \\ 0 & 6 & 9 \\ 0 & 7 & 4 \\ 0 & 8 & 2 \\ 1 & 4 & 7 \\ 1 & 4 & 7 \\ \end{array}$
400	$11 \\ 14$	2 2 1 2 83	3 34	4 4	5 5 1 6 10	6 61 8 21	7 8 9 7	8 2 10 11 1		10 111 13 81	$ \begin{array}{c} 1 & 1 & 11 \\ 1 & 7 & 4 \\ 1 & 7 & 4 \\ \end{array} $	$ \begin{array}{ccccccccccccccccccccccccccccccccccc$

Digitized by Microsoft®

2774. Interest Table for One Year.

By this Tuble unlimited calculations may made. Thus, to find interest on £1,250 per annum, add sums given for £1,000, £200, and £50. 2 per cent, is found by taking half of 4 p..., 8 p.c., by doubling 4 p.c.; 7½ p.c., by adding 5 to 2½ p.c., and so on.

Prin- cipal.	21 P.	с. Зр	.c. 31/2	P.C.	4 p.c.	5 P.C.	Prin- cipal.	P.C.	3 p.c.	31 P.C	4 P.C. 5 P.C.
£	£ s 0 0	d.£ s. 60 0	d.£ s 7‡0 0		s. d 0 91	£ s. 0 1	££ 60 1	s. d. 10 0		022	$\begin{array}{cccccccccccccccccccccccccccccccccccc$
23	0 1 0 2	$ \begin{array}{c} 00 \\ 60 \\ 00 \\ 2 \end{array} $	210 1 910 2 410 2		1 74	0 2 0 3 0 4	70 1 80 2 90 2	0 0	28	0 2 9 0 2 16 0 3 3	$\begin{array}{cccccccccccccccccccccccccccccccccccc$
56	0 2 3	60 3 00 3	0 0 3 7±0 4	6 0 2 1 0	4 0 [°] 4 9 ¹ / ₂	0 5 6	$ \begin{array}{c} 100 & 2 \\ 200 & 5 \end{array} $	10 0 0 0	3060	0 3 10 0 7 0	0 4 0 0 5 0 0 8 0 010 0
23456789	0 3 0 4 0 4	$ \begin{array}{cccccccccccccccccccccccccccccccccccc$	210 4 910 5 410 6	5 740	5 7123	0 7 0 8 0 9	300 7 400 10 500 12		12 0 0	0 10 10 0 14 0 0 17 10	$\begin{array}{cccccccccccccccccccccccccccccccccccc$
10 20	0 5 0 10	00 6 00 12	0 0 7		8 0 [°] 16 0	0 10 1 0	600 15 700 17	0 0 10 0	18 0 0 21 0 0	0 21 0	0 24 0 0 30 0 0 28 0 0 35 0
30 40 50	$ \begin{array}{c} 0 \ 15 \\ 1 \ 0 \\ 1 \ 5 \end{array} $	00 18 01 4 01 10	0 1 1 0 1 8 0 1 15		4 0 12 0 0 0	$ \begin{array}{ccc} 1 & 10 \\ 2 & 0 \\ 2 & 10 \end{array} $	800 20 900 22 1000 25	10 0	27 0 0	0 31 10	032 0 040 0 036 0 045 0 040 0 050 0
00	1 0	1 10	0 1 10	1012	0.0	4 10	1000 20	0 0	00 0 0	00 0	040 0 050 0

2775. Ready-Reckoning or Marketing Table.

No.	2d.	21d.	3d.	$3\frac{1}{3}d$.	4d.	4 <u>1</u> <i>d</i> .	5d.	$5\frac{1}{2}d.$	6d.	612d.
2 3 4 5 6 7 8 9 10 11 12 13 14 28 56	s. d. 0 4 0 6 0 8 0 10 1 2 1 4 1 6 1 8 1 10 2 2 2 4 4 8 9 4	$\begin{array}{c} \mathbf{s} \cdot \mathbf{d} \\ 0 \cdot 5 \\ 0 \cdot 71 \\ 0 \cdot 10 \\ 1 \cdot 01 \\ 1 \cdot 3 \\ 1 \cdot 51 \\ 1 \cdot 10 \\ 1 \\ 2 \cdot 31 \\ $	s. 0 6 9 0 3 6 9 0 3 6 9 0 3 6 9 0 3 3 6 9 0 3 3 6 9 0 3 3 6 9 0 3 3 6 9 1 1 1 2 2 2 2 3 3 3 3 7 14	$\begin{array}{c} s. \\ 0 \\ 0 \\ 1 \\ 2 \\ 1 \\ 1 \\ 2 \\ 2 \\ 1 \\ 1 \\ 1 \\ 2 \\ 2$	s. d. 8 1 0 1 4 1 8 0 4 2 8 0 4 3 8 0 4 4 4 8 9 8 18	$\begin{array}{c} s. & d. \\ 0 & 9 \\ 1 & 16^{\frac{1}{2}} \\ 1 & 10^{\frac{1}{2}} \\ 2 & 3 \\ 2 & 7^{\frac{1}{2}} \\ 3 & 9 \\ 4 & 10^{\frac{1}{2}} \\ 4 & 10^{\frac{1}{2}} \\ 4 & 10^{\frac{1}{2}} \\ 10 & 6 \\ 21 & 0 \end{array}$	*. 1. 0 10 1 3 2 1 2 6 2 11 2 6 2 11 3 4 2 1 4 2 4 7 5 5 5 10 11 8 23 4	$\begin{array}{c} s. d. \\ 0 11 \\ 1 4\frac{1}{2} \\ 2 9 \\ 3 2\frac{1}{2} \\ 2 9 \\ 3 2\frac{1}{2} \\ 3 8 \\ 4 1\frac{1}{2} \\ 4 7 \\ 5 6 \\ 5 11\frac{1}{2} \\ 5 6 \\ 5 11\frac{1}{2} \\ 12 10 \\ 25 8 \end{array}$	a.0606060606060 445566606000 1428	$\begin{array}{c} \bullet & \bullet \\ 1 & 1 & 1 \\ 1 & 7 & 2 \\ 2 & 8 & 2 \\ 3 & 3 & 9 & 2 \\ 3 & 3 & 9 & 2 \\ 4 & 4 & 10 & 2 \\ 5 & 5 & 11 & 2 \\ 5 & 6 & 6 & 4 \\ 7 & 7 & 7 \\ 15 & 2 \\ 30 & 4 \end{array}$
No.	7d.	71d.	8d.	81d.	9d.	$9\frac{1}{2}d.$	10 <i>d</i> .	10 <u>1</u> d.	11d.	11 <u>1</u> d.
2 3 4 5 6 7 8 9 10 11 12 13 14 28 56	s. d. 1 2 1 9 2 4 2 11 3 6 4 1 4 8 5 3 5 10 6 5 7 7 8 2 16 4 32 8	$\begin{array}{c} s. & d. \\ 1 & 3 \\ 1 & 10\frac{1}{2} \\ 2 & 6 \\ 1 \\ 3 & 9^{-\frac{1}{2}} \\ 4 & 0 \\ 5 & 7\frac{1}{2} \\ 6 & 10\frac{1}{2} \\ 8 & 9 \\ 17 & 6 \\ 35 & 0 \end{array}$	d. 408408408408484 12238445667889187	$\begin{array}{c} s. \ d. \\ 1 \ 5 \\ 2 \ 13^{2} \\ 2 \ 10^{2} \\ 4 \ 3 \\ 4 \ 3^{2} \ 3^{2} \\ 4 \ 3^{2} \ 3^{2} \ 3^{2} \ 3^{2} \$	s. d. 6 2 3 0 9 4 5 3 0 6 6 9 7 8 3 0 9 9 10 6 21 0 42 0	$\begin{array}{c} s & d \\ 1 & 7 \\ 2 & 4^{\frac{1}{2}} \\ 3 & 2^{\frac{1}{2}} \\ 3 & 3 & 1^{\frac{1}{2}} \\ 4 & 9 \\ 5 & 6^{\frac{1}{4}} \\ 7 & 1^{\frac{1}{2}} \\ 8 & 9 \\ 6 & 4^{\frac{1}{2}} \\ 7 & 1^{\frac{1}{2}} \\ 8 & 9 \\ 10 & 3^{\frac{1}{2}} \\ 11 & 1 \\ 22 & 2 \\ 44 & 4 \end{array}$	2 6 3 4 2 5 5 10 5 10 10 10 11 18 23 4 46 8	$\begin{array}{c} \mathbf{a}, & \mathbf{d}, \\ 1, & 9, \\ 1, & 9, \\ 2, & 7, \\ 3, & 4, \\ 4, & 3, \\ 4, & 3, \\ 4, & 5, \\ 5, & 3, \\ 4, & 5, \\ 5, & 3, \\ 5, & 5, \\ 5, &$	s. d. 1 10 2 9 3 8 4 7 5 6 6 5 7 4 8 3 9 2 10 1 11 0 11 11 12 10 25 8 51 4	s. d. 1 11, 2 10 ⁴ / ₃ 3 10 ⁴ / ₃ 4 9 ⁴ / ₃ 5 9 ⁴ / ₅ 6 8 ⁴ / ₃ 7 8 7 ⁴ / ₃ 9 7 7 10 6 ⁴ / ₃ 11 6 12 5 ⁴ / ₃ 26 10 53 8

INDEX

OF

ENQUIRIES.

* The Numbers in this Index refer to the Paragraphs, NOT the Pages.

Ŀ			
	No. ,	No.	
	A	Addressing Officers of	Ale,Edin
	ALL	Army and Navy 243	Alkalies,
	ABLUTIONS, Frequent,	Officers of State 240 (x)	Treatm
	Salutary Effects of 1735	Persons of Rank 237	All-Fours
	Absorbents, Medical	Royal Family 238, 239	Allopathi
	Properties of 852	Several Letters at	Method
	Accent, Definition of 182	Same Time 236 (i)	Allopathy
	Accent, Differences of . 186	Adelaide Braid 1895	Allspice,
	Accent, List of Words	Adhesive Plaster, to	Almond
	Influenced by 189	Prepare 806	Almond (
	Accent, Varieties of 183, 184	Adulterations, Evils be-	Almond]
	Accidents, Cautions for	sides 2759	Almond 1
	Prevention of 1368	Various 2747-2760	ding Ca
	Accidents, How to Act	Advice of Medical Man	Almond I
	in Cases of 1316	desirable in Illness 590	Sauce 1
	Accidents in Carriages 1369	Advice to Players at	Almond &
	Accounts, Regularity of	Whist	Almonds
	Paying 469	Advice to young Ladies 2186	Almonds,
	Acetate of Ammonium	Affectation, Avoidance of 1993	Aloes, P
	Solution, Uses of 757	Agreeable, Art of Being 1981	Uses of
	Acetate of Lead with	Agreement between	Alterativo
	Opium Lotion 538	Employers and Em-	Propert
	Acetate of Potassa, Pro-	ployed, Mutuality 1447	Alpaca W
	perties and Uses of 752	Agreement for House	Alternati
	Acetate of Zinc Eye-	on Annual Tenancy 1485	and Co
	wash 481	Agreement for House on	to Hea!
	Acids, Poisoning by,	Three Years' Tenancy 1489	Alum Con
	Treatment for 1352	Agreement for Fur-	Alum Ey
	Acidulated Gargle 520	nished House or	Alum Ga
	Acrostics 47	Apartments 1521	Alum Pou
	Acrostics (Double) 48	Agreement with Em-	Alum Wh
	Acrostics (Triple) 49	ployers, Terms of 1446	Ambassad
	Acted Charades De-	Agreements, Stamped,	Amber A
	scribed 53	between Landlord	American
	Acute Diseases, Pres-	and Tenant 1531, 1532	American
	criptions for 651 (vii)	Agreements, when Ne-	der
	Address at Head of Let-	cessary to Stamp 1445	Ammonia
	ter 227	Air, Pure, Composed of, 910	Bicarbo
	Addresses of Letters	Ailments, Treatment of,	Sesquic
	225, 226, 236	by Homosopathy 930	Ammonia
	Addresses of Petitions 246	Alabaster, to Clean 388	ties and
	Addressing Ambassa-	Alabaster, to Stain 1414	Ammonia
	dors, etc 245	Alamode Beef or Veal 1159	pound)
	Clergymen 241	Albert Braid 1896	Ammonia
	Judges 242	Alcohol, Nature and	Embroo
	Members of Parlia-	Uses of 693	Anagram
	ment	Ale, to Brew 2268	Analeptic
	MunicipalOfficers 244	Ale, Amber, to Brew 2269	Propert
	Nobility and Gentry 240	Ale, Burton, to Brew 2270	Andalusia

No. ourgh, to Brew 2271 Poisoning by, 1357 ent for91-94 Game of Treatment, of , Principle of 927 Tincture of ... 2207 487 Confection ... Custards 2122 Flavour 2136 loing for Wedke 1955 udding 1284 1285 or Sponge Cake ... 2110 to Blanch ... 2141 to Pound 2140 roperties and 743 Medical es, 853 ies of ool ons of Heat 1884 ld Prejudicial th 923 nfection 488 477 e-wash 524 rgle ultice 809 2304 ey lors, to Address 245 e, to Brew ... 2269 "Spider" ... 1011 Tooth-pow-1690 nate of arbonate of ... 704 cum, Proper-Uses of..... 762 ted (Com-Embrocation 505 ated (Strong) 504 ation Specimens of 50 Medical

	244 240	Ale,	Amber, Burton	, to	Brew	••••	2269	Anda	lusian	Wool	1877
1	Dic	itti	zed	by	Mi	ic	ros	soft			

AN INDEX IS A KEY TO A TREASURY.

No.	No.	No.
Anchovies, British, to	Aphldes, to destroy 283	Artificial Manners 1982
Despans 1675		Artificial Mushroom
Prepare 1675	Apoplexy, Prescription	
Anchovy Butter 2221	for 651 (1)	Beds 275
Anchovy Sandwiches 1201 Anchovy Toast 1202	Apoplexy, Remedy for 591 Apoplexy, Treatment of 1337	Art of being Agreeable 1981
Anchovy Toast 1202	Anoplexy, Treatment of 1337	Arts of Writing and Conversation, Com-
Angle Transmiss March 0500	Anastrophe Definition	Componention Clam
Anglo-Japanese Work 2506	Apostrophe, Definition	conversation, com-
Angola wool 1002	of 208	mon Idea of 221
Angostura Bark 719	Apparatus to keep Bed-	Asiatic Cholera 937
Animala to Stuff 2330	clothes from Leg, etc. 835	Asparagus Soup 1214
Animals, to Stuff 2339		
Annealing Glass 424	Apparel, Frequent	Asparagus, to Cook 1124
Annealing Glass 424 Anodyne Liniment 503	Change of, Neces-	Assafætida Enema 518
Anodynes, Medical Pro-	sary 1613-1615 Appetite, How Lost	Assafætida, Uses of 705
perties of	Appetite How Lost	Asterisk, Definition of 213
	appende, now nost	Asterisk, Definition of 213 Asthma, Homeopathie
Antaeids, Medical Pro-	and negatined 1705	Asthina, Homeopathie
perties of 856	Apple Bread, to Make 1020	Medicines for 931
Medicinal Nature of 773	Apple Cake, for Child-	Asthma, Receipt for 2398
Antalkalies, Medical	ren, to Prepare 2084	Asthma, Symptoms of 931
Properties of 857	Apple Dumplings 1287	Astringent Gargle 521
Medicinal Nature of 775	Apple Dumplings, Hint	Astringent Pills 554
Anthelmintics 579-580	on Boiling 474 (xlv)	Astringents, Medical
Mail Main and Mathematics (200	tamle Twittene 1202	Properties of 866
Medicinal Nature of 783	Apple Fritters 1303 Apple Marmalade 2134	
Medical Properties of 858	Apple Marnialade 2134	Nature and Uses of 720
Antibilious Medicines,	Apple Pie 1246	Athol Brose 2283
Properties of 859	Apple Pudding 1269	Atmosphere, Pressure
And Disurband Des	Apple Rudding (Poston) 1970	
Anti-Diarrhœal Pow-	Apple Pudding(Boston) 1270	of, why denoted by
ders 573	Apple Sauco 2225	Barometer 974
Antimonial Powder,	Apple Sauce, why Eaten	Atmosphere, Pure, near
Properties and Uses of 759	with Pork and Goose 1791	Dwellings, Essential 915
		Attenuente NE dieul
Antimony, Polsoning	Apple Tart, Cold, to Re-	Attenuants, Medical
by, Treatment for 1348	dress 1298	Properties of 867
Antimony, Properties	Apple Water 2307	August, Flowers for 264
	Apples, Dried 1633	Food in Season In 38
	Apples, Drice	
Antipertussal Powders 575	Apples, for Children, to	Auxerre, Tapestry of 1921
Antirheumatics, Medi-	Prepare 474 (xxviil.)	Avowal of Principles,
Antirheumatics, Medi- cal Properties of 860	Prepare 474 (xxviil.) Apples fo: Dumplings 464	
cal Properties of 860	Apples fo: Dumplings 464	Avowal of Principles, Advice on 1988
cal Properties of 860 Antiscorbutics, Medical	Apples fo: Dumplings 464	
cal Properties of 860 Antiscorbutics, Medical Properties of	Apples fo: Dumplings 464 Apples in Syrup 1313, 2139 Apples, to Store 1632	Advice on 1988
cal Properties of 860 Antiscorbutics, Medical	Apples fo: Dumplings 464 Apples in Syrup 1313, 2139 Apples, to Store 1632	
cal Properties of 860 Antiscorbutics, Medical Properties of	Apples fo: Dumplings 464 Apples in Syrup 1313, 2139 Apples, to Store 1632 Apples with Custard 1312 Application in Em-	Advice on 1988
cal Properties of 860 Antiscorbutics, Medical Properties of	Apples fo: Dumplings 464 Apples in Syrup 1313, 2139 Apples, to Store 1632 Apples with Custard 1312 Application in Em-	Advice on 1988 B
cal Properties of 860 Antiscorbutics, Medical Properties of	Apples fo: Dumplings 464 Apples in Syrup 1313, 2139 Apples, to Store 1632 Apples with Custard 1312 Application in Em-	Advice on 1988 B Backgammon, Game of 136
cal Properties of 860 Antiscorbutics, Medical Properties of	Apples fo: Dumplings 464 Apples in Syrup 1313, 2139 Apples, to Store	Advice on 1988 B Backgammon, Game of 136
cal Properties of 860 Antiscorbutics, Medical Properties of	Apples fo: Dumplings 464 Apples in Syrup 1313, 2139 Apples, to Store 1632 Apples with Custard 1312	Advice on 1988 B Backgammon, Game of 136 Bacon, to Economize 1227 Bacon, Wineed with
cal Properties of 860 Antiscorbutics, Medleal Properties of	Apples fo: Dumplings 464 Apples in Syrup 1313, 2139 Apples, to Store	Advice on 1988 B Backgammon, Game of 136 Bacon, to Economize 1227 Bacon, Wineed with
cal Properties of 860 Antiscorbutics, Medical Properties of	Apples fo: Dumplings 464 Apples in Syrup 1313, 2139 Apples, to Store	Advice on 1988 B Backgammon, Game of 136 Bacon, to Economize 1227 Bacon, Minced with Fried Eggs 1262
cal Properties of 860 Antiscorbutics, Medical Properties of	Apples fo: Dumplings 464 Apples in Syrup 1313, 2139 Apples, to Store Apples with Custard Apples in Em- broidery Appraisers, Duties of Apprentice Indentures 443 Apricot Jam Aprice Jelly 2135	Advice on 1988 B Backgammon, Game of 136 Bacon, to Economize 1227 Bacon, Minced with Fried Eggs
cal Properties of 860 Antiscorbutics, Medleal Properties of 861 Antiseptic, Charcoal as 1/75 Antiseptic Qualities of Borax 2311 Antiseptics, Medical Properties of 862 Antispasmodic Electu- ary	Apples fo: Dumplings 464 Apples in Syrup 1313, 2139 Apples, to Store 1632 Apples with Custard 1312, 2139 Apples with Custard 1812 Application En- broidery 1861 Appraisers, Duties of 1525 Apprice Indentures 1453 Apricot Jam 2135 Apricot J. Dried 2128 Apricot J. Dried 2128	Advice on 1988 B Backgammon, Game of 136 Bacon, to Economize 1227 Bacon, Minced with Fried Eggs
cal Properties of 860 Antiscorbutics, Medleal Properties of	Apples fo: Dumplings 464 Apples in Syrup 1313, 2139 Apples, to Store	Advice on 1988 B Backgammon, Game of 136 Bacon, to Economize 1227 Bacon, Minced with Fried Eggs
cal Properties of 860 Antiscorbutics, Medleal Properties of	Apples fo: Dumplings 464 Apples in Syrup 1313, 2139 Apples, to Store	Advice on 1988 Backgammon, Game of 136 Bacon, to Economize 1227 Bacon, Minced with Fried Eggs 1262 Bacon, Rashers of, Re- lishing
cal Properties of 860 Antiscorbutics, Medical Properties of 861 Antiseptic, Charcoal as 1/75 Antiseptic Qualities of Borax	Apples fo: Dumplings 464 Apples in Syrup 1313, 2139 Apples, to Store Apples with Custard Apples are stated on in En- broidery broidery Apprice Indentures 1453 Apprice Indentures 1453 Aprice Jelly Apricots, Dried Apricots, Stewed in Syrup Syrup Aprice 1344	Advice on 1988 B Backgammon, Game of 136 Bacon, to Economize 1227 Bacon, Minced with Fried Eggs
cal Properties of 860 Antiscorbutics, Medical Properties of	Apples fo: Dumplings 464 Apples in Syrup 1313, 2139 Apples, to Store 1632 Apples with Custard 1312, 2139 Apples with Custard 1312 Application in Em- 1525 broidery 1861 Apprensiers, Duties of 1525 Appricet Jally 2135 Apricots, Dried 2128 Apricots, Stewed in Syrup Syrup 1314 April, Flowers for 254	Advice on 1988 B Backgammon, Game of 136 Bacon, to Economize 1227 Bacon, Minced with Fried Eggs
cal Properties of 860 Antiscorbutics, Medical Properties of	Apples fo: Dumplings 464 Apples in Syrup 1313, 2139 Apples, to Store Apples, to Store Apples with Custard Apples with Custard Apples in the custard Apples with Custard Application broidery Appriation Appriation Apricot Jam Apricot, Died Apricots, Stewed Apricots, Stewed Syrup Apricots, Stewed Syrup Apricots, Stewed Syrup Construct Aprice Jam 2135 Apricots, Stewed Syrup 250 Food in Season, in 54 Aprice Jame 250 Food in Season, in 54 Aprice Jame Aprice Jam Aprice	Advice on 1988 B Backgammon, Game of 136 Bacon, to Economize 1227 Bacon, Minced with Fried Eggs
cal Properties of 860 Antiscorbutics, Medleal Properties of 861 Antiseptic, Charecal as 1/75 Antiseptice Qualities of Borax 2311 Antiseptics, Medical Properties of 862 Antispasmodic Electu- ary	Apples fo: Dumplings 464 Apples in Syrup 1313, 2139 Apples, to Store Apples with Custard Application Approximation Approximation Approximation Apricot Jam Apricots, Dried Apricots, Stewed Syrup April, Flowers for Yodd In Season, in Strippers Strippers Apricht Season, in Strippers Apricht Season, in Strippers Apricht Season, in Strippers Strippers Strippers Strippers Strippers Strippers Apricht Season, in Strippers Apricht Season, in Strippers Strippers Strippers Strippers Strippers Strippers Strippers	Advice on 1988 B Backgammon, Game of 136 Bacon, to Economize 1227 Bacon, Minced with Fried Eggs
cal Properties of 860 Antiscorbutics, Medleal Properties of 861 Antiseptic, Charecal as 1/75 Antiseptice Qualities of Borax 2311 Antiseptics, Medical Properties of 862 Antispasmodic Electu- ary	Apples fo: Dumplings 464 Apples in Syrup 1313, 2139 Apples, to Store Apples with Custard Application Approximation Approximation Approximation Apricot Jam Apricots, Dried Apricots, Stewed Syrup April, Flowers for Yodd In Season, in Strippers Strippers Apricht Season, in Strippers Apricht Season, in Strippers Apricht Season, in Strippers Strippers Strippers Strippers Strippers Strippers Apricht Season, in Strippers Apricht Season, in Strippers Strippers Strippers Strippers Strippers Strippers Strippers	Advice on 1988 B Backgammon, Game of 136 Bacon, to Economize 1227 Bacon, Minced with Fried Eggs
cal Properties of 860 Antiscorbutics, Medical Properties of	Apples fo: Dumplings 464 Apples in Syrup 1313 (2139 Apples, to Store	Advice on 1988 B Backgammon, Game of 126 Bacon, to Economize 1227 Bacon, Minced with Fried Eggs
cal Properties of 860 Antiscorbutics, Medleal Properties of 861 Antiseptic, Charcoal as 1/75 Antiseptic Qualities of Borax 2311 Antisperties of 862 Antispasmodic Electu- ary	Apples fo: Dumplings 464 Apples in Syrup 1313, 2139 Apples, to Store Apples with Custard Apples in Em- broidery broidery Apprice Indentures Aprice Indentures Aprice Indentures Aprice Indentures Apricot Jam Apricot, Died Apricots, Stewed in Syrup Apricots, Stewed in Syrup Apricots, Stewed in Strop Flowers for Food in Season, in Arithmorems 51 Arithmorems 4000 Brower for Bites 2433	Advice on
cal Properties of 860 Antiscorbutics, Medleal Properties of 861 Antiseptic, Charcoal as 1/75 Antiseptic Qualities of Borax 2311 Antisperties of 862 Antispasmodic Electu- ary	Apples fo: Dumplings 464 Apples in Syrup 1313, 2139 Apples, to Store	Advice on
cal Properties of 860 Antiscorbutics, Medical Properties of 861 Antiseptic, Charcoal as 1/75 Antiseptic Qualities of Borax	Apples fo: Dumplings 464 Apples in Syrup 1313, 2139 Apples, to Store Apples with Custard Apples in the Custard Apples with Custard Apples in the Custard Apples with Custard Apples in the Custard Appression Appression Apricet Jam Apricet Jelly 218 Apricots, Dried Byrup Apricet Secwed in Syrup Apricet Secwed in Strup Food in Season, in Arrithmorems Arring for Bites Aromatic Mixture Aromatic Mixture Strup Areatic Medical Properties of Setter Strup Areatic Medical Properties of	Advice on
cal Properties of 860 Antiscorbutics, Medical Properties of 861 Antiseptic, Charcoal as 1/75 Antiseptic Qualities of Borax	Apples fo: Dumplings 464 Apples in Syrup 1313, 2139 Apples, to Store	Advice on
cal Properties of 860 Antiscorbutics, Medleal Properties of 861 Antiseptic, Charecal as 1/75 Antiseptic Qualities of Borax 2311 Antiseptics, Medical Properties of 862 Antispasmodic Electu- ary 497 Antispasmodic Mixture 562 Antispasmodic Mixture 562 Antispasmodics, Medi- cal Properties of 863 Nature and Uses of 701 Ants, to Destroy 2473 Anxiety, Effects of 920 Apartments, Brokers Entering	Apples fo: Dumplings 464 Apples in Syrup 1313, 2139 Apples, to Store	Advice on
cal Properties of 860 Antiscorbutics, Medical Properties of	Apples fo: Dumplings 464 Apples in Syrup 1313, 2139 Apples, to Store Appricet, Date Apricot, Died Apricots, Stewed in Syrup Apricot, Stewed in Syrup Flowers for Arrite, Flowers for Arrite, To Bites Arromatics, Medical Properties of pertes of Arrake, Imitation 2279 Arrakene, What it is Arrasene, What it is Arrasene, What it is	Advice on
cal Properties of 860 Antiscorbutics, Medlcal Properties of 861 Antiseptic, Charcoal as 1/75 Antiseptic Qualities of Borax 2311 Antiseptics of 862 Antispasmodic Electu- ary 497 Antispasmodic Mixture 562 Antispasmodic Mixture 562 Antispasmodics, Medi- cal Properties of 863 Nature and Uses of 701 Ants, to Destroy 2473 Anxiety, Effects of 920 Apartments, Brokers Entering 1508 Aperient Alteratives for Children 651 (6) Aperient Gingerbread	Apples fo: Dumplings 464 Apples in Syrup 1313, 2139 Apples, to Store Approversity Approversity Apricot, Jam Apricot, Died Apricot, Stewed Syrup Apricot, Stewed Food in Season, in 54 Arithmorems 51 Arromaties, Medical Properties of pertes of Arrak, Imitation 2279 Arrowroot Blancemange 2123	Advice on
cal Properties of 860 Antiscorbutics, Medleal Properties of	Apples fo: Dumplings 464 Apples in Syrup 1313, 2139 Apples, to Store	Advice on
cal Properties of 860 Antiscorbutics, Medlcal Properties of 861 Antiseptic, Charcoal as 1/75 Antiseptic Qualities of Borax 2311 Antiseptics of 862 Antispasmodic Electu- ary 497 Antispasmodic Mixture 562 Antispasmodic Mixture 562 Antispasmodics, Medi- cal Properties of 863 Nature and Uses of 701 Ants, to Destroy 2473 Anxiety, Effects of 920 Apartments, Brokers Entering 1508 Aperient Alteratives for Children 651 (6) Aperient Gingerbread	Apples fo: Dumplings 464 Apples in Syrup 1313, 2139 Apples, to Store Apples with Custard Apples with Custard Apples in En- broidery broidery Apprice Indentures Aprice Jam Aprice Jelly 213 Apricot, Dried Apricot, Stewed in Syrup Stromers Aprice Jelly Apricot, Stewed in Syrup Aprice Jelly 213 Apricots, Stewed in Syrup Food in Season, in Artihmorems 51 Arnica for Bites Aromatic Mixture 557 Arrasene, What it is Arrowroot Blanemange 2123 Arrowroot, Properties	Advice on
cal Properties of 860 Antiscorbutics, Medical Properties of 861 Antiseptic, Charcoal as 1/75 Antiseptic Qualities of Borax 2311 Antiseptics, Medical Properties of 862 Antispasmodic Electur- ary 497 Antispasmodic Mixture 562 Antispasmodic Mixture 562 Antispasmodics, Medi- cal Properties of 863 Nature and Uses of 701 Ants, to Destroy 2473 Anxiety, Effects of 920 Apartments, Brokers Entering 1508 Aperient Alteratives for Children 651 (6) Aperient Gingerbread for children 15-	Apples fo: Dumplings 464 Apples in Syrup 1313, 2139 Apples, to Store Apples with Custard Application in Em- broidery Apprice Indentures Aprice Indentures Flowers for Starser Indentures Arrowroot Jelly Aprowrot Properties	Advice on
cal Properties of 860 Antiscorbuitcs, Medleal Properties of	Apples fo: Dumplings 464 Apples in Syrup 1312, 2139 Apples, to Store	Advice on
cal Properties of 860 Antiscorbutics, Medical Properties of 861 Antiseptic, Charcoal as 1/75 Antiseptic Qualities of Borax	Apples fo: Dumplings 464 Apples in Syrup 1313, 2139 Apples, to Store Appricot, Data Apricot, Stewed Apricot, Stewed Apricot, Stewed Food in Season, in 54 Arithmorems 51 Arriator Bites Aromatics, Medical Properties of pertasene, What its Arrowroot Blanemange 2123 Arrowroot, Hoperties and Uses of Arsenic, Poisoning by,	Advice on
cal Properties of 860 Antiscorbuitcs, Medleal Properties of	Apples fo: Dumplings 464 Apples in Syrup 1313, 2139 Apples, to Store Apples with Custard Apples in Syrup 1312, 2139 Apples with Custard Apples in Syrup 1312, 2139 Apples with Custard Apples in Syrup 1312, 2139 Approver Syrup 1312, 2139 Approver Syrup 1314 Apricot Jam Apricot, Died Apricots, Stewed in Syrup Apricot, Stewed in Syrup Apricot Syrup Apricot Syrup Arithmorems Aromatic Mixture 57 Aromatic Mixture 57 Arrowroot Blanemange 2123 Arrowroot Jelly 2130 Arrowroot Jelly 313 314 </td <td>Advice on</td>	Advice on
cal Properties of 860 Antiscorbutics, Medical Properties of	Apples fo: Dumplings 464 Apples in Syrup 1313, 2139 Apples, to Store 1632 Apples, to Store 182 Appricet, Dutles of 1525 Apprentice Indentures 443 Apricot, Dried 2135 Apricots, Stewed in Syrup Syrup 1314 April, Flowers for 250 Food in Season, in 54 Arrite, Flowers for 250 Foromaties, Medical Pro- pertiles of pertiles of 285 Arrawnee, What it is 1893 Arrowroot Jelly 2120 Arrowroot, Jeroperties and Uses of and Uses of 793 Arsenic, Poisoning by, Treatment for Artichoke Bottoms, to 345	Advice on
cal Properties of 860 Antiscorbutics, Medical Properties of	Apples fo: Dumplings 464 Apples in Syrup 1313, 2139 Apples, to Store 1632 Apples, to Store 182 Appricet, Dutles of 1525 Apprentice Indentures 443 Apricot, Dried 2135 Apricots, Stewed in Syrup Syrup 1314 April, Flowers for 250 Food in Season, in 54 Arrite, Flowers for 250 Foromaties, Medical Pro- pertiles of pertiles of 285 Arrawnee, What it is 1893 Arrowroot Jelly 2120 Arrowroot, Jeroperties and Uses of and Uses of 793 Arsenic, Poisoning by, Treatment for Artichoke Bottoms, to 345	Advice on
cal Properties of 860 Antiscorbutics, Medical Properties of 861 Antiseptic, Charcoal as 1/75 Antiseptic Qualities of Borax 2311 Antiseptics, Medical Properties of 862 Antispasmodic Electur- ary 497 Antispasmodic Mixture 562 Antispasmodic Mixture 562 Antispasmodic Mixture 562 Antispasmodics, Medi- cal Properties of 863 Nature and Uses of 701 Ants, to Destroy 2473 Anxiety, Effects of 920 Apartments, Brokers Entering	Apples fo: Dumplings 464 Apples in Syrup 1313, 2139 Apples, to Store Apples with Custard Apples in Syrup 1312, 2139 Apples with Custard Application in Em- broidery broidery Appricet Jam Apricet Jam Apricet Jelly Apricot, Dried Apricot, Stewed in Syrup Syrup Apricot Jam Apricot, Stewed in Syrup Syrup Apricot Gestor Apricot Stewed in Syrup Syrup Food in Season, in Arithmorems Arita Mixture Starack, Imitation Aprasence, What its Arrowroot Blanemange Arowroot Jelly Arsenic, Poisoning by, Treatment for Artichoke Bottoms, to Pickle Pickle	Advice on
cal Properties of 860 Antiscorbutics, Medleal Properties of	Apples fo: Dumplings 464 Apples in Syrup 1312, 2139 Apples, to Store	Advice on
cal Properties of 860 Antiscorbuitcs, Medical Properties of 861 Antiseptic, Charcoal as 1/75 Antiseptic Qualities of Borax	Apples fo: Dumplings 464 Apples in Syrup 131, 2139 Apples, to Store Application in Em- broidery broidery Apprice Indentures Apricot Jam Apricot, Died Apricots, Stewed in Syrup Apricots, Stewed in Food in Season, in Arithmorems Ariton Bites Aromatics, Medical Pro- pertiles of Parrasene, What it is Arrowroot Blanemange Arrowroot Jelly 2130 Arrowroot, Properties and Uses of Arsenic, Poisoning by, Treatment for Pickle Artichokes to Pickle	Advice on
cal Properties of 860 Antiscorbuitcs, Medical Properties of	Apples fo: Dumplings 464 Apples in Syrup 1312, 2139 Apples, to Store 1632 Apples, to Store 1632 Apples, to Store 1632 Apples with Custard 1312 Apples to Store 1632 Application in Em- broidery 1861 Appraties of 1525 Apprentice Indentures 1453 Apricot Jam Apricots, Dried 2128 Apricots, Stewed in Syrup 2128 Apricots, Stewed in Syrup 314 April, Flowers for 250 Food in Season, in 54 Arithmorems 51 Aromatice Mixture 557 Arrack, Imitation 2279 Arrasene, What it is 1893 Arrowroot Blanemange 2123 Arrowroot, Properties and Uses of 793 Arsenic, Poisoning by, Treatment for 1345 Artichokes, to Cook 1125 Artichokes, to Food, the 2162 1668 Artichokes to Food, Cook 1125 Artichokes to Food, Cook 1125	Advice on
cal Properties of 860 Antiscorbuitcs, Medical Properties of 861 Antiseptic, Charcoal as 1/75 Antiseptic Qualities of Borax	Apples fo: Dumplings 464 Apples in Syrup 1312, 2139 Apples, to Store 1632 Apples, to Store 1632 Apples, to Store 1632 Apples with Custard 1312 Apples to Store 1632 Application in Em- broidery 1861 Appraties of 1525 Apprentice Indentures 1453 Apricot Jam Apricots, Dried 2128 Apricots, Stewed in Syrup 2128 Apricots, Stewed in Syrup 314 April, Flowers for 250 Food in Season, in 54 Arithmorems 51 Aromatice Mixture 557 Arrack, Imitation 2279 Arrasene, What it is 1893 Arrowroot Blanemange 2123 Arrowroot, Properties and Uses of 793 Arsenic, Poisoning by, Treatment for 1345 Artichokes, to Cook 1125 Artichokes, to Food, the 2162 1668 Artichokes to Food, Cook 1125 Artichokes to Food, Cook 1125	Advice on
cal Properties of 860 Antiscorbuitcs, Medical Properties of	Apples fo: Dumplings 464 Apples in Syrup 131, 2139 Apples, to Store Application in Em- broidery broidery Apprice Indentures Apricot Jam Apricot, Died Apricots, Stewed in Syrup Apricots, Stewed in Food in Season, in Arithmorems Ariton Bites Aromatics, Medical Pro- pertiles of Parrasene, What it is Arrowroot Blanemange Arrowroot Jelly 2130 Arrowroot, Properties and Uses of Arsenic, Poisoning by, Treatment for Pickle Artichokes to Pickle	Advice on

HONESTY IS A STRONG STAPP TO LEAN UPON.

	No.
Bandage for the Belly Bandage for the Chest Bandage for the Foot Bandage for the Hand Bandage for the Head Bandage for the Head	No. 821
Bandaye for the Chest	820
Randage for the Foot	. 824
Bandage for the Hand	822
Bandage for the Head	822 823
Bandage for Inflamed	1
Dandage for Inna.net	833
Dicast	
Bandage for Inflamed Breast Bandage for the Leg and	825
Foot	000
Bandage, Handkerchiel	007
Bandage, Oblique Bandage of Two or more Handkerchiefs	817
Bandage of Two or	
more Handkerchiefs	832
Bandage, the Cord	. 831
Bandage, the Cravat	. 830
more Handkerchiefs Bandage, the Cord Bandage, the Cravat Bandage, Long Square Bandage, Recurrent Bandage, Single-header Bandage, Sling Bandage, Sjiral Bandage, Bet Substi-	830 829
Bandage, Recurrent	819
Bandage, Single-headed	1 814
Bandage, Sling	834
Bandage, Spiral	818
Bandages, Best Substi-	
tutes for	
tutes for Bandages, Circular	
Bandages Ends of to	010
Bandages, Circular Bandages, Ends of, to Confine Bandages, Surgical Em- oloyment of	816
Danda mas Supplied Day	010
bandages, ourgical Lin.	011
Bandages, Triangular	
Handkerchief	828
Bandages, Various, 812	, 813
Sandoline. Receipts for	·1701
saukruptcy:-	
Acts of Bank-	
Acts of Bank- ruptey	1537
Acts of Bank- ruptey Adjudication when	1537
Handkerchief	
composition not	
Accepted	
Accepted	1537 1546 1560
Accepted	1546 1560
Accepted Arrest, Powers of Bankrupt to render every assistance	
Accepted Arrest, Powers of Bankrupt to render every assistance Maintenance, Al-	1546 1560
Accepted Arrest, Powers of Bankrupt to render every assistance Maintenance, Al-	1546 1560
Accepted Arrest, Powers of Bankrupt to render every assistance Maintenance, Al-	1546 1560
Accepted Arrest, Powers of Bankrupt to render every assistance Maintenance, Al- lowance of Closing Bankruptcy Committee of Inspec-	1546 1560 1549 1554 1556
Accepted Arrest, Powers of Bankrupt to render every assistance Maintenance, Al- lowance of Closing Bankruptcy Committee of Inspec-	1546 1560
Accepted Arrest, Powers of Bankrupt to render every assistance Maintenance, Al- lowance of Closing Bankruptcy Committee of Inspec-	1546 1560 1549 1554 1556 1548
Accepted	1546 1560 1549 1554 1556
Composition for Accepted	1546 1560 1549 1554 1556 1548 1548
Composition for Accepted	1546 1560 1549 1554 1556 1548 1544 1544
Composition for Accepted	1546 1560 1549 1554 1556 1548 1548 1544 1545 1541
Composition for Accepted	1546 1560 1549 1554 1556 1548 1544 1544
Composition for Accepted	1546 1560 1549 1554 1556 1548 1548 1544 1545 1541
Composition for Accepted	1546 1560 1549 1554 1556 1548 1548 1544 1545 1541 1542
Composition for Accepted	1546 1560 1549 1554 1556 1548 1548 1544 1545 1541 1542
Composition for Accepted	1546 1560 1549 1554 1556 1548 1548 1544 1545 1541 1542
Composition for Accepted	1546 1560 1549 1554 1556 1548 1544 1545 1541 1542 1535 1557
Composition for Accepted	1546 1560 1549 1554 1556 1548 1548 1544 1545 1541 1542
Composition for Accepted	1546 1560 1549 1554 1556 1548 1544 1545 1541 1542 1535 1557
Composition for Accepted	1546 1560 1549 1554 1556 1548 1544 1545 1541 1542 1535 1557 1655 1558
Composition for Accepted	1546 1560 1549 1554 1556 1548 1544 1544 1545 1541 1542 1555 1555 1558 1558
Composition for Accepted	1546 1560 1549 1554 1556 1548 1544 1544 1545 1541 1542 1555 1555 1558 1558
Composition for Accepted	1546 1560 1549 1554 1556 1548 1544 1544 1545 1541 1542 1555 1555 1558 1558
Composition for Accepted Arrest, Powers of Bankrupt to render every assistance Maintenance, Al- lowance of Committee of Inspec- tion	1546 1560 1549 1554 1556 1548 1544 1544 1545 1541 1542 1555 1555 1558 1558
Composition for Accepted	1546 1560 1549 1554 1558 1548 1548 1548 1541 1545 1557 1555 1558 1558 1558 1558 1558 155
Composition for Accepted	1546 1560 1549 1554 1558 1548 1548 1548 1541 1545 1557 1555 1558 1558 1558 1558 1558 155
Composition for Accepted	1546 1560 1549 1554 1558 1548 1548 1548 1541 1545 1557 1555 1558 1558 1558 1558 1558 155
Composition for Accepted Arrest, Powers of Bankrupt to render every assistance Maintenance, Al- lowance of Committee of Inspec- tion	1546 1560 1549 1554 1558 1548 1548 1548 1541 1545 1557 1555 1558 1558 1558 1558 1558 155

No. Priority of certain Debts 1552 Public Examination.. 1543 Receiving Order 1538 Settlement on Wife or Children..... 1559 Trustee, Appointment of 1547 Duties of 1550-51 Banns of Marriage 1941 Banting's Hints on Corpulence 1768 Bark, Nature and Uses of 708 Bark, Oak, Nature and Uses of..... Barley Broth (Scotch) 1205 Barometer, Chemical... 969 Baptismai Name, Change of, after Registration 1960 Barometer, Hintson 973, 983 Barometer, Leech 968 Barometer, when high-est, and why, 960, 981 Barometer, when low-est, and why..... 982, 983 Barometer, why called "Weather Glass " ... 975 Basket-work Stitch ... 1903 Bastings for Roast Meats, &c. 1084 Feet at Night 1737 Bathing, Necessary Precautions in 1409 Batter, French..... 1291 Batter Pudding 1276 Batter Pudding, Baked or Boiled 1277 Beads, Use of, in Canvas Beans, French, to Cook 1122 Bed Curtains on Fire ... 1832 Unhealthiness of..... 468 Bed Furniture, to Wash 2733 Bed, if Aired, to Ascertain Bed, to Warm Instantly 1395 Bedclothes, Management of 2450 Bedrooms for Children 2064, 2069 Hints on Scouring ... 334 Ventilation of 2448 Beds for the Poor, How to Make 329 Beef, Aitchbone, Economy of Beef, Aitchbone, to Boil 1151 Beef, Alamode..... 1159 Beef and Pork, Salt, to Stew...... 1131 by Microsoft ®

No Beef Bones, Grilled 1156 Beef, Brisket, Economy of 29 (ii) Beef, Brisket of, to Bake 1153 Beef, Brisket of, to Carve 2655 Beef, Brisket of, to Stew 1152 Beef, Curried (Madras Fashion) 1170 Beef Extract (Liebig's Method) 1220 Beef, Fresh, to Stew ... 1135 Beef Glaze, to Prepare 1211 Beef Gravy Sauce 2228 Beef, Leg and Shin. Economy of 29 (vi) Beef, Hind Quarter, Joints of 28 (i) Beef, Lobscous 1142 Beef, Loss of in Roasting and Boiling ... 1085 Beef, Minced 1139 Beef, Plain Boiled 1139 Beef, Potted 1221 Beef Ribs, Boned and Bolled to North Rolled, to Roast 1033 Beef Ribs, Economy of 29 (viii) Beef, Round, to Carve 2654 Beef, Bound of, Economy of 29 (i) Beef, Rump, Economy of 29 (iv) Beef, Rump of, to Carve 2652 Beef (Rump) Steak, and Onion Sauce 1158 Beef, Salted, Round of, to Boil 1150 Beef Sausages 1260 Beef, Silver Side of Bound 29 (i) Beef, Sirloin, Economy of 29 (viii) Beef, Sirloin, to Carve 2652 Beer, to Hash 1161 Beef, to Mince..... 1139 Beef Tea, to Prepare ... 1209 Beef, Top side of Round 29(i) Beef, Various Joints of, Described Beef with Mashed Pota-Beetles, to Exterminate 2407 Beetles, to Preserve Clothes from 429

STUDY NOT TO BEAUTIFY THY FACE, BUT THY MIND.

No.	No.	No.
	Blackbirds, Care of	Bonnets, to Dye 2718
Beetroot, to Pickle 1666	2155, 2156	
Bellows, How to Use 987, 988	2100, 2100	
Belvidere Cakes 2116	Blacking, Best Kind of,	Books on Etiquette
Berlin or German Wool 1873	for Boots and Shoes 2244	Use of 1935
Bayaraga for Hot	Blacking, Llquid 2242	Books, Grease Spots
Beverage for Hot Weather 2455	Blacking, Paste 2243	from to Extract 435
Weather 100 100	Diaching, fast Tasthan	
Bezique, Game of 122, 129	Blacking for Leather	Books, Stains from, to
Bicarbonate of Ammo-	Beats 471	Extract 436
nia, Nature and Uses 703	Blacking for Stoves, to	Boot Top Liquid 2249
Dinner Parties 2619	Make 396	Boot Tops, to Clean 2243
Dilline Latores	Blacking, to Make 2241	Boots, French Pollsh
Bilious attacks, Ho-		
mœopathic Remedles 932	Bladder, Inflammation	for 2238
Bilious or English	of, Remedy for 612	Boots, to Clean 2240
Bile, Remedy for 592	Blancmange, Arrow-	Boots, Waterproofing
Bill of Fare for Large	root 2123	for
	Blasts from Bellows,	Borrowed Money, Re- payment of, by Minor 1603
Cholera 937		normant of by Minor 1002
Billiards 2582, 2590		payment of, by Minor 1003
Billiards, English 2583	Bleeding from the	Boss, or the Fifteen
Billiards, French 2579	Nose, to Stop 1328, 2393	Puzzle 2591
Bills of Exchange &c	Bleeding, how per-	Botanical Specimens,
Bills of Exchange, &c., Stamps for 2769	Bleeding, how per- formed	to Preserve 2336
Diamps 101	Dilatared Deat Demoder	Bottles, to Clean 392
Bills of Sale 1610	Blistered Feet, Remedy for 2424	Deviation of Lint 002
What term includes 1611	for 2424	Boulettes of Lint 802
Registration of 1615	Blond Lace, to Revive 2732	Bourdonnet of Lint 802
Renewal of 1616	Blonde Complexion,	Bowels, Inflammation
Voidance of 1617	Why Favoured by	of, Remedy for 613
Voidance of 1617 Execution of, in pre-	Gran Lavoured by 1002	Bowels, Looseness of.
Execution of, in pre-	Green 1803	and the state of the state
sence of Solicitor 1618	Blood, Influence of the	Remedy for 625
Birdcages, to Drive	Weather on the 1760	Braiding in Embroidery 1862
away Insects from 2165	Blood, Process of Thin-	Braiding Stitches In 1863
Birdlime, to Prepare 2505	nlng 2454	Braida Variation of 1804
Dinda' Dama to Da	Platabad Face Weath for 2420	Braiding, Stitches In 1863 Braids, Varieties of 1894 Braids, Gold and Sil-
Birds' Eggs, to Pre- serve, for Cabinets 2341	Blotched Face, Wash for 2439	Braids, Gold and Bil-
serve, for Cabinets 2341	Bluestone, Properties	_ ver 1897
Birds, to keep from	and Uses of 779	Brain, Concussion of,
Fruitbuds 285	Blue Veils. Why do	Treatment of 1331
Fruitbuds 285 Birds to Stuff 2339 2440	and Uses of	Treatment of 1331
Birds, to Stuff 2339, 2440	they Preserve the	Treatment of 1331 Brain, Inflammation
Birds, to Stuff 2339, 2440 Birds, Why are some	Complexion 1807	Treatment of 1331 Brain, Inflammation of, Remedy for 614
Birds, to Stuff 2339, 2440 Birds, Why are some Limbs of, more Ten-	Complexion 1807 Blue, Why Unsuitable	Treatment of 1331 Brain, Inflammation of, Remedy for 614 Brandy Peaches 1637
Birds, to Stuff 2339, 2440 Birds, Why are some	Complexien	Treatment of 1331 Brain, Inflammation of, Remedy for 614 Brandy Peaches 1637
Birds, to Stuff 2339, 2440 Birds, Why are some Limbs of, more Ten- der than Others 1795	Complexien	Treatment of 1331 Brain, Inflammation of, Remedy for 614 Brandy Peaches 1637 Brass Kettles, to Clean 455 Brass Ornaments to
Birds, to Stuff 2339, 2440 Birds, Why are some Limbs of, more Ten- der than Others 1795 Birth, Registration of	they Preserve the Complexion	Treatment of 1331 Brain, Inflammation of, Remedy for 614 Brandy Peaches 1637 Brass Kettles, to Clean 455 Brass Ornaments to
Birds, to Stuff 2339, 2440 Birds, Why are some Limbs of, more Ten- der than Others 1795 Birth, Registration of 	they Freserve the Complexion	Treatment of 1331 Brain, Inflammation of, Remedy for 614 Brandy Peaches 1637 Brass Kettles, to Clean 455 Brass Ornaments, to Clean
Birds, to Stuff 2339, 2440 Birds, Why are some Limbs of, more Ten- der than Others 1795 Birth, Registration of 	they Preserve the Complexion	Treatment of
Birds, to Stuff 2339, 2440 Birds, Why are some Limbs of, more Ten- der than Others 1795 Birth, Registration of 	they Preserve the Complexion	Treatment of
Birds, to Stuff 2339, 2440 Birds, Why are some Limbs of, more Ten- der than Others 1795 Birth, Registration of 1559, 1962 Biscuits, Excellent 2105 Biscuits, Ginger 2111 Biscuits, Pic.Nic 2113	they Preserve the Complexion 1807 Blue, Why Unsuitable to Brunettes 1805 Boards, to Remove Ink Btains from	Treatment of
Birds, to Stuff 2339, 2440 Birds, Why are some Limbs of, more Ten- der than Others 1795 Birth, Registration of 1559, 1962 Biscuits, Excellent 2105 Biscuits, Ginger 2111 Biscuits, Pic.Nic 2113	they Preserve the Complexion 1807 Blue, Why Unsuitable to Brunettes 1805 Boards, to Remove Ink Btains from	Treatment of
Birds, to Stuff 2339, 2440 Birds, Why are some Limbs of, more Ten- der than Others 1795 Birth, Registration of 	they Preserve the Complexion 1807 Blue, Why Unsuitable to Brunettes	Treatment of
Birds, to Stuff 2339, 2440 Birds, Why are some Limbs of, more Ten- der than Others 1795 Birth, Registration of 	they Preserve the Complexion 1807 Blue, Why Unsuitable to Brunettes 1805 Boards, to Remove Ink Stains from	Treatment of
Birds, to Stuff 2339, 2440 Birds, Why are some Limbs of, more Ten- der than Others 1795 Birth, Registration of Biscuits, Excellent. 2106 Biscuits, Ginger 2111 Biscuits, Bicsvice. 2118 Biscuits, Sugar 2120 Biscuits, Sugar 2106 Biscuits, Tunica for 2400	they Preserve the Complexion 1807 Blue, Why Unsuitable to Brunettes	Treatment of
Birds, to Stuff 2339, 2440 Birds, Why are some Limbs of, more Ten- der than Others 1795 Birth, Registration of Biscuits, Excellent	they Preserve the Complexion 1907 Blue, Why Unsuitable to Brunettes 1805 Boards, to Remove Ink Stains from	Treatment of
Birds, to Stuff 2339, 2440 Birds, Why are some Limbs of, more Ten- der than Others 1795 Birth, Registration of 	they Preserve the Complexion 1807 Blue, Why Unsuitable to Brunettes	Treatment of
Birds, to Stuff 2339, 2440 Birds, Why are some Limbs of, more Ten- der than Others 1795 Birth, Registration of 	they Preserve the Complexion 1807 Blue, Why Unsuitable to Brunettes	Treatment of
Birds, to Stuff 2339, 2440 Birds, Why are some Llmbs of, more Ten- der than Others 1795 Birth, Registration of 	they Preserve the Complexion 1807 Blue, Why Unsuitable to Brunettes	Treatment of
Birds, to Stuff 2339, 2440 Birds, Why are some Llmbs of, more Ten- der than Others 1795 Birth, Registration of 	they Preserve the Complexion 1907 Blue, Why Unsuitable to Brunettes 1805 Boards, to Remove Ink Stains from	Treatment of
Birds, to Stuff 2339, 2440 Birds, Why are some Limbs of, more Ten- der than Others 1795 Birth, Registration of Siscuits, Excellent 2106 Biscuits, Excellent 2106 Biscuits, Sugar 2120 Biscuits, Sugar 2100 Bites, Arnica for 2400 Bites of Insects 2422 Bites of Rad Animals 1366 Bites of Reptiles 1365 Biting the Nails	they Preserve the Complexion 1807 Blue, Why Unsuitable to Brunettes	Treatment of
Birds, to Stuff 2339, 2440 Birds, Why are some Limbs of, more Ten- der than Others 1795 Birth, Registration of Biscuits, Excellent 2105 Biscuits, Ginger 2111 Biscuits, Pic-Nic 2118 Biscuits, Vine 2106 Bites, Arnica for	they Preserve the Complexion 1807 Blue, Why Unsuitable to Brunettes 1805 Boards, to Remove Ink Stains from	Treatment of
Birds, to Stuff 2339, 2440 Birds, Why are some Limbs of, more Ten- der than Others 1795 Birth, Registration of Siscuits, Excellent. 2106 Biscuits, Excellent. 2106 Biscuits, Sugar 2110 Biscuits, Sugar 2100 Bites, Arnica for 2400 Bites of Insects 2422 Bites of Mad Animals 1366 Bites of Reptiles 1365 Biting the Nails 2349 Black Cloth Clothes, to Clean	they Preserve the Complexion 1807 Blue, Why Unsuitable to Brunettes	Treatment of
Birds, to Stuff 2339, 2440 Birds, Why are some Limbs of, more Ten- der than Others 1795 Birth, Registration of Siscuits, Excellent. 2106 Biscuits, Excellent. 2106 Biscuits, Sugar 2110 Biscuits, Sugar 2100 Bites, Arnica for 2400 Bites of Insects 2422 Bites of Mad Animals 1366 Bites of Reptiles 1365 Biting the Nails 2349 Black Cloth Clothes, to Clean	they Preserve the Complexion 1907 Blue, Why Unsuitable to Brunettes	Treatment of
Birds, to Stuff 2339, 2440 Birds, Why are some Limbs of, more Ten- der than Others 1795 Birth, Registration of Siscuits, Excellent. 2106 Biscuits, Excellent. 2106 Biscuits, Sugar 2110 Biscuits, Sugar 2100 Bites, Arnica for 2400 Bites of Insects 2422 Bites of Mad Animals 1366 Bites of Reptiles 1365 Biting the Nails 2349 Black Cloth Clothes, to Clean	they Preserve the Complexion 1907 Blue, Why Unsuitable to Brunettes	Treatment of
Birds, to Stuff 2339, 2440 Birds, Why are some Limbs of, more Ten- der than Others 1795 Birth, Registration of 	they Preserve the Complexion 1807 Blue, Why Unsuitable to Brunettes 1805 Boards, to Remove Ink Btains from 406 Boards, to Scour 899 Body in Flames, How to Act 1819 Body Lighter than Water 1400, 1401 Bolling, Effects of, on Meat 1077 Boiling, Loss Resulting from	Treatment of
Birds, to Stuff 2339, 2440 Birds, Why are some Limbs of, more Ten- der than Others 1795 Birth, Registration of Siscuits, Excellent 2106 Biscuits, Excellent 2106 Biscuits, Sugar 2120 Biscuits, Sugar 2120 Biscuits, Wine 2106 Bites, Arnica for 2400 Bites of Insects 2422 Bites of Insects 2422 Bites of Reptiles 1365 Biting the Nails 2339 Biack Cloth Clothes, to Clean 2722 Black Loth Robits 1322 Bites Koraught	they Preserve the Complexion 1807 Blue, Why Unsuitable to Brunettes 1805 Boards, to Remove Ink Btains from 406 Boards, to Scour 899 Body in Flames, How to Act 1819 Body Lighter than Water 1400, 1401 Bolling, Effects of, on Meat 1077 Boiling, Loss Resulting from	Treatment of
Birds, to Stuff 2339, 2440 Birds, Why are some Limbs of, more Ten- der than Others 1795 Birth, Registration of 	they Preserve the Complexion 1807 Blue, Why Unsuitable to Brunettes	Treatment of
Birds, to Stuff 2339, 2440 Birds, Why are some Limbs of, more Ten- der than Others 1795 Birth, Registration of Siscuits, Excellent. 2106 Biscuits, Excellent. 2106 Biscuits, Sugar 2120 Biscuits, Sugar 2100 Bites, Arnica for 2400 Bites of Insects 2420 Bites of Insects 2422 Bites of Mad Animals 1366 Bites of Reptiles 1365 Biting the Nails 2339 Black Cloth Clothes, to Clean 2722 Black Draught	they Preserve the Complexion 1807 Blue, Why Unsuitable to Brunettes	Treatment of
Birds, to Stuff 2339, 2440 Birds, Why are some Limbs of, more Ten- der than Others 1795 Birth, Registration of 	they Preserve the Complexion 1807 Blue, Why Unsuitable to Brunettes	Treatment of
Birds, to Stuff 2339, 2440 Birds, Why are some Limbs of, more Ten- der than Others 1795 Birth, Registration of Siscuits, Excellent. 2106 Biscuits, Excellent. 2106 Biscuits, Sugar. 2110 Biscuits, Sugar. 2120 Biscuits, Sugar. 2120 Biscuits, Wine 2106 Bites, Arnica for 2400 Bites of Insects 2420 Bites of Aga Animals 1366 Bites of Reptiles 1385 Biting the Nails 2339 Black Cloth Clothes, to Clean 2722 Black Loth Clothes, 2722 Black Lotha Clothes, 2588 Black Pepper Confec- tion	they Preserve the Complexion 1807 Blue, Why Unsuitable to Brunettes	Treatment of
Birds, to Stuff 2339, 2440 Birds, Why are some Limbs of, more Ten- der than Others 1795 Birth, Registration of Siscuits, Excellent. 2106 Biscuits, Excellent. 2106 Biscuits, Sugar. 2110 Biscuits, Sugar. 2120 Biscuits, Sugar. 2120 Biscuits, Wine 2106 Bites, Arnica for 2400 Bites of Insects 2420 Bites of Aga Animals 1366 Bites of Reptiles 1385 Biting the Nails 2339 Black Cloth Clothes, to Clean 2722 Black Loth Clothes, 2722 Black Lotha Clothes, 2588 Black Pepper Confec- tion	they Preserve the Complexion 1807 Blue, Why Unsuitable to Brunettes	Treatment of
Birds, to Stuff 2339, 2440 Birds, Why are some Limbs of, more Ten- der than Others 1795 Birth, Registration of 	they Preserve the Complexion 1807 Blue, Why Unsuitable to Brunettes	Treatment of
Birds, to Stuff 2339, 2440 Birds, Why are some Limbs of, more Ten- der than Others 1795 Birth, Registration of 	they Preserve the Complexion 1807 Blue, Why Unsuitable to Brunettes	Treatment of
Birds, to Stuff 2339, 2440 Birds, Why are some Limbs of, more Ten- der than Others 1795 Birth, Registration of Siscuits, Excellent. 2106 Biscuits, Excellent. 2106 Biscuits, Sugar. 2120 Biscuits, Sugar. 2120 Biscuits, Wine 2106 Bites, Arnica for 2400 Bites of Insects 2422 Bites of Insects 2422 Bites of Reptiles 1365 Biting the Nails 2339 Biack Cloth Clothes, to Clean 2119 Biack Loth Clothes, to Clean	they Preserve the Complexion 1807 Blue, Why Unsuitable to Brunettes	Treatment of
Birds, to Stuff 2339, 2440 Birds, Why are some Limbs of, more Ten- der than Others 1795 Birth, Registration of 	they Preserve the Complexion 1807 Blue, Why Unsuitable to Brunettes	Treatment of
Birds, to Stuff 2339, 2440 Birds, Why are some Limbs of, more Ten- der than Others 1795 Birth, Registration of Siscuits, Excellent. 2106 Biscuits, Excellent. 2106 Biscuits, Sugar 2120 Biscuits, Sugar 2120 Biscuits, Sugar 2100 Bites, Arnica for 2400 Bites of Insects 2420 Bites of Insects 2420 Bites of Reptiles 1365 Biting the Nails 2349 Black Cloth Clothes, to Clean 2722 Black Draught	they Preserve the Complexion 1807 Blue, Why Unsuitable to Brunettes	Treatment of
Birds, to Stuff 2339, 2440 Birds, Why are some Limbs of, more Ten- der than Others 1795 Birth, Registration of 	they Preserve the Complexion 1807 Blue, Why Unsuitable to Brunettes	Treatment of
Birds, to Stuff 2339, 2440 Birds, Why are some Limbs of, more Ten- der than Others 1795 Birth, Registration of 	they Preserve the Complexion 1807 Blue, Why Unsuitable to Brunettes	Treatment of

THE SWEETEST ROSE POSSESSES. THE SHARPEST THORN.

-

No.	No.	No.
Bread Potatoes in 946	Business, Hints for En-	Camphor, Properties of 710
Bread Pudding 1271, 1274	tering upon 2598, 2609	Camphor, Tincture of, Camphor, Uses of
Broad Dulled to Make 1021	Butcher's Meat, to Pur-	Camphor, Uses of
Bread, Pulled, to Make 1021	abasa A74 (reri)	Canarios Caro of 2158 2159
Bread, Rice, to Make 1019	chase	Canaries, Care of 2158, 2159
Bread, Untermented 1010	Butter, Adulteration of 2749	Candle, to Light, Best
Bread, Use of Lime	Butter, Bad, to Remedy 1646 Butter, Rancid, to Cure 1647 Butter, Salt, to Freshen 1648	Way 1000
Water in 1018	Butter, Rancid, to Cure 1647	Candles, to Preserve 999
Bread, with German	Butter, Salt, to Freshen 1648	Cane Chairs, to Clean 887
Yeast, to Make 1009	Butter, Why Produced	Cantharides, Uses of 767
Breakage by a Servant,	by Churning 1793	Canvas for Cross-stitch
	Buttered Rum 2234	Work 1904
Law Respecting 1450		To Frame 1008
Breakfast, Late at(iii.) 474	Butterflies, to Destroy 284	To Frame 1908
Breath, Offensive, Re-		Canvas Work, Instruc-
medy for		tion in 1857
Breath, Tainted by	C	Materials Used in 1872
Onions, Remedy for 2406	A STATE OF A	Mode of Doing 1907
Brewing, Hints on 2267	Cabbage (Red), to Pickle 1661	Stitches in 1911
Brewis, to Make 449	Cabbage Water, to Get	Capitalists, Advice to,
Daill to Comro 9638	Rid of	on Embarking in Business 2599, 2600
Brill, to Carve 2638	Rid of 343	Business 2500 2600
Brimstone, Flour of 658	Caboage, Why Bolled	Dusiness 2000, 2000
Britannia Metal, to	Cabbage, Why Boiled in Two Waters 1788	Carbolic Powder and
Clean	Cabinet Pudding 1273 Cabinet-work, Italian	Fluid, as Disinfec-
Broccoli, to Pickle 1664	Cabinet-work, Italian	tants 1782
Broderie Anglaise 1865	to Varnish	Carbonate of Soda, Uses
Brogue, Irish 193	to Varnish	of 774
Brogue, Provincial 195	Cake, Fish 1263	Carded Cotton, Surgical
Progra Souttish 101	Cake, Gingerbread 2117	Uses of 803
Brogue, Scottish 194	Cake, Gingeroreau 2005	Cards In Cassino 111 (iii)
Broiling, Rationale of 1081 Broken Leg, Splints for 836	Cake, Nice and Cheap 2095	Carminatives, Medical
Broken Leg, Splints for 830	Cake of Mixed Fruits 2112	
Brokers, Duties of 1525	Cake, Plum, Excellent 2102	Properties of 869
Bronchitis, Homeo-	Cake, Plum, Excellent 2102 Cake, Plum, Nice 2092	Carpet, Few Colours
pathic Medicines for 933	Cake, Soda 2104	Desirable 303
Bronchitis, Symptoms of 933	Cake, Sponge 2108, 2109	Carpet, Stair, to Sweep 379
Bronzed Chandeliers,	Cake. 1 ule 2111	Carpet, Stair, to Sweep 379 Carpet, Taste in Selec-
&c., to Clean 410	Cakes, Banbury 2113	tion 300
Brose, Athol 2283	Cakes, Banbury, Meat	tion
Brose, Scotch 1204	for 2114	gant Kind of 301
Broth, Barley, (Scotch) 1205	Cakes, Belvidere 2116	Carpets, Light Coloured 271
Broth, Beef 1208	Cakes, Drop 2094	Carpets, Shaking 456
Broth for Infants 2073	Cakes, Gipger 2107	Carpets, Middle Tint in 272
Broth of Boiled Meats	Cakes, Luncheon 2101	Carpets, to Beat 376
for Source 1013	Calcos Most 1952	Carpets, to Choose 297
for Soup 1013 Brown Gravy	Cakes, Meat 1252 Cakes, Tea	Carpets, to Clean 375
Brown Gravy 1225 Brown Stock 1223, 1224	Cakes, Iea 2005	
Brown Stock 1223, 1224	Cakes, Unfermented	Carpets, to Secure 374 Carpets, to Sweep 377
Bruises, Homeopathic	2098-2100	Carpets, to sweep or
Treatment of 934	Caledonians 141	Carpets, Worn, to Repair 378
Bruises, Remedy for 2422	Calf's Feet, Uses and	Carriage Accidents, Cau-
Brunettes, Why Blue Unsuitable to 1806	Properties of 27	tions Respecting 1369
Unsuitable to 1806	Calf's Feet Jelly 2132 Calf's Head Pie 1229	Carrot Poultice 809
Brunswick Black 395	Calf's Head Pie 1229	Carrot Pudding 1282
Bubble and Squeak 1141	Calf's Head, to Carve 2665	Carrot Soun 1215
Bubble and Squeak 1141 Buckthorn, Uses of 742	Calico, Cheap, No Eco-	Carrots, Cold, to Dress 1121
Bugs, to Destroy 2476 2477	nomy in 474 (xxxii)	Carrots, to Pickle 1671
Bulfinches, Care of 2160	Calico, to Dye 2685-2689	Carver, Duties of 2627
Bunions, Remedy for 2426	Calomel, Uses of 713	Carver, Room for, Ne-
Bung Bath 2115	Calves' Heads, &c., Uses	cessary
Buns, Bath 2115 2103	and Economy of 28 (ix)	Carving, Art of, Cere-
Buns, Lemon 2103	Cambridgeshire Dialect 169	monies of the Table,
Burgundy Pitch, Pro-	Camplibein Wool 1992	åc
perties and Uses of 768	Camel-hair Wool 1883	
Burnett's Distincetting	Camomlle Flowers, to	Carving Knives, to Set 2622
Burnett's Disinfecting Fluid, Uses of	Gather	Carving, Remarks on
Burns, Cure for 2434, 2430	Camomile, Uses of 711	Art of
Burns, Treatment of	Gather	Cash and Credit, Ad-
1317, 1318	Camp Could y 1100	vice on
Burton Ale, to Brew 2270	Camphorated Liniment 507	Casks, to Sweeten 355 Cassino, Game of 110-112
Business, Best Articles	Camphorated Ointment 542	Cassino, Game of 110-112
for, in New Nelgh-	CamphorBallsfor Chaps 2411	Cast Off in Knitting,
bourhoods 2605	Camphor, Uses of 694	Hey to 1852
LI. DIO	Camphor, Uses of	SOILE
44		

393 No.

BUSYBODIES NEVER HAVE ANYTHING TO DO.

No	No.
Casting On in Knitting 1844	
Cast-iron Work, to Pre-	for 2411
ouse-non normy to and	(Changdag (Astad) 52
Castor Oil and Senna	Charades (Acted)
Castor Oil and Sanna	Charades, Examples of 52
Castor On and Denna	Unarades, Examples of OL
Confection 494	Charades, Words for
Classing Oil Engance 516	Anting 54
Castor Oil Enema 515	
Castor Oil, Properties	Charcoal Applied to
Castor On, rioperence	Charloout apprior of
and Uses of 735	Sores 1777
Casts, Gutta Percha 2382	Chargeslas on Antison
Catarrh, Homœopathic	tie 1775
Cutatility Homecoputation	
Treatment of 935	Charcoal as a Disinfect-
Catarrh, Symptoms of 935	
Catarrin, byimptoms of soc	all
Catarrh, Symptoms of 938 Catechu, Uses of	Charcoal, Insintecting
Chebooning Obeo or mining FA	
Catechu Ointment 546	Properties of 344, 400
Caterpillars, to Destroy 283 Cathartie Mixture 558	Charcoal for Cooking,
Caterphilais, to Destroy Lot	Charcoal for Cooking,
Cathartie Mixture 558	Caution Respecting
C . 11	
Cathartics, Medical Pro-	Charcoal Fumes, Suffo- 1087
perties of 870	cation from, to Treat
	Cation mont, to mout
Cathartics, Nature of 732	Charcoal Poultice 809
	Charcoal Powder, for
Cats, Care of 2179	
Cauliflower, to Pickle 1664 Cautions for Prevention	Polishing Knives 461
C. A' Distantion Automatic	
Cautions for Prevention	Charcoal Respirators 1776
of Accidents 1368	Charpie, or Lint 801
Cautions in Bezique 12'	Charts, to Varnish 349
Cautiona in Visiting the	Cheen and Good Vinc
Cautions in Visiting the	Cheap and Good Vine-
Sick 1373	3 gar 2211
Sick	gar
Caves, in Cork to Model 235	nomy in A7A (yyyii)
Caves, III COIR to MOUCI LOU	
Caves, Models of, Water Issuing from, to Re-	Cheap Fuel 984
Turbe Com to De	(1)
Issuing from, to Re-	Cheese, Blue Mould on 1794
present 236	Cheese Cement 2495
Caves, to Construct of	Chemical Barometer 959
0251 0251	
Cinders 2351, 2351	
Cavenne Pepper 221	Enumeration of 769
Cayenne repper	
Cayenne Pepper	Chenille Described 1892
teration of 275	Channes Charter 1600
Celery, Essence of, 220	6 Cheques, Banker's
	Direction Danner D
Cellarius Waltz 14	8 Name Across 1601
Cement for Broken	Chaques Differet of
Cement for broken	Cheques, Enect of
China, &c 249	Words, "Not Nego
	41 11 11 11 11 100 110B
Cement, Checse 249 Cement, Diamond 249	Cheques, Effect of Words, "Not Nego- tiable" on 1602
Cement, Diamond 249	3 Cheshire Dialect 169
Cement, Diamond 240	Onesime Dialect 100
Cement for Leather and	Chess, Laws of 71
	Chielen and IT D.4
Cloth 250	Chicken and Ham Pat-
Cement, Lime and Egg 249	ties
Control Linto and Ligg ato	
Cement, Mastic	Chieken Pox, Remedy
Cement, Paper 237) for 593
Comono, Laper 201	
Cement, Red 250 Cement, Rice Flour 249	Chicken, Pulled 1173
Cement, Rice Flour 249	Chilblaina Prokon
Cement, Mice Flour 249	
Cement, Soft, for Corks 250	2 Ointment for 2410
Classes + White Terd 040	Chilbleter Tresser
Cement, White Lead as 249	B Chilblains, Homeopa-
Cements, to Prepare 248	7 thic Treatment of 936
Contontos, 10 110paro 240	a and freatment of 500
Centre Hole Game 4	
Cerates 541-54	7 594, 2422
Gerales	034, 6466
Ceremonies, Import-	Chilblains, Symptoms 936
0000 of 100	
ance of 197	
Chain Stitch in Crochet 181	2 Children, Apple Cake
Chalrs, Cane, to Clean 38	7 for 2084
Chalk Ointment 54	3 Children Blackbarry
Chalk, Properties and	Jam for
These of To	C Children Dame at Ca
Uses of	o jonnaren, Born at Sea,
Champagne English 297	4 Directions for Regis-
all and a set of the s	Directions for negis.
Champagne, English 227 Champagne Lemonade 229	0 tration of
Champagne, Summer 229 Chandeliers, Bronze, to	1 Children, Bread as
Champagne, Dummer 660	a chindren, Dicau as
Chandeliers, Bronze, to	Food for 2035
(lloan) At	0 Children Cleakens for 2070
Clean	U Children, Cookery for 2010
Chapped Hands, Cure	Children Crying, Cause
8 mm 041	0 0000 0055
for 241	0 01
1 8 8 8 8 8	0 of
- Ig	1000 by 10101030

, , , , , , , , , , , , , , , , , , ,	No.
Chaps, Camphor Balls for Charades (Acted) Charades, Examples of Charades, Words for Acting	2411
Charadas (Aotad)	63
Charades (Acteu)	50
Charades, Examples of	52
Charades, Words for	
Acting Charcoal Applied to Sores Charcoal as an Antisep- tic	54
Charcoal Applied to	
Savas	1777
Bures	1111
Charcoal as an Antisep-	
tic	1775
Charcoal as a Disinfect-	
ant 344 1774	1776
Changes 1 Thelefaction	1110
Charcoal, Distinceting	400
Charcoal as an Antisep- tic	,400
Charcoal for Cooking,	
Caution Respecting	
Charcoal Fumes Suffo-	1087
contion frame to Theat	100.
Cation mont, to meat	000
Charcoal Poultice Charcoal Powder, for Polishing Knives Charcoal Respirators Charcoal Lespirators	809
Charcoal Powder, for	
Polishing Knives	461
Charcoal Respirators	1776
Charpia on Tint	2001
Unarpie, or Lint	801
Charts, to Varnish	349
Cheap and Good Vine-	
gar	2211
AL A 11 37 33	
Cheap Calico, No Eco- nomy in	
nomy in 4/4 (x:	XXII)
Cheap Fuel	984
Cheese, Blue Mould on	1794
Cheese Cement	2495
Chomical Parameter	959
Chemical Darometer	303
Chemical Barometer Chemical Remedies,	
Enumeration of	769
	1892
Cheques, Crossing Cheques, Crossing Cheques, Banker's Name Across Cheques, Effect of Words, "Not Nego- tiable" on Chespire Dialect	1600
Choques, Crossing	1000
Uneques, Dankers	1001
Name Across	1601
Cheques, Effect of	
Words, "Not Nego-	
tiable" on	1602
Cheshire Dialect	169
Chess, Laws of Chicken and Ham Pat-	71
Chicken and Ham Pat-	-
ties	1259
ties Chicken Pox, Remedy	
for	593
for Chicken, Pulled	1173
Chicken, Fullea	1113
Ointinent for	2410
Chilblains, Homeona-	
Chilblains, Homeopa- thic Treatment of Chilblains, Remedy for 594,	936
Chilblaine Romedy for	
Chinolands, Itemedy for	0100
	2422
Chilblains, Symptoms Children and Cutlery	936
Children and Cutlery	1374
Chuldren Annie Cake	
for Children, Blaekberry Jam for Children, Born at Sea, Directions for Begis.	2084
Children Plackberry	2001
Children, Diackberry	0005
Jam for	2087
Children, Born at Sea,	
Directions for Regis-	
tration of	1962
Children Broad an	2004
Traden, Dicad as	0005
Food for	2035 2070
Children, Cookery for	2070
Children, Bread as Food for Children, Cookery for Children Crying, Cause of 2040	
of	2055

Children, Discipline of 2090 Children, Drink for .. 2036, 2039 Children, Fruit for ... 2082 Children, Fruits for, mostWholesome 2085, 2086 Children, Indulging, Pernicious Effect of 2051 Children, to Keep Dry and Warm 474 (xxvli) Children, to Prepare Potatoes and Peas for ... 2079 Children, Luncheon, for 2075 Children, Meats for ... 2077 Children, Mcdicines for Children, Milk for 2074 Children, Milk Porridge for 2076 Children, Proper Food for2025-2030 Children, Proper Time for Feeding 2031-2034 Children, Puddings and Pancakes for 2081 Children, Rice and Apples for 2033 Children, Rice Pudding with Fruit for ... 2080 Children, Sleep of, Duration 2056-2063 Children Talking, to how to be Placed ... 2069 Chimaphila Decoction 499 Chimney-picces, Mar-ble, to Clean..... Chimney, Smoky, to Guard Against 345 China Crape Scarves, 2730 to Wash China Teapots, Desirability of China, to Clean 419 Chlnese Porcelain, Mo-Chloride of Lime as a Disinfectant 1781 Chloride of Zine, Solution of..... 781 Chlorine, Poisoning by, Treatment for 1353 Chocolate, Adulteration of 2751 Chocolate, Iceland Moss 2303 Choice of Friends 2160 Choice of Name for Child 1961 Choking, Treatment for 1332 Cholera, Asiatic or Malignant Cholera, Bilious or English Cholera, Euglish, Remedy for

No.

LET ALL THINGS HAVE THEIR PLACES.

	NO
Cholera, Homœopathic Treatment of Cholera, Special Rules	
Treatment of	937
Cholers Special Rules	
for Prevention of	903
Ob alana Companya of	938
Cholera, Symptoms of	0000
for Frevention of Cholera, Symptoms of Chops, Relish for Christening, Ceremony and Etiquette of	2233
Christening, Ceremony	100
and Etiquette of	1958
Christian Name or	
Initials. Use of in	
Christening, Ceremony and Etiquette of Christian Name or Initials, Use of in Letter Writing236 Christian Names of Mer Christian Names of Women	(iv)
Christian Varmon of Mar	071
Christian Mames of Aler	1 311
Christian Names of	0000
- Women	972 55
Chronograms	55
Churning, Why Action	
of. Produces Lutter	1793
- Women Chronograms Churning, Why Action of, Produces Butter Chutney (Sauce) Cider	1793 2229 2197
Cider	2197
Cidor Champagna	2199
Cider Drampagne	2200
Cider, Froperties of	2200
Cider, to Bottle	2198
Circassian Circle, Dance	152
Circular Waltz	149
Civility in Business	2606
Cider Champagne Cider, Properties of Cider, to Bottle Circassian Circle, Dance Circular Waltz. Civility in Business Cities, Models of, to Construct	
Construct	2374
Citrio Aoid Trees of	2374 767
Clerk's Dills for Nor	101
Clarks Fills for Aer-	0004
vous Headache	2384
Cleanliness among the	
Brute Creation	1740
Conducive of Comfort	1741
Clues, Models Of, O Construct Clark's Pills for Ner- vous Headache Cleanliness among the Brute Creation Conducive of Comfort in Eastern Countries Decirebility of th	1741 1732
Desirability of, in	
Torne	1731
Towns Essential among Sick	1101
Essential among bick	1000
Persons Estimable Quality of	1738 1742
Estimable Quality of	1742
in Hospitals, etc Importance of Indispensable Moral Influence of Situation of English Towns, Favourable to	1739
Importance of	1934
Indispensable	1714 1743
Moral Influence of	1743
Situation of English	1110
Towns Townshipts	1730
Towns, Favourable to	1100
cleansing of Furni-	
ture	364
Cleansing Purposes,	
Doma (or 9212	
DOIAX IOI 2010,	2315
Clergy, How to Address	2315 241
Clergy, How to Address Clerk, General Terms	2315 241
Clergy, How to Address Clerk, General Terms	2315 241
Clergy, How to Address Clerk, General Terms of Hiring	2315 241 1464
Clergy, How to Address Clerk, General Terms of Hiring	2315 241 1464
Clergy, How to Address Clerk, General Terms of Hiring Clerks, Law of Employ- ment Respecting 1413,	2315 241 1464 1444
Clergy, How to Address Clerk, General Terms of Hiring Clerks, Law of Employ- ment Respecting 1413, Cloaks at Funerals	2315 241 1464 1444 1970
Towns, Favourable to Cleansing of Furni- ture	2315 241 1464 1444 1970 347
Clergy, How to Address Clerk, General Terms of Hiring Clerks, Law of Employ- ment Respecting 1443, Clocks at Funerals Clocks, to Oil Clocks, to Oil	315
Clergy, How to Address Clergy, How to Address Clerk, General Terms of Hiring Clerks, Law of Employ- ment Respecting 1443. Cloaks at Funerals Clocks, to Oil Clocks, to Oil Clocks, to Oil Clock, & Cools, &c	315 472
Clergy, How to Address Clergy, How to Address Clerk, General Terms of Hiring Clerks, Law of Employ- ment Respecting 1443, Cloaks at Funerals Cloaks, to Oil Closets for Tools, &c Cloath, Black Reviver for Cloth, Cement for	315
Closets for Tools, &c Cloth, Black Reviver for Cloth, Cement for	315 472 2504
Closets for Tools, &c Cloth, Black Reviver for Cloth, Cement for	315 472 2504
Closets for Tools, &c Cloth, Black Reviver for Cloth, Cement for	315 472 2504
Closets for Tools, &c Cloth, Black Reviver for Cloth, Cement for	315 472 2504
Closets for Tools, &c Cloth, Black Reviver for Cloth, Cement for	315 472 2504
Closets for Tools, &c Cloth, Black Reviver for Cloth, Cement for	315 472 2504
Closets for Tools, &c Cloth, Black Reviver for Cloth, Cement for	315 472 2504
Closets for Tools, &c Cloth, Black Reviver for Cloth, Cement for	315 472 2504
Closets for Tools, &c Cloth, Black Reviver for Cloth, Grease from, to Remove Cloth, to Dyc 2690- Clothes Balls, to Make 2 Clothes Black Cloth,	315 472 2504

	No.
Clothes, to Preserve from Moths, etc Clothes with Smooth Surfaces, Why best for Hot Weather Clothes, Woollen, to Wash Clothing, Loose, Why Warmer than Tight Garments.	
from Moths, etc	429
Clothes with Smooth	
Surfaces, Why best	1707
Olothon Weather	1797
Clothes, Woolien, to	442
Clothing Loose Why	444
Warmon than Tight	
Garmonte	1798
Olanda a Store of Ale	
Clouds as a sign of the Weather Club Law in Loo Clyster, Prescription for	896
Club Law in Loo	99
Clyster, Prescription	
for	(20)
Coaguline, Kay's	2500
Coal, Best Mode of	
Coaguline, Kay's Coal, Best Mode of Purchasing	969
Coal, How to Put on	
the Fire 995,	996
Cockamaroo	2581
Cockroaches, to Kill	2471
Cock-a-Leekie	1216
Cockney Cabby 191	(ix.)
Domestic 191 (xii., x	(iii.)
Flunkey 191 (x	.)
Hairdresser191	(XV.)
Speakers, Hints to	191
Bweep 191 (svi.)
Speakers, Hints to Sweep	XIV.)
Cocoa, Adulteration	()
of	2715
Cod to Choose	4
Cod-Liver Oil	2463
Cod's Head and Shoul-	
ders, to Carve	2635
Coffee, Adulteration of	2751 1773
Coffee, as a Disinfectant	
Coffee Milk	2302
Coffee Standing in Tin	443
Coffee, to Make	2300
Coffee, Turkish Mode	
of Making	2301
Coffee, as Disinfectant Coffee Milk Coffee Standing in Tin Coffee, to Make Coffee, Turkish Mode of Making Coins, to Take Impres-	2484
	3444
Cold Cream, to Make	534
Cold Famil Norr War of	004
Cold Creatin, to Make Cold Evaporating Lotion Cold Fowl, New Way of Dressing Cold Meat Broiled with Poached Eggs Cold Meat Economy of	1178
Cold Meat Broiled with	1110
Posched Fors	1181
Cold Mest Economy of	466
Cold Meat, Economy of Cold in the Head, Ho-	
meonathicTreatment	
of	935
Cold in the Head,	100
	935
Cold, Mixture for 2	2401
Cold, to Avoid Catching	2457
Colic or Stomach-ache,	000
Treatment of	998
Collops, Minced	1218
collyria, or Eye,	404
Washes 476-	484
olocynth, Uses of	741
Treatment of	caci
the Weather	946 /

a financial second	No
Colour of Dresses, to	
Colours, Classification of Colours, to Restore Colours, Various, and	225
Colours, Classification of	268
Colours, to Restore	40
Complexion	1802
Comfort in Swimming	140
Comma, Nature and	140.
Value of	20
Value of Common Glue, to Pre-	
pare	2492
pare Common (Marriage) Licences Common Enema	
Licences	1940
Common Enema	. 54
Complexion, Ruddy,	
Why Green is Unfa-	1804
vourable to Complexion,toImprove	1685
Complexion, Why Vio.	1000
Complexion, Why Vio- let is Unfavourable to	1805
Complexion, Pale	
Complexion, Pale Blonde, Green Fa-	
Blonde, Green Fa- vourable to Complexion, Why Blue Veils Preserve	1803
Complexion, Why Blue	
Veils Preserve Complexion Dark, Va-	1807
Complexion Dark, Va-	1000
rious Colours affecting	1802
Composition (Literary)	223
Art of	220
wash	470
wash Compound Soda Powder	569
Compound Zinc Eye-	
wash	484
Compresses, Surgical, Nature of Compression of the	
Nature of	807
Compression of the	
Brain, Treatment of : Concussion, Treatment	1331
of	1990
of	2183
Confections, Various 485.	497
Connexions, Game of,	
Described 106,	107
Consistency, Advisa-	
bility of 1	1988
Constipation, Homeo-	
	1940
Constipation, Remedy	598
for Consumption, Remedy	090
for	598
for	326
Conundrums, Selection	
-1	56
Conversation and Wri-	
ting, Arts oi, Diller-	
ence between	221
Conversation, Art of Conversation, Mode of	216
Making Interesting	000
Making Interesting Conversation of Fe-	222
males	217
Convulsions, Cure for 2	397
males	~~~
pathic Treatment of Convulsions in Chil- dren, Remedy for	941
Convulsions in Chil-	
	599

Digitized by Microsoft®

and the second s	No.
Cookery, Borax in Cookery for Children Cookery for Soldiers,etc	2316
Cookery for Children	2070
Cookery for Soldiers, etc	. 1130
Cooking instruments	1020
Cooking, Loss in	1001
Cooking, Loss in Cooking, Theory of Cooking, Various Pro-	1034
Cooking, various Fro-	1032
cesses of Copper, Poisoning by,	1032
Treatment for	1346
Connor to Cloop	388
Copper, to Clean Cord, to Work over, in	000
Crochet	1822
Crochet Cordials, Medical Pro-	1044
nerties of	871
perties of Cork Models of Ancient	011
Cities, to Construct Cork Models, Small Corks, Soft Cement for	2363
Cork Models, Small	2363 2355
Corks. Soft Cement for	2502
Cornish Schoolboy	177
Corns, Cure for 2428,	2429
Cornish Schoolboy Corns, Cure for 2428, Coronation Braid.	1895
Corpulence, Banting's	ino.
Corpulence, Banting's Hints on Correct Speaking, Rules and Hints for	1768
Correct Speaking, Rules	AT FREE A
and Hints for	181
Correction of Errors in	100
Speaking	180
Corroborants, Medical	050
Properties of	812
ding Plum Pud-	1107
Correction of Errors in Speaking Corroborants, Medical Properties of Cossack's Flum Pud- ding Costermonger, Style of 1 Cost of Tools, etc Cottion, Balls or Reels, Place for 474 Couching, What it is Cough, Bad, Pills for Cough, Common, Re- medy ior 596,	01/01
Cost of Tools ato	300
Cotillion Waltz	143
Cotton, Balls or Reels	140
Place for 474	(vii)
Couching, What it is	1902
Cough, Bad, Pills for	2402
Cough, Common, Re-	Dest
medy for	2400
Cough, Homeopathic	-
Treatment of	942
Cough, Mixture for 560,	2401
Cough Mixture for	FOT
Children Cough Pills Cough, Prescription for 651	561
Cough Preserietion for	000
cough, rrescription for	an
Coughs, Remedy for	(14)
2399	2401
Counsels for the Young	2185
Countries, Models of, to	
Construct	2368
Country Dances	156
County, on Address of	1000
Letter 23	36 (i)
Covering for Preserves	1630
Cowhage, Confection	491
Cowhage, Properties	
Construct	784
Crab, Mock	2234
Craus, to choose	9
Cradle, for the Protec- tion of Limbs, to Form	025
Cramp in Dathing	830

No.
Cramp in the Legs 2413
Charles - han Destas
Cramp, when Swim- ming
ming 1400
Crape, Black, to remove
Stains from 2258
Crape Trimmings, to
Preserve 414 (vyyuil)
Charlish to Chappen (
Craynsn, to choose 9
Cream of Tartar, Con-
fection 496 Gream of Tartar, Pro- perties and Uses of 744 Gream Pancakes 1305 Gream Substitute for 2299
Cream of Tartar. Pro-
perties and Uses of 744
Cream Pancakes 1305
Cream, Substitute for 2299 Credit, Deceitful Ap-
Cream, Substitute for 2299
Credit, Deceitful Ap-
pearances of 992, 994
Creditor and Debtor.
pearances of 992, 994 Creditor and Debtor, Laws of
Laws of
Crib, in Cribbage 81 (i)
Cribbage Described 80.90
Cribbage, Laws of
Cribbage Terms used in 81
Crebs Vinegar
Grewer Entoroldery 1898
Grewei Stitch 1899
in 1809
in
Crochet, Stitches in 1811
Grochet, Butches In 1011
Urochet, Uriental 1823
Croquet, Difference be-
Croquet, Difference be- tween Old and New
Laws of 2575
Croquet Game of to
Diarr 0560 0576
Play 2568, 2576
Croquet, Game or, in
taws of
Croquet, Ground for 2569
Croquet, Ground for 2569 Croquet, Implements for
for 2570
Croquet, Laws of 2573
Croquet, Daws 01 2015
oroquet, supplemen-
tary Laws of 2574
Croquet, Technical
Terms used in 2576
Cross Stitch in Canvas
Work 1912
Work
Crossing Letters 230
Croup, Homeopathic
Treatment of 943
Croup, Remedy for 600
Crying of Children.
Cau-e of 2040, 2055
Cryptography
Cucumbers, to Pickle 1663
Oucumbers, to Pickie 1663
Croup, "Homœopathic Treatment of
Culinary Economy,
Practice of 1228
Cumberland, Dialect, 170
Cumberland, Dialect, 170 Cup in Pie-dish, Use of 1247
Cupping, Dry 840
Cupping, Dry 840
Cupping, Ordinary 841
Curing of Hams and
Bacon 1652
Curiosity about Con-
Cupping, Dry

Chumun Tall D .	No.
Currant Jelly, Red Curant, Jelly, White	2124
2125	2126
Currant Wine	2273
Unitied Beef. Madras	
Fashion Curried Eggs	1170 1180
Ourried Oysters	1182
Curry of any Kind, to	
Prepare	1179
Curry Powder 2215,	2218
Ourry Powder, True In- dian Curry, to Boil Rice for	2219
Curry, to Boil Rice for	1294
Curtailments Curtains on Fire, to Ex-	58
Curtains on Fire, to Ex-	1000
tinguish Curtains, Thick, In-	1382
jurious	468
Curtains, to Choose	302
Cusparia, Nature and	
Uses of Custard, Baked	690 1290
Custard, Boiled	1289
Custard, with Apples	1312
Custards, Almond	2122
Cutaneous Eruptions, Remedy for	2438
Cutlery and Children,	2400
caution Cuts and Wounds,	1374
Cuts and Wounds,	1000
Treatment of	1324
Dress	1325
Treatment of Cuts, Ordinary, to Dress Cutting at Whist 76	3 (il)

D

Dahlias, to protect
from Earwigs 288
Damages, Recovery of,
by Workmen from
Employers 1606
Amounts Recover-
able 1607
Notice to Employer 1608
Actions for Com-
pensation 1609
pensation 1609 Damp Linen, Advice
respecting 2460 Damp Situations, Re-
Damp Situations, Re-
medy for 2329
Damp Walls, to Re-
medy 332, 333
Dances, Terms used to
describe the move-
ments of 159 Dandellon, Decoction 501
Darning on Netting 1830
Daughters Managa
Daughters, Manage- ment of
Days, One Month to
Another 2771
Deafness, Remedy for 2378
Dealings, Cash and
Credit, Advice on., 2612

THERE ALE NONE FOOR BUT SUCH AS GOD DISOWNS.

No.	No,	No.
	Dinner Table, Cere-	
Death at Sea, Regis-		Dominoes, Game of, Described 131
tration of 1965		Described a second los
Deaths, Observances of 1967	Laying Out of 2617	Dominoes, Method of
Deaths, Certificates of 1966	Directing Letters, Re-	Playing 138
Deaths, Registration of	commendation on 1375	Door, to Keep Open 338
1963 1964	Direction on Letters 225	Double and Treble
Debt, Don't run in 2615 Debt, Privileges of	Dirt in the Eye, to Re-	Long Stitch inCrochet 1816
Debt Privileges of	more 13201	Double Crochet Defined 1814
Indoment Creditors 1541	Dirty People, to be	Double Accentuation of
Judgment Creditors 1541 Debtor and Creditor,	Dirty People, to be Avoided	Words 133
Laws of 1534, 1560	Dirty Windows What	Double Bezique 124 (ii)
Data Deferingto to	Drive of ATA (iv)	Deasting Madwal Pro
Debtor, Refusing to Ac-	Dissipling of Obildren 2000	Drastics, Medical Pro-
count for his Pro-	Discipline of Children 2090 Discounts, Table of 2770	perties of 830
perty 1543	Discounts, Table of 2110	Draughts, Rules of the
Decalcomanie, Art of	Discutient Liniment 503	Game
2560, 2567	Discutients, Medical	Drawer in Tool Chest 316
Decapitations 51	Properties of 878	Dredgings for Roast
December, Flowers for 272	Diseases of the Skin, to	Meats, &c 1085
December, Food in	What Attributable 1616	Dress, Faded, to Bleach 2727
Season in	Diseases, Various Re-	Dress Female Hintson 2235
Decrease in Knitting.	medies for 589-649	Dress on Fire, How to
Season in	medies for 589-649 Dish, Economical 1165	Act 1386
Declaration in Bezique 124 (i)	Disinfectant, Borax as a 2313	Dress on Fire, Precau-
Declaration in Decique 144 (1)	Disinfectant, Dolarasa 2010	tion 1387
Decomposing Substan-	Distinectant, Charcoat	Dress Cimplicity of 7
ces, Effect of 915	Disinfectant, Charcoal as a 344, 1774, 1776 Disinfectant, Coffee as	Dress, Simplicity of, Becoming 1933
Decoction of Medicines 674	Disinfectant, Conee as	Becoming 1955
Decoctions 498	a 344–1773	Dresses, Mourning, to
Deed of Separation be-	Disinfectants, Various 344	Remove Stains from 2259
tween Man and Wife 1567	Disinfectants, Various 344 Disinfecting Fluid, Sir	Dresses, to Preserve the
Demulcents, Medical	William Burnet's 1779	Colour of 2254
Nature of 787	Disinfecting Fumigation1772	Dressing Well, Advice
Medical Properties of 873	Disinfecting Liquid 1771	on 2021
Dentifrice, Camphor-	Disinfecting Liquid 1771 Disinfection of Rooms 1778	Dressings Surgical 797
ated 1688	Dislocated Thumb 1323	Dressings, Surgical, In-
ated 1688 Dentifrice, Myrrh 1689	Dismissal,Summary, of	etrumente Required
Denthrice, Myrri 1005		for 793
Deobstruents, Medical	Domestic Servants 1422	
Properties of 874	Disputation, Avoidance	Dressings, Surgical, Ma-
Designs on Cloth, for	of	terials Required for 799
Canvas Work 1909	Dissenters, Marriage of 1967	Rules to be Observed
Dessert, How Served 2633	Distemper in Dogs 2176	in 800
Dessert Ices, Receipt for 2144 Destruction of Fruit- bads by Birds 285	Distress for Rent, Legal	Drink for Children 2039
Destruction of Fruit-	and Illegal 1523	Drink for the Heartburn 2306
buds by Birds 285	Distress under Bill of	Drinks, Medicinal 565-567
Detergents, Medical	Sale in Bankruptcy 1614	Drop Cakes
Properties of 875	Distinctness in Speak-	Dropsy, Prescription
Devil (in Cookery) 1197	ing Recommended 2019	Dropsy, Prescription for
Devonshire Dialect 171	Diuretic Mixture 559	Dropsy, Remedy for . 600
Devonshire Junket 8220	Diuretics	Drowning, Treatment
Dew as a Sign of the	Diuretics. 750 Diuretics, Medical Pro-	for 1334
	perties of	Drugs, Preparation of 666–675
Weather		Desce with their Pro
		Drugs, with their Pro-
Diamond Netting 1827 Diaphanie, Art of 2548-2558	Diving for Eggs to test	perties and Doses 661
Diaphanie, Art of 2048-2008	Buoyancy of Water	Drunkenness, Apparent
Diaphoretics, Medical	1638 (9)	Death from, Treat-
Properties of 876	Divorce, a Mensa et	ment for 1336
Medicinal Nature of 756	Divorce, à Mensâ et Thoro, Meaning of 1569	Drunkenness, Avoid-
Diarrhea, Homeopathic	Divorce, Absolute 1571	BLICE OI
Treatment of 944	Divorce and Other Ma-	Dry Warmth to any
Digestion of Medicines 672	trimonialCauses 1563-1575	Part of Body, to Ob-
Digestives, Medical Pro-	Divorce, Grounds of 1572	tain 837
perties of 877	Documents, Stamped,	tain
Dilnents, Medicinal Na-	Importance of 1533	Duck, Cold, to Dress, 1172
ture of 794	Importance of 1533 Dogs, Care of	Duck, Ragout of 1171
Dining Tables, to Polish 385	Domestic Hints1783-1807	Duck Stuffing 1926
Dinner Pille Preserin	Domestic Pharmacopæia 475	Duck Stuffing 1226 Duck, to Hash 1175
Dinner Pills, Prescrip- tion for	Domestic Pulse Mrs	Duck, to Hasil
Dinner Table Annoist	Domestic Rules, Mrs. Hamilton's	Duck, to Kast 1200
Dinner Table, Appoint-	Hamilton's	Ducks to Carve
ments of 2616-2633	Domestic Surgery 796	Ducks, to Choose 22

WIT IS THE LIGHTNING OF THE MIND.

	No.
Dumplings, Apple	1287
Dumplings, Rice	1288
Dutch Ovens, to Use	1030
Dutch People, Cleanli-	
ness of	1729
Dwarf Plants, Manage-	
ment of	276
Dyeing 2382-	2684
Dyeing Bonnets	2718
Dyeing Calico, Linen,	
and Muslin 2685-	2689
Dyeing Cloth 2690-	2693
Dyeing Feathers 2516-2	524-
2694-	
Dyeing Gloves 2702-	2703
Dyeing Hair	2700
Dyeing Leather	
Dyeing Sllk 2704-	2710
Dyeing Wool 2711-	2717
Dyeing Wool 2711- Dysentery, Homœo-	
pathic Treatment of	945
Dyspepsia, Homeo-	
pathic Treatment of	946
Dyspepsia, Symptoms	
of	946

E

Early Rising, Advan-Earwigs in Dahllas, to Exterminate 288 of 118-119 Economy, Culinary, Practice of...... 466-1228 Economy, in What It Consists 992 Economy of Fat 1080 Edge, to Contract in Crochet 1818 Edging, Ornamental Stitch in Tatting 1837 Edinburgh Ale, to Brew 2271 Education, First Principle of 2052-2053 Eels, to Carve 2646 Egg Powders, Action of 1011 Egg and Ham Patties 1255 Egg, to Cast in Wax ... 2543 Eggs, Curried 1180 Eggs, Fried, with Eggs, Fried, with Minced Ham or Bacon 1262 Eggs of Birds, to Preserve for Cabinets ... 2341 Eggs, to Pickle..... 1673 Eggs, to Preserve 1642-1645-2318 Eight Card Cribbage ... 90 Medical Properties of 884 | taking 174

	No.
Fig Wool	1876
Eis Wool Elder Flower Lotion	1010
Elder Flower Lotion	529 2278
Elderberry Wine	2278
Electuaries 485	-486
Electuary Autienza.	
Electuary, Antispas-	497
modic Elephant Penelope Canyas	491
Elephant Penelope	2.2
Canvas	1905
Carvas	-5095
EmbroideredWork Dis.	
timetics in	1050
tinction in	1859 1864
Embroidery, Elaborate	1864
Instructions in	1857
What it Includes	1858
Materials for 1860,	1872
Silk, Described	1891
Silk, Described	
Frame for	1868
Emetics, Prescription	
for 651	(16)
for	,
nortice of	881
perties of Emetics, Nature of	
Emetics, Nature of	729
Emigrants, Cookery for	1130
Emigrants, Cookery for Emmenagogues, Medi- cical Properties of Emollient Lotion	
cical Properties of	882
Emolliont Lotion	528
Emoment Lotion	020
Emollients, Medical	
Emoilients, Medical Properties of	883
Medicinal Nature of Employer, Bankrupt,	795
Employer Bankmint	
Employer, Dankrups,	
Law respecting Wages	
Due	1459
Employer, Nature, of	100
Due Employer, Nature. of Contract entered into	1448
made for, by Servant Employer's Responsi-	1400
made for, by Servant	1469
Employer's Responsi-	60.0
Employers' Responsi- bility for the Servant Employers' Liability Acts, Recovery for Damages under 1606-	1468
Employers' Liability	
Acts Recovery for	1.200
Dess, hecovery for	1000
Damages under 1606- Employers and Em-	1003
Employers and Em-	Contraction of the
ployed. Laws relating	
to	1470
to 1440, Employment, Perma-	
Employment, Terma-	1
nent, Agreement to	1440
Give Emulsion, Laxative Emulsion, Purgative	1449
Emulsion, Laxative	81
Emulsion, Purgative	582
Enemas	518
English Dillianda	2583
English Dimards	0074
English Champagne	2274
English Champagne English Cholcra, Pre-	
English Cholera, Fre- scription for651 (19 Remedy for English Stitch in Tat- ting	9-20)
Remedy for	625
English Stitch in Mat	000
English butten in Tat-	1005
Enigmas, Description of Enunciation, Imperfect Envelope, Place of Stampon	1000
Enigmas, Description of	59
Enunciation, Imperfect	167
Envelope Place of	
Stamp of	224
Envy, Avoidance of	2003
Epilepsy. Prescription	
for 651	(15)
for	602
Enternation Medicinal	000
opispastics, medicinal	700
Nature of	766
Medical Properties of	884

	No.
Epistolary Correspon-	236
Epsom Salts, Proper-	
Epistolary Correspon- dence, Hints on Epsom Salts, Proper- ties and Uses of Errhines, Medical Pro- parties of	746
perties of Errors in Speaking161	885
Errors in Speaking161	1, 163
Eruptions, Cutaneous,	100
Remedy for	2438
Prescription 65	1 (30)
Errors in Speakingl6 Correction of Eruptions, Cutaiceous, Remedy for	000
Erysipelas, Remedy for	603 604
Escharotics, Medical	000
Medicinal Nature of	886 778
Esquire to be written in	
Essence of Celery	5 (iii) 2206
Essence of Mushroom	2205
Essex Dialect, Errors of Ether, Uses of	172 695
Ether, Nitric, Uses of	697
Esquire to be written in full	, 709
Ether, Sulphuric, Com-	,
pound Spirit of, Na- ture and Uses of	698
Ethereal Tincture	579
Etiquette, Books on, Use of 1985.	1986
ture and Uses of Ethereal Tincture Etiquette, Books on, Use of	1924
Euchre, Game of 120	, 121
quette of	1937
Evening Pastimes	46
cial Dialects	176
Excess of Lace and Flowers	1931
Excess of Lace and Flowers Exclamation, Note of, Defined	
Defined Executors to Will	211 1597
Exercise, Active, Ke-	
sults of Exercise after Meals	1746
Exercise before Meals	
	1756 1750
Exercise, Best Mode of	
Exercise, Best Kind of Exercise, Best Mode of taking Exercise, Duration of Exercise, Excessive, Hurtful	1746 1749
Exercise, Excessive,	
Hurtful	1753
mence and Finish	1751
Exercise, Importance	1744
of Exercise, Open Air, Su-	
perior Advantages of Exercise, in the Fore-	1752
noon Beneficial	1754
noon Beneficial Exercise, F assive, Re- sults of Exercise, Time for taking	1747
Exercise, Time for	
taking	1748

BE NOT THE FIRST TO QUARREL WITH A FRIEND.

NO.	NO.	20.
Expectorants, Medical	Feet, Warm Bathing of,	Five Card Cribbage 83
Expectoranes, Accurate 007	Waalthan 1797	Five Card Loo 10J
Properties of 887	Healthy 1737	Five Card Loo 10J
Expenses, Table of 2772	Feet, Washing of, Con-	Fixature, for Hair 1701 Flannel Petticoat, Pre-
Extracts, how Made 675	ducive to Health 1736	Flannal Dattimont Pro.
		Flatifier Fetticoat, Fic-
Eye, Dirt in, to Re-	Female Dress, Hints on 2235	servation of 474 (xvii)
1320		Flannel, to Wash 2266
move 1320	Female Temper, Man-	Timbirci, co tracta anti Loco
Eye, Lime in, to Re-	agement of 2184	Flannel, to Shrink 2265
move 1321	Feminine Cockney 191 (xvii)	Flat Fish, to Carve 2640
11040	Tennine cocancy tor (artis)	The day of the second
Eye Wash, Common 478	Fever, Common, Con-	Flatulency, Homeo-
Eye Washes, Various 476, 584	tinued, Remedy for 595	nathic Treatment of 943
Liyo mastics, rantous they con	Densen Techannelitätunt	Element Almond 9156
Eyelashes, to Strength-	Fever, Intermittent,	pathic Treatment of 943 Flavouring Almond 2136
en and Improve 1686	Prescription for 651 (13)	Fleecy Wool 1894 Flesh, Why some is
These Inflormed Re.		Floch Why some is
Eyes, Inflamed, Re-	Fever, Intermittent,	Flesh, why scine is
medy for 620	Remedy for 622	White and some Red 1795
Eyes, Weak and Sore,	Fever Mixture, Pre-	Flies, to Destroy 2480
Lycs, Weak and Dore,	rever minture, Tre-	
Cure for 2388	scription for 651 (8)	Flirtation, Avoidance of 2017
and the second se	Fever Mixture (Simple) 556	Feathers, to Prepare
	Teret Minedie (Dimpie) 000	2 D *
the second s	Fever Mixture (Simple) 556 Fever Powders, Pre-	for Dycing 2523
F	scription for 651(4,5)	for Dycing
	Denny Carulat Do	of Comphility of 1200 1202
The second s	rever, ocariet, se-	of Capability of 1398, 1399
Face, Blotched, Wash	medy for 638	Floors, Stains frum, to
	Former with Doblity	
	Fever with Debllity,	Remove
Faded Dress, to Bleach 2727	Prescription for 651 (9)	Floss Silk, What it is 1829
Dellana in Preinces		Flour, Adulterated, to
Failures in Business,	Fevers, Homeopathic	Di Aduiterater, to
Hints on Avoiding 2603	Remedy for 947	Detect 2484, 2485
Painting Wreatment for 1333	Fevers, How Frequent-	Flour of Brimstone 658
Fainting, Treatment for 1333		Flour of Brimstone 658 Flour, Rye and Wheat 1016
Faintness, Remedy for 600	ly Caused 1724, 1725	Flour, Kye and Wheat 1010
Fair Person, Sky blue	Fifteen Puzzle, or Boss 2591	Flowers, Amount of
Fan Icison, Day oldo	T: D 11* 1070	TT-+ 6 1005 1000
Becoming to 1801	Fig Pudding 1279	Heat for 1625, 1626
Fall of Barometer,	Filoselle Silk, what it	Flowers, Artificial, Ex-
	20 1000	cess of 1931
	is	Cess 01 1001
Falling into Water,	Filtering Medicines 670	Flowers, Feather, to
TT- 14- 1405	Financing Whist 74 (i)	Flowers, Feather, to Make 2510, 2515
How to Act 1405	Finessing Whist 74 (i)	The fit at the
Falsehood, Avoidance	Finger Glasses, Use of 2632	Flowers of the Month.
1989	Fining Liquors 354	Jan. 250 July 262 Feb. 250 July 264 March 254 Sept. 256 April. 256 Cct. 263 May 258 Nov. 270 June. 260 Dec. 272 Flowers in Bedrooms 1396
of 1989	Thing Liquois	D-1 050 Amm 064
Family Circle, The 45	Fire Breaking out, First	Feb 206 Aug 204
Family Clocks, Oil for 347	thing to be done 1378	March 254 Sept 256
Failing Clocks, On tot 075		Anati 966 Cat 962
Family Pudding 1275	Fire Buckets, &c. to be	April 200 CCC 200
Family Tool Chests and	kept at Hand 1839	May 258 Nov 270
200 201 001 01100 000 201		Tuno 260 Dec 272
Closets 308, 324	Fire, to Diminish Risk	Julie 200 Dec 2002
Fancy Stitches in Em-	from 1390	Flowers in Bedrooms 1390
husidama 1967	Fire, Effect of on Air 918	Flowers, Waxen, to Make
broidery 1867		FIGHCES, HEALDIN, 0505 0500
Fancy Needlework 1808	Fire Guards, Necessity	Make
Fat, Economy of 1080	of (xxv) 474	Flowers. When to
Fat, Economy of and the		Gathen 1625
Fat, to Keep Warm 474 (ii)	Fire in a Chlmnev, to Extinguish 1391, 1392	Gather 1020
Fat, a Sign of Young	Extinguish	Fluid, to Drink, Proper
Tat, a bight of Louis 170!		Propertion of 912, 913
and Tender Meat 1784	Fire, Precautions in	Tropercion or ore, ore
Feather Beds, for Chil-	Case of 1377, 1390	Fluor Spar, Use of, in
dren, Pernicious 2067	Fire Screens, Paper, to	Modelling 2532
uren, reimcious boor	Alle bereens, Laper, eo	The Read Theory in De
To Cleanse 474 (xxi)	Make 351	Food and Exercise, Ra-
Feather Flowers, to Make 2510, 2515	Fire, Solution to Ex-	tionale of 911
1 Contrict 1 10 11 Cr 3, CC 10 0515	At- matala 1200	
make 2010, 2010	tinguish 1388	Food, Articles of, to
Leaves for 2524	Fire, to Escape from 1393	Choose 1
Reathons of Animal	Fires, Prevention of 1376	Food for Children 2027
Feathers, of Animal		Tool for Outlances The
Oil, to Clean 2724	Fish Cake 1263	Food for Children, Pro-
Fasthers to Dre 2516 2523	Fish, Fried, to Carve 2634	per Time of Giving 2031
Feathers, to Dye 2516, 2523,	The Call Come of 0174	Read in Secon 30
	Fish, Gold, Care of 2174	Food in Season 30
Feathers, to Dye Green 2719	Fish, Poisonous, Re-	Food, Infants', to Pre-
Theathers to Devenant	moder for 1961	pare 2071
Feathers, to Prepare	medy for 1364	pare EVIL
for Dyeing	Fish, Remarks on Car-	Kood Seasons for Va-
Beathons White Oa		rious Kinds of 31-42
for Dyeing	ving 2649	110 LO 1211 LO 01
trich, to Clean 2725	Fish Sauce 2224	Fopperv. Avoidance of 2017
Pobrifuger Medical Pro	Fish Sauce, Liver 2223	Forcemeat Balls 1219 Forced Vegetables,
Febrifuges, Medical Pro-	The Lord Control LECO	Torest Verstehler
perties of 888	Fish, to Preserve as	rorcea vegetables,
February, Flowers for 252	Specimens 2342	when in Season 31-33(V)
reordary, riowers for 202	The little i Come	Darks and Enivor
Food in Season in 32	Fish, When in Season	Forks and Knives, to
Feet Blistered, Re-	31, 42 (i)	Clean
made for DADA	Tita Treatment for 1227	Form of Will, Simple 1598
medy for	Fits, Treatment for 1337	Form of will, onupr 1000
DIGIT	izea by Microso	

No.

1598

-

MICI

OSDIL

37 - 1

LNO.	
Forms of Wills, Special, Should be Drawn by	Fruit Stains, Linen, to Rem Fruit, to Preserv Fruit, when in the Starte Western
Should be Drawn by	Linen, to Rem
Legal Adviser 1599 Fowl, Cold, to Dress	Fruit.to Preserv
Fowl, Cold. to Dress	Fruit, when in
1172-1178	31-42
Fowl, Pulled, to Prepare 1173	Fruit, Use of Fruit, Waxen, t
Fowl, to Carve 2672	Fruit Wayen t
Fowl, to Grilt 1177	25
Fowls, to Choose	Fruits for Child
Fowle to Fatten in a	Fruits for Childr
Short Time 2172	Wholesome Ki
Fox and Geese 2593	Fruite Mixed
Frame for Embroidery 1863	Fruits, Mlxed, (Fruits, to Bottle
Frames, Gilt, to Preserve 331	Fruits, to Dottle
Frames, Mahamman to	Frying, Rationa
Frames, Mahogany, to	Frying, Rationa Frying-Pan, to Fuel, Cheap Fuel, Economy o
Clean	Fuel, Cheap
Freckles, to Remove 2441	Fuel, Economyo
Freckles, Treatment	Fumigator, Dis
of	ing Funerals, Obser
Freezing Mixture, Bal-	Funerals, Obser
Ammoniac 2153, 2154	of Funerals, Order
Freezing Mixture, Ni-	Funerals, Order
	ing to Fungi, to Preser Furnished Apar
	Fungi, to Preser
_ Washing Soda 2152	Furnished Apar
Washing Soda 2152 Freezing without Ice or	Agreement fo
Actds	_ ting
French Batter 1281	Furnished House
French Beans, to Cook 1122	ment for Letti
French Batter	ment for Letti Furnished Lodgi
French Bread, to Make 1022	Furnishing Hints for
French Bread, to Make 1022 French Rolls, to Make 1022	Hints for
French Polish for Boots	Furniture, Clean
and Shoes	
French Polishes 2237 French Stitch in Tat-	Furniture Madei
French Stitch in Tat.	ter, Liable to C
ting 1836	Furniture, New,
ting 1836 Frequent Washing,	tion Respecting
Good Effects of 1735	Furniture Ren Liable to be for Rent
Fresh Water Fish, to	Lighle to be
Choose	for Rent
Fresh Killed Meat Time	Euroituro Door
for Cooking 1070	to Polish
for Cooking	to Polish Furniture, to Cle Furniture, White to Remove Fro
on 1402	Furniture, 10 Ole
Friar's Omelette 1308	to Pomorro Ero
on	Fund to Clean
Send to Table	Furs, to Clean Furs, to Remove
Friend, Choice of 2180	from
Friend, Conduct when	from
Friend, Conduct, when on a Visit to 2014	
Triondahing Advice av 2010	G
Friendships, Advice on 2010 Fritters, Apple	
	Galbanum, Uses
Fritters, Observations	Galling in In
on 1310	Prevention of
Fritters, Oyster 1301	Galls, for Lotion
Fritters, Oyster	Galls, for Lotion Galopade (Dance Galopade Quadr Gamboge, Uses of
Fritters, to Prepare 1300	Galopade Quadr
Frivolite, or Tatting,	Gamboge, Uses o
Instructions in 1833	Game, Ragoût of
Front Fire Grate 997	Game, Ragoût of Game, to Hash Game, to Roast Game, When in f
Frost Bite, Remedy for 606	Game, to Roast
Frugality, Dr. Frank-	Game, When in a
Frugality, Dr. Frank- lin's Maxims 2611	
Fruit-buds, to Prevent	Garden, Borax in Garden Labels, I Garden Stands,
Destruction of, by	Garden Labels, I
Birds 285	Garden Stands,
Birds 285 Fruit Skelctons	for

110.	NO.
Fruit Stains, from	Gardening Operations. Jan
Linen, to Remove 427	Jan. 250 July 263
Linen, to Remove 427 Fruit, to Preserve 1619-1623	Fab 952 Arra 965
Thur, to treserve 1013-1020	1 Teo 200 Aug 200
Fruit, when in Season	March 200 Sept 267
31-42 (v., vi., vii)	April 257 Oct 269
Fruit, Use of 2761 Fruit, Waxen, to Make	May 259 Nov 271
Fruit, Waxen to Make	June, 261 Dec 273
2505 2597 0547	Gardoning Operations
2525, 2537-2547	dardening operations
Fruits for Children 2002	Gardening Operations for the Year 249
Fruits for Children, Most	Gardening Operations
Wholesome Kinds 2085	(Kitchen Garden) 274
Fruite Mlyod Cake of 2215	Garoles 519-526
Fruite to Pottle 1621	Gargles, Prescription for
Fruits, to bottle 1001	Gargies, rescription for
Frying, Rationale of 1083	. 651 (17)
Fruits, to Bottle	651 (17) Garlic, to Pickle 1662 Garnishes, Various 2232
Fuel. Cheap	Garnishes, Various 2232
Fuel, Economy of 985-996	Geese, to Choose 21
Fumlgaton Disinfost	General Stimulanta 601
Fumlgator, Disinfect-	General Stimulants 691
ing 1771	Genteel Cockney, Style
Ing	of 191 (vi) Gentleman, How to be a 1996
01	Gentleman, How to be a 1996
Funerals, Order of Go-	Gentleman, the True 1997
ing to 1972	Gentian Lies of 710
	Gentian, Uses of 716 German Paste for Birds 2164
Fungi, to Preserve 2338	German Paste for Birds 2164
Furnished Anartment.	German Stitch in Can-
Agreement for Let-	vas Work
ting 1521	Gherkins, to Pickle 1672
Furnished House, Agree-	Gilt Frames, to Preserve 331
mant for Tatting 1601	Gilt Frames, to Preserve 331
ment for Letting 1521	Ginger Beer Powders 2286
Furnished Lodgings 1513 Furnishing House, Hints for	Ginger Beer Powders 2287
Furnishing House.	Ginger Biscuits and
Hints for 296	Ginger Beer Powders 2287 Ginger Biscuits and Cakes
Furniture, Cleansing of	Ginger Cakes 2107
curinture, orcansing or	
363, 364	Ginger, Properties and
Furniture Made in Win-	Uses of
ter, Liable to Crack 350 Furniture, New, Cau-	Ginger, to Preserve 1641
Furniture, New, Can-	Gingerbread Aperient . 2462
	Gingerbread Cake 2117
Funiture Demoved	Gingerbread Grane 0000
Tishla i Removed,	Gingerbread Snaps 2093
Liable to be Seized	Glacialine 1780
funiture Removed, Liable to be Seized for Rent	Glass Bottles, to Clean 392 Glass, Easy Mode of Breaking 252
Furniture, Rosewood,	Glass, Easy Mode of
to Polish 383	Breaking
Furniture, to Clean 363	Glass Ground to Imi
Functione, bo ofcan 000	tate and a state
Furniture, to Clean 363 Furniture, White Spots	tate
	Glass, Powdered, Use of
Furs, to Clean 2723	in Modelling 2108
Furs, to Clean	GlassStoppers, to Loosen 357
from 2262	Glass to Anneal 424
	Glass to Clean 390 419 422
and the second s	Class, 10 Ofcatt 050, 419, 420
G	Glass Vessels, to Clean. 391
the second se	Glazing, for Hams,
Galbanum, Uses of 706	Glass, to Clean 390, 419, 423 Glass Vessels, to Clean, 391 Glazing, for Hams, Tongues, &c
falling in Invalids.	Glauber's Salts, Proper-
	ties and Uses of 747
Talla for Totion 640	Closes at The angle 1000
Prevention of 2395 Galls, for Lotion 540 Galopade (Dance) 144 Galopade Quadrilles 145 Gamboge, Uses of 786 Game, Ragoût of 1171 Jame, to Hash 1174 Game, to Roast 1164 Game, When in Season 31-42 (iii)	Gloves at Funerals 1969
salopade (Dance) 144	Gloves, Care of 2250
Jalopade Quadrilles 145	Gloves, Care of 2250 Gloves, French Kid, to
Jamboge, Uses of 786	Clean 2252
Jame, Ragout of 1171	Clean
Jume to Wesh 1174	Gloves Kid to Wash 2052
Jame to Boset	Gloves, Kid, to Wash 2253
rame, to noast 1064	Gloves, to Dyc 2702, 2703
fame, When in Season	Glue, Common, to Pre-
31-42 (iii)	Dare 2442
Farden, Borax in the 2323	Glue, Liquid
Farden, Borax in the 2323 Farden Labels, Ink for 2486	Glue Marine 0400
Danden Stande D.int	Chue Marth 0409
Farden Stands, Paint	Giue, Mouth 2488
for 473	Gold Fish. Care of 2174

Goods Removed, Seizure	
of	1524
Gooda Removed, seizure of	1176
Goose, Cold, to Dress	1172
Goose, Marbled	1264
Goose, Mock	1166
Goose, Roval Game of .	2594
Goose Stuffing	1226
Goose Stuffing Sauce	2221
Goose, to Carve 2626-	2678
Goose to Hach	1175
Goose, to Hash	1167
Goose, to hoast	1104
Gooseberry Wine	2273
Gorlitza (Dance)	134
Gossiping, Consequen-	
ces of	2182
Gout Mixture	2391 2391
Gout, Pills for	2391
Gout, Remedy for	607
ceipt for	2892
Grape Wine	2273
Grass Lamb, When in	
Gout, Rheumatic, Re- ceipt for	1054
Gravel Remedy for	608
Graver Rearn	1225
Cratty, Diona Moor	1010
Grand Oil to Pomore	407
Crease, On, to hemove	401
Grease Spots, from Silk,	0001
to Remove	2201
to Remove Grease Spots, from Books and Papers,	
Books and Papers,	201
to Extract	425
to Extract Grease, Scouring Drops to Remove	
to Remove	432
Cloth or Velvet	433
Grecian Netting	1831
Great Cassino 1	11 (i)
Great Cassino 1 Green Paint for Garden	11 (i)
Great Cassino 1 Green Paint for Garden Stands	11 (i) 473
Great Cassino 1 Green Paint for Garden Stands Green Peas. When Fit.	11 (i) 473
Cloth or Velvet Greeian Netting Green Cassino Green Paint for Garden Stands Green Peas, When Fit to Fat	11 (i) 473
Green Paint for Garden Stands Green Peas, When Fit to Eat Green, Why Fayour-	11 (i) 473 1089
Great Cassino I Green Paint for Garden Stands Green Peas, When Fit to Eat Green, Why Favour- able to Blonde Com.	11 (i) 473 1089
Green, Why Favour-	1005
Green, Why Favour-	1005
Green, Why Favour-	1005
Green, Why Favour- able to Blonde Com- plexions	1803
Green, Why Favour- able to Blonde Com- plexions Green, Why Unfavour- able to Ruddy Com- plexions	1005
Green, Why Favour- able to Blonde Com- plexions. Green, Why Unfavour- able to Ruddy Com- plexions. Greengac Jam	1803
Green, Why Favour- able to Blonde Com- plexions . Green, Why Unfavour- able to Ruddy Com- plexions . Greengage Jam Greil Sauce	1803 1084 2135 2226
Green, Why Favour- able to Blonde Com- plexions . Green, Why Unfavour- able to Ruddy Com- plexions . Greengage Jam Greil Sauce	1803 1084 2135 2226
Green, Why Favour- able to Blonde Com- plexions	1803 1084 2135 2226
Green, Why Favour- able to Blonde Com- plexions	1803 1084 2135 2226
Green, Why Favour- able to Blonde Com- plexions	1803 1084 2135 2226
Green, Why Favour- able to Blonde Com- plexions	1803 1084 2135 2226
Green, Why Favour- able to Blonde Com- plexions	1803 1084 2135 2226
Green, Why Favour- able to Blonde Com- plexions	1803 1084 2135 2226
Green, Why Favour- able to Blonde Com- plexions	1803 1084 2135 2226 1177 1026 346 1240 914 282
Green, Why Favour- able to Blonde Com- plexions	1803 1084 2135 2226 1177 1026 346 1240 914 282
Green, Why Favour- able to Blonde Com- plexions	1803 1084 2135 2226 1177 1026 346 1240 914 282 2170 587
Green, Why Favour- able to Blonde Com- plexions	1803 1084 2135 2226 1177 1026 346 1240 914 282 2170 587 2742
Green, Why Favour- able to Blonde Com- plexions	1803 1084 2135 2226 1177 1026 346 1240 914 282 2170 587 2742
Green, Why Favour- able to Blonde Com- plexions	1803 1084 2135 2226 1177 1026 346 1240 914 282 2170 587 2742 2644 2382
Green, Why Favour- able to Blonde Com- plexions	1803 1084 2135 2226 1177 1026 346 1240 914 282 2170 587 2742 2644 2382
Green, Why Favour- able to Blonde Com- plexions	1803 1084 2135 2226 1177 1026 346 1240 914 282 2170 587 2742 2644 2382
Green, Why Favour- able to Blonde Com- plexions	1803 1084 2135 2226 1177 1026 346 1240 914 282 2170 587 2742 2644 2382

No. H H, Enigma on 215 H or no H? 215 H, Wrong Use of, Enigma on 215 Habits of a Man of Business 2597 Haddock, to Carve 2644 Hæmorrhage, How to Stanch 1327 Hæmorrhoids, Ointment for..... 2409 Hair, Becoming Arrangement of 1930 Hair Brushes, to Clean 1711 Hair, Compounds to Promote Growth of 1698 Hair Dye (Colombian, Argentine, &c.)..... 1694 Hair Dye, Proper Ap-plication of 1693-1695-1697 Hair Dye, Receipt for 1692 Hair Dye, to Test 1696 Hair Oil, Red Rose 1703 Hair Oil, Rose 1704 Hair, Superfluous, to Remove 1710 Hair, to Dye 2700 Hair, to Dye Green ... 2719 Hair, to Restore 2419 Hair Wash, Excellent 1702 Hake, to Carve 2636 Half-Pay Pudding 1278 Ham, Minced with Fried Eggs..... 1262 Ham Patties 1255 Ham, Slices of, to Dress 1199 Ham, to Carve 2670 Hams, to Cure 1652 Hams, Glazing for 1651 Hand of Weather Dial in Barometer, Why Position of Changes 976 Handkerchief, Etiquette 1917 of Handling Wool 2410 Hands, Chapped...... 1935 Hands, to Remove Stains from 1683 Hanging Meat..... 474 (xi) Hanging Meat in Cold Weather 474 (x) Hanging, Treatment for 1335 Hard Water, to Soften 342 Hare, Jugged 1168 Hare, Stewed 1169 Hare, to Carve 2680 Hares, to Choose...... 24 Hashing Cold Meat, Economy of 466 Hat, How to take care of 2236 Hatbands at Funerals 1970

Headache, Nervous,

Dighized by Microsoft

Pills for 2384

No. Headache, Tea, a Cure for 1796 Headache, Homceopathic Treatment of 943 Headache, to Prevent 474(ii) Head Dress, Sky Blue, Why Becoming to Fair Persons 1801 Health, Rules for Preservation of 909 Health, to Freserve, in Youth Heartburn, Effervescent Drink for 2300 Heartburn, Homcopathic Remedy for 950 Hearth, Dirty, Ill Ap-pearance of..... 440 Hearth Rug, Handsome Kind of 305 Hearth Rug, to Cnoose Hearth, to Remove Oil 304 or Grease from 407 Heat and Cold, Sudden Alterations of, In-983 jurious..... Heavenly Bodies, as a Sign of the Weather 966 Herbs, Time for Drying 43 Herefordshire Dialect 173 Herrings, to Choose ... High in All Fours ... 93 (i) Highland Reel (Dance) 158 Hint on Household Management..... 438 Hints, Domestic 1783 Hints for HomeComfert 474 Hints for Husbands. 2191-2193-2195 Hints for Wives 2190-2192-2194-2196 Hints on Barometer 973-983 Hints on Brewing 2267 Hints on Making Pre-Hints on Spelling 214 Hints on Pianofortes ... 248 Hints to Capitalists 2599-2600 Hints to Cockney 191 Speakers Hints upon Etiquette 1924 Hiring and Dismissal of Servants 1441 Hitching, Mrs. Alexander 215 Hog Pudding, Black ... 1192 Home Comfort, Hints Homeopathic Medicines, How Given ... 929 Homeopathy 925-961 Diet in..... 961 Extent of Doses in 960 Principle of 926 Treatment of Ail-

ments by 230

402 OPINION IS PRIVATE PROPERTY WHICH THE LAW CANNOT SEIZE.

102 OTTAION IS TRIVA	TE FROTERIT WRITER THE	MAN CANNOI BEIZE.
No.	No	No.
Honey Water 1679		Ink, Marking, without
Hooping Cough, Pow-		Preparation 2485
	Ice Cream, Raspberry 2146	Ink Powder 2483
Hooping Cough Pa.	Ice Cream, Strawberry 2145	
Hooping Cough, Re- medy for 609-2403	Ice, Lemon Water 2149	Ink, Red Writing 2484
Heaving Court Bacho's	Ice, Orange Water 2150	Ink Stains 405
HoopingCough, Roche's		
Embrocation 2404		
Hops (as a Narcotic) 699 Horn, to Stain 1422	Ice, Strawberry Water 2147	
Horn, to Stain 1422	Iceland Moss Chocolate 2303	hogany, to Remove 402
Horseradish, Why to be	Ices for Desserts, Re- ceipts for 2144, 2150	Ink Stains from Sil-
ocraped just before	ceipts for 2144, 2150	ver, to Remove 403
being Used 1789	Icing for Wedding Cakes 1955, 1956	Ink Stains from Table
Horseradish Powder 2214	Cakes 1955, 1956	Covers, to Remove 404
Horseradish Vinegar 2203	Idle Tales, Avoid Tell-	Inks, Preparation of 2481
Hotch Potch (Summer) 1206	ing 2001	Insect Stings, Treat-
Hotch Potch (Winter) 1207	Idleners, Avoidance of 2000	ment of 1367
Hot Water, Efficacy of 2453	Illegitimate Child, Le-	Insects, to Drive away
Hot Water, not Good	gacy to 1594	from Bird Cages, &c. 2165
for China or Glass 423	Ill-Temper, Manifesta-	Intellectual Superiority
Hours of Labour and	tions of, to Avoid 1991	not to be boasted of 220
Study Must be Re-	Imitation Tortoiseshell 1423	
gulated 920	Imperfect Knowledge	Interest Table for One
House, Advice about	of English Grammar,	Year
taking 291	Errors from 163	
House, Agreement for	Income, Table of 2772	ings, Investments, 2773
Taking for Three	Indemnification against	
Voors 1400	Bonta Datas and	Intermeddling, Avoid-
Years	Rents, Rates, and Taxes, Form of 1488	ance of 1987
Considered before	Indeptures Appropriate 1460	Intermittent Fever, Re-
Considered Defore	Indentures, Apprentice 1453	medy for 622
Taking 295	Indian Pickle, to Make 1671	Interrogation, Note of,
nouse, minus for Fur-	Indian Syrup 2138	Defined 210
nishing 296	Indigestion, Caution re-	Interruptions, Rude-
House, Healthfulness	specting474 (xxxiv)	ness of 218
of Situation 293	Mixture for 2407	Intestate's Estate, Divi-
House, Taking, Agree-	Homceopathic Treat-	sion of 1586
ment for 1485	ment of 946, 951	Introduction to Society,
House, Taking, Rent to	Remedy for 511	Etiquette of 1925
be Considered 292	Symptoms of 496, 951	Invalids, Caution re-
Household Manage-	Indulgence of the Appe-	specting Visitors to
ment, Hint on 438	tite, Pernicious Ef-	474 (xii)
Household Manage-	fects of 922	Invitations to Funerals 1968
ment, How to Learn 463	Infant's Aperient, Pre-	Ipecacuanha, Nature
Household uses of Vase-	scription for 857	and Uses of 730
line 2326	Infant's Food, to Pre-	Irish Brogue, Hints for
House-Lamb, When in	pare 2071	the Correction of 193
Season 1055	Infants, How to Feed	Irish Dialect, Import-
Houses, Models of, to	2025, 2030	ance of Correcting 179
Construct 2364	Infants, Milk for, to	Irish Stew, to Prepare 1162
Hurry and Confusion	prepare 2072, 2074	Irish Stitch in Canvas
at Fires 1385	Infectious Diseases,	Work 1916
Husband and Wife 2189	How Caused1727, 1728	Iron, Black, for Ship's
Husband and Wife, At-	Inflamed Eyes, Remedy	guns. &c
tentions 474 (v)	for 620	guns, &c 1424 Iron Goods, to Keep
Husbands, Hints for	Inflammation Pre-	from Rust 415
2191-2193-2195	Inflammation, Pre- scription for 651 (1) of Bladder 612, 651 (3, 5, 11)	Iron, New Treatment of 454
Hydragogues, Medical	of Bladder 612 651 (2 5 11)	Iron or Steel Spiculæ
Properties of 889	of the Bowels 613	in the Eye 1322
Hydrochlorate of Am-	of the Brain 614	Iron, Rust on, to Re-
monium Lotion 535	of the Kidneys 615	medy
Hydrophobia in Dogs 2177	of the Liver 616	Iron Wipers, to Make 416
Hyphen, Definition of 209	of the Lungs 616	Ironwork, Polished, to
Hypnotics, Medical	of the Stomach 618	
Properties of 890		
Hysterical Disorders,		Italian Cabinet Work,
Prescription for 624 (xii) Hysterics, Remedy for 610	Influenza, Remedy for 621 Influenza of Medicines 673	Varnish for 365, 366 Itch. Ointment for 544
Hysterics, Treatment for	Ink, Dr. Ure's	
for 1333		Ivory, to Stain 1415, 1421
Digit	izea by microso	11.0

DESPERATE CUTS MUST HAVE DESPERATE CURES.

No

	No.	.]
J		
Jack, to Carve Jactitation of Marriage Jalap, Uses of Jam, Plum, Green-gage	2648 1570 740) {
or Apricot January, Flowers for Food in Season in	2135 250 31	
Japanned Articles, to Clean Jaundice, Remedy for	393	
Jelly Apricot	2396 2128	
Jelly, Black Currant	2130 2127	
Jelly, Calf's Feet Jelly, Excellent	2131 2131 2139	
Jeny, UX-neel	2139 2121 2124	
Jelly, White Currant 2125,		
Jersey Wonders (Cakes) Jewellery. Excess of.	2096	
John Dory, to Carve	2033 2639	
Joints of Meat, English Method of Division	28	
and Situation	27	1
Method of Division Joints of Meat, Names and Situation Joints of Meat, Rela- tive Economy of Joints of Meat, Scot- tish Division of28 Inderment Creditor	29	
Judgment Summons.	1541	
Effect of Judges, How to Address Judgeial Separation	224	
Indiaial Samanation	1573	1
Costs of	1575	
uices of Vegetables, Evaporation of, when	095]
uly, Flowers for	262 37	1
une, Food in Season In	260 30	I
Uses of	754	1
unket, Devonshire 2 Juvenile Low Cockney, Style of 191	100	I
Duyte 01 151	(22)	i

K

Ketchup, Oyster 2203 Ketchup, Walnut 2204 Kettle, to Keep Clean 341 Kettles, Brass, to Clean Kidneys, Inflamma-tion, Remedy for.... 615 Kidneys, to Broil..... 1196

N	
Kino, Uses of	Lamb,
Kitchen Chimney on	Descr
Fire, to put It Out 1381	
Witchinger (Dr.) Dalas	Lamo,
Alterimer's, (Dr.) Aules	Tomble
Kitchen Floor, Best	Lamb's
Kitchen Floor, Best	ings,
Covering for	Lamps
Kitchen Garden, Oper-	Lamp, Smok
ations in 274	Smok
ations in	Lamp O
Kite, Use of, in Swim-	Lamps,
Alte, Use of, in Switt-	Lamps,
ming 1411	Lancash
Knitting, Abbrevia-	Lancers
ming	Landlor
Instructions in 1841 Improvements in 1842	Laws Landlor
Improvements in 1842	Landlor
Implements for 1843	Stamp
Mandles Star 100	Landlor
Needles, Size of 1858	
Knives and Forks, to	Repair
Clean 397 Knives, How to be Well	Landlor
Knives, How to be Well	Enter
Cleaned 474 (XXXV)	Landlor
Cleaned 474 (xxxv) Knives, to Polish 461	he has
Knives, to Clean, Cau-	Landlor
tion 459 Knowledge of Pronun-	Quit
A nowledge of Pronun-	Lansque
clation, How to Gain 185	Larder,
Knowledge in House-	Laundry
wifery, How Gained 463	Last in
clation, How to Gain 185 Knowledge in House- wifery, How Gained 463 Kreosote Lotiou 539	Late H
	Lavende
	Lavende
	Lawn Bi
L	
	Lawn Te
Labour and Study, Ex-	Lawn Te
Labour and Study, Ex- cessive, Injurious 920	Lawn Te Lawn T
Labour and Study, Pro-	Lawn Te
Labour and Study, Pro-	Lawn Te Lawn T handed handed
Labour and Study, Pro-	Lawn Te Lawn T handed handed
Labour and Study, Pro-	Lawn Te Lawn T handed handed Laws of
Labour and Study, Pro- per Order of	Lawn Te Lawn T handee handee Laws of Laws of
Labour and Study, Pro- per Order of	Lawn Te Lawn T handee Laws of Laws of Laws of
Labour and Study, Pro- per Order of	Lawn Te Lawn T handee handee Laws of Laws of Laws of Tenant
Labour and Study, Pro- per Order of	Lawn Te Lawn T handee handee Laws of Laws of Laws of Tenant
Labour and Study, Pro- per Order of	Lawn Te Lawn T handee handee Laws of Laws of Laws of Tenant
Labour and Study, Pro- per Order of	Lawn Te Lawn T handee handee Laws of Laws of Laws of Tenant
Labour and Study, Pro- per Order of	Lawn Te Lawn T handee Laws of Laws of Laws of
Labour and Study, Pro- per Order of	Lawn Te Lawn T handee handee Laws of Laws of Laws of Laws of Laws of Laws of Laws of
Labour and Study, Pro- per Order of	Lawn Te Lawn Te handee handee Laws of Tenant Laws of Laws of Laws of Laws of Laxs of Laxs of Laxs of
Labour and Study, Pro- per Order of	Lawn Te Lawn Te handee handee Laws of Laws of Laws of Laws of Laws of Laws of Laws of Laws of Laxative Laxative
Labour and Study, Pro- per Order of	Lawn Tr Lawn Tr handee handee Laws of Laws of Laws of Laws of Laws of Laws of Laws of Laws of Laws of Laxative Laxative Laxative
Labour and Study, Pro- per Order of	Lawn Te Lawn To handee handee Laws of Laws of Laws of Laws of Laws of Laws of Laws of Laxative Laxative Laxative Laxative Laxative Laxative
Labour and Study, Pro- per Order of	Lawn Te Lawn To handee handee Laws of Laws dive Laws di Laws dive Laws dive Laws dive Laws di Laws di Laws d
Labour and Study, Pro- per Order of	Lawn Tr Lawn To handee Laws of Laws of Laws of Laws of Laws of Laxative Laxative Laxative Laxative Laxative Laxative Laying T Lead, H
Labour and Study, Pro- per Order of	Lawn Te Lawn To handee handee Laws of Laws dive Laws di Laws dive Laws dive Laws dive Laws di Laws di Laws d
Labour and Study, Pro- per Order of	Lawn Tr Lawn Th handee Laws of Laws do Lay Lay Lay Lay Lay Lay Lay Lay Lay Lay
Labour and Study, Pro- per Order of 921 Lace, Excess of 1931 Lace Veil, White,' to Wash 2731 Ladies, Deference to be paid to 2016 Ladies' Dress, Eti- quette of 1929 Ladies, Treatment of, at Table 2628 Lamb Chops, or Cut- lets, to Dress. 1148 Lamb, Hind-Quarter of, to Roast 1058 Lamb Core-Quarter.	Lawn Tr Lawn Tr handee handee Laws of Laws of Laws of Laws of Laws of
Labour and Study, Pro- per Order of 921 Lace, Excess of 1931 Lace Veil, White,' to Wash 2731 Ladies, Deference to be paid to 2016 Ladies' Dress, Eti- quette of 1929 Ladies, Treatment of, at Table 2628 Lamb Chops, or Cut- lets, to Dress. 1148 Lamb, Hind-Quarter of, to Roast 1058 Lamb Core-Quarter.	Lawn Tr Lawn T handee handee handee Laws of Laws of Lays de Laylor Laylo
Labour and Study, Pro- per Order of 921 Lace, Excess of 1931 Lace Veil, White,' to Wash 2731 Ladies, Deference to be paid to 2016 Ladies' Dress, Eti- quette of 1929 Ladies, Treatment of, at Table 2628 Lamb Chops, or Cut- lets, to Dress. 1148 Lamb, Hind-Quarter of, to Roast 1058 Lamb Core-Quarter.	Lawn Tu Lawn 2 handee handee Laws of Laws of Laws of Laws of Laws of L
Labour and Study, Pro- per Order of 921 Lace, Excess of 1931 Lace Veil, White,' to Wash 2731 Ladies, Deference to be paid to 2016 Ladies' Dress, Eti- quette of 1929 Ladies, Treatment of, at Table 2628 Lamb Chops, or Cut- lets, to Dress. 1148 Lamb, Hind-Quarter of, to Roast 1058 Lamb Fore-Quarter.	Lawn Tr Lawn T handee Laws of Laws of Laws of Laws of Laws of Laws of Laws of
Labour and Study, Pro- per Order of	Lawn Tu Lawn 2 handee handee Laws of Laws of Laws of Tenant Laws of Laws of Laws of Laws of Laws of Laws of Laxative Laxative Laying o Laying to Laying to La
Labour and Study, Pro- per Order of	Lawn Tr Lawn T handec handec Laws of Laws of Laws of Laws of Laws of L
Labour and Study, Pro- per Order of	Lawn Tu Lawn 2 handee handee Laws of Laws of Lays of Lays of Lays of Lays of Lays of Lays of Lays of Lays of Lays of L
Labour and Study, Pro- per Order of	Lawn Tu Lawn Tu handee handee Laws of Laws of Lays of Last Lays of Last Lays of Lays of Last Lays of Last Lays of Last Lays of Last Last Lays of Last Last Lays of Last Last Lays of Last Last Last Last Last Last Last Last
Labour and Study, Pro- per Order of	Lawn Tu Lawn Tu handee handee Laws of Laws of Lays of Last Lays of Last Lays of Lays of Last Lays of Last Lays of Last Lays of Last Last Lays of Last Last Lays of Last Last Lays of Last Last Last Last Last Last Last Last
Labour and Study, Pro- per Order of	Lawn Tr Lawn T handee Laws of Laws of Lay Lead, I Porties Lead, I Porties Laws I Porties Laws I Laws
Labour and Study, Pro- per Order of	Lawn Tu Lawn 2 handee handee Laws of Laws of Laws of Tenant Laws of Laws of Laws of Laws of Laws of La
Labour and Study, Pro- per Order of	Lawn Tr Lawn T handec handec Laws of Laws of Laws of Laws of Laws of Laws of Laws of L
Labour and Study, Pro- per Order of	Lawn Tr Lawn T handec handec Laws of Laws of Laws of Laws of Laws of Laws of Laws of L
Labour and Study, Pro- per Order of	Lawn Tu Lawn Tu handee handee Laws of Laws of Leaf, of Pints Leaf, of Pints Leaf, Pint Leaf, of Leaf Leaf Leaf Leaf Leaf Leaf Leaf Lea
Labour and Study, Pro- per Order of	Lawn Tr Lawn 2 handee Laws of Laws of Laws of
Labour and Study, Pro- per Order of	Lawn Tu Lawn Tu handee handee Laws of Laws of Leaf, of Pints Leaf, of Pints Leaf, Pint Leaf, of Leaf Leaf Leaf Leaf Leaf Leaf Leaf Lea

	No
Lamb, Various Joints of	
Lamb, Various Joints of Described	(iii)
Lamb, When in Season	
1154,	1155
Lamb's Wool Stock- ings, to Mend Lamb's Wool, Thin	
ings, to Mend	2264
Lamb's Wool, Thin Lamp, to Prevent the Smoking of Lamp Oit, The Best Lamps, Bronze, to Clean Lancashire Dialect Lancers (Dance)	1880
Lamp, to Prevent the	
Smoking of	340
Lamp Oil, The Best	358
Lamps, Bronze, to Clean	410
Lancashire Dialect	174
Lancers (Dance) Landlord and Tenant,	140
Landford and Tenant.	
Laws Relating to 1471 Landlord and Tenant,	1533
Landlord and Tenant,	
Stamped Agreement	1531
Landlord, Duty of, to	
Repair Premises	1477
Landlord, Right of, to	
Enter Premises	1479
Landlord, What Taxes	
he has to Pay	1486
Landlord and Tenant, Stamped Agreement Landlord, Duty of, to Repair Premises Landlord, Right of, to Enter Premises Landlord, What Taxes he has to Pay Landlord's Notice to Quit	
Quit	1498
Lansquenet Larder, to Ventilate Laundry, Borax in the, S Last in Cribbage	133
Larder, to Ventilate	337
Laundry, Borax in the.	2319
Last in Cribbage 81	(x)
Late Hours, Effect of	920
Lavender Scent Bag 1	677
Lavender Water	678
Lawn Billiards, or Troco	2595 2765
Lawn Tennis, Described	2765
Lawn Tennis, Rules of 2 Lawn Tennis, Three- handed and Four- handed	2766
Lawn Tennis, Three-	
handed and Four-	
handed	2767
handed	2767
handed	2767 92 112
handed Laws of All Fours Laws of Cassino Laws of Landlord and	2767 92 112
handed	2767 92 112
handed	2767 92 112 1533 97
handed Laws of All Fours Laws of Cassino Laws of Landlord and Tenant	2767 92 112 1533 97 104
handed Laws of All Fours Laws of Cassino Tenant	2767 92 112 1533 97 104 76
handed	2767 92 112 1533 97 104 76 584
handed	2767 92 112 1533 97 104 76 584 511
Laws of All Fours Laws of Cassino Laws of Candlord and Tenant	2767 92 112 1533 97 104 76 584 511
Laws of All Fours Laws of Cassino Laws of Candlord and Tenant	2767 92 112 1533 97 104 76 584 511 891
Laws of All Fours Laws of Cassino Laws of Candlord and Tenant	2767 92 112 1533 97 104 76 584 511 891 617
Laws of All Fours Laws of Cassino Laws of Candlord and Tenant	2767 92 112 1533 97 103 76 584 511 891 617 (vi)
Laws of All Fours Laws of Cassino Laws of Cassino Laws of Candord and Tenant	617 (vi)
Laws of All Fours Laws of Cassino Laws of Cassino Laws of Candord and Tenant	2767 92 112 533 97 104 76 584 511 891 617 (vi) 354
Laws of All Fours Laws of Cassino Laws of Cassino Laws of Candord and Tenant	617 (vi) 354
Laws of All Fours Laws of Cassino Laws of Cassino Laws of Candord and Tenant	617 (vi)
Laws of All Fours Laws of Cassino Laws of Cassino Laws of Candord and Tenant	617 (vi) 354 333
Laws of All Fours Laws of Cassino Laws of Cassino Laws of Landlord and Tenant	617 (vi) 354
Laws of All Fours Laws of Cassino Laws of Cassino Laws of Landlord and Tenant	(vi) 354 333 335
Laws of All Fours Laws of Cassino Laws of Cassino Laws of Landlord and Tenant	617 (vi) 354 333 335 289
Laws of All Fours Laws of Cassino Laws of Cassino Laws of Landlord and Tenant	617 (vi) 354 333 335 289 334
Laws of All Fours Laws of Cassino Laws of Cassino Laws of Landlord and Tenant	617 (vi) 354 333 335 289
Laws of All Fours Laws of Cassino Laws of Cassino Laws of Landlord and Tenant	617 (vi) 354 333 335 289 334
Laws of All Fours Laws of Cassino	617 (vi) 354 333 335 289 334 390
Laws of All Fours Laws of Cassino	617 (vi) 354 333 335 289 334
Laws of All Fours Laws of Cassino	617 (vi) 354 333 335 289 334 390 475
Laws of All Fours Laws of Cassino	617 (vi) 354 333 335 289 334 390
Laws of All Fours Laws of Cassino Laws of Cassino Laws of Candord and Tenant	617 (vi) 354 333 335 289 334 390 475

403

401 THE PAST IS GONE ; THE FUTURE IS NOT COME ; THE PRESENT, WHERE IS IT?

the second secon			
No.	No.	Market and the second s	No
Leases, How Assignable 1476	Letter to care of an-	Liquor of Boiled Meat,	2.0
Leases, Precautions in	other	Economy of	1074
Taking 1473	Letter Writing, Hints	Liquorice, Uses of	792
Taking 1473 Leases, Special Power	Respecting 227	Little Attentione A7A	(5
of Married Women to		Little Attentions474	(0
of Married Women to	Letter Writing, Perspi-	List of Words whose	
Grant and Take 1481	cuity in 228	Meaning is varied by	-
Leases, Termination of 1480	Letter Writing to	Accents	189
Leases, what kind Copy-	Strangers	Listening Preferable to	
holders may Grant 1482	Liability for Debts con-	Talking	2011
Leather, Cement for 2504 Leather, Enamelled, to	tracted under Age,	Little Things, Kindness	
Leather, Enamelled, to	Acceptance of 1604	in	2065
Polish 2239	Licences, Common, for	Liver Complaint	592
Leather Seats, Blacking		Liver, Inflammation of	
	Marriage 1940	Liver Sauce, for Fish	
	Licences, Special, for	LivingObjects,toModel	0075
Leather Strap, Conve-	Marriage 1939	LivingOojects,tomodel	2010
nience of 474 (xxii)	Life Belts, Excellent	Lobscous, Beef or	-
Leather, to Dye 2701 Leather Work, Orna-	Linds of 13/0-13/1	Mutton	1142
Leather Work, Orna-	Light, Free Admission	Lobster Butter	2222
mental 2507	of	Lobster Patties	1254
Leaves, Skeleton, to	Light, Influence of, on	Lobsters, to Choose	8
Form 2330	Growth 914	Local Stimulants, Na-	
Leaves, Impressions of 2332	Lightning Persons	ture of	728
Leech Barometer 968	Lightning, Persons Struck by, to Treat 1339 Lime and Egg Cement 2497 Lime and Oil Embroca-	Localities for Business,	100
	Lime and For Comont 2407	Wints on	2601
	Line and Egg Cement 2491	Hints on	
Lecch Bites, Treatment	Lime and OII Emoroca-	Lodgers and Lodgings, Laws Relating to 1504	'a c'on
of 246	UION	Laws Relating to 1504	1921
Leech, Swallowed, Re-	Lime in the Eye, to	Ledgers' Apartments,	1 miles
medy for 849	Remove 1321	Landlord Using	1516
Leeches after Using,	Lime, Poisoning by,	Lodgers' Application to	
How to Treat 848	Treatment for 1356 Lime Washing Walls	Magistrate for Resto-	
Leeches Amount of	Lime Washing Walls	ration of Goods	1507
Leeches, Amount of Blood Drawn by 845	2734, 2735	Lodgers, Broker Enter-	
Loophon Changing the		ing Apartments of	1509
Leeches, Changing the Water of 2459	Lime Water a cure for	Tedagene Distanist on	1000
	Burns 2436	Lodgers, Distraint on	1500
Leeches, Description of 842	Limitation of Recovery	Furniture of	1506
Leeches, to Apply 843	of Land on Real	Lodgers' Goods, not	
Lecches, to Apply to	Estate 1605	liable for Distress for	10
Gums 844	Limited Loo	Rent due to Superior	Sec.
Legacy to Illegitimate	Lincolnshire Dialect 174	Landlord	1505
Child 1594	Linen. Care of 360	Lodgers Leaving Anart-	
Legal Adviser should	Lincolnshire Dialect 174 Lincolnshire Dialect 174 Linen, Care of	Lodgers Leaving Apart- ments Without	
draw up Will 1596	Linen Mildewed 428	Notice	1514
Legal Separation, Good	Linen Rag, Economy	Lodgers, the Laws by	2011
Reasons necessary for 1574		Lougers, the Laws of	1510
		which they are Bound	1010
Legs, Cramp in 2413	Linen, Repairing 361	Lodgers, Weekly, Rent	1011
Leicestershire Dialect 174	Linen, to Remove	Payable by Lodgings, Furnished,	1511
Lemon Buns 2103	Marking Ink from 425 Linen, to Remove Fruit	Lodgings, Furnished,	
Lemon Peel Syrup 2100	Linen, to Remove Fruit	Laws Relating to	1913
Lemon Peel Syrup 2135 Lemon Peel, Tincture	Stains from 427	Lodgings Let to Im- modest Women, Law	
01	Linen, Sweet Bags for 2745	modest Women, Law	
Lemon Rice 1295	Linen, to Dye 2685, 2689	Respecting	1517
Lemon Sponge 2121	Linen, to Overlook 474 (xxx)	Lodgings, Liability for	
Lemon Water Ice 2149	Linen, to Render In-	Rent	1520
Lemonade 2288	combustible 2744	Lodgings Quitted, Rent	-
Lemonade and Kall 2292	Linen, to Remove Mil-	Recoverable	1518
Lemonade, Champagne 2290	dew from 2743	Lodgings, Removing	1010
Lemonade, Milk 2289			1519
Lemonaue, Mirk 2205	Linen, to Take Wine	Goods from	1015
Lemons	Stains Out of 426	Lodgings, Renting of,	1500
Lemons, Whole, for Dcs-	Liniments 502-509	for Specific Term	1509
sert 1640	Linnets, Care of 2161	Lodgings, Verbal Agree-	
Letters, Crossing of 230	Linseed, Properties	ments for Taking Lodgings, Yearly, of	1515
Letters, Directions of 1375	and Uses of 789	Lodgings, Yearly, of	125
Letters, Old, to Preserve 445	Lint, how Made 801	Whom to be Taken	1512
Letters, Old, to Preserve 445 Letters, Proper Direc-	Lint, Various Forms	Logogriph	62
tion of 225	and Uses of 802	Logwood Decoction	500
Letters, Signature to 229	Lip Salve, Rose 2447	Logwood, Uses of	724
Letter II, Memorandum	Lipogram 61	Londoners, Advice to,	-
on Use of 215	Liquid Glue 2491	on Errors in Speaking	1928
011 000 01 111111111111111111111111111		(B)	

WHEN THE TREE IS FALLEN, EVERY MAN RUSHES TO IT WITH A HATCHET. 405

No.	No.	No.
London Dialect 172	Maps, to Varnish 349	Meat, Fresh Killed.
Long Stitch in Crochet 1815	Marble, to Clean 389' 408, 2315	Length of Time Re-
Loo, Game of, Described 100	Marble, to Stain 1414	quired for Boiling 1070
Loo, Mode of Play in 98	Marble Chimney Pieces,	Meat Hook, How to
Looking Glasses, to Clean 417	to Olean 367	Use
Looseness of the Bowels,	Marbled Goose 1264	Meat, How to Cook
Remedy for 325	March, Flowers for 254	Properly 10/3
Loss of Meat in Cooking 1086	Food in Season in 33	Meat, Hung, Treatment of 474 (xi)
Loss, per Cent., in Cook-	Marine Glue	of 474 (xi)
ing 1066, 1067	Marketing, Dr. Kit-	Meat, Joints of, Names
Lotions, Prescriptions for 23, 29, 31, 32, 35, 48, 651 Lotions, Various 527-540	chiner's Rules for 44	and Situation 27
for 23, 29, 31, 32, 35, 48, 651	Marketing Table 2775	Meat, Joints of, Rela-
Lotions, Various 527-540	Marking Ink, without	tive Economy of 29
Love's Telegraph 19/	Preparation 2485	Meat, Length of Time
Low Cockney, Style of 191 (i)	Marking Ink, to Re-	Required for Boiling 1069
Lumbago, Remedy for 2442	move from Linen 425	Meat, Paste for 1258
Lunar Caustic, Uses of 780	Marmalade, Apple 2134	Meat, Potted (Strasburg
Luncheon Cakes 2101	Marmalade, Orange 2133 Marriage, Banns of, How Published 1941	Mode) 1222
Luncheon for Children	Marriage, Banns of,	Meat, to Preserve 1650, 2317
2073-2075	How Published 1941	Meat, to be Purchased
Lungs, Inflammation of,	Marriage, Breach of	in Person 474 (xvi)
Remedy for 617	Promise of 1561-1566	Meat, When in Season
Lungs, to Ascertain	Marriage by Registra-	31-42 (ii)
State of 2456	tion 1942	Meats for Children 2077
Lustra Painting 1923	Marriage Licences (Or-	Meats, Method of Cut-
Little Con A Statement Control	dinary) Cost of 1946	ting up
State of the second second second	Marriage of Dissenters. 1967	Mechanical Remedies,
M	Marriages, Etiquette of 1938	Enumeration of 782
	Married Women, Earn-	Medical Man's Advice
Macerationof Medicines 671	ings of 1582	Desirable in Illness 590
Mackerel, to Carve 2643	Personal Property of 1583	Medicine, Administer-
Mackerel, to Choose 2	Marrow Bones, to Cook 1157	ing, Cautions 676
Mackerel, to Preserve 1653	Marshmallow, Uses of 790	Climate 681
Mad Animals. Bite of,	Matches from Chil-	Forms Best Suited for 684
to Treat 1366	dren's Reach 4/4 (xiii)	General Health 282
Magisterial Order for	Materials, &c., for Icing,	Habits 679
Protection of Wife's	Must be Cool 2154	Idiosyncrasy: 683
Property 1576-1580 Magnesia, Properties	Matrimonial Causes and	Sex 677
Magnesia, Properties	Divorce 1568-1575	Stimulants and Nar-
and Uses of 737	Matrimony, Game of 108	cotics 680
Mahogany Frames, to	Matting, Straw, to Clean 381	Temperament 678
Clean 386	May, Flowers for 258	Medicine, Doses, Accord
Mahogany, to Remove	May, Food in Season in 35	ing to Age 688
Ink Stains from 402	Mazurka (Dance) 146	How to Administer 687
Mahogany, to Remove	Meaning of Words In- dicated by Accent 186	Medicine, Measures,
Stains from 401	dicated by Accent 186	Signs of 663
Making Medicines, Pro-	Meaning Varied by Ac-	Substitutes for 665
cess of	centuation 189	Medicine, Mixing, De-
Male Fern	Measles, Homeopathic Treatment of	coction
Male Fern Root, Pro-		Digestion
perties and Uses of 785	Measles, Symptons of 952	Extract 675
Mallow, Uses of	Measles, Remedy for 626	Filtering
Saparation between 1567	Measures in Medicine, Signs of	Infusion
Separation between. 1567		Maceration
Man of Business, Habits	Measures in Medicine, Substitutes for	Pounding 666-668
of		Sifting
Mangoes, to Pickle 1663	Meat, Boiled, Liquor from, Use of 1074-1076	Medicine Stains, to Re- move 434
Mania for Greek and	Meat Cakes 1252	move 434 Medicine, Taste of, to
Tatin Quotations 210	Meat Cakes 1252 Meat,Cold,Broiled with	Prevent 625 600
Latin Quotations 219 Manifold Writing*2486	Posched Eggs 1181	Prevent 685, 686 Medicine, to Measure
Manly Character 1980	Poached Eggs 1181 Meat,Cold,Economy of 466	Accurately 554
Manna, to Make Pala-	Meat Cookery 1138	Medicine, Weights and
	Meat, Fat of, How In-	Measures for
table	dicatory 1784	Medicine Weights, How
Manners, Artificial 1982	Meat, Flesh of, Why	Marked 662
Manners, Personal,	sometimes Red and	Medicines, Aperient,
Hints Upon 1983-2024	sometimes White 1785	Various 652
	Constituted if Internets 1100	· · · · · · · · · · · · · · · · · · ·

Digitized by Microsoft B

A SOOTY CHIMNEY COSTS MANY A DEEFSTEAK.

No.

		No.
M	edicines, Articles Re- quired in Mixing Classification of Directions for Pre-	660
	Quired in Mixing	660 690
	Dissettone for Dro	030
	Directions for fre-	659
	paring Homeopathic, How	009
	Given	929
	Process of Making	666
	Given Process of Making Terms Used to Ex- press Properties of	000
	press Properties of	851
M	elons, to Pickle	1663
		971
M	ending, Best Time of	450
M	ending Clothes	362
M	enial Servants. Agree-	
	ments with	1445
M	enstruation, Exces-	3.5
	sive, Remedy for	627
M	en, Christian Names ending, Best Time of ending Clothes enalth Servants, Agree- ments with enstruation, Excess- sive, Remedy for enstruation, Painful enstruation, Scanty ental and Bodily Ex-	629
M	enstruation, Scanty	628
M	ental and Bodily Ex-	12 3 1
	ercise, Alternation of enu for Large Dinner	621
M	enu for Large Dinner	
_	Parties	2619
M	ercury, Poisoning by,	
-	Parties. ercury, Poisoning by, Treatment for	1347
1.1	erino wool	1881
M	etagrams	63
M	etagrams ice, White, Care of ildew from Linen, to	2168
M	lidew from Linen, to	0740
-	Remove ildew on Trees, to Prevent	2743
M	lidew on Trees, to	070
		273
M	ildewed Linen, to Re-	100
-	store	428
71	ille Adultoration of	2752
74	ille for Children	2074
N	ilk for Infants to	2014
11	Propara	2072
M	Ilk Lemonada	2280
M	ilk Porridge for Child	2203
124	ren	2076
M	ilk, to Preserve ilk, When Purest ilk, Why it Turns Sour during Thunder Storms.	1649
M	lilk When Purest	2764
M	fille. Why it Turne	2104
	Sour during Thunder	
	Storms	1972
M	Storms lince Meat, to Prepare linced Beef	1217
M	linced Beef	1239
		1118
A	linor Operations in	
-	Surgery	808
M	lint Sauce, Substitute	
M	Surgery lint Sauce, Substitute for	1056
M	lint Sauce, Substitute for lint Vinegar	1056 2209
M M N	lint Sauce, Substitute for lint Vinegar lint, Why is it Eaten	2209
M	lint Vinegar lint, Why is it Eaten with Pea Soup	2209
M	lint Vinegar lint, Why is it Eaten with Pea Soup	2209
M	lint Vinegar lint, Why is it Eaten with Pea Soup	2209
MN MNN	tor lint Vinegar lint, Why is it Eaten with Pea Soup lirrors to Clean liscellaneousReeipes57 lisdivision of Words	2209 1790 418 8–588 166
MN MNNN	tor lint Vinegar lint, Why is it Eaten with Pea Soup lirrors to Clean liscellaneousReeipes57 lisdivision of Words ispronunciation of	2209 1790 418 8–588 166
MN MNNN	tor lint Vinegar lint, Why is it Eaten with Pea Soup lirrors to Clean liscellaneousReeipes57 lisdivision of Words ispronunciation of	2209 1790 418 8-588 166 165
MN MNNN N	tor. (int Vinegar	2209 1790 418 8–588 166 165 2581
MN MNNN N	tor	2209 1790 418 8-588 166 165 2581
MN MNNN NN	tor (int Vinegar (int, Why is it Eaten with Pea Soup (irrors to Clean (iscellaneousRecipes) (isdivision of Words (ispronunciation of Words Histissippi (istresses and Servants, Table of Expenses	2209 1790 418 8-588 166 165 2581
MN MNNN NN	tor	2209 1790 418 8-588 166 165 2581

Re-	1.01	Mixtures, Medicinal,	1
sing	660	Mixtures, Medicinal, Various	
Pre-	690	Mock Crab 2234 Mock Goose 1166	- HI
	659	Modelling Caves 2350	7
How	000	Modelling Caves 2350 Caves in Cinders 2351	1
	929	Caves in Cork 2354	3
g	666	In Various Materials 2346]
g Ex-	-	Materials Required	
s of	851	in 2348	
	1663	Tools Required in 2349	
mes	971 450	Churches, &c. 2365-2366	
e of	362	Churches, &c. 2365-2366 Models in Cork, Small 2355	
ree-	004	Models, Mountain 2371	i
	1445	Models of Ancient	
ces-	3.000	Models of Ancient Cities, in Cork 2362	1111
nful	627	Models of Caves, to Re- present Water Issu-	3
nful	629	present Water Issu-	
inty	628	Ing from	1
Ex- n of	621	Temples.toConstruct 2374	
iner	041		7
	2619	Models of Houses 2364-2367 Models of Living Ob-	
, by,	Sector -	Models of Llving Ob-	1
	1347	jects of Living 035-2830 Models of Modern Cities, in Cork	
	1881	Models of Modern	
of	63	Cities, in Cork 2363	-
10	2168	Models of Monuments 23/2	3
ı, to	2743	ings	1
, to	2140	Models of Ruins 2373	1
,	273	Models of Starch Paste 2361	
Re-	100	Models, Scale for 2347	
	428 1 (x) 2753 2074	Models, Scale for 2347 Models, to Finish Va- rious Parts of	Ŀ
. 19	1(x)	rious Parts of 2356 Models, Topographical 12369 Models, Wax, to Make 2381 Models, Wooden 2357-2359 Moderation in Eating	1
10	2/53	Models, Topographical 12309	
to	2014	Models, Wax, to Make 2001 Models Wooden 2357-2359	1
	2072	Moderation in Eating	1
	2289	and Drinking Bene-	1
hild-	1000		12
	2076	Monor Rossoured when	
•••••	1649	Under Age, Re-pay-	1
	2764	ments of 1603	1
urns nder		Money Matters, Hints	1
	1972	Money Matters, Hints	1
pare	1972 1217	upon 2613	1
	1239	Monkeys, Care of 2169	
ia	1118	Monuments, Models	111
	000	of	-
itute	808	Moral, A (roetry) 200	1
	1056	Mordants, in Dyeing 268	Ľ
	2209	Morning's Wilk 2764	1
aten		Mortars, Proper Kinds	1
		of, for Medicines 668	
	418 8-588	Mother Eve's Pudding 1315	1
pes57	8-588	Moths, Garden, to De-	
rds		Moral Conduct	
of	165	from Clothes Closets 430	
•••••		Moths, to Preserve	1
ants		Clothes from 429	
8 ^t	2772	Moths, to Preserve	
tive,		Furs from 2262	
	164	Moths, to Preserve Clothes from	I
Di	atti	zed by Microsof	1
	2		

No. Mourning Dresses, to Remove Stains from 2259 Mourning, Economy in 1974 Mourning, Etiquette of 1971 Mourning, Families in, Correspondence with 1976 Mouth Glue 2488 Movements of Dances, Terms Used to Describe..... Mucilage of Starch to Prepare Mucilage, to Make 587 Muffins, to Make 2097 Mumps, Homeopathie 953 Treatment of..... Mumps, Reniedy for ... 630 Mushroom Beds, Artifieial Mushrooms, Essence of 2205 Mushrooms, to Distinguish from Fungi ... 1129 Mushrooms, to Pickle 1669 Mushrooms, to Stew ... 1127 Mushrooms, Whole-some, to Distinguish 1128 Muslin, to Dye... 2685-2689 Muslins, to Wash 2740 Mustard, Adulteration 2754 of Mustard, Medicinal Uses of..... Mustard Poultices Mustard Leaves, Ri. gollot's..... Mutton, Advantages of 1040 Hanging..... Mutton, Breast of, to Roast 1044 Mutton, Chine of, to Roast Mutton Fed near Sea 1041 Nutritious Mutton, Hashed 1147 Mutton, Haunch of, to Carve Mutton, Hauneli of, to 1045 Roast Mutton, Leg of, to 2657 Carve Mutton, Lobscous Mutton, Loin of, to Carve Mutton, Loin of, to 2658 Roast Mutton, Loss of, in Roasting and Boiling 1086 Mutton Pie Mutton, Neck of, to 1044 2650 Carve Mutton, Saddle of, to Roast Mutton Sausages, to 487 Stock

PURITY OF CONSCIENCE IS THE BEST PROMOTER OF PEACE OF MIND. 407

No.

	No.
Mutton, Shoulder of, to	
Carve 2	656
Mutton, Shoulder of, to	
Roast	042
Mutton Soup, to Pre-	
pare 1	120
Date	14
Mutton, to Choose	
Mutton, to Hash 1147-1	161
Mutton, to Improve by	
Hanging 474	(x)
Mutton, to Roast]	039
Mutton, to Stew]	
Mutton, Various Joints	
of, Described 28	(ii)
Mutton, Venison	()
Fashion, to Roast]	046
Myrrh Gargle	525

N

Names, Signification of 970 Nanking, Table 4 Napkins, Table, to Fold 2620 Napoleon, Game of 130 Naphtha Polish 2237 130 Narcotic Poisons, Treatment for..... 1360 Narcotics, Medical Properties of..... Nature and Uses of ... 892 692 Natural Vingt-Un Necessary Heat for i15 Maturing Flowers, Needles, Short Ones the Best... 474 (iv) Needlework, Fancy..... 1808 Nervous Headache, Pills for..... 2384 Nervousness, Remedy for Nettlerash, Homœopathic Treatment of ... 954 Netting, Implements Used in 1826 Netting, Instructions in 1824 Netting, Regularity Necessary in..... 1825 Netting Silk in Em-Netting, Stitches in, how Counted 2602 to Remove New Potatoes, When Fit to Eat 1089 Newspaper Waste, Care

of

Newspapers unfit for	
Newspapers unit for Wrappers Night Lights, to Make Nightcap for Travel- lers Nigples, Sore, Oint- ment for. Nitre, Poisoning by, Treatment for	326
Night Lights, to Make	1001
Nightcap for Travel-	200
lers	2281
Nipples, Sore, Oint-	
ment for	2408
Nitre, Poisoning by,	
Treatment for	1359
Nitre, Uses of	751
Nitrate of Ammonium	
as Freezing Mixture	2151
Nitrate of Silver, Pro-	-
perties and Uses of	780
Nitric Ether, Uses of	697
Nobility, Directions	
for Addressing	240
Nose, Bleeding at, to	
Arrest 1328,	2393
Note of Exclamation	211
Arrest 1328, Note of Exclamation Note of Interrogation	210
Notice to Quit, Form of, from Landlord to	-
from Landlord to	
Tenant Notice to Quit, Form of,	1500
Notice to Quit, Form of,	1.000
from Tenant to Land-	
lord	1499
Notice to Quit given by	
Landlord or Tenant	1498
Notice to Quit, Legal	
Term of	1501
Notice to Quit or Pay	1500
Increase of Rent	1502
Noun, Accent on	187
Noun, Dennition of	187
November, Flowers for	270
Food in Season	41
Food in Season Noxious Gases, How Generated	010
Generated	, 318
Nursery, Borax in the	2322 2064
Nursery, Children's	2004
Nursery, ServantsSleep- ing in Nutrients, Medical Pro-	2065
Mutrianta Madical Dro	2000
nutrients, Medical Pro-	893
perties of Nutritive Enema	512
Autritive Enema	012
	-

0

Oak Bark, Uses of	723
October, Flowers for	268
Food in Season in	40
	2405
Officers'Dress, Etiquette	1928
Official Members of the	
State, to Address 240) (x)
Oil, Burning, Best Mode	
of Keeping	998
Oil Enema	517
Oil for Lamps, Best	358
Oil of Roses, for Hair	1705
Oil of Turpentine, Pro-	
perties and Uses of	755
Oil, or Grease, to Re-	
move from Hearths	401
Oil Paint, Smell of, to	15
Remove	- 33

by Microsoft B

	No.
Oil Paintings, Cautions	2100
Damostinus	250
Respecting Oilcloth, to Clean	856
Oilcloth, to Clean	380
Ulling Family Clocks	347
Ointmontgand Cornton	
Various	547
O'ntarious	-041
Ointments, Proper Em-	
ployment of	805
Omelette, Friars'	1308
Omelette Ordinary	1309
Omeluttes Observe	1000
Omelettes, Observa-	1010
tions on	1310
Omnibus Driver 191	(iv)
Onions to Pickle	16(0
Open Doors or Windows	
- The	1000
in fire	1303
Operations, Surgical,	
Minor	838
Opinm Enema	516
Opinm Lotion	521
Opium Dotion	7001
Oplum, Uses of	100
Omelettes, Observations on tions on Observations, omnibus Driver 19) Onions, to Fickle Open Doors or Windows operations, Surgical, Minor Openations, Opium Lotion Opium, Uses of Opium, Uses of Opium, Properties of Orange Confection Orange Peel as a Tonic Orange Peel Syrup Orange Water Ice Orange, Seville, Properties Orange Seville, Properties	710
Orange Confection	483
Orange Marmalade	2131
Orange Bool as a Tonia	9467
Urange reel as a tome	2401
Orange Peel Syrup	2131
Orange Water Ice	2150
Orange Seville, Proper-	
ties and Uses of	771
Ordina Tation	1500
Ordinary Lotion	1000
Organzine, What it is	881
Ornamental Leather	
Work	250
Ornaments Brass "to	
Close 373	411
Clean 373	, 411
Clean	, 411
Orange, Seville, Proper- ties and Uses of Ordinary Lotion Organzine, What it is Ornamental Leather Work	, 411 1932
Clean	, 411 1932
Clean	2000
Ostrich Feathers, to Clean	2725
Ostrich Feathers, to Clean Ottomans, to Clean Outline of Tools on Wall	2725 384 , 323
Ostrich Feathers, to Clean Ottomans, to Clean Outline of Tools on Wall	2725 384 , 323
Ostrich Feathers, to Clean Ottomans, to Clean Outline of Tools on Wall	2725 384 , 323
Ostrich Feathers, to Clean Ottomans, to Clean Outline of Tools on Wall	2725 384 , 323
Ostrich Feathers, to Clean Ottomans, to Clean Outline of Tools on Wall	2725 384 , 323
Ostrich Feathers, to Clean Ottomans, to Clean Outline of Tools on Wall	2725 384 , 323
Ostrich Feathers, to Clean Ottomans, to Clean Outline of Tools on Wall	2725 384 , 323
Ostrich Feathers, to Clean Ottomans, to Clean Outline of Tools on Wall	2725 384 , 323
Ostrich Feathers, to Clean Ottomans, to Clean Outline of Tools on Wall	2725 384 , 323
Ostrich Feathers, to Clean Ottomans, to Clean Outline of Tools on Wall	2725 384 , 323
Ostrich Feathers, to Clean Ottomans, to Clean Outline of Tools on Wall	2725 384 , 323
Ostrich Feathers, to Clean Ottomans, to Clean Outline of Tools on Wall	2725 384 , 323
Ostrich Feathers, to Clean Ottomans, to Clean Outline of Tools on Wall	2725 384 , 323 1002 1160 (vii) (viii) 2129 (viii) (viii)
Ostrich Feathers, to Clean Ottomans, to Clean Outline of Tools on Wall	2725 384 , 323 1002 1160 (vii) 2129 (viii) (viii) (viii)
Ostrich Feathers, to Clean Ottomans, to Clean Outline of Tools on Wall	2725 384 , 323 1002 1160 (vii) 2129 (viii) (viii) (viii)
Ostrich Feathers, to Clean Ottomans, to Clean Outline of Tools on Wall	2725 384 , 323 1002 1160 (vii) 2129 (viii) (viii) (viii)
Ostrich Feathers, to Clean Ottomans, to Clean Outline of Tools on Wall	2725 384 , 323 1002 1160 (vii) 2129 (viii) (viii) (viii)
Ostrich Feathers, to Clean Ottomans, to Clean Outline of Tools on Wall	2725 384 , 323 1002 1160 (vii) 2129 (viii) (viii) (viii)
Ostrich Feathers, to Clean Ottomans, to Clean Outline of Tools on Wall	2725 384 , 323 1002 1160 (vii) 2129 (viii) (viii) (viii)
Ostrich Feathers, to Clean Ottomans, to Clean Outline of Tools on Wall	2725 384 , 323 1002 1160 (vii) 2129 (viii) (viii) (viii)
Ostrich Feathers, to Clean Ottomans, to Clean Outline of Tools on Wall	2725 384 , 323 1002 1160 (vii) 2129 (viii) (viii) (viii)
Ostrich Feathers, to Clean Ottomans, to Clean Outline of Tools on Wall	2725 384 , 323 1002 1160 (vii) 2129 (viii) (viii) (viii)
Ostrich Feathers, to Clean Ottomans, to Clean Outline of Tools on Wall	2725 384 , 323 1002 1160 (vii) 2129 (viii) (viii) (viii)
Ostrich Feathers, to Clean Ottomans, to Clean Outline of Tools on Wall	2725 384 , 323 1002 1160 (vii) 2129 (viii) (viii) (viii)
Ostrich Feathers, to Clean Ottomans, to Clean Outline of Tools on Wall	2725 384 , 323 1002 1160 (vii) 2129 (viii) (viii) (viii)
Ostrich Feathers, to Clean Ottomans, to Clean Outline of Tools on Wall	2725 384 , 323 1002 1160 (vii) 2129 (viii) (viii) (viii)
Ostrich Feathers, to Clean Ottomans, to Clean Outline of Tools on Wall	2725 384 , 323 1002 1160 (vii) 2129 (viii) (viii) (viii)
Ostrich Feathers, to Clean Ottomans, to Clean Outline of Tools on Wall	2725 384 , 323 1002 1160 (vii) 2129 (viii) (viii) (viii)
Ostrich Feathers, to Clean Ottomans, to Clean Outline of Tools on Wall	2725 384 , 323 1002 1160 (vii) 2129 (viii) (viii) (viii)
Ostrich Feathers, to Clean Ottomans, to Clean Outime of Tools on Wall 322 Ovens, Revolving, De- scription of	2725 384 , 323 1002 1160 (vii) 2129 (viii) (viii) (viii)
Ostrich Feathers, to Clean Ottomans, to Clean Outline of Tools on Wall	2725 384 , 323 1002 1160 (vii) 2129 (viii) (viii) (viii)

KEEP ON GOOD TERMS WITH YOUR WIFE,

No	No	1
No.	Desture Elever for 1050	Die Dieb Gunde IT 1007
Oysters, to Choose 11	Pastry, Flour for 1250	Pie Dish, Cupin, Use 1247
Oysters, to Fry 1183	Pastry for Tarts 1249 Pastry, Seven Bell 1245	Pie, Mutton 1244
Dysters, to Stew 1184	Pastry, Seven Bell 1245	Pie. Ovster 1265
Oysters, Whyhave some	Patterns, Black Paper 2508	Pie Raised 1020
Cysters, Wilynave source	Battomas an Clath an	Pie, Raised 1232 Pie, Rump steak 1231 Pie, Sea 1230 Pie, Veal 1243
a Green Tinge 1787	Patterns on Cloth or	Pie, Rump steak 1231
	Muslin 2509	Pie, Sea 1230
	Patties Chicken and	Pie Veal 1943
State of the second state	Ham 1050	Dien Dunik on Mark
P	Patties, Chicken and Ham	Pies, Fruit or Meat, Paste for 1248
	Patties, Egg and Ham 1255	Paste for 1248
Pads, Surgical, Employ-	Fatties, Looster 1204	Pies, Savoury, Paste
ment of 808	Patties, Oyster 1253	for 1258
	Dettion Veal and Ham 1060	Discon Cold to Dates 1170
Pains in Head and Face 2385	Patties, Veal and Ham 1256	Pigeon, Cold, to Dress 1172
Painted Wainscot, to	Pea Soup, Plain 1133	Pigeon, to Carve 2675
Ciean 398	Pea Soup, Plain 1133 Peaches in Brandy 1637	Pigeons, to Choose 22 Pike, to Carve
Paint for Garden	Peaches, to Preserve 1636	Pike to Carve 2649
Stands 473	Poor for Obildren to	Dilas Hamanathia Da
	Peas for Children, to	Piles, Homeopathic Re-
Paint, Smeli of, to Re-	Prepare 2079	medies for 955
move 335, 336	Peas Powder 2213	Piles, Ointment for 2409
Paintings, Caution Re-	Pcas Pudding 1886	Piles, Remedy for 633
		Dilla Americant CE1 (00 44)
specting 356	Peas, When best Fit for	Pilis, Aperient 651 (22-44)
Paiatable Stew 1163	Eating 1029 Pears, Baked 1311	Pills, Various 548-554
Palindrome 64	Pears. Baked 1311	Pitting in Small-Pox,
Painitation of Heart 632	Pears for Children to	to Prevent 583-586-2437
Dampalkan 1904	Pears for Children, to Prepare 474 (xxviii) Pelote of Lint, its Use 802	Plaine to Commo
Pancakes 1004	Prepare 414 (XXVIII)	Plaice, to Carve 2640 Plain Knitting
Pancakes, Cream 1305	Pelote of Lint, its Use 802	Plain Knitting 1846
Pancakes, Cream	Penelope Canvas 1905	Plant Skeletons 2330
Panoakoe Oberrya	Penelope Canvas 1905 Penny Pot (Billiards) 2590	Plants to Protect from
Pancakes, Observa-	Denny 100 (Dimarus) 2000	Plants, to Protect from Leaf Lice
tions on 1810	Pepper, Adulteration of 2755	Leaf Lice 289
Pancakes, Rice 1306	Pepper, Cayenne 2212	Plaster, Adhesive, to
Paper Cement 2370, 2371	Adulteration of 2750	Prepare 806
Paper Fire Screens 351	Percentage of Loss in	Prepare
	Deseting 1000 1007	Handon Objects in 0245
Paper Hangings, to	Roasting 1066-1067	Harden Objects in 2345
Choose 306	Percentages, Table	Piated Ware, to Clean 409
Paper Hangings, to	01	Plate Uncleaned, Don't
Člean	Perfume, A Pleasant 1676	put by
	Downer 9001	Plum Calco Cloud D100
Paper, Printed, Useful	Perry 2201	Fluin Cake, 0000 2102
for Wrapping 326 Paper, to Remove	Person on Fire 139	Plum Cake, Nice 2092
Paper, to Remove	PersonalChattels, Mean-	Plum Jam 2135
Writing Ink from 437	ing of Term 1612	Plum Pudding 1272
Paper, to Stain 1425-1429	Important Dravision	Plum Pudding
raper, to Stam 1440-1445	Important Provision	Fium Fudding, Fiam 1157
Papier-Maché Articles,	respecting 1613 Personal Conduct, Di-	Flum Pudding, Cold to
to Clean 394	Personal Conduct, Di-	Re-dress
Parchment, to Stain	rections for 1986	P' im Pudding, Cos-
1/05 1/00	Personal Manuers, Hints	sack's 1137
Paregorics, Medical	1002 1004	Diama to Dessante 1020 1020
raregorics, medical	upon 1983-1984 Personal Property of	Plums, to Preserve 1638-1639
Properties of 894	Personal Property of	Points, Importance of
Parenthesis 212	Married Women 1583	Properly Placing 205
Parenthesis 212 Parliament, Members	Persons of Rank, How	Properly Placing 205 Points in Punctuation
of, to Address 240, 246 (x)	to A aress 237	Described 260-201
Damota Cano of 0100	to Adaress 237	
Parrots, Care of 2163 Parsnip Wine	Enarmacopœia, Domes-	Points in Functuation,
Parsnip Wille 2215	tle 475	Relative Duration of
Parson's Grate	Pheasant, to Carve 2671	203-204
Partridge to Roast 1237	Pheasant, to Truss and	Points in Whist 74(v)
Parson's Grate		Points Sontance Pro
Fartriage Fle, Colu 1242		Points, Sentence Pro-
Partridge Pudding 1238	Phosphorus, Poisoning	perly Punctuated 207
Partridge, to Carve 2673	by, Treatment for 1355	Points, Sentence with-
Purtridges, to Choose 25	Pianofortes. Hints on	out, Illustrated 206
Paste Fruit or Meat	Waapiru: 948	Poison, A. Definition of 1260
Last of Fluit of Alcat	Kceping 248 Pick.e, Indian, to Make 1670	Toison, A. Dennition of 1200
Paste for Meat cr	Fickle, Indian, to Make 10/0	Poisoning, Treatment
Pasce for Meat cr	Pickles, to Prepare 1674	for, by Acids
Savoury Pies 1256	Pickling, Hints about	by Alkalies 1357
Paste, Permanent 2490	1656-1653	by Antimony
Paste, Permanent 2490 Paste, Puff 1257		by Argonia 1245
1 aste, Full 1207	Pic-Nic Biscuits 2118	by Arsenie 1043
Paste, to Prepare 2489	Picquet, Game of 131	by Antimony
Pastilies, for Burning,	Picots in Tatting 1840	by Bismuth 1301
to Make 352	Pie Apple 1246	by Chlorine 1853
Pastime, Evening, Sug-	Pia Calf's Food 1220	by Copper 1346
gootions for	Die Gald Denialdan 1040	by Gold 1251
gestions for	Pie, Apple	by Gold 1351
Diai	TIZED DV WICTOS	DTL 09

YOUR STOMACH, AND YOUR CONSCIENCE.

	No.
Poisoning by Lead	1354
hy Lime	1356
by Mercury	1356 1347
by Lime by Mercury by Narcotics by Nitre by Oxalic Acid by Boacharge	1360
by Nitro	1359
by Oralio Acid	1362
by Oxanc Aciu	1355
by fillion	1351
by Phosphorus by Silver by Silver by Tin by Vegetable Irritant Poisons by Zinc	1363
by Spanish Flics	1349
by Till	1049
by vegetable Irritant	1001
Poisons	1361
by Zinc How to Act in Cases of	1350 1343
How to Act in Cases of	1240
Poisonous Fish, Re-	1341
Poisonous Fish, Re-	1004
Poisonous Fish, Re- inedies for Poisons, Antidotes for Poisons, General Ob- servations on Poisons, Various Kinds of	1364
Poisons, Antidotes for	1344
Poisons, General Ob-	
servations on	1340
Poisons, Various Kinds	
Policons, various kinds of Poker, or Draw-Poker Police, Style of Police, Style of Polish for Enamelled Leather Polishes, French Politeness, to Practice	1342
Poker, or Draw-Poker	986
Poker, Use of	132
Police, Style of 191	(ii)
Polish for Enamelled	
Leather	2239 2237
Polishes, French	2237
Politeness, to Practice	2006
Polka Country Dance	159
Polka Described	153
Politeness, to Practice Polka Country Dance Polka Described Polka Waltz Described	150
Pomade, Castor Oil, to	
Make	1709
Make	1709
Make Pomade to Remedy Baldness	1709 1699
Make	1709 1699 1707
Make Pomade to Remedy Baldness Pomatum, Common Pomatum Directions	1709 1699 1707
Make Pomade to Remedy Baldness Pomatum, Common Pomatum, Directions for Making	1709 1699 1707
Make Pomade to Remedy Baldness Pomatum, Common Pomatum, Directions for Making Pomatum Hard	1709 1699 1707 1706 1708
Make	1709 1699 1707 1706 1708 2590
Make	1709 1699 1707 1706 1708 2590 329
Make to Remedy Pomade to Remedy Baldness	1709 1699 1707 1706 1708 2590 329
Make	1709 1699 1707 1706 1708 2590 329 109
Make to Remedy Pomade to Remedy Paldness	1709 1699 1707 1706 1708 2590 329 109
Make	1709 1699 1707 1706 1708 2590 329 109 -422
Make	1709 1699 1707 1706 1708 2590 329 109 -422
Make to Remedy Pomade to Remedy Baldness	1709 1699 1707 1706 1708 2590 329 109 -422 1131
Make	1709 1699 1707 1706 1708 2590 329 109 -422 1131 1135 2667
Make to Remedy Pomade to Remedy Baldness	1709 1699 1707 1706 1708 2590 329 109 -422 1131 1135 2667 2668
Make	1709 1699 1707 1706 1708 2590 329 109 -422 1131 1135 2667 2668 1149
Make	1709 1699 1707 1706 1708 2590 329 109 -422 1131 1135 2667 2668 1149
Make Manage to Remedy Pomade to Remedy Paldness	1709 1699 1707 1706 1708 2590 329 109 -422 1131 1135 2667 2668 1149 2669
Make to Remedy Pomade to Remedy Paldness	1709 1699 1707 1706 1708 2590 329 109 9-422 1131 1135 2667 2668 1149 2669
Make Marke to Remedy Baldness	1709 1699 1707 1706 1708 2590 229 109 -422 1131 1135 2667 2668 1149 2669
Make	1709 1699 1707 1708 2590 329 109 -422 1131 1135 2667 2668 1149 2669 1154
Make to Remedy Pomade to Remedy Paldness	1709 1699 1707 1708 2590 329 109 -422 1131 1135 2667 2668 1149 2669 1154 16
Make manual Make Manual	1709 1699 1707 1706 1708 2590 329 109 -422 1131 1135 2667 2668 1149 2669 1154 16
Make to Remedy Pomade to Remedy Pomatum, Common Pomatum, Directions for Making Pond (Billiards) 2585- Poor, Beds for the Pope Joan, Game of Described Porcelain, to Clean 420 Porcelain, to Clean 420 Pork, Leg of, to Carve Pork, Sices of, to Dress Pork, Spare Rib of, to Carve Pork, Spare Rib of, to Roast Pork, to Choose Pork, to Choose Pork, Various Joints of, Described	1709 1699 1707 1706 1708 2590 329 109 -422 1131 1135 2667 2668 1149 2669 1154 16 3 (iv)
Make to Remedy Pomade to Remedy Baldness	1709 1699 1707 1706 1708 2590 329 109 422 1131 1135 2667 2668 1149 2669 1154 16 3(iv) 1203
Make to Remedy Pomade to Remedy Paldness	1709 1699 1707 1706 1708 2590 329 109 -422 1131 1135 2667 2669 1149 2669 1154 16 3 (iv) 1203 1201
Make	1709 1699 1707 1706 2590 329 109 0-422 1131 1135 2667 2668 1149 2669 1154 16 3 (iv) 1203 1211 2272
Make market of Remedy Pomade to Remedy Baldness	1709 1699 1707 1706 2590 2590 109 -422 1131 2667 2668 1149 2669 1154 16 3(iv) 1201 1211 2272 1502
Make to Remedy Pomade to Remedy Paldness	1709 1699 1707 1706 1708 22590 22590 22590 109 422 1131 1135 2667 1149 2668 1149 2668 1149 1203 1211 2272 1503
Pork, to Choose	1154 16 3 (iv) 1203 1211 2272 1503
Pork, to Choose	1154 16 3 (iv) 1203 1211 2272 1503
Make to Remedy Pomade to Remedy Paldness	1154 16 3 (iv) 1203 1211 2272 1503

No. Postage Stamps, to 224 Apply Potato Balls Ragout ... 1112 Potato Colcanon 1110 Potato Cheesecakes ... 1109 Potato Fritters..... 1302 Potato Pie 1118 Potato Pudding 1283 Potato Puffs 1261 Potato Scones 1117 Potato Snow 1113 Potatoes 1103 Potatoes, Cold, to Dress 1119 Potatoes, Escalloped ... 1115 Potatoes for Children 2079 Potatoes Fried in Slices 1115 Potatoes, Fried Whole 1114 Potatoes In Bread 1017 Potatoes, Mashed, with Onions 1108 Potatoes, Mashed, with Spinach and Cabbage 1120 Potatoes Roasted under Meat..... 1111 Potatoes, to Boil 1104 Potatoes. to Fry with Fish 1107 Potatoes, to Peel 1105 Potatoes, to Preserve... 1654 Potatoes, to Steam 1106 Potatoes, when best Fit for Eating 1089 Pot au Feu, to Prepare 1134 Potichomanie, Art of ... 2559 Potted Beef 1116 Poultices, Uses of 809 Poultry, Hints Respecting..... 2172 Poultry, Rasout of 1171 Poultry, to Fatten 2171 Poultry, to Hash..... 1174 Poultry, to Roast 1064 Poultry, When in Season 31-42 (ili) Pounding Drugs, Caution in 668 Powdering Drugs... 666, 667 Powders, Medicinal 568-577 Prawns, to Choose 10 Precautions in Beginning Business 2604 Precautions in Case of Precautions in Giving Medicines Prescriptions, Various 676 650, 651 Presence of Mind a Safeguard against Drowning..... 1405, 1406 Presentations, Etiquette of..... 1936 Preserves, Covering for 1630 Preserves, Hints About Making 1628 Preserving Eggs, Mix-. 1644 ture for

Digitized by Microsoft®

No. Press, Directions for those who write for 247 Preston Salts..... 2466 Prevention of Fires..... 1376 Pride, Avoidance of ... 1992 Principles for Govern-ment of Personal Conduct 1996 Principles of Homeopathy explained..... Printed Papers Unfit for Wrapping Process of Making Medicines Promissory Notes, Stamps for 2769 Pronunciation. Definition of..... Pronunciation, Rules of 196 Pronunciation, to Obtain Good Knowledge of 185 Proper Pronunciation of Words often wrongly pronounced Prophylactics, Medical properties of 895 Provincial Brogues, Hints for Correction of 193, 195 Provincial Dialects, Examples of Provincialisms, Effect of 179 Provincialisms, Use of Ptarmigan, to Roast ... 1239 Public Places, Behaviour in 2018 Pudding, Almond 1284 Sauce for 1285 Pudding, Apple 1269 Pudding, Apple, Boston 1270 Pudding, Barley 1281 Pudding, Black Hog ... 1305 Pudding, Bread,...1271, 1274 Pudding, Cabinet 1273 Pudding, Carrot 1282 Pudding, Cold Plum, to Re-dress..... 1299 Pudding, Cold Rice, to Re-dress 1297 Pudding, Mother Eve's 1315 Pudding, Plain Suet ... 1280 Pudding, Peas 1286 Pudding, Plum 1272 Pudding, Potato..... 1283 Puddings for Children 2081 Puff Paste 1257 Puffs, Potato 1261 Preserving Fruit 1619, 1623 Pulled Bread, to Make 1021

No.	No.	No.
Punch, Scotch 2282	Rebuses, Example of 69	Rhubarb, Uses of 739
		Dhubad, USES OI 105
Punctuality, Practice	Recipes, Miscellaneous	Rhubarb, to Preserve 1634
of 2008	Medicinal 578-588	Rhubarb Wine 2273
Punctuation, Definition	Red Cabbage, to Pickle 1661	Pice and Apples Dich
	neu Cabbage, to Lickle 1001	Rice and Apples, Dish
of 198	Red in Porcelain 422	of, for Children 2083
Importance of 199	Receipts for Wages paid 1460 Recovery of Damages	Rice Bread, to Make 1019
	Boogware of Damagoo	Dico Dume linera 1000
Pure Alr, Necessity of 910	Recovery of Damages	Rice Dumplings 1288
Purgative Emulsion 581	by Workmen from	Rice Flour Cement 2494
Purgative Pills, Mild 550	Employer 1606-1609	Rice Lemon 1295
Dentine Dille Ordi	December of Tand on	Rice, Lemon 1295 Rice Pancakes 1306
Purgative Pills, Ordi-	Recovery of Land or	Rice Fancakes 1300
nary	real Estate, Limita-	Rice Pudding, Cold, to
Purgative Pills, Strong 549	tion of 1605 Redowa Waltz De-	Re-drcss 1297
Destine Desident 570	Dedame Walter Do	Dias Dudding suith
Purgative Powders 576	Redowa Waltz De-	Rice Pudding with
Purgatives, Medical	seribed 147	Fruit for Children 2080
Properties of 896	Refrigerants, Medical	Rice Pudding without
		Tamas ACE
Purled Stitch in Knit-		Eggs 465
ting, how to Make 1848	Medicinal Nature of 770	Rice, to Boil, for Curry 1294
Purling in Knitting 1847	Registration of Births 1959	Rice to Dress Black
Purling in Knitting 1847 Put, Game of 101-104		Maula Decelut 1000
Put, Game 01 101-104	Registration of Deaths	Man 9 Receipt 1696
Puzzle, Diagonal 67	1963, 1964	Rice, to Dress, Black Man's Receipt 1292 Rice, Yellow, to Dress 1293 Bickata Remedy for 626
Puzzle, Diamond 68	Regularity in Living,	Rickets, Remedy for 636
		Digallot's Mantand
Puzzle, Oblique 66	Benefits of 1769	Rigollot's Mustard
Puzzles, Specimens of 65	Relish for Chops 2233	Leaves for Poultices 810
Pyramids (Billiards) 2584	Remedies, Chemical 782	Ringworm, Remedy for 637 Treatment of 2416
	D mailes Markenter 700	The transformed of 0410
and a second sec	Remedies, Mechanical - 782	Treatment 01 2410
177 BERLENDERGE WEITER	Rent, Broker's Charges,	Rings, Finger 2746
and the Quality of the second	Delivery of 1529	Rise of Barometer.
Q		What Danatad by 077
	Rent, Care of Receipts	What Denoted by Sil
Quadrille, Game of 47	for 1497	Roasting, Loss Uc-
Quadrilles 139	Rent, Distraining for,	What Denoted by 977 Roasting, Loss Oc- casioned by 1066-1067
Quadrupeds, to Stuff 2339	Expenses 1528	Roasting, Rationalc of 1065
		Roasting, Remarks on
Quassia, Uses of 715	Rent, Distressfor, Legal	
Quinsey, Remedy for 634	and Illegal 1523	1035-1067
Quinza Camo of 124		
Quillace Gaine Of theme 104	nent Due from Dank-	Roche's Embrocation
Quinze, Game of 134	Rent Due from Bank-	
Quotations, Greek and	rupts 1526	
Quotations, Greek and	Rent, Form of Receipt	for Hooping Cough 2403 Rolls, French, to Make 1022
Quotations, Greek and Latin, to be avoided 219	rapts	for Hooping Cough 2403 Rolls, French, to Make 1022 Rolls, to Make 1023
Quotations, Greek and Latin, to be avoided 219	rapts	for Hooping Cough 2403 Rolls, French, to Make 1022 Rolls, to Make 1023
Quotations, Greek and Latin, to be avoided 219	rupts	for Hooping Cough 2403 Rolls, French, to Make 1022 Rolls, to Make 1023 Roots, Greens, Salads,
Quotations, Greek and Latin, to be avoided 219	rupts	for Hooping Cougli 2403 Rolls, French, to Make 1022 Rolls, to Make
Quotations, Greek and Latin, to be avoided 219 R	rupts	for Hooping Cougli 2403 Rolls, French, to Make 1022 Rolls, to Make 1023 Roots, Greens, Salads, How to Refresh 1022 Rose Leaves, Uses of 725
Quotations, Greek and Latin, to be avoided 219 Rabbit, Cold, to Dress 1172	rupts	for Hooping Cougli 2403 Rolls, French, to Make 1022 Rolls, to Make
Quotations, Greek and Latin, to be avoided 219 R Rabbit, Cold, to Dress 1172 Rabbit, to Hash (1174	rupts	for Hooping Cougli 2403 Rolls, French, to Make 1022 Rolls, to Make
Quotations, Greek and Latin, to be avoided 219 R Rabbit, Cold, to Dress 1172 Rabbit, to Hash (1174	rupts	for Hooping Cougli 2403 Rolls, French, to Make 1022 Rolls, to Make
Quotations, Greek and Latin, to be avoided 219 Rabbit, Cold, to Dress 1172 Rabbit, to Hash t 1174 Rabbits, Care of 2167	rupts	for Hooping Cougli 2403 Rolls, French, to Make 1022 Rolls, to Make
Quotations, Greek and Latin, to be avoided 219 R Rabbit, Cold, to Dress., 1172 Rabbit, to Hash (1174 Rabbits, Care of 2167 Rabbits, to Choose 24	rupts	for Hooping Cougli 2403 Rolls, French, to Make 1022 Rolls, to Make
Quotations, Greek and Latin, to be avoided 219 R Rabbit, Cold, to Dress 1172 Rabbit, to Hash 1 1174 Rabbits, Care of 2167 Rabbits, to Choose 24 Radishes, Turnip, to	rupts	for Hooping Cough 2403 Rolls, French, to Make 1022 Rolls, to Make
Quotations, Greek and Latin, to be avoided 219 R Rabbit, Cold, to Dress 1172 Rabbit, to Hash 1 1174 Rabbits, Care of 2167 Rabbits, to Choose 24 Radishes, Turnip, to	rupts	for Hooping Cougli 2403 Rolls, French, to Make 1022 Rolls, to Make
Quotations, Greek and Latin, to be avoided 219 R Rabbit, Cold, to Dress., 1172 Rabbits, Cold, to Dress., 1174 Rabbits, Care of 2167 Rabbits, to Choose 24 Radishes, Turnip, to Boil	rupts	for Hooping Cougli 2403 Rolls, French, to Make 1022 Rolls, to Make
Quotations, Greek and Latin, to be avoided 219 R Rabbit, Cold, to Dress 1172 Rabbit, to Hash 1174 Rabbits, Care of 2167 Rabbits, to Choose 24 Radishes, Turnip, to Boil 1123 Ragout of Cold Veal 1164	rupts	for Hooping Cougli 2403 Rolls, French, to Make 1022 Rolls, to Make
Quotations, Greek and Latin, to be avoided 219 R Rabbit, Cold, to Dress 1172 Rabbits, to Hash 1 1174 Rabbits, Care of 2167 Rabbits, to Choose 24 Radishes, Turnip. to Boil	rupts	for Hooping Cougli 2403 Rolls, French, to Make 1022 Rolls, to Make
Quotations, Greek and Latin, to be avoided 219 R Rabbit, Cold, to Dress., 1172 Rabbits, Care of 2167 Rabbits, Care of 2167 Rabbits, to Choose 24 Radishes, Turnip, to Boil	rupts	for Hooping Cougli 2403 Rolts, French, to Make 1022 Rolts, to Make
Quotations, Greek and Latin, to be avoided 219 R Rabbit, Cold, to Dress., 1172 Rabbits, Care of 2167 Rabbits, Care of 2167 Rabbits, to Choose 24 Radishes, Turnip, to Boil	rupts	for Hooping Cougli 2403 Rolts, French, to Make 1022 Rolts, to Make
Quotations, Greek and Latin, to be avoided 219 R Rabbit, Cold, to Dress 1172 Rabbit, to Hash 1174 Rabbits, Care of 2167 Rabbits, to Choose 24 Radishes, Turnip, to Boil 1123 Ragout of Cold Veal 1164 Ragout of Cold Veal 1171 Rags, Linen, Economy	rupts	for Hooping Cougli 2403 Rolls, French, to Make 1022 Rolls, to Make 1023 Roots, Greens, Salads, How to Refresh 1022 Rose Lcaves, Uses of 725 Rose Oil, Red 1704 Rose of Trees, to Clear from Blight
Quotations, Greek and Latin, to be avoided 219 R Rabbit, Cold, to Dress., 1172 Rabbit, to Hash 11174 Rabbits, Care of24 Radishes, Turnip, to Boil	rupts	for Hooping Cougli 2403 Rolts, French, to Make 1022 Rolts, to Make
Quotations, Greek and Latin, to be avoided 219 R Rabbit, Cold, to Dress 1172 Rabbits, to Hash 1174 Rabbits, Care of 2167 Rabbits, to Choose 24 Radishes, Turnip, to Boil	rupts	for Hooping Cougli 2403 Rolls, French, to Make 1022 Rolls, to Make 1023 Roots, Greens, Salads, How to Refresh 1022 Rose Leaves, Uses of 725 Rose Oil, Red 1704 Rose of Refresh 725 Rose wood Furniture, to Polish
Quotations, Greek and Latin, to be avoided 219 R Rabbit, Cold, to Dress., 1172 Rabbit, to Hash 11174 Rabbits, Care of24 Radishes, Turnip, to Boil	rupts	for Hooping Cougli 2403 Rolls, French, to Make 1022 Rolls, to Make
Quotations, Greek and Latin, to be avoided 219 R Rabbit, Cold, to Dress 1172 Rabbits, to Hash 1174 Rabbits, Care of 2167 Rabbits, to Choose 24 Radishes, Turnip, to Boil	rupts	for Hooping Cougli 2403 Rolls, French, to Make 1022 Rolls, to Make 1023 Roots, Greens, Salads, How to Refresh 1022 Rose Leaves, Uses of 725 Rose Oil, Red 1704 Rose of Refresh 725 Rose wood Furniture, to Polish
Quotations, Greek and Latin, to be avoided 219 R Rabbit, Cold, to Dress., 1172 Rabbit, to Hash 1174 Rabbits, Care of 2167 Rabbits, to Choose 24 Radishes, Turnip, to Boil	rupts	for Hooping Cougli 2403 Rolts, French, to Make 1022 Rolts, to Make
Quotations, Greek and Latin, to be avoided 219 R Rabbit, Cold, to Dress 1172 Rabbit, to Hash 2167 Rabbits, Care of 247 Radishes, Turnip, to Boil	rupts	for Hooping Cougli 2403 Rolls, French, to Make 1022 Rolls, to Make 1023 Roots, Greens, Salads, How to Refresh 1022 Rose Leaves, Uses of 725 Rose Oil, Red 1704 Rose of Trees, to Clear from Blight
Quotations, Greek and Latin, to be avoided 219 R Rabbit, Cold, to Dress 1172 Rabbit, to Hash 2167 Rabbits, Care of 247 Radishes, Turnip, to Boil	rupts	for Hooping Cougli 2403 Rolts, French, to Make 1022 Rolts, to Make
Quotations, Greek and Latin, to be avoided 219 R Rabbit, Cold, to Dress 1172 Rabbit, to Hash t 1174 Rabbits, Care of 2167 Rabbits, Care of 2167 Rabbits, to Choose 24 Radishes, Turnip, to Boil 1123 Ragout of Cold Veal 1164 Ragout of Cold Veal 1164 Ragout of Cold Veal 1173 Raged Stitch in Knit- ting, How to make 1854 Raised Stitch in Knit- ting, How to make 1854 Raspberry Vice Cream 2146 Raspberry Vice Gream 2146 Raspberry Water Ize 2148	rupts	for Hooping Cougli 2403 Rolts, French, to Make 1022 Rolts, to Make
Quotations, Greek and Latin, to be avoided 219 R Rabbit, Cold, to Dress 1172 Rabbit, to Hash t 1174 Rabbits, Care of 2167 Rabbits, Care of 2167 Rabbits, to Choose 24 Radishes, Turnip, to Boil 1123 Ragout of Cold Veal 1164 Ragout of Cold Veal 1164 Ragout of Cold Veal 1173 Raged Stitch in Knit- ting, How to make 1854 Raised Stitch in Knit- ting, How to make 1854 Raspberry Vice Cream 2146 Raspberry Vice Gream 2146 Raspberry Water Ize 2148	rupts	for Hooping Cougli 2403 Rolts, French, to Make 1022 Rolts, to Make
Quotations, Greek and Latin, to be avoided 219 R Rabbit, Cold, to Dress., 1172 Rabbit, to Hash	rupts	for Hooping Cougli 2403 Rolts, French, to Make 1022 Rolts, to Make
Quotations, Greek and Latin, to be avoided 219 R Rabbit, Cold, to Dress., 1172 Rabbit, to Hash 1174 Rabbits, Care of 2167 Rabbits, to Choose 24 Radishes, Turnip, to Boil	rupts	for Hooping Cougli 2403 Rolts, French, to Make 1022 Rolts, to Make
Quotations, Greek and Latin, to be avoided 219 R Rabbit, Cold, to Dress 1172 Rabbits, to Hash 1174 Rabbits, Care of 2167 Rabbits, to Choose 24 Radishes, Turnip, to Boil	rupts	for Hooping Cougli 2403 Rolls, French, to Make 1022 Rolls, to Make
Quotations, Greek and Latin, to be avoided 219 R Rabbit, Cold, to Dress 1172 Rabbit, to Hash 1174 Rabbits, Care of 2167 Rabbits, to Choose 24 Radishes, Turnip, to Boil	rupts	for Hooping Cougli 2403 Rolts, French, to Make 1022 Rolts, to Make
Quotations, Greek and Latin, to be avoided 219 R Rabbit, Cold, to Dress 1172 Rabbit, to Hash 1174 Rabbits, Care of 2167 Rabbits, to Choose 24 Radishes, Turnip, to Boil	rupts	for Hooping Cougli 2403 Rolls, French, to Make 1022 Rolls, to Make
Quotations, Greek and Latin, to be avoided 219 R Rabbit, Cold, to Dress 1172 Rabbit, to Hash 1174 Rabbits, Care of 2167 Rabbits, to Choose 24 Radishes, Turnip, to Boil	rupts	for Hooping Cougli 2403 Rolls, French, to Make 1022 Rolls, to Make
Quotations, Greek and Latin, to be avoided 219 R Rabbit, Cold, to Dress., 1172 Rabbit, to Hash 1174 Rabbits, Care of 2167 Rabbits, to Choose 24 Radishes, Turnip, to Boil	rupts	for Hooping Cougli 2403 Rolts, French, to Make 1022 Rolts, to Make
Quotations, Greek and Latin, to be avoided 219 R Rabbit, Cold, to Dress., 1172 Rabbit, to Hash 1174 Rabbits, Care of 2167 Rabbits, to Choose 24 Radishes, Turnip, to Boil	rupts	for Hooping Cougli 2403 Rolts, French, to Make 1022 Rolts, to Make
Quotations, Greek and Latin, to be avoided 219 R Rabbit, Cold, to Dress., 1172 Rabbit, to Hash	rupts	for Hooping Cougli 2403 Rolts, French, to Make 1022 Rolts, to Make
Quotations, Greek and Latin, to be avoided 219 R Rabbit, Cold, to Dress., 1172 Rabbit, to Hash	rupts	for Hooping Cougli 2403 Rolts, French, to Make 1022 Rolts, to Make
Quotations, Greek and Latin, to be avoided 219 R Rabbit, Cold, to Dress., 1172 Rabbit, to Hash 1174 Rabbits, Care of 2167 Rabbits, to Choose 24 Radishes, Turnip, to Boil	rupts	for Hooping Cougli 2403 Rolts, French, to Make 1022 Rolts, to Make
Quotations, Greek and Latin, to be avoided 219 R Rabbit, Cold, to Dress 1172 Rabbit, to Hash 1174 Rabbits, Care of	rupts	for Hooping Cougli 2403 Rolts, French, to Make 1022 Rolts, to Make
Quotations, Greek and Latin, to be avoided 219 R Rabbit, Cold, to Dress., 1172 Rabbit, to Hash 1174 Rabbits, Care of 2167 Rabbits, to Choose 24 Radishes, Turnip, to Boil	rupts	for Hooping Cougli 2403 Rolts, French, to Make 1022 Rolts, to Make

x 1

16	a manufacture and a second sec
Rust on Steel and Iron, to Remedy	Sausages, Oxford O Sausages, Veal Sausages, Worcester 5 Saveloys, to Make
to Remedy	1 Sausages Veal
Duct Sheel Coode to	Causages, Veal
Rust, steel Goods, to	bausages, worcester
Preserve from 414-41	5 Saveloys, to Make
Preserve from 414-41 Rustic Work, Seats for	Scalos, Cure for
Models 238	3 Scalds, Treatment of
Models	6 1317
Ref Calle Hincar Liber 101	
	Scanmony, Uses of Scandal, Live it Down Scarification, Surgical Use of
C. Lancester al incoment	Scandal, Live it Down
S	Scarification, Surgical
	Use of
Sage and Onion Sauce 223	1 Scarlet Fever, Remedy
Bailers Conhors for 110	for
Sailors, Cookery for 113	J IOF.
St. Vitus's Dance 64	
Sal-Ammoniac as a	Schottische
Freezing Mixture 2152	Scones. to Make
Sal-Volatile, Use of 702	Score in Whist 74
Cal Valatila to Dastan	Sootab Davlar Broth
Sal-Volatile to Restore	Scotch Darley Broth
Colours 453	Scoten Brose
Colours	Scotch Fingering Wool
Dressing	Scotch Porridge
Dressing	Scotch Brose Scotch Fingering Wool Scotch Porridge Scotch Punch
Salad Mixture in Verse 1000	Scotch Woodcock
Salad Mixture, in Verse 1268	
Salads, to Choose 1092 Sale of Food and Drugs	Scottish Brogue, Hints
Sale of Food and Drugs	for Correction of
Acts, Extracts from 2747	Scottish Dialect Importance of Cor-
Salivating Gargle 522	Importance of Cor-
Sally Lunn Tea Cakes,	Scouring Bedrooms, Hints about
bally Lumi Ica Canes,	Sacuring Dedageme
10 Diake 1024	Scouring Bedrooms,
to Make 1024 Salmon, to Carve 2642	Hints about
Salmon, to Choose 5	Scouring Boards, Di- rections for
Salt Beef and Pork,	rections for
Stew of 1131	Scouring Drops, for Removing Grease Scratches, Treatment of 2
Stew of	Removing Greece
Mart II and I Doned	Samtahas Treatment of 6
Meat, How to Use 1076 Salt, Mode of Drying for Table	Scratches, Treatment of 2
Salt, Mode of Drying	DUIZDER LITT, USES OF
for Table 474 (xix)	Screw Box
Salted Meat, Treatment	Screw Box Screws and Nails 311-
of, before Boiling 1076	Scrofula, Remedy for
	Scrofulous Ulcerations,
Salts, Preston	Ointmont for
Salts, Preston	Ointment for 2 Scurf, Ointment for 2 Scurf, Treatment of 2
Samphire, to Pickle 1670	Scurt, Untment for 2
Sandwiches, Anchovy 1201	Scurf, Treatment of 2
Sarsaparilla, Decoction	Scurvy, Remedy for
of 2465	Scurvy, Remedy for 1 Sea Pie
of	See Water to Property 2
Sarsaparina, Uses of 100	Sea Water, to riepare 4.
Satin Stitch 1866	bea weeus, to conect
Satin, Embroidery on 1869	and Frepare 2
Satin, to Clean 2721	and Prepare
Satin, White, to Clean 2720	Sedatives, Medical Pro-
Sauce Annie 2025	perties of 8
Sauce, Beef Gravy 2228 Sauce, Chutney 2229 Sauce, Fish	Seidlitz Powders 22
Sauce, Chutney 2229	
Dauce, Unutiley 2225	Self-Praise, Avoidance
Sauce, Fish 2224	of
Sauce, Grill 2226	Selling on Credit, Rea-
Sauce, Grill	sons for
Sance Sage and Onione 2231	Senna and Manna, to
Sauce, Tomato 2227	Render Palatable 20
Sauce, Wow-Wow 2230	Render Palatable 20 Senna Confection 492-4
Dauce, 110w-110W 2200	Sanna Dreportion 492-4
Saucepan, Uses of 1031	Senna, Properties and
Sauce, Tomato	Uses of 7
pare 1190	Uses of
Sausages, Adulteration	Wife, Deed of 15
of 2756	September, Flowers for
of	Food in Season in
Dausages 1180	Compat Decession In
Sausages, Beef	Servant, Deceased, Who
Sausages, Bologna 1185	Servant, Deceased, Who may Claim Wages
Sausages, Bologna 1185 Sausages, Mutton 1188	due to 14

No	No	No.
ron,	Sausages, Oxford 118 Sausages, Veal	6 Servant Incapacitated
37	0 Sausages, Veal 118	9 from Work, Law Re-
, to	Sausages, Worcester 118	7 lating to 1454
414-41	5 Savelovs to Make 119	7 lating to
for	Scalds, Cure for 243	5 out Due Votice : 1461
238	Scalds, Cure for 243 Scalds, Treatment of	5 out Due Notice 1451 Servant, Liability of,
	3 Scalds, Treatment of 1317-131	Servant, Liaonity of,
our 1010	1017-101	
	Scammony, Uses of 74 Scandal, Live it Down 16	o Servant, Medical At-
	Scandal, Live it Down 16	
	Scarification, Surgical	Dility of Employer 1462
	Use of 85	J Servant, Purchases
ce 2231	Scarlet Fever, Remedy	Made by, for Em-
1130) for 63	8 ployer
642	Scent-bag. Lavender 167	7 Servant, Reservation of
8	Schottische	Special Privileges by 1465
2152	Scones, to Make 130 Score in Whist 74 (xi	Special Privileges by 1465 Servant Seduced from
702	Score in Whist 74 (xi)	Employment Em
ore	Scotch Barley Broth 1205	Employment, Em- ployer's Recovery 1467
453	Scotch Brose 1204	Servant, When he may
400	Scotch Brose	Defuse to men he may
of	Sootah Parridge 1903	Refuse to perform
126	Scotch Porridge 1203	Certain Duties 1466
1266	Scotch Punch 2282	Servant Woman, Mar-
rse 1268	Scotch Woodcock 1193	
1092	Scottish Brogue, Hints	ceive her Wages 1461 Servants Disabled by
igs	for Correction of 194	Servants Disabled by
n 2747	Scottish Dialect 170	Sickness, Law Re-
OLL	Importance of Cor-	lating to 1455
	recting	lating to
1024	Scouring Bedrooms,	Wages Claimed by 1463
2642	Hints about 334	Servants' Character,
5	Scouring Boards, Di-	Law Respecting 1470
5 .k,	rections for 399	Servants Hired by the
1131	Scouring Drops, for	Year, Law Relating
1101	Removing Grosse 422	to law Relating
ed 107e	Removing Grease 432 Scratches, Treatment of 2415	Convente III ania 1400, 1407
1076	Serand Tint Transf 900	to
ng 4 (xix)	Scraped Lint, Uses of 802	Loung, Cantion (XXXVI) 4/4
4 (XIX)	Screw Box	Servants in Livery, Spe-
	Screws and Nails 311-312	cial Law Concerning 1452
1076	Scrofula, Remedy for 639	Servants, Menial, Agree-
2466	Scrofulous Ulcerations,	ments with 1445
n 2009	Ointment for 645	Servants, Responsibility
1670	Scurf, Ointment for 2417	of Employers for 1468
7 1201	Scurf, Treatment of 2418	Servants should not
n	Scurvy, Remedy for 640	sleep with Children 2065
2465	Sea Pie 1230	Servants, Special Hi-
760	Sea Water, to Prepare 2458	rings . 1465
1866 1869	Sea Weeds, to Collect	rings
1869	and Prepare 2337	Sesquicarbonate of Am-
2721	Sedative Lotion 530	monia Head of 701
2721 a 2720 2325 2228 2229	Sedative Lotion 530 Sedatives, Medical Pro-	monia, Uses of
2025	perties of 899	Sesquicarbonate of Soda,
2222	perties of	Uses of
6660		Seven Bell Pasty 1245
2229	Self-Praise, Avoidance	Several Colours to Use,
666+ 1	of 2002	in Crochet 1820
2226	Selling on Credit, Rea-	Seville Oranges, Pro-
2223	sons for	perties and Uses of 771
s 2231	Senna and Manna, to	Sewing by Candlelight,
ZZZI	Kender Palatable 2089	Sewing by Candlelight, Hint Respecting
2230	Senna Confection 492-493	(xxxiii) 474
. 1031	Senna, Properties and	Sewing, When best done 451
-	Uses of 738	Shading in Silks in Em-
. 1190	Separation of Man and	broidery 1871
n	Wife, Deed of 1567	Shaking Carpets 456
	September, Flowers for 266	Shalots, to Pickle 1662
1185	Food in Season in 39	Shanks of Mutton for
	Servant, Deceased, Who	
. 1185	may Claim Wages	Sheepskins, Dried, for
. 1188	due to 1458	
and a lot of the second		Hearthrugs 305
LICI	tized by Micros	OTT (R)
3.		

411 3-

No.	No.	No.
Sheets to Mend, 474,	Skin, to Soften 1685 Skittle Pool (Billiards) 2589	Soup (French), Beef to
(xv xxlii)	Skittle Pool (Billiards) 2589	Prepare 1134
Sherbet, to Prepare 2292	Sky, Colour of, a Sign	Soup, Mutton 1132
Chatland Wool 1975	Sky, Colour of, a Sign of the Weather	Soup Postable 1011
Shetland Wool 1875	of the weather	Soup, Portable 1211
Shelves in Tooi Closet,	Skylarks, Care of 2162	Soup, Vegetable 1213 Sour Vermicelli 1212
, 315, 317	Sleep, How to Obtain 1761	Sou: Vermicelli 1212
Shirts, to Mend (xxiii) 474	Sleep of Children, Dura-	Spanish Dance 142
Chasles Walant Maust	tion 9056 9064	Spanish Fly Doisoning
Shocks, Violent, Treat-	tion 2056-2064	Spanish Fly, Poisoning
ment of 1329	Sling for the Arm 834	by, Treatment for 1363
Shoes, Blacking for 2244	Sloe Wine 2763	Spasmodie Disorders,
Shoes, to Clean 2240	Slugs, to Destroy,	Prescription for 651 (12)
Charles to clean	002 0460 0460	Smeeking Competitiv
Shoes, Waterproofing	283, 2468, 2469	Speaking Correctly,
for 2245, 2246	Small Birds, to Stuff 2340	Rules and Hints for 181
Shop, Directions for	Small Birds, to Stuff 2340 Small Pox, Pitting in, to Prevent 583, 586, 2437	Speaking, Errors in 161-168
Shop, Directions for Taking 2598-2609	to Provent 583 586 2437	Correction of 180
Charles The Detter of 0000	Carall Day Day day for CA1	Special Manuface Ti
Shopkeeper, Duties of 2608	Small Pox, Remedy for 641	Special Marriage Li-
Shopkeeping, Useful	Smell of Paint, to	censes 1939
work on 2609	Remove	Speculation, Game of 105
Short Needle, Advan-	Smithfield Haro 22 (viii)	Spelling Hints upon 214
short recure, Auvan-	Smithfield Hare 23 (viii)	Speaking Emons in
tage of 474 (iv)	Smoky Unimney, to	Speaking, Errors in,
Short Whist	Smoky Chimney, to Guard Against	Spirit Polish
Short Whist, Points at 78	Snails, to Destroy 280	Spit, How to Use 1028
Shrimps, to Choose 10	Snails, Traps for 281	Split Stem Stitch in
Charget and Will to 4 70 (1)		Embasidants 1001
Shuffling at Whist 73 (i)	Snipe, to Carve 2676	Embroidery 1901
Sialogogues, Medical	Snipes, to Choose 26	Splints, Substitute for 836
Properties of 900	Soap, Honey, to make 1680	Sponge Cake 2108, 2109
Medicinal Nature of 764	Soap Liniment with	Sponge Cake, Almond 2110
	Spanish Flies 508	Spongo Tomon 2121
Sick Room, Jelly for 2131	Spanish Flies 508	Sponge, Lemon 2121
Sideboard, Utility of 2618	Soapsuds, Economy of 440	Sponge, to Clean 1712
Sifting Powdered Drugs 669	Sociable, How to be 2007	Sponglo-Piline for Poul-
Signature, How to	Society, Conduct in 2013	tices 809
write it 229		Spots from Furniture,
	Society, Introduction	
Signification of Names 970	to, Etiquette of 1925	to Remove 452
Signs of the Weather 962	Soda Cake 2104	Sprains, Homeopathic
Silk, Black, to Revive 2256	Soda, Carbonate of,	Treatment of 956
Silk Embroidery, Stit-	Properties and Uses of 744	Sprains, Reinedy for
bilk Emotordery, But-		oprains, itenicuy for
ches in 1899	Soda Powders, Com-	2422, 2423
Silk Thread, how made 1886	pound 569	Spring Aperients 653
Silk, to Dye 2704, 2710	Soda Water Powders 2293	Square Words 70
Silk, to Remove Grease	Sofa, to Choose 302	Square Crochet De-
	Sola, to Olicost	
Spots from 2261	Sofas, to Clean 384	scribed 1817
Silk, to Restore Colour	Soft Water, to Prepare	Square Netting 1829
of 2257	342, 458	Squils, Uses of 753
Silk, to Revive 2256	Soldering, Neat Mode of 348	Squinting, Remedy for 2389 Squirrels, Care of 2166
Silka Floword to		Squirrels, Care of 2166
Silks, Flowered, to	Soldiers, Cookery for 1130	Squillers, Once Olimin 2100
Clean	Soles, Gutta Percha, to	Stable, Vaseline in the 2328
Silks, to Clean 2/21	Put on 2247	Staining, General Ob-
Sllks, to Renovate 2255	Soles, to Carve 2641	servations on 1413
Silver, Potsoning by 1351	Solitaire, Game of 135	Stains from Books, to
Silver, Poisoning by 1351 Silver, to Clean 409		
Ciliare to Decali	Solution for Preserving	
Sllver, to Remove Ink-	Eggs 1645	Stains from Floors, to
stains from 403	Eggs 1645 Solution of Acetate	Remove 431
Simmering Meat 29 (ii)	of Aminonium, Pro-	Stains from the Hands,
Simplicity and Grace		to Remove 1683
Simplicity and Grace,		
Desirability of 1933	Solution of Chloride of	Stair Carpet, to Sweep 379
Singing, Utility of 1759	Zine, Properties and	Staircase on Fire 1384
Single Crochet Defined 1813	Uses of 781	Stalactites, to Repre-
Single Pool (Billiards) 2586	Soporifics, Medical Pro-	sent in Models 2353
Sinks, to Disinfect 344		Stamp on Envelope,
Sir Roger de Coverley	Sore Throat, Gargle	Where to place 224
Dance Described 156	for 2386	Stamped Agreements
Six Card Crlbhage 89	Sore Throat, Inflamma-	between Landlord
Skeleton Fruits 2331	tory, Remedy for 619	and Tenant 1531
Elelatan Laguna 0220		Stampad Agroomonts
Skeleton Leaves 2330	Sores, Charcoal applied	Stamped Agreements,
Skin Diseases, How	to 1777	Correspondence re-
generally Caused 1721	Soup, Asparagus 1214	specting 1532 Stamped Documents,
Skin, Necessity of Keep-	Soup, Carrot 1215	Stamped Documents.
ing it Clean 010	Soup, Clear Gravy 1210	Importance of 1533
ing it Clean 919		Importance of 1000
Think is	in a les Miliano	6.4 (PS)

-		-
	the second s	No.
5	Soup (French), Beef to Prepare	
à.	Prenare	1134
-	Soup Mutton	1120
	soup, mutton	1132
+	Soup, Portable	1211 1213
2	Soup, Vegetable	1213
421	Sou., Vermicelli	1212
•	Spanish Dance	142
4	Spanish Mar Delegating	144
	opamish Fly, Folsoning	1000
ł	by, Treatment for	1363
43	Spasmodic Disorders,	
	Prescription for 65	(12)
9	Speaking Correctly	- ()
ź	Spasmodic Disorders, Prescription for 65 Speaking Correctly, Rules and Hints for	101
,	Autes and minus for	1 100
	Speaking, Errors in 16 Correction of Special Marriage Li- censes Speculation, Game of	1-168
7	Correction of	180
L	Special Marriage Li-	
	censes	1939
5	Speculation Game of	105
	Swalling Hinta man	214
)	Spelling Hints upon	614
	Speaking, Errors in,	
5	Spirit Polish	2237
5	Speaking, Errors in, Spirit Polish	1028
ĺ	Split Stem Stitch in	
	Embroidery	1901
5000		1001
	Splints, Substitute for	836
	Sponge Cake 2102,	2109
	Sponge Cake, Almond	2110
2	Sponge, Lemon	2121
	Sponge to Clean	1712
	Spongle Diline for Doul	
	Sponge Cake	000
1	tices	809
1	tices Spots from Furniture,	
1	to Remove	452
	Sprains, Homeopathic Treatment of Sprains, Reinedy for 2422,	
	Treatment of	956
	Charles Demade Con	300
1	Sprains, Remedy for	
1	2422,	2423
	Spring Aperients Square Words	653
1	Square Words	70
	Square Crochet De-	
1	scribed	1817
1	Source Notting	1829
1	square Netting	
1	Squils, Uses of	758
	Squinting, Remedy for	2389
1	scribed	2166
1	Stable Vaseline in the	2328
1	Staining General Ob-	
1	servations on	1413
1	Otation former Dealer A.	1410
1	Stains from Books, to Extract	400
1	Extract	436
ł	Stains from Floors, to	
н	Remove	431
ł	Stains from the Hands.	
L	to Remove	1683
	Stain Connet to Success	270
ł	Stair Carpet, to Sweep	379
1	Staircase on Fire	1384
1	Stalactites, to Repre-	-
1		2353
1	Stamp on Envelope,	
1	Where to place	224
1	Stamped Agroom	004
1	stamped Agreements	
1	Stamp on Envelope, Where to place Stamped Agreements between Landlord and Tenant.	
1	and Tenant	1531
1	Stamped Agreements.	
1	Correspondence re-	
1	enocting	1532
I	specting	1000
1	Stamped Doennients,	1600
1	Importance of	1532

Digitized by Microsoft®

No.

Starch, Gum Anable 2742Succedaneum, Tooth- Stopping 2444Starch, Paste Models, to Form 1	form2769Sounds, Errors from.162h, Gum Arabic	change, &c.2769Sounds, Errors frStarch, Gum Arabic.2742Succedaneum, ToStarch, Paste Models,Succedaneum, Toto Form261Succedaneum, ToSteel, Rust on, to RomanSudorific Powersfrom Rust.414, 415Stem Stitch in CrewelSudorific, MedicalWork1939Stem Stitch in Plowers 1900Suffocation from CuStew, Irish, to Prepare 1163Suffocation from CuStew, Irish, to Prepare 1163Suffocation from CuStimulant and TonicSuffocation from CuMixture563Stimulants, General.691Stimulants, Cocal723Stimg of Nettle, Cure for 2432Sulphate of CopperStitneys of Bees andSulphate of CopperYasps, Cure for. 2430Sulphate of Zinc.Stitches, Formation of,Sulphate of Zinc.in Knitting1237Stiches, Formation of,Sulphate of Zinc.Stitches, Formation of,Sulphura celler.Stitches, Formation of,Sulphura of Zinc.Stitches, Formation of,Sulphura celler.Stitches, Stock, Preparation of,Sulphura celler.Stoock, Brown.1223Stone, to Stain.1445Stomachic Mixture	change, &c	change, &c.2769Sounds, Errors from. 162Starch, Faste Models, to Form.2746Starch, Paste Models, to Form.2746Steel, Rust on, to Re- medy270Steel, Rust on, to Re- medy270Steel, Rust on, to Re- medy270Steel Goods, to Preserve from Rust.414, 415Stem Stitch in Crewel200Work.1899Stew, Trish, to Prepare1162Stiffening CanvasWork1918Stimulants, General.501Stimulants, General.502Stimulants, General.502Stimulants, General.502Stimulants, General.502Stimulants, General.502Stimulants, General.502Stimulants, General.502Stimulants, General.502Stimulants, Medical Properties of Copper, Uses of	NO.	NO.
change, &c.2769Sounds, Errors from. 162Starch, Paste Modeis, to Form.2769Soucedaneum, Tooth Stocking Pig, to CarveSteel, Rust on, to Re- medy2816Soucedaneum, Tooth Stocking Pig, to CarveSteel Goods, to Preserve from Rust.414, 415Sudorifice, Medical Pro- perties of Sutfocation from Char- ccal Fumes, to Treat.Work1162Suffocation from Char- ccal Fumes, to Treat.2126Stimulant and Tonic Stimulants, General.Suffocation from Solues414 (stiv- on Boiling	Inge, &c.2769Sounds, Errors from.162h, Gum Arabie.2742Succedaneum, Tooth- Stopping.2442form	change, &c.2769Sounds, Errors in Starch, Paste Models, to Form2769Starch, Paste Models, to Form2361Sucedaneum, Tr Stopping	change, &c.2763Sounds, Errors from. 162tarch, Gum Arabie2742tarch, Paste Models,2742to Form	change, &c.2769Sounds, Errors from. 1te2Starch, Paste Models, to Form.2769Soucedaneum, ToothSteel, Rust on, to Re- medy2616Sucking Pig, to CarveSteel, Rust on, to Re- medy2626, 2633Sudorific, Medical Pro- perties of molling	Stamps for Bills of Ex-	Substitution of Similar
Starek, Paste Models, to Form2361Stocking Pig, to CarveSteel Goods, to Preserve from Rust.370Steel Goods, to Preserve from Rust.370Sudorific, Medical Pro- perties of577Sudorific, Medical Pro- perties of374Work1162Stimulant and Tonic Stimulants, General.513Stimulants, Cocal723Stimulants, Cocal723Stimulants, Medical Pro- perties of162Stimulants, Cocal723Stimulants, Medical Pro- perties of162Stimulants, Medical Pro- perties of162Stimulants, Medical Pro- perties of163Stimulants, Medical Pro- perties of163Stimulants, Medical Pro- perties of163Stimulating Gargle523Stings of Insects, to Treat1367Stiches, Formation of, in Knitting1845Stock, Brown1223, 1224Stock, Brown1223, 1224Stock, Brown1223, 1224Stock, Brown1233Stock, Brown1233Stock, Brown1234Stock, Brown1234Stock, Brown1234Stores, S Blacking for, to Make357Stores, Blacking for, to Bleach357Stores, Blacking for, to Straw Bonnets, to Clean Wark316Starabery Potted Meat, 1222Straw Bonnets, to Clean Work2726Strawberry Ice Crean2726Straw Bonnets, to Clean Work2726Straw Bonnets	h, Paste Models, Form	Stareh, Paste Models, to Form	 Barch, Paste Models, to Form	 Staret, Paste Models, 286 Stoer, Rust on, to Remedy	change, &c 2769	Sounds, Errors from. 162
Starek, Paste Models, to Form2361Stocking Pig, to CarveSteel Goods, to Preserve from Rust.370Steel Goods, to Preserve from Rust.370Sudorific, Medical Pro- perties of577Sudorific, Medical Pro- perties of374Work1162Stimulant and Tonic Stimulants, General.513Stimulants, Cocal723Stimulants, Cocal723Stimulants, Medical Pro- 	h, Paste Models, Form	Stareh, Paste Models, to Form	 Barch, Paste Models, to Form	 Staret, Paste Models, 286 Stoer, Rust on, to Remedy		Succedaneum, Tooth-
to Form	Form2361Succing Fig. to Carveq. Rust on, to lkc- Goods, to PreserveSudorific Powers.577Sudorifics, Medical Pro- perties of Carbon Char- cal Funes, to Treat.572Sutching Fig. to CarveSuffick Powers.577Sutching Fig. to CarveSuffick Dialect169rk1122Suffication from Char- ccal Fumes, to Treat.1222patiable, to Pre- re503Suffication from Char- ccal Fumes, to Treat.1223shant and Tonic563Suffication from NoxiousGases, Treatment for.1383shants, Local723Sugar Biscuits2120alants, Local723Sugar Size of Copper, Uses2120alants, Nature and 	to Form	to Form 286 beel, Rust on, to Re- medy 370 reel Goods, to Preserve from Rust 414, 415 term Stitch in Flowers 1899 term Stitch in Flowers 1899 term Stitch in Flowers 1890 term Stitch in Flowers 1890 term Stitch in Flowers 1890 term Stitch in Flowers 1990 term Stitch in Flowers 1900 fiffening Canvas Work 1918 imulants, General. 621 Mixture 623 Sugar Biecuits 2120 Sugar Biecuits 2120 Sugar Biecuits 2120 Sugar Siecuits 2120 Sugar Siecuits 2120 Sugar Siecuits 2120 Sugar Siecuits 2121 Sulphate of Copper, Uses 6 Sulphate of Zine Eye- 773 Sulphate of Zine Eye- wash	to Form	Sturch Poste Models	Stopping
Steel, Rust on, to Re- medy2005, 2005, 2005, 2005, Steel Goods, to Preserve from Rust	Alust on, to Rec- dy 370 Sudorific Power 2005, 2003 Goods, to Preserve m Rust. 414, 415 Sudorifics, Medical Pro- bits of Dreserve m Rust. 414, 415 Sudorifics, Medical Pro- sudorifics, Medical Pro- suffocation from Noxious Iants, General. 691 Iants, General. 691 Iants, Medical Pro- ties of. 902 Sudorific Powers Sugar Biscuits So f. 691 Ialatts, General. 691 Ialants, Medical Pro- ties of. 902 Sudorific Powers 2024 Sulphate of Copper, Uses of Copper, Uses 2024 Sulphate of Zinc Mather Medical Pro- perties and Uses of . 743 Sulphate of Zinc Eye- wash. 742 Sulphate of Zinc Eye- mound Spirit, Uses of 62 810 Sulphur and Potash Powders 772 Sulphuric Ether, Na- ture and Uses of . 708 Suphuric Ether, Na- ture and Uses of . 709 Sulphuric Ether, Na- ture and Uses of . 704	Steel, Rust on, to Re- medy370Steel Goods, to Preserve from Rust	 Itele, Rust on, 10 RC- read y modely with the second system of the second system of	Steel, Rust on, to Re- medy370Steel Goods, to Preserve from Rust	to Forma 2261	Sucking Pig to Carse
medySteel Goods, to Preserve from RustStedorific Powers600Steel Goods, to Preserve from Rust414, 415Sudorifics, Medical Pro- perties of905Stem Stitch in Crewel1899Suffocation from Char- ccal Fumes, to Treat.902Stew, Jrish, to Prepare 1163Suffocation from Char- ccal Fumes, to Treat.1222Stiffening CanvasWork1918Suffocation from NoiousGases, Treatment for.Stiffening CanvasWork1918Suffocation from NoiousGases, Treatment for.Stimulants, General.691Sugar Biscuits2122Stimulants, General.692Sugar Biscuits2024Stimulants, General.693Sugar Biscuits2024Stimulating Gargle523Sugar Biscuits2024Sting of Nettle, Cure for 2432Sulphate of Copper, Uses of m Knittling1845Sulphate of Zinc773Stiches, Formation of, in Knitting1845Sulphur and Benna Con- fection485Stockings, Worsted and Lamb's wool, to Mend 2244Sulphuric Ether, Na- ture and Uses of709Stone, to Stain.1414Sunpuric Ether, Na- ture and Uses of709Stores, Blacking for, to Make305Superis, Avoidance of 1965Straw Bonnets, to Clean Wark316Suppers, Mites, Lean antick, Treaten316Strawberry Ice Crean Wark2126Sweet Dias, Avoidance of 1965Straw Bonnets, to Clean Work316Sweet Diase, Cold. toStrawberry Ice Crean Work2145Swe	i_y 370Sudorific Powers.577Goods, to PreserveSudorifics, Medical Properties ofSuef Dumplings, HintStitch in CrewelSuef Dumplings, Hintrk1899Stitch in Flowers 1900Suef Pudding, PlainJrish, to Prepare 1162Suffocation from Charcola Funes, to Treat.Palatable, to Pre-Suffocation from NoxiousGases, Treatment for.1328Jant and TonicSugar BiscuitsIalant, General.503Jalants, Local723Jalants, Mature andSuggestions on PersonalJalants, Reeral.502Jalants, Reeral.502Jalants, Reeral.502Jalants, Mature andSulphate of Copper, Usesso f.691Jof Nettle, Cure for 2430, 2431Susp. Gure for.2432Sulphate of Zinc727Sulphate of Zinc728Sulphur and Senna Con- fection.742Sulphur and Senna Con- fection.742Sulphur and Senna Con- fection.742Sulphur and Senna Con- fection.742Sulphura and Senna Con- fection.742Sulphura and Senna Con- fection.742Sulphure Ether, Na- ture and Uses of 709Summer Champagne.223Sunmer Champagne.2242Sunmons, if Disobeyed, consequences of 4542Sunstroke, Treatment for	medy	medy	medy	to Form	Ducking rig, to carre
Steel Goods, to Preserve from Rust	Goods, to Preserve m Rust	Steel Goods, to Preserve from RustSudorlifes, Medical pertices offrom Rust414, 415Stem Stitch in Flowers stem Stitch in Flowers bare193Stem Stitch in Flowers pare193Stew, Plaitable, to Pre- pareSuffocation from C coal Fumes, to T suffocation from N Gases, Treatment Suffocation from N sugger BiscuitsStiffening CanvasWork timulants and Tonic Mixture1162 Sugar BiscuitsMixture563 Sugar BiscuitsStimulants, Cocal - perties of723 Sugar BiscuitsStimulants, Medical Pro- perties of723 Sulphate of Conter ofStimulants, Medical Pro- perties of723 Sulphate of Conter ofStimulants, Core for Stimulants, CarvasWork503 Sulphate of Conter ofStitches, Formation of, in Knitting1845 Sulphur and Senan form Shanks of Mut- toonStock, Brown1223 Sulphur and Senan for Stomachics, MedicalPro- perties ofof, Remedy for Stomachics, MedicalPro- perties of633 Sunburn, Wash for Sunstroke, Treatm for sunstroke, Treatm for sunstroke, Treatm for surgery, DomesticStraw Bonnets, to Bleach2728 Surgery, Domestic Surgers, Dawetry Ice Crean Straw bornets, to Eleach2728 Sweetbread, to Prej Sweetbread, to Prej Sweetbread, to Prej Sweetbread, to PrejSturberry Ice Crean Work191 Sweetbread, to Prej Sweetbread, to PrejSturberry Ice Concer Strawberry Ice Concer2728 Sweetbread, to Prej Sweetbread, to Prej Sweetbread, to Prej	 bel Goods, to Preserve from Rust	Steel Goods, to Preserve from Rust	Stcel, Rust on, to RC-	
from Rust.414, 415perties of905Stem Stitch in Flowers1890Suet Dumplings, Hinton Boiling	m Rust. 414, 415 Stitch in Crewel rk	from Rust	from Rust.414, 415perties of905tem Stitch in Flowers1899Suet Dumplings, Hinton Boiling, 474 (xiv)tem Stitch in Flowers1899Suet Pudding, Plain1222tew, Irish, to Prepare1162Suffocation from Char- ccal Fumes, to Treat.1222infiening CanvasWork1918Gases, Treatment for.1388inmulant, General.691Ging Cake169inmulants, General.691Ging Cake1566inmulants, General.691Ging Cake1566inmulants, General.691Ging Cake1566sugar Biscuits2120Sugar Icing for Wed- ing of Netle, Cure for.2322tings of Bees and Uses of.691691616Vasps, Cure for.2323Sulphate of Zinc.773Sulphate of Zinc.773Sulphate of Zinc.773Sulphate of Zinc.773Sulphate of Zinc.774Suck, Brown1223, 1224Sulphate of Zinc.482Suck, Brown1223, 1224Sulphur and Senna Con- fection.482Sulphur and Senna Con- fection.572Sulphur and Senna Con- fection.709Summons, fi Disobeyed, 	from Rust.414, 415perties of905Stem Stitch in Flowers1899Suet Dumplings, Hinton Boiling		
Stem Stitch in CrewelIsasWork1893Stem Stitch in Flowers1900Stew, Palatable, to Pre- pare1916Stew, Palatable, to Pre- pare1918Stimulant and Tonic513Mitture513Mitture523Stimulants, Local723Stimulants, Local723Stimulants, Mature and Uses of702Stimulants, Mature and Uses of902Stimulants, Mature and Uses of903Stings of Inscits, to Treat1867Stitches, Formation of, in Knitting1845Stock, Proparation of, from Shanks of Mut- to on, to Stain1845Stomachi, Inflammation of, Remedy for903Stone, to Stain1414Stopers of Bottles, to Bleach, to Stain903Straw Bonnets, to Clean Traw Mating, to Clean Wark2722Straw Bonnets, to Clean Wark2724Strawberry Ice Crean Work2725Sturekeny Cockney, Style of191 (vil)Sturekeny Dockney, Style of191 (vil)Sturekeny Dockney, Style of191 (vil)Sturekeny Dockney, Style of191 (vil)Sturekeny Dockney, Style of191 (vil) <td< td=""><td>Stitch in CrewelSuet Dumplings, Hintrk1899rk1890stitch in Flowers1900Jrish, to Prepare1163galatable, to Pre-coal Fumes, to Treat.e1162suffocation from Char-coal Fumes, to Treat.e1162suffocation from Noxiousning CarvasWork 191glant and Tonicsture61cture503suffocation from Noxiousalant and Tonicsture61suffocation from Noxiousalanta, General.alants, Medical Pro-ties of902suffact for Casaso f691of Nettle, Cure for 2432so f1867so f2024sulphate of Zinc Eye-so f1865sulphate of Zinc Eye-so f1865sulphate of Zinc Eye-so f1865sulphur and Penatasulphur and Potashpound Spirit, Uses ofsulphuric Ether, Na-ture and Uses ofmiss, Worsted andth's wool, to Mend 2264sulphuric Ether, Na-ture and Uses ofachic Mixtureformiss oftes ofsulphuric Ether, Na-ture and Uses ofsulphuric Ether, Na-ture</td><td>Stem Stitch in CrewelIsour Dumplings, JWork1989Stem Stitch in Flowers1900Stew, Platable, to PrepareSuffication from Cparecoal Fumes, to Tremes, to TMixture1162Stimulant, Cotion563Stimulants, Local723Stimulants, Coeneral691Stimulants, Coeneral691Stimulants, Mature and502Stimulants, Mature and502Stimulants, Mature and502Stimulants, Mature andSulphate of CopperUses of.691Stimulants, Mature andSulphate of CopperUses of.691Stimulants, Mature andSulphate of CopperUses of.691Stimulants, Mature andSulphate of CopperStimgs of Insects, toSulphate of ZincTreat1367Stitches, Formation of, from Shanks of Mut-503Stock, Preparation of, from Shanks of Mut-503Stonachics, Medical Pro- perties of603Stonach, Inflammation of, Remedy for.618Straw Bonnets, to Call2024Straw Bonnets, to Call2035Stravberry Ice Cream2105Strawberry Ice Crea</td><td>tem Stitch in Flower 1899 Work</td><td>Stem Stitch in CrewelSuet Dumplings, HintWork1893Stem Stitch in Flowers1900Stew, Palatable, to Pre- parte1162Jame1162Stimulant and Tonic533Stimulant and Tonic533Minulants, Genral.691Mixture723Stimulants, Local723Stimulants, Medical Pro- pertiesof.902Stimulants, Medical Pro- pertiesof.902Stimulants, Mature and Uses of902Stimulants, Mature and Uses of902Sting of Nettle, Cure for 2430, 2431Sulphate of Zinc Sulphate Sindelia Powders728Stock, Preparation of, from Shanks of Mut- to Stores, Blacking for, to Strav Bonnets, to Clean Starw Bonnets, to Clean Wark728Stravberry Ice Cream Stravberry Ice Cream Work728Stravberry Ice Cream Work7278Sturberry Ice Cream Stufing Birds, Quadru- peds, &co.723Sturberry Ice Cream Work7245Sturberry Ice Cream Work7245Sturberry Ice Cream Work<t< td=""><td>Steel Goods, to Preserve</td><td></td></t<></br></td></td<>	Stitch in CrewelSuet Dumplings, Hintrk1899rk1890stitch in Flowers1900Jrish, to Prepare1163galatable, to Pre-coal Fumes, to Treat.e1162suffocation from Char-coal Fumes, to Treat.e1162suffocation from Noxiousning CarvasWork 191glant and Tonicsture61cture503suffocation from Noxiousalant and Tonicsture61suffocation from Noxiousalanta, General.alants, Medical Pro-ties of902suffact for Casaso f691of Nettle, Cure for 2432so f1867so f2024sulphate of Zinc Eye-so f1865sulphate of Zinc Eye-so f1865sulphate of Zinc Eye-so f1865sulphur and Penatasulphur and Potashpound Spirit, Uses ofsulphuric Ether, Na-ture and Uses ofmiss, Worsted andth's wool, to Mend 2264sulphuric Ether, Na-ture and Uses ofachic Mixtureformiss oftes ofsulphuric Ether, Na-ture and Uses ofsulphuric Ether, Na-ture	Stem Stitch in CrewelIsour Dumplings, JWork1989Stem Stitch in Flowers1900Stew, Platable, to PrepareSuffication from Cparecoal Fumes, to Tremes, to TMixture1162Stimulant, Cotion563Stimulants, Local723Stimulants, Coeneral691Stimulants, Coeneral691Stimulants, Mature and502Stimulants, Mature and502Stimulants, Mature and502Stimulants, Mature andSulphate of CopperUses of.691Stimulants, Mature andSulphate of CopperUses of.691Stimulants, Mature andSulphate of CopperUses of.691Stimulants, Mature andSulphate of CopperStimgs of Insects, toSulphate of ZincTreat1367Stitches, Formation of, from Shanks of Mut-503Stock, Preparation of, from Shanks of Mut-503Stonachics, Medical Pro- perties of603Stonach, Inflammation of, Remedy for.618Straw Bonnets, to Call2024Straw Bonnets, to Call2035Stravberry Ice Cream2105Strawberry Ice Crea	tem Stitch in Flower 1899 Work	Stem Stitch in CrewelSuet Dumplings, HintWork1893Stem Stitch in Flowers1900Stew, Palatable, to Pre- parte1162Jame1162Stimulant and Tonic533Stimulant and Tonic533Minulants, Genral.691Mixture723Stimulants, Local723Stimulants, Medical Pro- pertiesof.902Stimulants, Medical Pro- pertiesof.902Stimulants, Mature and 	Steel Goods, to Preserve	
Stem Stitch in CrewelSuff Stem Stitch in Flowers1899Stem Stitch in Flowers1600Stew, Palatable, to Prepare1163Stew, Palatable, to Prepare1162Stiffening CanvasWork1918Stimulant and Tonic563Mixture563Mixture563Stimulants, Local723Stimulants, Local723Stimulants, Local723Stimulants, Mature and691Uses of.902Stimulants, Mature and691Uses of.902Stimulants, Mature and691Uses of.902Stimulants, Mature and691Uses of.902Stimulants, Mature and691Uses of.903Stings of Insects, to703Stock, Brown1245Stock, Brown1245Stock, Brown1242Stomachic, Mitting1445Stomachic Mixture543Stone, to Stain	Stitch in CrewelSuet Dumplings, Hintrk189ykStitch in Flowers 1800Stitch in Flowers 1800ykSuffocation from Char- coal Fumes, to Treat. 1372ge1162suffocation from Noxiousning CarvasWork 1911gtantable, Carlstes of691ulant Lotion532suffocation from Noxiousnantas, General.esot691ulants, Nature andgs of692so for Insects, toso for Insects, toso for Insects, toso for Insects, toy, Browny, Browny, Branks of Mit- abis wool, to Mendyo Stain.yo Stain. <tr< td=""><td>Stem Stitch in CrewelSuet Dumplings, JWork1899Stem Stitch in Flowers900Stew, Platable, to Prepare1163Stew, Platable, to Prepare1163Stiffening CanvasWork1918Stimulant and TonicSuffocation from NoStiffening CanvasWork1918Stimulant and TonicSugar SiccuitsMixture563Stimulant and TonicSugar SiccuitsMixture523Stimulants, General.902Stimulants, Local723Stimulants, Medical Properties of601Stings of Dees andSulphate of CopperStings of Insects, toSulphate of ZincTreat1267Stock, Brown1223Stock, Preparation of,Sulphura and PoStock, Preparation of,Sulphura Cher, 613Stomachic Mixture643Stomachic Mixture643Stone, to Stain1445Stores, Blacking for, toSun, Warmth of,Straw Bonnets, to Clean 2726Suppers of Sulles, toLosen2728Straw Bonnets, to Clean 2726Superiority, IntellecStrawberry Vac Crean2726Strawberry Vac Crean2726</td><td>tem Stitch in Frewer Work</td><td>Stem Stitch in CrewelSuet Dumplings, HintWork1899Stem Stitch in Flowers 1900Suet Pudding, Plain. 1222Stew, Palatable, to Pre- pare1165Stimulant and TonicGases, Treatment for. 1338Stimulant and TonicSuffocation from Char- coal Fumes, to Treat. 1372Mixture563Stimulants, General</td><td>from Rust 414, 415</td><td>perties of 905</td></tr<>	Stem Stitch in CrewelSuet Dumplings, JWork1899Stem Stitch in Flowers900Stew, Platable, to Prepare1163Stew, Platable, to Prepare1163Stiffening CanvasWork1918Stimulant and TonicSuffocation from NoStiffening CanvasWork1918Stimulant and TonicSugar SiccuitsMixture563Stimulant and TonicSugar SiccuitsMixture523Stimulants, General.902Stimulants, Local723Stimulants, Medical Properties of601Stings of Dees andSulphate of CopperStings of Insects, toSulphate of ZincTreat1267Stock, Brown1223Stock, Preparation of,Sulphura and PoStock, Preparation of,Sulphura Cher, 613Stomachic Mixture643Stomachic Mixture643Stone, to Stain1445Stores, Blacking for, toSun, Warmth of,Straw Bonnets, to Clean 2726Suppers of Sulles, toLosen2728Straw Bonnets, to Clean 2726Superiority, IntellecStrawberry Vac Crean2726Strawberry Vac Crean2726	tem Stitch in Frewer Work	Stem Stitch in CrewelSuet Dumplings, HintWork1899Stem Stitch in Flowers 1900Suet Pudding, Plain. 1222Stew, Palatable, to Pre- pare1165Stimulant and TonicGases, Treatment for. 1338Stimulant and TonicSuffocation from Char- coal Fumes, to Treat. 1372Mixture563Stimulants, General	from Rust 414, 415	perties of 905
Work	rk for Bolling474 (xiv) Stitch in Flowers 1809 Alting and Tonic Cal Funds, to Prepare 1163 Suffocation from Char- ccal Funds, to Treat. 1372 Suffocation from Noxious Gases, Treatment for .1383 Suffocation from Noxious Gases, Treatment for .1383 Suffocation from Noxious Gases, Treatment for .1383 Suffocation from Char- ccal Funds, to State Suffocation from Noxious Gases, Treatment for .1383 Suffocation from Noxious Sugar Biccuits	Work1899on BoilingStem Stitch in Flowers1600Stew, Irish, to Prepare1163Stew, Irish, to Prepare1163Stew, Irish, to Prepare1163Stew, Irish, to Prepare1162Stiffening CanvasWork1918Stiffening CanvasWork1918Stimulant and TonicSufford DialectMixture563Sugar BiscuitsSugar BiscuitsMixture563Sugar BiscuitsSugar BiscuitsStimulants, Ceneral.691Stimulants, Nature andSulphate of Potash, perties and UsesUses of.691Stimulants, Carefor.2432Stings of Insects, toSulphate of ZincTreat1367Stitches, Formation of, in Knitting1445Stock, Preparation of, from Shanks of Mut- tton1445Stopers of Bottles, to203Stomachics, Medical Pro- perties of203Stomachics, Medical Pro- perties of203Stomachics, Medical Pro- perties of203Stomachics, Medical Pro- perties of203Straw Bonnets, to Cean203Straw Bonnets, to Cean203Straw Bonnets, to Cean203Straw Bonnets, to Cean203Strawberry Ice Crean2147Straw bornets, to Cean204Strawberry Ice Crean2147Straburg Potted Meat.222Straw Bonnets, to Cean204Straburg Potted Meat.222Strawberry Ice Crean	Work1899on Bolling	Work1899on Bolling		Suet Dumplings, Hint
Stem Stitch in Flowers 1900Suffocation from Char- cal Fumes, to Treat. 1372Stew, Jrish, to Prepare 1163Suffocation from Char- cal Fumes, to Treat. 1372Stimulant and TonicSuffocation from NoviousMixture633Stimulants, General691Sugar BiscuitsStimulants, Cocal723Stimulants, Cocal702Stimulants, Cocal702Stimulants, General691Sugar BiscuitsStimulants, Medical Properties of902Stimg of Nettle, Cure for 2432Sugar BiscuitsStings of Bees and903Wasps, Cure for 2430, 2431Sulphate of Copper, Uses ofStitches, Formation of, in Knitting12645Stock, Brown1223, 1224Stock, Brown1223, 1224Stock, Brown1223, 1224Stock, Preparation of, in Knitting1645Stomachic Mixture567Stomachics, Medical Properties of900Stomachic Mixture567Stomachics, Medical Properties of903Stomachics, Medical Properties of903Stomachics, Medical Properties of903Stores, Blacking for, to305Make305Straw Bonnets, to Clean327Straw Bonnets, to Clean327Straw Bonnets, to Clean327Straw Bonnets, to Clean327Strawberry Ice Crean2145Strawberry Ice Crean2145Strawberry Ice Crean2145Strawberry Ice Crean2145Strewberry Ice Crean314<	Stitch in Flowers 1900Surf Pudding, Plain	Stem Stitch in Flowers 1900 Suet Pudding, Plai Stew, Irish, to Prepare 1163 Suffocation from C. pare	tem Stitch in Flowers 1800 suff oation from Char- coal Funnes, to Treat. 1372 Suffocation from Char- coal Funnes, to Treat. 1372 Suffocation from Noxious Gases, Treatment for. 1338 Suffolk Dialect	Stem Stick in Flowers 1900Surf Pudding, Plain 1282Stew, Irish, to Prepare 1163Suffocation from Char- coal Fumes, to Treat. 1372Stiffening CanvasWork 1918Gases, Treatment for. 1338Stimulant and TonicSuffocation from NoviousMixture563Stimulants, General. 691Sugar BiscuitsStimulants, General. 691Sugar BiscuitsStimulants, Medical Propertiesof902Stimulants, Nature and902Stimulants, Nettle, Cure for 2432Sugar BiscuitsSting of Nettle, Cure for 2432Sulphate of Coper, Uses ofStings of Bees andSulphate of Zine Eye- wash.Wasps, Cure for . 2430, 2431Sulphate of Zine Eye- wash.Stiches, Formation of, in Knitting1223, 1224Stock, Brown1223, 1224Stock, Preparation of, from Shanks of Mut ton618Stomachic Mixture518Stomachic, Medical Pro- perties of618Stomes, Stain1414Stopers, Stain1414Stopers, Blacking for, to Bleach327Straw Bonnets, to Clean Straw Bonnets, to Clean Straw Bonnets, to Clean Stuthing, Clean Straw Bonnets, to Clean Stuthing Canvas324Sturaw Bonnets, to Clean Straw Bornets, to Clean Straw Bornets, to Clean Straw Bird, Stude, Canvas324Sturaw Bornets, to Clean Straw Bird, Stude, Canvas Work233Sturber Jee Crean Work191 (vi)Sturber Jee Convers, Straw Bird, Stude, Canvas Work323Sturbal Char, Sturbal Charles, Convers, Sturbal	1000 IV. 1000	on Boiling
Stew, Platable, to PrepareSufficient Coal Fumes, to Treat. 1372pareccal Fumes, to Treat. 1372Stiffening Canvas Work 1918Sufficient for. 1338Stimulant and TonicSufficient for. 1338MitturefileMixturefileMixturefileMixturefileMinulants, Local723Stimulants, Medical Properties of.fileperties of.fileStimulants, Nature andSuggest loing for Wed-Uses of.fileStimulants, Nature andSuggest loing for Wed-Uses of.fileStimulants, Nature andSuggest loins on PersonalUses of.fileStimulants, Sature andSuggest loins on PersonalUses of.fileStimulants, Nature andSuggest loins on PersonalWasps, Cure for. 2430, 2431Sulphate of ZincStitches, Formation of,fileStock, Proparation of,for.from Shanks of Mut-for.tonfor.Make305Stone, to Stain.fileJone, to Stain.fileJones, Marks of Mut-for.toosen.375Stores, Blacking for, toSuppers of Bottles, toMake396Strawberry Ice Cream. 2125Strawberry Ice Cream. 2126Strawberry Ice Cream. 2126Strawberry Ice Cream.Sturberdy Water Lee.Work191 (vil)Sturberdy Red, QanurSturberdy Red, QanuarSturberdy	, Irish, to Prepare 1163 Sulfocation from Unar- colar Lines, to Pre- e	Stew, Pish, to Prepare 1163 Suffication from C pare ccal Fumes, to T Stiffening CanvasWork 1918 Suffication from N. Stiffening CanvasWork 1918 Suffication from N. Mixture and Tonic Suffication from N. Mixture and Tonic Sugar Biscuits Mixture and Tonic Sugar Biscuits Mixture and Tonic Sugar Biscuits Stimulants, Ceneral. 691 Stimulants, Medical Properties of	tew, Jaitable, to Prepare 1163 pare	Stew, Platable, to PrepareSufficition from Char- coal Fumes, to Treat. 1372pare1162Stiffening CanvasWork 1918Suffocation from NoxiousStimulant and Tonic Mixture663Mitutue663Mitutue663Stimulants, General691Stimulants, Medical Properties of723Stimulants, Nature and Uses of723Stimulants, Nature and Uses of723Stimulants, Nature and Uses of723Stimg of Nettle, Cure for 2430, 2431Sulphate of Copper, Uses ofStitches, Formation of, in Knitting724Stock, Brown1223, 122Stock, Brown1223, 122Stock, Brown1233Stock, Brown1233Stock, Brown2242Stock, Brown2242Stomachics, Medical Properties of903Stock, Brown2242Stomachics, Medical Properties of903Stores, Blacking for, to903Make305Straw Bonnets, to Clean2728Straw Bonnets, to Clean2728Straw Bonnets, to Clean2728Straw Bornets, to Clean2728Straw berry Ice Crean2145Sturberry Ice Crean2728Sturberry Ice Crean2728Sturberry Ice Crean2728Sturberry Ice Crean2728Sturberry Ice Crean2728Sturberry Ice Crean2728Sturberry Ice Crean2726Sturbery Ice Crean2726Sturbery Ice Cr	Stem Stitch in Flowers 1900	Suet Pudding Plain 1282
pare1162Suffection from NoxiousStiffening CanvasWork 1918Stimulant and TonicGases, Treatment for. 1338Minulant Lotion532Sugar Icing for Wed-Minulants, Local723Suggestions on PersonalStimulants, Mature and902Suggestions on PersonalUses of.902Suggestions on PersonalWasps, Cure for. 2430, 2431Sulphate of Copper, UsesStings of Insects, to903Treat1867Stitches, Formation of,1845Stitches, Formation of,1845Stock, Preparation of,1845Stock, Preparation of,903Stone, to Stain.1414Stopers of Bottles, to903Stone, to Stain.1414Stopers, Blacking for, to903Straw Bonnets, to Eleash2722Straw Bonnets, to Eleash2725Straw Bonnets, to Clean2726Straw Bonnets, to Eleash2726Strawberry Ice Crean2726Strawberry Ice Crean2726Sturavberry Ice Crean	e	pare	pare1162Suffocation from Noxiousiffening Canvas Work1918Gases, Treatmont for. 1338imulant and TonicGases, Treatmont for. 1338imulant Lotion532Sugar Biscuitsimulants, Local723Suggestions on Personalimulants, Medical Properties of902Mianners, How to bePerties of902Sulphate of Copper, Usesimulants, Nature andSulphate of Copper, UsesUses of691Sulphate of Copper, Usesimg of Nettle, Cure for 2432Sulphate of ZincWasps, Cure for . 2430, 2431Sulphate of ZincWasps, Cure for . 2430, 2431Sulphate of Zincitches, Formation of,1845itches, Formation of,1845itches in Canvas Work 1911Powderscock, Brown1223, 1224sulphur and Potash706cock, Brown1223, 1224sulphuric Ether, Na-too618Lamb's wool, to Mend 2264omachi, Inflammationof, Remedy for613omachis, MedicalPro-perties of903one, to Stain1414opers of Bottles, toDosen2728Rieach2728Raberry Water Lee2728Minor738Supers, My Wife's284Supers, My Wife's284Supers, My Wife's284Supers, My Wife's284Supers, My Wife's284Supers, My Wife's284Supers, My Wife's284<	pare1162Suffcening CanvasWork1918Stimulant and TonicGases, Treatment for. 1338Stimulanta and TonicGases, Treatment for. 1338Minulant Lotion532Stimulants, General	Stam Inich to Dropano 1162	Sufforation from Char.
pare1162Suffection from NoxiousStiffening CanvasWork 1918Stimulant and TonicGases, Treatment for. 1338Minulant Lotion532Sugar Icing for Wed-Minulants, Local723Suggestions on PersonalStimulants, Mature and902Suggestions on PersonalUses of.902Suggestions on PersonalWasps, Cure for. 2430, 2431Sulphate of Copper, UsesStings of Insects, to903Treat1867Stitches, Formation of,1845Stitches, Formation of,1845Stock, Preparation of,1845Stock, Preparation of,903Stone, to Stain.1414Stopers of Bottles, to903Stone, to Stain.1414Stopers, Blacking for, to903Straw Bonnets, to Eleash2722Straw Bonnets, to Eleash2725Straw Bonnets, to Clean2726Straw Bonnets, to Eleash2726Strawberry Ice Crean2726Strawberry Ice Crean2726Sturavberry Ice Crean	e	pare	pare1162Suffocation from Noxiousiffening Canvas Work1918Gases, Treatmont for. 1338imulant and TonicGases, Treatmont for. 1338imulant Lotion532Sugar Biscuitsimulants, Local723Suggestions on Personalimulants, Medical Properties of902Mianners, How to bePerties of902Sulphate of Copper, Usesimulants, Nature andSulphate of Copper, UsesUses of691Sulphate of Copper, Usesimg of Nettle, Cure for 2432Sulphate of ZincWasps, Cure for . 2430, 2431Sulphate of ZincWasps, Cure for . 2430, 2431Sulphate of Zincitches, Formation of,1845itches, Formation of,1845itches in Canvas Work 1911Powderscock, Brown1223, 1224sulphur and Potash706cock, Brown1223, 1224sulphuric Ether, Na-too618Lamb's wool, to Mend 2264omachi, Inflammationof, Remedy for613omachis, MedicalPro-perties of903one, to Stain1414opers of Bottles, toDosen2728Rieach2728Raberry Water Lee2728Minor738Supers, My Wife's284Supers, My Wife's284Supers, My Wife's284Supers, My Wife's284Supers, My Wife's284Supers, My Wife's284Supers, My Wife's284<	pare1162Suffcening CanvasWork1918Stimulant and TonicGases, Treatment for. 1338Stimulanta and TonicGases, Treatment for. 1338Minulant Lotion532Stimulants, General	Stew, Irish, to Frepare 1100	Sunocation noti Chart 1979
Stiffening CanvasWork 1918Gases, Treatment for. 1333Stimulants and TonicSuffolk Dialect166Mixture563Suffolk Dialect186Stimulants, General 521Sugar Biscuits2120Stimulants, General 522Sugar Sizelits2120Stimulants, Medical Properties of691Manners, How to beSting of Nettle, Cure for 2432Sulphate of Copper, Uses671Stings of Bees and692Sulphate of Zinc773Stings of Insects, to774Sulphate of Zinc773Stitches, Formation of, in Knitting1845Sulphate of Zinc774Stock, Brown1223, 1224Sulphate of Zinc784Stock, Brown1223, 1224Sulphur and Senna Con- from Shanks of Mut- ton455Sulphur and PotashStock, Brown1223, 1224Sulphur E Ether, Na- Summons if Disobeyed, Consequences of693Stores, Stain1414Sunpers, My Wiels1239Stores, Blacking for, to Make396Sunstroke, Treatment for1339Straw Bonnets, to Clean3272Suppers of Nails ard Surgical Operations, Minor314Straw Bonnets, to Clean32726SweetDise, Noida, toStraw Bornets, to Clean2726SweetDise, Cold. toStrawberry Ice Cream2145SweetDrad, co PrepareStrawberry Ice Cream2145SweetDrad, co PrepareStrawberry Ice Cream2145SweetDrad, co PrepareSturble Birds, QuadruSweetDrad, co PrepareWork	ning CanvasWork 1918 dant and Tonic the function for the second	Stiffening CanvasWork 1918Gases, TreatmentStimulant and TonicSuffolk DialectMixtureStiffolk DialectYimulants, General.GyiStimulants, Cocal723Stimulants, Local723Stimulants, Medical Properties of902Perties of.691Stimulants, Nature and902Stimulants, Nature and902Stimulating Gargle523Stings of Bees andSulphate of CopperWasps, Care for. 2430, 2431Sulphate of Zinc.Stiches, Formation of,1367in Knitting1345Stock, Breyantion of,Sulphur and Sennafrom Shanks of Mut903ton61Stomachie, Mixture.564Stomachie, Mixture.564Stomachie, Infammation61of, Remedy for.618Stone, to Stain.1414Stopers of Bottles, to305Jaraw Bonnets, to305Strawberry lee Gream, 2125Strawberry Water Lee.2176Strawberry Water Lee.2177Strawberry Water Lee.2176Sturke, Decka, K.1910Sturke, Decka, K.1910Sturke, Canvas904Sturke, Canvas904Sturke, Decka, K.1910Store Lock Canvas904Straw Bonnets, to Cleam 2726Strawberry Lee Gream, 2145Sturke Meds, Canvas904Work1910Sturbel Bileds, Quadru-Work1910Sturbele	Interning CarvasWork 1918Gases, Treatment for. 1338imulant and TonicGases, Treatment for. 1338imulants, and TonicGases, Treatment for. 1338imulants, General.Gases, Treatment for. 1338imulants, General.Gases, Treatment for. 1338imulants, General.Gases, Treatment for. 1338imulants, Local.723imulants, Medical Properties of.902imulants, Nature and902imus of Fees and902imus of Insects, to903Treat1367itches, Formation of,1367ink Sitches in CarvasWork 1911Powdersock, Brown1223, 1224sulphate of Zinc Eye-wash, CurvasWork 1911ock, Preparation of,from Shanks of Mut-ton467omach, Infammationomach, Infammationore, Blacking for, toMake202supers, My Wife's.Bleach2728raw Bonnets, toBleach2728Supers, My Wife's.Bleach2728raw bornets, toBleach2728work1914work2047sweet Dishes, Cold.ortechnally of Cleanraw bornets, toBleach2728Style of2147sweet Dishes, Cold.ortechnally of Cleanraw bornets, toBleach2147reading for, ColdWork2147sweet Dishes, Cold.reader for cocened <td>Stiffening CanvasWork 1918Gases, Treatment for. 1338Stimulant and TonicSuffolk Dialect169Mixture563Sugar Biscuits2120Jtimulants, General</td> <td>Stew, Palataole, to Fre-</td> <td>coal Fumes, to Treat. 1512</td>	Stiffening CanvasWork 1918Gases, Treatment for. 1338Stimulant and TonicSuffolk Dialect169Mixture563Sugar Biscuits2120Jtimulants, General	Stew, Palataole, to Fre-	coal Fumes, to Treat. 1512
MixtureDigar Biscuits212Stimulants, General	tture	MixtureBisMixture563Stimulants, Ceneral.691Stimulants, Local.723Stimulants, Medical Properties of.Suggestions on Pereperties of.902Stimulants, Nature andSulphate of CopperUses of.691Stimulants, Matter andSulphate of Potash, Sulphate of CopperStimulating Gargle523Stimg of Nettle, Cure for 2432Sulphate of Potash, Sulphate of ZincStimulating Gargle523Stings of Insects, to Treat1367Treat1367Stitches, Formation of, in Knitting1845Stock, Brown1223, 1224Stock, Brown1223, 1224Store, to Stain.414Stoppers of Bottles, to Stomachics, Medical Proget903Straw Bonnets, to Bleach2728Straw Bonnets, to Clean 2726Surgery, DomesticStraw Bonnets, to Clean 2726Swearing, Avoidane 	Mixture 563 Sugar loing for Wed- ding Cake 2120 imulants, General	MixtureSugar Ling for WedStimulants, General		
MixtureDigar Biscuits212Stimulants, General	tture	MixtureBisMixture563Stimulants, Ceneral.691Stimulants, Local.723Stimulants, Medical Properties of.Suggestions on Pereperties of.902Stimulants, Nature andSulphate of CopperUses of.691Stimulants, Matter andSulphate of Potash, Sulphate of CopperStimulating Gargle523Stimg of Nettle, Cure for 2432Sulphate of Potash, Sulphate of ZincStimulating Gargle523Stings of Insects, to Treat1367Treat1367Stitches, Formation of, 	Mixture 563 Sugar loing for Wed- ding Cake 2120 imulants, General	MixtureSugar Ling for WedStimulants, General	Stiffening CanvasWork 1918	Gases, Treatment for. 1338
MixtureDigar Biscuits212Stimulants, General	tture	MixtureBisMixture563Stimulants, Ceneral.691Stimulants, Local.723Stimulants, Medical Properties of.Suggestions on Pereperties of.902Stimulants, Nature andSulphate of CopperUses of.691Stimulants, Matter andSulphate of Potash, Sulphate of CopperStimulating Gargle523Stimg of Nettle, Cure for 2432Sulphate of Potash, Sulphate of ZincStimulating Gargle523Stings of Insects, to Treat1367Treat1367Stitches, Formation of, 	Mixture 563 Sugar loing for Wed- ding Cake 2120 imulants, General	MixtureSugar Ling for WedStimulants, General	Stimulant and Tonic	Suffolk Dialect 169
Himulants Lotion522Sugar Icing for Wed-Stimulants, General.691Stimulants, Local723Stimulants, Local723Stimulants, Nature and902Stimulating Gargle523Sting of Nettle, Cure for 2432Sulphate of Copper, UsesSting of Nettle, Cure for 2432Sulphate of ZincStings of Bees and902Wasps, Cure for 2430, 2431Sulphate of ZincStings of Insects, to727Treat104Stickes, Formation of,106in Knitting1245Stock, Brown1223, 1224Stock, Ryewn1223, 1224Stock, Syworsted and1445Stomachic Mixture667Stomachic Mixture677Stomachic Mixture678Stomachic Mixture678Stomachic Mixture678Stomachic Mixture678Stomachic Mixture679Stores, Blacking for, to305Make305Straw Bonnets, to Clean2726Straw Bonnets, to Clean2726Straw Bonnets, to Clean2726Straw Bonnets, to Clean2726Strawberry Ice Cream2145Strawberry Ice Cream2146Strawberry Ice Cream2147Streekery Mater Ice2147Streekery Deckney,Style ofStubele Birds, Guara796Strawberry Ice Cream2145Strawberry Ice Cream2145Streekery Deckney,511Stutekery Cokney,	alanta Lotion 532 Sugar Icing for Wed- Jants, General	Minulants, Joeal Sigar Leing for V Stimulants, General. 691 Stimulants, Medical Properties of Suggestions on Permission of the stimulating Gargle Suggestions on Permission of the stimulating Gargle Stimulating Gargle 523 Stimulating Gargle 523 Stimoulating Gargle 523 Stimg of Dees and Sulphate of Copper Treat Sulphate of Zine Stickes, Formation of, in Knitting 1367 Stickes, Tormation of, from Shanks of Mutton Sulphur and Po Stock, Brown 1223, 1224 Stock, Preparation of, from Shanks of Mutton Sulphuric Ether, Consequences of Summer Champag Stomachic Mixture	 imulants, General	Himulant Lotion522Sugar Icing for Wed- ding Cake1956Stimulants, General.691Sugestions on Personal1956Stimulants, Medical Pro- perties of902Sugestions on Personal1956Stimulants, Nature and Uses of902Sughate of Copper, Uses of2024Sting of Nettle, Cure for 2432Sulphate of Potash, Pro- perties and Uses of783Stickes, Formation of, ton901Sulphate of Zinc Eye- 	Mixture 563	Bugar Biscuits
Stimulants, Jocal723Stimulants, Local723Stimulants, Mature andSuggestions on PersonalUses of	 Ininits, Joreneral. 1991 Ininits, Joreal	Stimulants, Jocal723Stimulants, Local723Stimulants, Mature andSuggestions on Per- Manners, How t RegardedUses of	annulants, Veneral	Stimulants, Veneral723Stimulants, Local723Stimulants, Mature and723Uses of.902Stimulants, Nature and902Uses of.902Stimulants, Nature and902Uses of.903Stimulants, Nature and903Uses of.903Stimulants, Nature and903Uses of.903Stimulants, Nature and903Stimulants, Nature and903Stimulants, Nature and903Stimulants, Nature and903Stimulants, Nature and903Stimulants, Nature and903Stock, Brown1232, 1224Stock, Brown1232, 1224Stock, Brown1232, 1224Stock, Preparation of, from Shanks of Mut- ton903Stock, Preparation of, from Shanks of Mut- ton903Stone, to Stain903Stone, to Stain903Stone, to Stain903Straw Bonnets, to Eleach2728Straw Bonnets, to Straw Bornets, to Clean2728Straw Bonnets, to Straw Bornets, to Clean2728Strawberry Ice Crean2145Strawberry Ice Crean2145Strawberry Ice Crean2145Strawberry Ice Crean2145Strawberry Ice Crean2145Sturbery Ice Crean1916Sturbery Ice Crean1917Sturbery Ice Crean1917Sturbery Ice Crean1917Sturbery Ice Crean1916Sturbery Ic	timulant Lotion 532	Sugar Icing for Wed.
perties of	ties of	perties of	perties of	perties of.902Regarded202Uses of.202Sulphate of Copper,UsesSting of Nettle, Cure for 2432Sulphate of Potash, Pro-Stings of Dees andSulphate of Zinc72Stings of Insects, to1367Stitches, Formation of,1367Stitches, Formation of,1845Stitches, Formation of,1845Stock, Brown	Stimulante General 601	ding Cake 1956
perties of	ties of	perties of	perties of	perties of.902Regarded202Uses of.202Sulphate of Copper,UsesSting of Nettle, Cure for 2432Sulphate of Potash, Pro-Stings of Dees andSulphate of Zinc72Stings of Insects, to1367Stitches, Formation of,1367Stitches, Formation of,1845Stitches, Formation of,1845Stock, Brown	Stimulants, Conclaine 001	Suggestions on Porsonal
perties of	ties of	perties of	perties of	perties of.902Regarded202Uses of.202Sulphate of Copper,UsesSting of Nettle, Cure for 2432Sulphate of Potash, Pro-Stings of Dees andSulphate of Zinc72Stings of Insects, to1367Stitches, Formation of,1367Stitches, Formation of,1845Stitches, Formation of,1845Stock, Brown	Stimulants, Locar 160	
Uses of	Solt. 61 67 713 Inlating Gargle 523 Sulphate of Potash, Properties and Uses of 743 sof Deces and Sulphate of Zinc Eyewash	Uses of	 Uses of	Uses of Usign of Nettle, Cure for Sting of Neetle, Cure for 2430, 2431Of Sulphate of Potash, Pro- perties and Uses of 743Stings of Dees and Stings of InscrittingSulphate of Zinc 727Wasps, Cure for . 2430, 2431Sulphate of Zinc 727Stitches, Formation of, in Knitting 1223, 1228Sulphur and Potash Powders 563Stock, Preparation of, from Shanks of Mut- ton 467Sulphuric Ether, Com- pound Spirit, Uses of 698Stock, Preparation of, from Shanks of Mut- ton 467Sulphuric Ether, Na- ture and Uses of 748Stock, Preparation of, from Shanks of Mut- ton 467Sulphuric Ether, Na- ture and Uses of 748Stomachic, Mixture 564Summer Champagne 2241Stomachic S, Medical Pro- perties of 053Sun, Warmth of, in Dwelling, Essential 914Stoppers of Bottles, to Eleach 2018Surgery, Domestic 796Straw Bonnets, to Cream . 2145Surgei Operations, Minor 2445Strawberry Ice Cream . 2145Sweet Dirend, Avoidance of 1995Sturberry Ice Cream . 2145Sweet Dirend, Voidance of 1995Sturbery Ice Cream 191 (vi)Sweet Dirend, to Prepare 1194Work up Cockney, Style of 191 (vi)Sweet Dirend, to Prepare 1194Stuffing Bird	Sumulants, Medical Pro-	Daminers, frow to be
Uses of	Solt. 61 67 713 Inlating Gargle 523 Sulphate of Potash, Properties and Uses of 743 sof Deces and Sulphate of Zinc Eyewash	Uses of	 Uses of	Uses of Usign of Nettle, Cure for Sting of Neetle, Cure for 2430, 2431Of Sulphate of Potash, Pro- perties and Uses of 743Stings of Dees and Stings of InscrittingSulphate of Zinc 727Wasps, Cure for . 2430, 2431Sulphate of Zinc 727Stitches, Formation of, in Knitting 1223, 1228Sulphur and Potash Powders 563Stock, Preparation of, from Shanks of Mut- ton 467Sulphuric Ether, Com- pound Spirit, Uses of 698Stock, Preparation of, from Shanks of Mut- ton 467Sulphuric Ether, Na- ture and Uses of 748Stock, Preparation of, from Shanks of Mut- ton 467Sulphuric Ether, Na- ture and Uses of 748Stomachic, Mixture 564Summer Champagne 2241Stomachic S, Medical Pro- perties of 053Sun, Warmth of, in Dwelling, Essential 914Stoppers of Bottles, to Eleach 2018Surgery, Domestic 796Straw Bonnets, to Cream . 2145Surgei Operations, Minor 2445Strawberry Ice Cream . 2145Sweet Dirend, Avoidance of 1995Sturberry Ice Cream . 2145Sweet Dirend, Voidance of 1995Sturbery Ice Cream 191 (vi)Sweet Dirend, to Prepare 1194Work up Cockney, Style of 191 (vi)Sweet Dirend, to Prepare 1194Stuffing Bird	perties of 902	Regarded 2024
Uses of	Solt. 61 67 713 Inlating Gargle 523 Sulphate of Potash, Properties and Uses of 743 sof Deces and Sulphate of Zinc Eyewash	Uses of	 Uses of	Uses of Usign of Nettle, Cure for Sting of Neetle, Cure for 2430, 2431Of Sulphate of Potash, Pro- perties and Uses of 743Stings of Dees and Stings of InscrittingSulphate of Zinc 727Wasps, Cure for . 2430, 2431Sulphate of Zinc 727Stitches, Formation of, in Knitting 1223, 1228Sulphur and Potash Powders 563Stock, Preparation of, from Shanks of Mut- ton 467Sulphuric Ether, Com- pound Spirit, Uses of 698Stock, Preparation of, from Shanks of Mut- ton 467Sulphuric Ether, Na- ture and Uses of 748Stock, Preparation of, from Shanks of Mut- ton 467Sulphuric Ether, Na- ture and Uses of 748Stomachic, Mixture 564Summer Champagne 2241Stomachic S, Medical Pro- perties of 053Sun, Warmth of, in Dwelling, Essential 914Stoppers of Bottles, to Eleach 2018Surgery, Domestic 796Straw Bonnets, to Cream . 2145Surgei Operations, Minor 2445Strawberry Ice Cream . 2145Sweet Dirend, Avoidance of 1995Sturberry Ice Cream . 2145Sweet Dirend, Voidance of 1995Sturbery Ice Cream 191 (vi)Sweet Dirend, to Prepare 1194Work up Cockney, Style of 191 (vi)Sweet Dirend, to Prepare 1194Stuffing Bird	Stimulants, Nature and	
Stimulating GargleS23Sulphate of Potash, Fro- perties and Uses of742Stings of Bees and Wasps, Cure for. 2430, 2431Sulphate of Zinc743Stings of Insects, to Treat367Sulphate of Zinc Eye- wash	alating Gargle 523 Sulphate of Potash, Pro- jof Nettle, Cure for 2430, 2431 sto of Bees and sps, Cure for . 2430, 2431 Sulphate of Zinc Eye- sulphate of Zinc Eye- wash	Stimulating Gargle 523 Sting of Neitle, Curefor 2432 Stings of Bees and Wasps, Cure for . 2430, 2431 Stings of Insects, to Treat 1367 Stitches, Formation of, in Knitting 1845 Stitches, Formation of, in Knitting 1845 Stitches, Tearman 1845 Stock, Brown 1223, 1224 Stock, Brown 1223, 1224 Stock, Preparation of, from Shanks of Mut- ton 467 Stockings, Worsted and Lamb's wool, to Mend of, Remedy for	immuniating Gargle 523 Sulphate of Potash, Pro- perties and Uses of	Stimulating GargleS23Sulphate of Potash, Properties and Uses of748Stings of Bees andSulphate of Zinc748Wasps, Cure for. 2430, 2431Sulphate of Zinc727Stings of Insects, towash	Uses of 691	
Sting of Neitle, Cure for 2430, 2431perties and Uses of 744Stings of Dees and Wasps, Cure for 2430, 2431Sulphate of Zinc 727Sulphate of Zinc Eye- wash	of Neitle, Cure for 2432 perties and Uses of 743 stophate of Zinc Eyewash	Sting of Neitle, Cure for 2432perties and UsesStings of Bees and Wasps,Cure for .2430, 2431Sulphate of Zinc. Sulphate of Zinc. Sulphate of Zinc. Sulphate of Zinc. Sulphate of Zinc. Sulphate and Sulphate	 ting of Neitle, Cure for 2432 perties and Uses of 748 Sulphate of Zinc 727 Sulphate of Zinc 726 Sulphate of Zinc 727 Sulphate of Zinc 748 Suppers My Wifes 1251 Suppers My Wifes 1251 Suppers My Wifes 2261 Superiority, Intellectual, 798 Sulphate of 191 (vii) Sweet Dishes, Cold. 10 Sweet Dishes, Cold.	Sting of Neitle, Cure for 2430, 2431perties and Uses of 743Stings of Insects, toSulphate of Zinc 727Wasps, Cure for . 2430, 2431Sulphate of Zinc 727Sulphate of Zinc 727Sulphate of Zinc 727Sulphate of Zinc 728Sulphate of Zinc 727Stitches, Formation of,Sulphate of Zinc 727Stock, Preparation of,Sulphur and PotashStock, Preparation of,Sulphuric Ether, Com-from Shanks of Mut-2261ton 467Sulphuric Ether, Com-Stockings, Worsted and2261Stomachics, MedicalPro-903stone, to Stain	Stimulating Gargle 523	Sulphate of Potash, Pro-
Stings of Bees and Wasps, Cure for. 2430, 2431 Sulphate of Zinc	is of Bees and sps,Cure for .2430, 2431 suphate of Zinc	Stings of Bees and Wasps, Cure for. 2430, 2431 Sulphate of Zinc Wasps, Cure for. 2430, 2431 Sulphate of Zinc Treat Sulphate of Zinc Treat Sulphate of Zinc Treat Sulphate of Zinc Stitches in Canvas Work Sulphur and Benna Stitches in Canvas Work Sulphur and Po Stock, Brown Powders Stock, Preparation of, Sulphuric Ether, ton Make ton Make Stomachic Mixture 564 Stone, to Stain 1414 Stopers of Bottles, to Suppers of Bottles, to Make 2728 Straw Bonnets, to Clean 2726 Surgery, Domestic. Straw borny Lee Cream, 2145 Sweetbread, Preate Strawberry Watcr Lee 2147 Sweetbread, Plain, Sweetbread, Plain, Work 191 Sturbe for, Sectoring Cance Sweetbread, Ior	 subpate of Zinc	StingsofDescardSulphate of Zinc772Wasps, Cure for. 2430, 2431Sulphate of Zinc482StingsofInsects, to366Treat		
Wasps, Cure for . 2430, 2431Sulphate of Zinc Eye- wash	sps, Cure for . 2430, 2431 Sulphate of Zinc Eye- at	Wasps,Cure for. 2430, 2431Sulphate of ZincStings of Insects, to Treat1367Stiches, Formation of, in Knitting1367Stiches, Forwanica of, from Shanks of Mut- ton1367Stock, Brown123, 123Stock, Brown123, 123Stock, Brown467Stock, Brown467Stock, Brown467Stock, Brown467Stock, Brown467Stock, Brown467Stock, Brown467Stock, Brown467Stock, Brown467Stock, Brown467Storachic Mixture618Stomachic Mixture56Stonachic Mixture618Stoppers of Bottles, to Datawb symbersy Loc Crean2723Straw Bonnets, to Straw Bernets, to Clean 2726Swearing, Avoidano Sweat Diag Bird, Quadru peds, &c.Work191Stufie of Stuffing Birds, Quadru peds, &c.191Starber for Stonaching Canvas309Straw barting, to Clean 2726Straw barting, to Clean 2726Straw barting, to Clean 2726Strawberry Ice Cream, 2145Strawberry Ice Cream, 2145Strawberry Ice Cream, 2145Strawberry Ice Cream, 2146Strawberry Ice Cream, 2145Strawberry Ice Cream, 2146Strawberry Ice Cream, 2146Strawberry Ice Cream, 2146Strawberry Ice Cream, 2146 <td>Wasps,Cure for. 2430, 2431 Sulphate of Zinc Eye- wash</td> <td>Wasps, Cure for . 2430, 2431Sulphate of Zinc Eye- wash</td> <td>Stings of Rees and</td> <td></td>	Wasps,Cure for. 2430, 2431 Sulphate of Zinc Eye- wash	Wasps, Cure for . 2430, 2431Sulphate of Zinc Eye- wash	Stings of Rees and	
Stings of Insects, to wash	 (s) of Insects, to (s) of Insects, to (s) upbur and Senna Confection. (s) upbur and Potash (s) upbur and Potash (s) Supbur and Potash (s) Suphur and Potash (s) Stain	Stings of Insects, to wash	 tings of Insects, to wash	Stings of Insects, to wash	Waara Cura for 2420 2421	Sulphate of Zine Eve
TreatTreatSupport and Senia Con-Sitches, Formation of, in KnittingStock, Seromation of, stiches in CarvasWork 1911Fection485Stock, Brown1223, 1224Suphur and Potash572Stock, Preparation of, from Shanks of Mut- tonFowders572Stockings, Worsted and tamb's wool, to Mend 2243Suphuric Ether, Na- ture and Uses of706Stomachi, Inflammation of, Remedy for	at	Treat 1367 Sulphur and Senna Stitches, Formation of, fection	Treat	Treat1367Sulphur and Senha Con- fection.495Sitches, Formation of, in KnittingGetton.495Stiches, In CarvasWork 1911Fowders572Stock, Brown1223, 1224Snlphur736Stock, Preparation of, from Shanks of MutSulphuric Ether, Com- yound Spirit, Uses of 698698Stockings, Worsted and Lamb's wool, to Mend 2243Summons, If Disobeyed, of, Remedy for.709Stomachic Mixture.618Summons, If Disobeyed, 	Masps, oure for . 4400, 4401	Manh A00
Stitches, Formation of, in Knitting1845 Sulphurfection495 StophurStock, Brown1223, 1224Sulphuric Ether, Come Form Shanks of Mut- ton572 Sulphuric Ether, Come pound Spirit, Uses of 628 Sulphuric Ether, Na- ture and Uses of 709 Summons, if Disobeyed, consequences of572 Sulphuric Ether, Come pound Spirit, Uses of 628 Sumanchics, Medical Pro- perties ofof, Remedy for613 Stomachics, Medical Pro- perties of603 Sun, to Stain407 Sunburn, Wash forStores, Blacking for, to Make305 Straw Bonnets, to Clean Straw berry Ice Cream317 Strawberry Ice Cream318 Supers, My Wife'sStrawberry Ice Cream Work2145 Sweet Distos, voldance318 Sweet Distos, voldance318 Sweet Distos, voldanceStutek-up Stufing Birds, Quadru-191 (vij) Sweet Distos, voldance101 Sweet Distos, voldance1039 Sweet Distos, voldance	res, Formation of, Knitting fection	Stitches, Formation of, in Knitting 1845, Stitches in CarvasWork 1911 Stock, Brown 1223, 1223 Stock, Freparation of, from Shanks of Mut- tom 467 Stockings,Worsted and Lamb's wool, to Mend 2223 Stomachics,MedicalPro- perties of Bottles, to Stomachics,MedicalPro- perties of Bottles, to Stomachics,MedicalPro- perties of Bottles, to Stores, Blacking for, to Starasburg Potted Meat. 1222 Straw Bonnets, to Clean 2726 Straw Bonnets, to Clean 2726 Strawberry Ice Cream 2145 Strawberry Ice Cream 2145 Strawberry Ice Cream 2145 Strawberry Ice Cream 2145 Stravberry Ice Cr	 itches, Formation of, in Knitting	Stitches, Formation of, in Knitting	Stings of Insects, to	Wash
Stock, Brown 123, 1224 Stock, Preparation of, from Shanks of Mut- ton	Hes in Carlyas work 1511 Towners	Stock, Brown 123, 1224 Stock, Preparation of, from Shanks of Mut- ton	Inclues in Carvas work 19:11 Four Supervised and Supervised and Supervised and Supervised and Supervised and Supervised and Supervised Superv	 Stock, Brown 123, 1224 Stock, Preparation of, from Shanks of Mut- ton	Treat 1367	Sulphur and Senna Con-
Stock, Brown 123, 1224 Stock, Preparation of, from Shanks of Mut- ton	Hes in Carlyas work 1511 Towners	Stock, Brown 123, 1224 Stock, Preparation of, from Shanks of Mut- ton	Inclues in Carvas work 19:11 Four Supervised and Supervised and Supervised and Supervised and Supervised and Supervised and Supervised Superv	 Stock, Brown 123, 1224 Stock, Preparation of, from Shanks of Mut- ton	Stitches, Formation of,	fection 495
Stock, Brown 123, 1224 Stock, Preparation of, from Shanks of Mut- ton	Hes in Carlyas work 1511 Towners	Stock, Brown 123, 1224 Stock, Preparation of, from Shanks of Mut- ton	Inclues in Carvas work 19:11 Four Supervised and Supervised and Supervised and Supervised and Supervised and Supervised and Supervised Superv	 Stock, Brown 123, 1224 Stock, Preparation of, from Shanks of Mut- ton	in Knitting 1845	Sulphur and Potash
Stock, Brown 1223, 1224 Snlphur	Brown 1223, 1224 Snlphur 78 Preparation of, Sulphuric Ether, Compound Spirit, Uses of 68 Sulphuric Ether, Compound Spirit, Uses of 68 ings, Worsted and 467 Sulphuric Ether, Nature and Uses of	 Stock, Brown 1223, 1224 Shiphur. Stock, Preparation of, from Shanks of Mut- ton	cock, Brown 1223, 1224 Sniphur 785 cock, Preparation of, from Shanks of Mut- ton Sniphur 785 from Shanks of Mut- ton 647 Sniphuric Ether, Com- pound Spirit, Uses of 698 Lamb's wool, to Mend 2264 Summons, if Disobeyed, omachi, Infammation 709 omachi, Infammation Summons, if Disobeyed, omachics, Medical Pro- perties of 709 omachics, Medical Pro- perties of 903 Sunburn, Wash for. 2442 sumburn, Wash for. 1239 one, to Stain 1414 Suppers, My Wife's 1242 Suppers, My Wife's 1251 suppers, My Wife's 2214 Surgeral Operations, Bleach 2728 raw Bonnets, to Bleach 2728 raw berry Uce Cream 2147 rawberry Water Ice. 2147 rawberry Water Ice. 2147 sweet Dishes, Cold, to Prepare 1995 Style of 191 (vii) pedis, & c	Stock, Brown	Stitches in CanvasWork 1911	Powders 572
Stock, Treparation of, from Shanks of Mut- ton Sulphuric Ether, Com- pound Spirit, Uses of 698 Stockings, Worsted and Lamb's wool, to Mend 2264 Sulphuric Ether, Na- ture and Uses of 709 Stomachi, Inflammation of, Remedy for	Yreparation of, m Shanks of Mut- pound Spirit, Uses of 698 Sulphuric Ether, Com- pound Spirit, Uses of 698 Sulphuric Ether, Na- ture and Uses of	Stock, Preparation of, from Shanks of Mut- ton Sulphuric Ether, C pound Spirit, Uss Stockings, Worsted and Lamb's wool, to Mend 2263 Sulphuric Ether, C pound Spirit, Uss Stockings, Worsted and Sulphuric Ether, Lamb's wool, to Mend 2263 Stomach, Inflammation of, Remedy for613 Summer Champagy Summons, if Disobe Consequences of Sunburn, Wash for Sunburn, Wash for Suppers of Bottles, to Loosen Stopers of Bottles, to Bleach Straw Bonnets, to Straw Bonnets, to Straw berry Ice Cream 2125 Surgical Operation Sweetrong, Avoidance Sweet Bags for Line Sweet bread, Plain, Streeberg, Stufie of Sutavberry Lee Cream 2145 Strawberry Ice Cream, Work 1910 Sweetbread, Plain, Streaws Landre, Streaw Sunder, Straw Straberg Concerve, Style of Strawberry Lee Cockney, Style of Sutaling, to Cockney, Style of Sutaling, to Cockney, Style of Sutavberg Cockney, Style of Sutavberg Cockney, Style of Cockney, Style of Cockney, Style of Cockney, Style of Cockney, Style of Cockney, Style of Sutavberg Cockney, Style of Coc	oock, Preparation of, from Shanks of Mut. Sulphuric Ether, Com- pound Spirit, Uses of 698 ton 467 Lamb's wool, to Mend 2264 Suphuric Ether, Na- ture and Uses of 709 Jamb's wool, to Mend 2264 Summer Champagne 2281 omachic Mixture 564 Sunburn, Wash for 1442 omachic Mixture 564 Sunburn, Wash for 1439 oppers of Bottles, to Loosen 357 Dwelling, Essential 914 Suppers, My Wife's 1251 Suppers, My Wife's 1251 Surgery, Domestic 766 Surgery, Domestic 786 Bleach	Stock, Preparation of, from Shanks of Mut- ton Sulphuric Ether, Com- pound Spirit, Uses of 698 Stockings, Worsted and Lamb's wool, to Mend 2264 Sulphuric Ether, Na- ture and Uses of 709 Stomachi, Inflammation of, Remedy for	Stock Brown 1223, 1224	Salahur 7361
from Shanks of Mut- ton 467 ston 467 Stockings,Worsted and 2243 Stomachi, Inflammation of, Remedy for 616 of, Remedy for 618 Stomachics,MedicalPro- perties of 903 Stone, to Stain 1414 Stopers of Bottles, to 903 Starew Bonnets, to 357 Straw Bonnets, to Clean 2725 Surgical Operations, Maing Straw Bonnets, to Clean 2725 Surgical Operations, Maing Straw bornets, to Clean 2725 Surgical Operations, Maing Strawberry Ice Cream, 2145 SweetDraid, Avoidance of 1995 Stretching Canas Work 191 (vi) Stutek-up 191 (vi) Stuffing Birds, Quadru- 191 (vi)	m Shanks of Mut- pound Spirit, Uses of 628 Sulphuric Ether, Na- ture and Uses of	from Shanks of Mut- ton	from Shanks of Mut- ton pound Spirit, Uses of C88 ton 467 banks of Mut- cockings, Worsted and 467 Lamb's wool, to Mend 2264 summer Champagne2291 summer Champagne2291 Summer Champagne2291 summons, if Disobeyed, ornachic Nixture564 Consequences of4542 omachic Nixture564 Sunburn, Wash for1339 one, to Stain1414 oppers of Bottles, to Dores, Blacking for, to Make Strews1251 Surgery, Domestic796 Surgery, Domestic706 Surgery, Domests, to Bleach	from Shanks of Mut- ton 467 form Shanks of Mut- ton 467 form Shanks of Mut- ton 467 Stockings, Worsted and 2264 Stomachi, Inflammation of, Remedy for 618 of, Remedy for 618 Stomachics, Medical Pro- perties of 903 Stone, to Stain 1414 Stopers, Blacking for, to 303 Make 305 Straw Bonnets, to Clean 2125 Straw Bornets, to Clean 2125 Straw Bornets, to Clean 2125 Strawberry Ice Cream 2145 Strawberry Loc Cream 2145 Strawberry Loc Cream 2145 Strey Streke of 1910 Stubery Ice Cream 1914 Stubery Ice Cream 1914 Sturekery Dockney, Straybery Ice Cream 1917 Sturekery Ice Cream 1910 Sturbery Ice Cream 1910 Sturbery Ice Cream 1911 Sturbery Ice Cream 1914 Sturbers, Fold, to 1916 Sturbers, Cold, to 233 Sturberg for Lockney 233	Stock Propagation of	Sulphuric Ether. Com.
ton	467 Sulphuric Ether, Na- ings,Worsted and ture and Uses of 709 Summer Champagne 2291 Summer Champagne 2492 Sumburn, Wash for 2442 Sunstroke, Treatment for	ton	ton 467 Sulphuric Ether, Na- tockings, Worsted and Lamb's wool, to Mend 2224 Summer Champagne 2291 Jamb's wool, to Mend 2224 Summer Champagne 2291 Summer Champagne 2291 Summer Champagne 2291 Sumachics, Medical Pro- 618 omachics, Medical Pro- 903 one, to Stain	ton		nound Spirit Uses of 698
Stockings, Worsted and Lamb's wool, to Mend 2264 ture and Uses of	ings,Worsted and ab's wool, to Mend 2264 ture and Uses of	Stockings, Worsted and Lamb's wool, to Mend 2264 ture and Uses of Summer Champagi Summer Champag	ookings, Worsted and Lamb's wool, to Mend 2264 ture and Uses of 709 Lamb's wool, to Mend 2264 summer Champagne 2291 summer Champagne 2291 Summer Champagne 2291 summons, if Disobeyed, Consequences of 4642 Consequences of 4642 somachic, Medical Pro- perties of	Stockings, Worsted and Lamb's wool, to Mend 2264 ture and Uses of 709 Stomachi, Inflammation of, Remedy for		Sulphania Ethon No.
Lamb's wool, to Mend 2224 Stomach. Inflammation of, Remedy for613 Stomachic Mixture564 Stomachics, Medical Pro- perties of614 Stoppers of Bottles, to Loosen	ach, Inflammation Remedy for	Lamb's wool, to Mend 2264 Stomachi. Inflammation of, Remedy for	Lamb's wool, to Mend 2264 Summens, if Disobeyed, omach, Infammation Summons, if Disobeyed, of, Remedy for 618 omachic Mixture 564 omachics, MedicalProperties of Sumburn, Wash for one, to Stain	Lamb's wool, to Mend 2264 Stomach, Infammation of, Remedy for		Suplicite Ettler, 14-
Stomach, Inflammation of, Remedy for	ach, Infammation Summons,if Disobeyed, Remedy for	Stomach, Infammation of, Remedy for	omachi, Infammation Summons, if Disobeyed, of, Remedy for	Stomach, Inflammation of, Remedy for		ture and Uses of 109
of, Remedy for	Remedy for	of, Remedy for	of, Remedy for	of, Remedy for		
of, Remedy for	Remedy for	of, Remedy for	of, Remedy for	of, Remedy for	Stomach, Inflammation	Summons, if Disobeyed,
Stomachics, Medical Properties of Sunstroke, Treatment perties of 903 Stoppers of Bottles, to Sunstroke, Treatment Stoppers of Bottles, to 903 Stores, Blacking for, to 326 Biraw Bonnets, to Clean 212 Straw Bonnets, to Clean 214 Strawberry Ice Cream 2145 Strawberry Water Ice. 246 Strawberry Water Ice. 2145 Strawberry Ice Cream 2145 Strawberry Ice Cream 2145 Strewberry Ice Cream 2145 Strewberry Ice Cream 2145 Strewberry Ice Cream 1910 Sturek.up Cokney, Stuple of 1910 Sturgical Operations, Avoidance of 1955 Sweet Dishes, Cold. to	achic Mixture	Stomachic Mixture	omachic Mixture	Stomachic, Micture	of. Remedy for 618	Consequences of 1542
Stomachics, Medical Pro- perties of 903 Sunstroke, Treatment Stoper, to Stain	achica, Medical Pro- ties of	Stomachics, Medical Pro- perties of	omachics, Medical Pro- perties of Sumstroke, Treatment for	Stomachics, Medical Pro- perties of 903 for 1339 Stone, to Stain 1414 Suppers of Bottles, to 1339 Stopers of Bottles, to 257 Surgers, My Wife's 914 Loosen 357 Suppers, My Wife's 914 Stores, Blacking for, to 366 Surgers, My Wife's 314 Strasburg Potted Meat. 1223 Surgery, Domestic 796 Straw Bonnets, to Clean 2728 Surgery, Domestic 788 Straw Mornets, to Clean 2728 Minor 838 Strawberry Ice Crean. 2145 Swearing, Avoidance of 1995 Sweet Diray, Avoidance of 1995 Stretching Canvas Sweet Diray, Corean. 1135 Sweet Diray, Corean. 1245 Work 1910 Sweet Diray, Corean. 1245 Sweet Diray, Corean. 1245 Stuffing Birds, Quadrupeds, & Corean. 2339 Sweet Diray, Corean. 1245 Sweet Diray, Corean. 1245 Stuffing Birds, Quadrupeds, & Corean. 2339 Sweet Diray, Corean. 1245 Sweet Diray, Corean. 1245	Stomachic Mixture 564	Sunburn, Wash for 2442
perties of	ties of 1339 to Stain	perties of	perties of	perties of 903 Stone, to Stain	Stomachics Medical Pro-	Sunstroke, Treatment
Stone, to Stain	, to Stain	Stoppers of Bottles, to Sun, Warmth of, Boyers of Bottles, to Dwelling, Essenti Loosen	one, to Stain	Stone, to Stain		for 1339
Stoppers of Bottles, to Dwelling, Essential 212 Loosen	bers of Bottles, to sen	Stoppers of Bottles, to Dwelling, Essenti Loosen. 357 Stores, Blacking for, to Suppers, My Wife's Make 395 Strasburg Potted Meat. 2225 Bleach 2728 Straw Bonnets, to Surgery, Domestic Straw Bonnets, to Clean 2726 Surgery, Domestic Straw Bonnets, to Clean 2726 Supers, Nals Straw berry Ice Cream, 2145 Swearing, Avoidance Stretching Canvas Work 1910 Stufle of	oppers of Bottles, to Dwelling, Essential 914 Loosen	Stoppers of Bottles, to Dwelling, Essential	Stong to Stein 1414	Sun Warmth of in
Loosen	sen	Loosen	Loosen	Loosen	Stone, to Stam 1414	Dwolling Eccontial 014
Make 336 Screws 314 Strasburg Potted Meat. 1222 Surgery, Domestic 766 Bleach 2728 Minor 786 Straw Bonnets, to 2728 Minor 888 Straw Bonnets, to Clean 321 Superiority, Intellectual, 888 Straw Matting, to Clean 214 Softawerry Water Ice 214 Strawberry Water Ice 2147 Sweerlags for Linen 2195 Strekchup Cockney, 1910 Sweetbread, Plain, to Prepare Stufel of 191 (vii) SweetDread, to Prepare 1194	ke	Make 336 Screws Strasburg Potted Meat. 1222 Surgery. Domestic. Bleach 2728 Surgical Operation Bleach 2728 Minor Straw Bonnets, to Clean 2726 Superiority. Intellect Straw Matting, to Clean 281 Strawberry Lee Cream 2145 Strawberry Water Ice2147 Swearing, Avoidance Strawberry Water Ice2147 Sweet Bags for Line Strick-up Cockney, Stuige of Stuffing Birds, Quadru- Sweet Dread, to Prej Pedas, &c2239 Swimming a. Main	Make	Make 336 Screws 314 Strasburg Potted Meat. 326 Surgery, Domestic 796 Bleach 2728 Minor 796 Straw Bonnets, to Clean 2726 Superiority, Intellectual, 838 Straw Matting, to Clean 381 Rudeness in Boasting of 220 Strawberry Water Ice 2147 Sweeting, Avoidance of 1995 Strekenry Water Ice 2147 Sweeting, Avoidance of 1995 Strick-up Cockney, Sweet Dars, Collan, 105 Stuffing Birds, Quadruped, Streeting, Generad, to Prepare 1194 Sweet Distas, Coll. to Pedas, & Conder, 233 Sweet Distas, Coll. to Strefing for Cockney, 233 Strefing for Cockney, 243		
Make 336 Screws 314 Strasburg Potted Meat. 1222 Surgery, Domestic 766 Bleach 2728 Minor 786 Straw Bonnets, to 2728 Minor 888 Straw Bonnets, to Clean 321 Superiority, Intellectual, Straw Matting, to Clean 214 Soft 808 Straw Matting, to Clean 214 Soft 220 Strawberry Water Ice 2147 Sweerlags for Linen 240 Strekchup Cockney, 191 Sweet Diread, to Prepare 1194 Stufing Birds, Quadru- 191 (vii) Sweet Diread, to Prepare 1194	ke	Make 336 Screws Strasburg Potted Meat. 1222 Surgery. Domestic. Bleach 2728 Surgical Operation Bleach 2728 Minor Straw Bonnets, to Clean 2726 Superiority. Intellect Straw Matting, to Clean 281 Strawberry Lee Cream 2145 Strawberry Water Ice2147 Swearing, Avoidance Strawberry Water Ice2147 Sweet Bags for Line Strick-up Cockney, Stuige of Stuffing Birds, Quadru- Sweet Dread, to Prej Pedas, &c2239 Swimming a. Main	Make	Make 336 Screws 314 Strasburg Potted Meat. 326 Surgery, Domestic 796 Bleach 2728 Minor 796 Straw Bonnets, to Clean 2726 Superiority, Intellectual, 838 Straw Matting, to Clean 381 Rudeness in Boasting of 220 Strawberry Water Ice 2147 Sweeting, Avoidance of 1995 Strekenry Water Ice 2147 Sweeting, Avoidance of 1995 Strick-up Cockney, Sweet Dars, Collan, 105 Stuffing Birds, Quadruped, Streeting, Generad, to Prepare 1194 Sweet Distas, Coll. to Pedas, & Conder, 233 Sweet Distas, Coll. to Strefing for Cockney, 233 Strefing for Cockney, 243		Suppers, my wifes 1251
Make 336 Screws 314 Strasburg Potted Meat. 1222 Surgery, Domestic 766 Bleach 2728 Minor 786 Straw Bonnets, to 2728 Minor 888 Straw Bonnets, to Clean 321 Superiority, Intellectual, Straw Matting, to Clean 214 Soft 808 Straw Matting, to Clean 214 Soft 220 Strawberry Water Ice 2147 Sweerlags for Linen 240 Strekchup Cockney, 191 Sweet Diread, to Prepare 1194 Stufing Birds, Quadru- 191 (vii) Sweet Diread, to Prepare 1194	ke	Make 336 Screws Strasburg Potted Meat. 1222 Surgery. Domestic. Bleach 2728 Surgical Operation Bleach 2728 Minor Straw Bonnets, to Clean 2726 Superiority. Intellect Straw Matting, to Clean 281 Strawberry Lee Cream 2145 Strawberry Water Ice2147 Swearing, Avoidance Strawberry Water Ice2147 Sweet Bags for Line Strick-up Cockney, Stuige of Stuffing Birds, Quadru- Sweet Dread, to Prej Pedas, &c2239 Swimming a. Main	Make	Make 336 Screws 314 Strasburg Potted Meat. 326 Surgery, Domestic 796 Bleach 2728 Minor 796 Straw Bonnets, to Clean 2726 Superiority, Intellectual, 838 Straw Matting, to Clean 381 Rudeness in Boasting of 220 Strawberry Water Ice 2147 Sweeting, Avoidance of 1995 Strekenry Water Ice 2147 Sweeting, Avoidance of 1995 Strick-up Cockney, Sweet Dars, Collan, 105 Stuffing Birds, Quadruped, Streeting, Generad, to Prepare 1194 Sweet Distas, Coll. to Pedas, & Conder, 233 Sweet Distas, Coll. to Strefing for Cockney, 233 Strefing for Cockney, 243	Stoves, Blacking for, to	Supply of Mails and
Btrasburg Potted Meat. 1222 Surgical Operation	Bonnets, to Surgical Operations. 796	Brasburg Potted Meat. 1222 Biraw Bonnets, to Bleach	rasburg Potted Meat. 1222 Surgery, Domestic 796 Surgical Operations, Bleach 2728 Itaw Bonnets, to Clean 2726 Superiority, Intellectual, rawberry Vater Ice. 2147 Sweet Disness, Cold. to Style of 1910 Style of 1910 Style of 233 Superiority, Intellectual, retching Canvas Work	Btrasburg Potted Meat. 1222 Surgical Operations, Bleach 796 Straw Bonnets, to Clean 2725 Surgical Operations, Minor 638 Straw Matting, to Clean 381 Rudeness in Boasting, Rudeness in Boasting, Strawherry Ice Crean, 2145 Swearing, Avoidance of 1995 Strawberry Vater Ice. 247 Sweet Bags for Linen 2745 Streken Matting, Canvas Sweet Bags for Linen 2745 Work 1910 Sweetbread, ropera 1195 Stuffing Birds, Quadru- peds, & Convert, 233 Sweet Distas, Cold. to Strefers for Corean, 2147 Sweet Distas, Cold. to	Make 396	Screws
Bleach 2123 Annor 220 Straw Bonnets, to Clean 2126 Superiority, Intellectual, Straw Matting, to Clean 321 Strawberry Water Ice. 2147 Swearing, Avoidance of 1995 Stratching Canvas Work 1910 Sweet Disker, Plain, to Stuck-up Cockney, 191 (vii) Sweet Diskes, Cold. to	Bonnets, to Surgical Operations.	Bleach 2223 Minor Straw Bonnets, to Clean 2726 Superiority, Intellect Straw Matting, to Clean 381 Strawberry Ice Cream 2145 Strawberry Watcr Ice. 2147 Stratching Canvas Sweating, Avoidanc Work 1910 Stuck-up Cockney, Stufing Birds, Quadru- peds, &c. Core or Swinwing a Ukap	Bleach 2725 Althor	Bleach 2725 Minor 2726 Superiority, Intellectual, Straw Matting, to Clean 381 Strawberry Water Ice. 2147 Swearing, Avoidance of 1995 Strawberry Water Ice. 2147 Swearing, Avoidance of 1995 Strawberry Water Ice. 2147 Swearing, Avoidance of 1995 Strawberry Water Ice. 2147 Swearing, Avoidance of 1995 Swearing, Avoidance of 1995 Swearing, Avoidance of 1995 Sweet Disher, Coute, 200 Reduces avoidance of 1995 Sweet Disher, Coute avoidance of 1995 Sweet Disher, Sweet Dishe	Strasburg Potted Meat. 1222	Surgery, Domestic 796
Bleach 2123 Annor 220 Straw Bonnets, to Clean 2126 Superiority, Intellectual, Straw Matting, to Clean 321 Strawberry Water Ice. 2147 Swearing, Avoidance of 1995 Stratching Canvas Work 1910 Sweet Disker, Plain, to Stuck-up Cockney, 191 (vii) Sweet Diskes, Cold. to		Bleach 2223 Minor Straw Bonnets, to Clean 2726 Superiority, Intellect Straw Matting, to Clean 381 Strawberry Ice Cream 2145 Strawberry Watcr Ice. 2147 Stratching Canvas Sweating, Avoidanc Work 1910 Stuck-up Cockney, Stufing Birds, Quadru- peds, &c. Core or Swinwing a Ukap	Bleach 2725 Althor	Bleach 2725 Minor 2726 Superiority, Intellectual, Straw Matting, to Clean 381 Strawberry Water Ice. 2147 Swearing, Avoidance of 1995 Strawberry Water Ice. 2147 Swearing, Avoidance of 1995 Strawberry Water Ice. 2147 Swearing, Avoidance of 1995 Strawberry Water Ice. 2147 Swearing, Avoidance of 1995 Swearing, Avoidance of 1995 Swearing, Avoidance of 1995 Sweet Disher, Coute, 200 Reduces avoidance of 1995 Sweet Disher, Coute avoidance of 1995 Sweet Disher, Sweet Dishe	Straw Bonnets, to	Surgical Operations,
Straw Bonnets, to Clean 2726 Superiority, Intellectual, Straw Matting, to Clean 381 Rudeness in Boasting Strawberry Ice Cream. 2145 of 220 Strawberry Water Ice 2147 Sweeting, Avoidance of 1995 Sweeting, Avoidance of 1995 Strekery Water Ice 1910 Sweeting, Avoidance of 1995 Sweeting, Avoidance of 1995 Strekery Cockney, 1900 Sweeting, Avoidance of 1995 Stuck-up Cockney, 1910 Stuffing Birds, Quadru- Sweet Diread, to Prepare 1194	ach	Straw Bonnets, to Clean 2725 Straw Matting, to Clean 381 Strawberry Ice Cream. 2145 Strawberry Water Ice 2147 Stratching Canvas Work Bittsk-up Cockney, Studing Birds, Quadru- peds, &c 2039 Studing Canvas Sweet Bags for Line Sweet Bags for Line Sweet bread, Plain, Studing Birds, Quadru- peds, &c	 raw Bonnets, to Clean 2725 Superiority, Intellectual, Rudeness in Boasting raw berry Lee Cream, 2145 rawberry Water Ice 2147 rawberry Water Ice 2147 Sweet Bags for Linen 2745 Sweetbread, Plain, to Style of	Straw Bonnets, to Clean 2726 Superiority, Intellectual, Rudeness in Boasting Strawberry Vatcr Ice 2147 Swearing, Avoidance of 1995 Strakberry Watcr Ice 2147 Sweetbraad, Plain, to Work 1910 Stuck-up Cockney, 1910 Studing Birds, Quadru- peds, &c	Bleach	Minor 838
Straw Matting, to Clean 381 Rudeness in Boasting Strawberry Water Ice 2147 of 220 Strawberry Water Ice 2147 Swearing, Avoidance of 1995 Streatching Canvas Sweet Bags for Linen 2745 Work 1910 Sweetbread, Plain, to Stufele of 191 (vii) Sweet Diread, to Prepare 1194 Stuffing Birds, Quadru- Sweet Diread, to Prepare 1195		Straw Matting, to Clean 381 Rudeness in Boast Strawberry Uce Cream 2145 Strawberry Water Ice 2147 Swearing, Avoidance Stratching Canvas Work 1910 Stuick-up Cockney, Stufing Birds, Quadru- Pedas, &c Pedas, &c 2339 Stration for Cockney of the strategy of th	raw Matting, to Clean 381 rawberry Ice Cream, 2145 rawberry Water Ice., 2147 swearing, Avoidance of 1955 Sweet Bags for Linen., 2745 Sweet Brags for Linen., 2745 Sweet Brags for Linen., 2745 Sweet Brags for Linen., 1745 Sweet Dishes, Cold, to peds, &c	Strawberry Water Ice		
Strawberry Ice Cream. 2145 of		Strawberry Ice Cream, 2145 Strawberry Water Ice., 2147 Stretching Canvas Work 1910 Stuck-up Cockney, Stufing Birds, Quadru- peda, &c., Quadru- peda, &c., Concerce Stuffing Line Concerce Stuffing Birds, Quadru- peda, &c., State Concerce Stuffing Line Co	rawberry Lee Cream. 2145 of	Strawberry Ice Cream. 2145 Strawberry Water Lee 2147 Stretching Canvas Work	Straw Matting to Clean 291	
Stretching Canvas Sweet Bags for Linen 1210 Work Linen	Matting, O clean oor Mutchess in Doasting	Stretching Canvas Sweet Bags for Line Work	sweet Bags for Linen 2435 Work	Stretching Canvas Sweet Bags for Linen 2140 Work	Straw matting, to crean out	
Stretching Canvas Sweet Bags for Linen 1210 Work Linen	berry rec oreant. 2140 of anoming Amoid	Stretching Canvas Sweet Bags for Line Work	sweet Bags for Linen 2435 Work	Stretching Canvas Sweet Bags for Linen 2140 Work	Shawberry Ice Cream . 2145	
Stretching Canvas Sweet Bags for Linen 1210 Work Linen	berry water ice 2141 Swearing, Avoidance of 1990	Stretching Canvas Sweet Bags for Line Work	sweet Bags for Linen 2435 Work	Stretching Canvas Sweet Bags for Linen 2140 Work	Strawberry water Ice 2147	
Stuck-up Cockney, Style of	hing Canvas Sweet Bags for Linen 2(4)	Stuck-up Cockney, Stuck-up Cockney, Style of	work-up Cockney, Prepare 1135 Style of	Stuck-up Cockney, Stuck-up Cockney, Style of	Stretching Canvas	
Stunning Dirus, Quadru- Sweet Disnes, Cold. 10	rk 1910 Sweetbread, Plain, to	peds, &c	peds, &c	peds, &c	Work 1910	
Stunning Dirus, Quadru- Sweet Disnes, Cold. 10	-up Cockney, Prepare 1195	peds, &c	peds, &c	peds, &c	Stuck-up Cockney.	Prepare 1195
Stunning Dirus, Quadru- Sweet Disnes, Cold. 10	le of 191 (vii) Sweetbread, to Prepare 1194	peds, &c	peds, &c	peds, &c	Style of 191 (vii)	Sweetbread, to Prepare 1194
Contract Charter Concer District, Cold. 10	ng Birds, Quadrus Sweet Dishes, Cold to	peds, &c	peds, &c	peds, &c	Stuffing Birds, Quadru-	Sweet Dishes, Cold. to
pade to 9330 Redness 12.6 1900	a to 2330 Redross 1206 1900	Stuffing for Goose or Swimming a Heal	terfing for Goose or Duck	Stuffing for Goose or Duck	pode to 2220	Revinesa 1246 1900
Stuffing for Conse on Swimming a Healthan	S, attantic 2005 Reditors	buinning for Goose or swimming a near	Duck 1226 Exercise 1410 Unifing Small Birds 2340 Belts, to Make 1412	Stuffing Small Birds 2240 Stuffing Small Birds 2340 Styppics, Medical Pro- Lerties of 904 Letting State 904	Stuffing for Coses of	Smimming a Ualtha
Strining for Goose or Swimming a Healthy	ng for Goose or Swimming a Healthy		Suffing Small Birds 2340 Belts, to Make 1410	Stuffing Small Birds 2240 Styptics, Medical Pro- perties of	Sturing for Goose or	Swimming a nearing
DAICK 1226 Exercise	Exercise 1226 Exercise	Duck Exercise	uffing Small Birds 2340 Belts, to Make 1412	Stuffing Small Birds 2340 Styptics, Medical Pro- by Aid of Kite 1411 Lerties of	LHCK MARKEN LGGO	Exercise 1410
Stuffing Small Birds 2340 Belts, to Make 1412	ng Small Birds 2340 Belts, to Make 1412	Stuffing Small Birds 2340 Belts, to Make		Styptics, Medical Pro- Lerties of	Stuffing Small Birds 2340	Belts, to Make 1412
			yptics, Medical Pro- by Aid of Kite 1411	Lerties of	Styptics, Medical Pro-	by Aid of Kite 1411
Styptics, Medical Pro- by Aid of Kite 1411	ics, Aleuical Pro- 1 by Ald of Alte 1411	Styptics, Medical Pro- by Aid of Kite			perties of 904	the Art of 1397
Styptics, Medical Pro- by Aid of Kite 1411	ics, medical Prise ov Ald of Alte 1411	Styptics, Medical Pro- by Aid of Kite			perties of 904	the Art of 1397

con controlater tora	Table, HOW to Lay
fromNoxious	Neatly 474 (xi), 2345 Table of Expenses, 1n-
atment for. 1338	Table of Expenses, In-
lect 169	come, and Wages 2772
its 2120	Table of Days from One
g for Wed-	Month to trather 0771
5 101 1100-	Month to Another 2771
	Table of Interest for Sav-
on Personal	ings, Investments, &c. 2773
How to be	Table of Percentages . 2170
2024	Table Room, Economy
Copper, Uses	
copper, cses	
	Tables, Dining, to Polish 383
Potash, Pro-	Tables, to Preserve 330
d Uses of 748	Taking a House 291
Zinc Eye-	Tamarind Drink 566, 567
Zino Fro	Tamarinda Trass of 794
Line Lye-	Tamarinds, Uses of 784
482	Tamarinds, Uses of 784 Tapestry of Auxerre 1921
Senna Con-	Tapestry Painting 1920
495	Tapestry Stitch in Can-
nd Potash	
	Tapping Face of Baro- meter, Why it Causes
Tther, Com-	meter, Why it Causes
Ither, Com-	Hands to Move 977
rit, Uses of 698	Tart, Cold Apple, to Re-
Ether, Na-	
Jses of 709	dress 1298
	Tartar EmeticOintment 547
ampagne 2291	Tartaric Acid, Uses of 777
Disobeyed,	Tarts, Paste for 1242
nces of 1542	Taste of Medicine, to
ash for 2442	Prevent 685, 686
Treatment	Tatting on This lit (1
	Tatting or Frivolité, In-
1339	structions in 1833
th of, in	Tatting, Implements for 1834
Essential 914	Taxes Payable by Land-
Wife's 1251	lord 1436
Wife's 1251 Nails ar.d	lord
	Tea, Aunteration of 2101
	Tea Cakes 2099
mestic 796	Tea Cakes, Sally Lunn,
Operations,	to Make 1024
	Tea, Economy of 2295
Intellectual,	Tea, Economy of 2295 Tea Kettle, to Keep
in Boasting	Clean 341
	Too Dostion Mrs Wifel 0001
	Tea Parties, My Wife's. 2091
voidance of 1995	Tea Standing in Tin 443
for Linen 2745	Tea, to Make 2296-2298
Plain, to	Tea, Why Made with Boiling Water? 1799
1195	Boiling Water ? 1799
to Prepare 1194	Tea, Why does its First
	rea, why does its first
es, Cold. to	Infusion have the
1296-1299 a Healthy	most Aroma? 1800
a Healthy	Tea, Why it often Cures
1410	Headache 1796
Take 1412	Teal, to Dress 1235
f Kite 1411	Teanote China Desin
	Teapots, China, Desira-
	bility of 359
V Microsi	oft (B)
y Microso	new .

No. Swimmers, Dr. Franklin's

Advice to 1398	-1411
Syrup, Apples in	
Syrup, Indian	
Syrup of Orange or	
Lemon Peel	
Syrun to Make	11-24

T

Table Covers, to Remove

Ink Stains from Table, How to Lay

413

404

414 THE LANE OF BY-AND-BY LEADS TO THE HOUSE OF NEVER.

No		
	No.	No.
Teeth, Solution for 1687		Troco, or Lawn Billiards 2595
	Tonco, Dorax for the coll	
Teething 2443	Toilet Uses of Vaseline 2326	Troco, Rules of Game 2596
Teething, Homeopathic		Trou, Madame 2581
	Toilet, Etiquette of1926Toilet, Young Lady's 1713Tolu, Uses of	Trou, madamie 2001
Treatment of 957	Tollet, Young Lady's 1/13	Trout, to Carve 2647
Temper, Female Man	Toly Deer of 763	Turbat to Carra 2627
	1014, 0303 01	Turbot, to Carve 2637
agement of 2184	Tomato Sauce 2227	Turbot, to Choose 3
Temperance, Benefits of	Tongues to Come DC64	Tumbran Gold to Ducas 1170
	Tongues, to Carve 2654	Turkey, Cold, to Dress 1172
1764-1767	Tongues, Glazing for 1651	Turkey, to Carve 2626-2677
Temples Models of to		
Temples, Models of. to	Tongues, to Cure 1652	Turkey, to Choose 19
Construct 2374	Tonic and Stimulant	Turkey, Pulled, to Pre-
Temper, to Keep 474 (viii)		
Temper, to neep 414 (vin)	Mixture 563	
Tenancies, Notices Re-	Tonic Aperient, Pre-	Turnip Radishes, to
lating to 1402	scription for 656	Poll 5102
lating to 1483		Boil 1123
Yearly, Terms of 1484	Tonic Gargle 523	Turnip Wine 2276
Tenant and Landlord,	Tonle Pills 552	Turnips, Cold, to Dress 1121
	101110 11113	
Laws Relating to	Tonic Powders 570	Turpentine Enema 513
1471-1533		Turpentine Liniment 509
	Tonics, Medical Pro-	Turpenenie initiation 005
Tenant and Landlord,	perties of 906	Tusseh Silk, What it is 1890
Stamped Agreements 1531	Tonics, Nature and	Typhus Fever, Remedy
	Tomes, Mabure and	
Tenant, Incoming, In-	Uses of 714-719	for 646
demnity Granted to. 1487	Tonics, Prescriptions	the second state of the se
		and the second se
Tenant's Notice to Quit 1498	for 651 (18, 27, 45)	and the second sec
Tent Stitch In Canvas	Tool Chests, Family,	U
	and Chester to	U
Work 1913	and Closets, to	The second se
Tent of Lint	Furnish	Uncleanliness of Person
Manmingtion of Langes 1400	Toole How to Dind	
Termination of Leases . 1480	Tools, How to Find	Deprecated 2022
Terms Used in All Fours 43	When Wanted 324	Underdone Meat 1011
	Maala Ham to Waan in	Unformanted Calson
Terms Used in Bezique 124	Tools, How to Keep in	Unfermented Cakes
Terms Used in Cassino. 111	Place 321, 322	2098-2100
Terms Used to Express	Tools, Injured if Kept	Unlimited Loo 98 (iv)
the Properties of	_ in Box 319	Unmarried Ladies, How
Medicines	Tools Necessary for	to Address 236 (v)
Manna Catta Dainting 1000	Revisionald Tree 210	Unning Wagetables 1000
Terra Coura Tainting 1966	Household Use 310	Unitpe vegetables 1000
Theory of Cooking 1034	Tools, Suspension of,	Unripe Vegetables 1090 Ure's, Dr., Ink 2482
Thinning the Blood,	against Walls 318	Urns, Japanned, to
	The le Tristile	00
Mode of 2454	Tools, Visible when	Clean 393
	Tools, Visible when	Clean 393
Thirty-four Puzzle, The 2592	Tools, Visible when Hung Against Wall 320	Clean
Thirty-four Puzzle, The 2592 Thread, to Join on, in	Tools, Visible when Hung Against Wall 320 Tooth Powder, Ameri-	Clean 393
Thirty-four Puzzle, The 2592 Thread, to Join on, in Crochet	Tools, Visible when Hung Against Wall 320 Tooth Powder, Ameri- can	Clean 393
Thirty-four Puzzle, The 2592 Thread, to Join on, in Crochet	Tools, Visible when Hung Against Wall 320 Tooth Powder, Ameri- can	Clean
Thirty-four Puzzle, The 2592 Thread, to Join on, in Crochet	Tools, Visible when Hung Against Wall 320 Tooth Powder, Ameri- can	Clean 393
Thirty-four Puzzle, The 2592 Thread, to Join on, in Crochet	Tools, Visible when Hung Against Wall 320 Tooth Powder, Ameri- can Can Foundary Tooth Powder, Cam- phorated 1688	Clean
Thirty-four Puzzle, The 2592 Thread, to Join on, in Crochet	Tools, Visible when Hung Against Wali 320 Tooth Powder, Ameri- can Tooth Powder, Cam- phorated Dooth Powder, Myrrh 1688 Tooth Powder, Myrrh	Clean
Thirty-four Puzzle, The 2592 Thread, to Join on, in Crochet	Tools, Visible when Hung Against Wali 320 Tooth Powder, Ameri- can Tooth Powder, Cam- phorated Dooth Powder, Myrrh 1688 Tooth Powder, Myrrh	Clean
Thirty-four Puzzle, The 2592 Thread, to Join on, in Crochet	Tools, Visible when Hung Against Wall 320 Tooth Powder, Ameri- can Cont Powder, Cam- phorated	Clean
Thirty-four Puzzle, The 2592 Thread, to Join on, in Crochet	Tools, Visible when Hung Against Walt 320 Tooth Powder, Ameri- can Cont Powder, Cam- phorated Phorated 1688 Tooth Powder, Myrrh 1689 Tooth Stopping, Gutta	Clean
Thirty-four Puzzle, The 2592 Thread, to Join on, in Crochet	Tools, Visible when Hung Against Wali 320 Tooth Powder, Ameri- can	Clean
Thirty-four Puzzle, The 2592 Thread, to Join on, in Crochet	Tools, Visible when Hung Against Wali 320 Tooth Powder, Ameri- can	Clean
Thirty-four Puzzle, The 2592 Thread, to Join on, in Crochet 1819 Three Card Loo 96 Three Stitches together, How to Knit	Tools, Visible when Hung Against Wali 320 Tooth Powder, Ameri- can can more and the powder, Cam- phorated phorated Tooth Powder, Myrrh 1683 Tooth Stopping, Gutta Percha Percha 2245 Tooth Stopping, Succe-	Clean
Thirty-four Puzzle, The 2592 Thread, to Join on, in Crochet	Tools, Visible when Hung Against Wali 320 Tooth Powder, Ameri- can 1690 Tooth Powder, Cam- phorated 1680 Tooth Powder, Myrrh 1689 1604 Tooth Powder, Quinine 1691 1604 Tooth Stopping, Gutta Percha 2245 Tooth Stopping, Succe- daneum 2446	Clean 393 Utility of the Kitchen 1033 V V,Use of, for W, Enigma on 215 Valerian, Nature and Uses of
Thirty-four Puzzle, The 2592 Thread, to Join on, in Crochet	Tools, Visible when Hung Against Wali 320 Tooth Powder, Ameri- can 1690 Tooth Powder, Cam- phorated 1680 Tooth Powder, Myrrh 1689 1604 Tooth Powder, Quinine 1691 1604 Tooth Stopping, Gutta Percha 2245 Tooth Stopping, Succe- daneum 2446	Clean 393 Utility of the Kitchen 1033 V V,Use of, for W, Enigma on 215 Valerian, Nature and Uses of
Thirty-four Puzzle, The 2592 Thread, to Join on, in Crochet	Tools, Visible when Hung Against Wall 320 Tooth Powder, Ameri- can can Dooth Powder, Cam- phorated Dooth Powder, Myrrh 1689 Tooth Stopping, Gutta Percha Percha 2245 Tooth Stopping, Succe- daneum 2446 Toothache, Cure for 645-2444	Clean
Thirty-four Puzzle, The 2592 Thread, to Join on, in Crochet	Tools, Visible when Hung Against Wall 320 Tooth Powder, Ameri- can Can	Clean
Thirty-four Puzzle, The 2592 Thread, to Join on, in Crochet	Tools, Visible when Hung Against Wall 320 Tooth Powder, Ameri- can Can	Clean
Thirty-four Puzzle, The 2592 Thread, to Join on, in Crochet	Tools, Visible when Hung Against Wali 320 Tooth Powder, Ameri- can 1690 Tooth Powder, Cam- phorated 1680 Tooth Powder, Quinine 1691 1689 Tooth Powder, Quinine 1691 1601 Tooth Stopping, Gutta 2245 Percha 2446 Tooth Stopping, Succe- daneum 2446 Toothache, Cure for 645-2444 Toopgraphical Models, to Construct	Clean
Thirty-four Puzzle, The 2592 Thread, to Join on, in Crochet 1819 Three Card Loo 96 Three Stitches together, How to Knit	Tools, Visible when Hung Against Wali 320 Tooth Powder, Ameri- can 1690 Tooth Powder, Cam- phorated 1683 Tooth Powder, Myrrh 1683 1683 Tooth Stopping, Gutta Percha 2245 Tooth Stopping, Succe- daneum 2246 Toothach, Cure for 645-2444 100 Tootosruct 2369 Tootosell, Imitation 100	Clean
Thirty-four Puzzle, The 2592 Thread, to Join on, in Crochet 1819 Three Card Loo 96 Three Stitches together, How to Knit	Tools, Visible when Hung Against Wali 320 Tooth Powder, Ameri- can 1690 Tooth Powder, Cam- phorated 1683 Tooth Powder, Myrrh 1683 1683 Tooth Stopping, Gutta Percha 2245 Tooth Stopping, Succe- daneum 2246 Toothach, Cure for 645-2444 100 Tootosruct 2369 Tootosell, Imitation 100	Clean
Thirty-four Puzzle, The 2592 Thread, to Join on, in Crochet	Tools, Visible when Hung Against Wali 320 Tooth Powder, Ameri- can 1690 Tooth Powder, Cam- phorated. 1680 Tooth Powder, Myrrh 1689 1681 Tooth Stopping, Gutta Percha 2245 Tooth Stopping, Succe- daneum 2446 Toothache, Cure for 645-2444 100 Topographical Models, to Construct 2369 Tortoiseshell, Imitation of 1423	Clean
Thirty-four Puzzle, The 2592 Thread, to Join on, in Crochet	Tools, Visible when Hung Against Wall 320 Tooth Powder, Ameri- can Can be addressed on the second s	Clean
Thirty-four Puzzle, The 2592 Thread, to Join on, in Crochet	Tools, Visible when Hung Against Wali 320 Tooth Powder, Ameri- can 1690 Tooth Powder, Cam- phorated. 1680 Tooth Powder, Myrrh 1689 1681 Tooth Stopping, Gutta Percha 2245 Tooth Stopping, Succe- daneum 2446 Toothache, Cure for 645-2444 100 Topographical Models, to Construct 2369 Tortoiseshell, Imitation of 1423	Clean
Thirty-four Puzzle, The 2592 Thread, to Join on, in Crochet 1819 Three Card Loo 96 Throet, Stichestogether, 1853 Thooat, Inflamed Gar- 526 Throat, Sore, Gargle for 2386 716 Thrushes, Care of. 2157 Thumb, Dislocated, Re- medy for. medy for. 614 The Ouloureux, Re- 718 medy for 644 St Uses 938	Tools, Visible when Hung Against Wall 320 Tooth Powder, Ameri- can 1690 Tooth Powder, Cam- phorated 1680 Tooth Powder, Quinine 1691 1681 Tooth Stopping, Gutta Percha 2245 Tooth Stopping, Succe- daneum 2446 Tootparbical Models, to Construct 2369 Tortoiseshell, Imitation of 1423 Towels, Worn, to Mend 304	Clean
Thirty-four Puzzle, The 2592 Thread, to Join on, in Crochet	Tools, Visible when Hung Against Wali 320 Tooth Powder, Ameri- can 1690 Tooth Powder, Cam- phorated 1680 Tooth Powder, Quinine 1691 1689 Tooth Powder, Quinine 1691 1601 Tooth Stopping, Gutta 2245 Percha 2245 Tooth Stopping, Succe- daneum 2446 Toothache, Cure for 645-2444 70opgraphical Models, to Construct 2369 7ortoiseshell, Imitation of 1423 Tow, Surgical Uses of Towels, Worn, to Mend 804 Towels, Worn, to Mend 474 (xv)	Clean
Thirty-four Puzzle, The 2592 Thread, to Join on, in Crochet 1819 Three Card Loo 96 Three Stitches together, How to Knit. 1853 Thmoat, Inflamed Gar- gle for 526 Throat, Sore, Gargle for 2386 Thrush, Remedy for 643 Thrushes, Care of 2157 Thumb, Dislocated, Re- medy for 644, 235 Theture of Allspice. 2207 Thicture of Camphor, Its Uses 938 Thncture, Ethereal 579 Thncture, efthereal 579 Thncture of Lemon Peel 2308	Tools, Visible when Hung Against Wall 320 Tooth Powder, Ameri- can 1690 Tooth Powder, Cam- phorated 1680 Tooth Powder, Quinine 1691 1681 Tooth Powder, Quinine 1691 1691 Tooth Stopping, Gutta Percha 2446 Tooth Stopping, Succe- daneum 2446 Tootonache, Cure for 645-2444 2369 Tortoiseshell, Imitation of 1423 Towels, Worn, to Mend 474 Taving Paper, to Make 2343 247	Clean
Thirty-four Puzzle, The 2592 Thread, to Join on, in Crochet 1819 Three Card Loo 96 Three Stitches together, How to Knit. 1853 Thmoat, Inflamed Gar- gle for 526 Throat, Sore, Gargle for 2386 Thrush, Remedy for 643 Thrushes, Care of 2157 Thumb, Dislocated, Re- medy for 644, 235 Theture of Allspice. 2207 Thicture of Camphor, Its Uses 938 Thncture, Ethereal 579 Thncture, efthereal 579 Thncture of Lemon Peel 2308	Tools, Visible when Hung Against Wall 320 Tooth Powder, Ameri- can 1690 Tooth Powder, Cam- phorated 1680 Tooth Powder, Quinine 1691 1681 Tooth Powder, Quinine 1691 1691 Tooth Stopping, Gutta Percha 2446 Tooth Stopping, Succe- daneum 2446 Tootonache, Cure for 645-2444 2369 Tortoiseshell, Imitation of 1423 Towels, Worn, to Mend 474 Taving Paper, to Make 2343 247	Clean
Thirty-four Puzzle, The 2592 Thread, to Join on, in Crochet	Tools, Visible when Hung Against Wali 320 Tooth Powder, Ameri- can 1690 Tooth Powder, Cam- phorated. 1680 Tooth Powder, Quinine 1691 1688 Tooth Stopping, Gutta Percha 2245 Tooth Stopping, Succe- daneum 2245 Tooth Stopping, Succe- daneum 2446 Tootoseshell, Imitation of 1423 Tow, Surgical Uses of Towels, Worn, to Mend 804 Tragacanth, Properties 2345	Clean
Thirty-four Puzzle, The 2592 Thread, to Join on, in Crochet	Tools, Visible when Hung Against Wali 320 Tooth Powder, Ameri- can 1690 Tooth Powder, Cam- phorated 1689 Tooth Powder, Myrrh 1689 1689 Tooth Stopping, Gutta Percha 2245 Tooth Stopping, Gutta Oothache, Cure for 645-2444 200 Toothstopping, Succe- daneum 2446 Tootrache, Cure for 645-2444 500 Tootsschell, Imitation of 1423 Tow, Surgical Uses of Towels, Worn, to Mend 474 (xv) 474 (xv) Tracing Paper, to Make 2343 7ragacanth, Properties and Uses of	Clean
Thirty-four Puzzle, The 2592 Thread, to Join on, in Crochet 1819 Three Card Loo 96 Throta, Sore, Gargle for 2366 710 Thrushes, Care of 2157 Thumb, Dislocated, Remedy for 643 medy for 644, 2355 Tincture of Allspice 938 Tincture, Ethereal 579 Tincture, of Lemon Peel 2308 710 Tin, Poisoning by, 717 Tinewe, Care of 444	Tools, Visible when Hung Against Wall 320 Tooth Powder, Ameri- can 1690 Tooth Powder, Cam- phorated. 1680 Tooth Powder, Quinien 1691 1683 Tooth Stopping, Gutta Percha 2245 Tooth Stopping, Succe- daneum 2446 Tootparbical Models, to Construct 2369 Tortoiseshell, Imitation of 1423 Tow, Surgical Uses of Towels, Worn, to Mend 2447 Tavelley Paper, to Make 2343 3269 Tragacanth, Properties and Uses of 304 Traveley F, cokkey for 783 Travelleys, Cockey for 430	Clean
Thirty-four Puzzle, The 2592 Thread, to Join on, in Crochet 1819 Three Card Loo 96 Throta, Sore, Gargle for 2366 710 Thrushes, Care of 2157 Thumb, Dislocated, Remedy for 643 medy for 644, 2355 Tincture of Allspice 938 Tincture, Ethereal 579 Tincture, of Lemon Peel 2308 710 Tin, Poisoning by, 717 Tinewe, Care of 444	Tools, Visible when Hung Against Wall 320 Tooth Powder, Ameri- can 1690 Tooth Powder, Cam- phorated. 1680 Tooth Powder, Quinien 1691 1683 Tooth Stopping, Gutta Percha 2245 Tooth Stopping, Succe- daneum 2446 Tootparbical Models, to Construct 2369 Tortoiseshell, Imitation of 1423 Tow, Surgical Uses of Towels, Worn, to Mend 2447 Tavelley Paper, to Make 2343 3269 Tragacanth, Properties and Uses of 304 Traveley F, cokkey for 783 Travelleys, Cockey for 430	Clean
Thirty-four Puzzle, The 2592 Thread, to Join on, in Crochet	Tools, Visible when Hung Against Wali 320 Tooth Powder, Ameri- can 1690 Tooth Powder, Cam- phorated. 1690 Tooth Powder, Quinine 1691 1691 Tooth Powder, Quinine 1691 100th Stopping, Gutta Percha 2245 Tooth Stopping, Gutta 2446 100th Stopping, Succe- daneum 2446 Toothsche, Cure for 645-2444 100ographical Models, to Construct 2369 Torv, Surgical Uses of Tow, Surgical Uses of Towels, Worn, to Mend Tragacanth, Properties and Uses of 474 (xv) Tragacanth, Properties and Uses of 783 Trays, Japanned, to 100	Clean
Thirty-four Puzzle, The 2592 Thread, to Join on, in Crochet	Tools, Visible when Hung Against Wall 320 Tooth Powder, Ameri- can 1690 Tooth Powder, Cam- phorated 1680 Tooth Powder, Quinine 1691 1683 Tooth Stopping, Gutta Percha 2245 Tooth Stopping, Succe- daneum 2446 Toothache, Cure for 645-2444 Tooparphical Models, to Construct 2369 Tortoiseshell, Imitation of 472 304 Towels, Worn, to Mend 474 (xv) Tracing Paper, to Make 2343 Tragacanth, Properties and Uses of 783 Travellers, Cookery for Clean 393	Clean
Thirty-four Puzzle, The 2592 Thread, to Join on, in Crochet	Tools, Visible when Hung Against Wali 320 Tooth Powder, Ameri- can 1690 Tooth Powder, Cam- phorated 1680 Tooth Powder, Quinine 1691 1691 Tooth Powder, Quinine 1691 100th Stopping, Gutta Percha 2245 Tooth Stopping, Succe- daneum 2446 Toothsche, Cure for 645-2444 1000 Tootsiseshell, Imitation of 1423 Tow, Surgical Uses of Tows, Surgical Uses of Tragacanth, Properties and Uses of 804 Tragacanth, Properties and Uses of 783 Travellers, Cookery for Trays, Japanned, to 783	Clean
Thirty-four Puzzle, The 2552 Thread, to Join on, in Grochet	Tools, Visible when Hung Against Wali 320 Tooth Powder, Ameri- can 1690 Tooth Powder, Cam- phorated. 1690 Tooth Powder, Quinine 1691 1688 Tooth Powder, Quinine 1691 100th Stopping, Gutta Percha Percha 2245 Tooth Stopping, Succe- daneum 2446 Toothsche, Cure for 645-2444 269 Tortoiseshell, Imitation of 1423 Tow, Surgical Uses of Toragacanth, Properties and Uses of 804 Tragacanth, Properties and Uses of 788 Travellers, Cookery for 430 7430 Trays, Japanned, to Clean 393	Clean
Thirty-four Puzzle, The 2592 Thread, to Join on, in Crochet	Tools, Visible when Hung Against Wali 320 Tooth Powder, Ameri- can 1690 Tooth Powder, Cam- phorated 1680 Tooth Powder, Myrrh 1689 1691 Tooth Powder, Quinine 1691 1601 Tooth Powder, Quinine 1691 2016 Tooth Stopping, Gutta Percha 2245 Tooth Stopping, Succe- daneum 2446 Toothache, Cure for 645-2444 269 Tortoiseshell, Imitation of 1423 Tow, Surgical Uses of 804 Toraling Paper, to Make 2843 Tragacanth, Properties and Uses of Travellers, Cookery for Trays, Japanned, to 783 Clean 393 Treatment of Ailments by Homeopathy 930	Clean
Thirty-four Puzzle, The 2592 Thread, to Join on, in Grochet	Tools, Visible when Hung Against Wall 320 Tooth Powder, Ameri- can 1690 Tooth Powder, Cam- phorated. 1680 Tooth Powder, Quinien 1691 1683 Tooth Stopping, Gutta Percha 2245 Tooth Stopping, Succe- daneum 2246 Tooth Stopping, Succe- daneum 2446 Toothsche, Cure for 645-2444 700 graphical Models, to Construct 2369 Tortoiseshell, Imitation of 1423 Tow, Surgical Uses of Tragacanth, Properties and Uses of 804 Trayellers, Cookery for Clean 783 Tratment of Ailments by Homeopathy. 333 Treatment of Ailments by Homeopathy. 330	Clean
Thirty-four Puzzle, The 2592 Thread, to Join on, in Grochet	Tools, Visible when Hung Against Wall 320 Tooth Powder, Ameri- can 1690 Tooth Powder, Cam- phorated. 1680 Tooth Powder, Quinien 1691 1683 Tooth Stopping, Gutta Percha 2245 Tooth Stopping, Succe- daneum 2246 Tooth Stopping, Succe- daneum 2446 Toothsche, Cure for 645-2444 700 graphical Models, to Construct 2369 Tortoiseshell, Imitation of 1423 Tow, Surgical Uses of Tragacanth, Properties and Uses of 804 Trayellers, Cookery for Clean 783 Tratment of Ailments by Homeopathy. 333 Treatment of Ailments by Homeopathy. 330	Clean
Thirty-four Puzzle, The 2592 Thread, to Join on, in Grochet	Tools, Visible when Hung Against Wali 320 Tooth Powder, Ameri- can 1690 Tooth Powder, Cam- phorated 1680 Tooth Powder, Quinine 1691 1691 Tooth Powder, Quinine 1691 100th Stopping, Gutta Percha 2245 Tooth Stopping, Succe- daneum 2446 Toothsche, Cure for 645-2444 1000 Tootsiseshell, Imitation of 1423 Tow, Surgical Uses of 804 Towels, Worn, to Mend 474 (xv) Tragacanth, Properties and Uses of 783 Travellers, Cookery for 333 Treatment of Allments by Homeopathy	Clean
Thirty-four Puzzle, The 2592 Thread, to Join on, in Grochet	Tools, Visible when Hung Against Wall 320 Tooth Powder, Ameri- can 1690 Tooth Powder, Cam- phorated 1680 Tooth Powder, Quinien 1691 1683 Tooth Stopping, Gutta Percha 2245 Tooth Stopping, Succe- daneum 2446 Tootpathela Models, to Construct 269 Tortoiseshell, Imitation of 1423 Towels, Worn, to Make 2843 17ragacanth, Properties and Uses of Travellers, Cookery for 430 783 Travellers, Cookery for 430 333 Treatment of Allments by Homecopathy	Clean
Thirty-four Puzzle, The 2592 Thread, to Join on, in Crochet 1819 Three Card Loo 96 Throat, Sore, Gargle for 2366 716 Thrushes, Care of 2157 The Obloaureux, Remedy for 644 medy for 644 Thoture of Lamon Peel 2308 716 Tincture of Lemon Peel 2308 716 Tin, Poisoning by, 77 Tractment for 1349 Tin-Ware, Care of 444 Throware, to Clean 413 Titled Persons, to Ad 25 Toads, Uses of, In Gar 26 dens Properly 225 Toads, Anchovy 202 Toddy	Tools, Visible when Hung Against Wali 320 Tooth Powder, Ameri- can 1690 Tooth Powder, Cam- phorated 1680 Tooth Powder, Quinine 1691 1681 Tooth Powder, Quinine 1691 1001 Tooth Powder, Quinine 1691 2245 Tooth Stopping, Gutta Percha 2245 Tooth Stopping, Succe- daneum 2446 Topographical Models, to Construct 2369 Tortoiseshell, Imitation of 1423 Tow, Surgical Uses of 804 Toraing Paper, to Make 2343 7ragacanth, Properties and Uses of Tragetlers, Cookery for 430 783 Treatment of Aliments by Homeopathy 930 Trefoil Tatting 1838 Trees, Mildew on, to Remove 278	Clean
Thirty-four Puzzle, The 2592 Thread, to Join on, in Grochet	Tools, Visible when Hung Against Wali 320 Tooth Powder, Ameri- can 1690 Tooth Powder, Cam- phorated 1680 Tooth Powder, Quinine 1691 1681 Tooth Powder, Quinine 1691 1001 Tooth Powder, Quinine 1691 2245 Tooth Stopping, Gutta Percha 2245 Tooth Stopping, Succe- daneum 2446 Topographical Models, to Construct 2369 Tortoiseshell, Imitation of 1423 Tow, Surgical Uses of 804 Toraing Paper, to Make 2343 7ragacanth, Properties and Uses of Tragetlers, Cookery for 430 783 Treatment of Aliments by Homeopathy 930 Trefoil Tatting 1838 Trees, Mildew on, to Remove 278	Clean

LOVE AND A COUGH CANNOT BE HID.

No.	No.
Veal Sausages, to Make 1189	Vermin Killer, Borax,
Veal, Shoulder of, to	as a 2314
Roast 1050	Vesicants, Medical Pro-
Veal Sweetbread, to	perties of
Roast 1052	Vessels, Glass, to Clean 391 Victoria Braid 1895
Veal, to Choose 13 Veal, to Mince. 13 Veal, to Mince. 1144 Veal, to Stew 1135 Veal, to Stew 1135 Veal, Various Joints of, Described 28 (r)	Vinegar, Cheap and
Veal, to Roast	Good
Veal, to Stew	Vinegar, Cress 2210
Veal, Various Joints of.	Vinegar Horseradish 2/18
Described 28 (v)	Vinegar, Mint 2209
Described	Vinegar, Mint
Vegetable Irritant Poi-	Vinegar, Raspberry 2285
sons, Treatment for 1361	Vingt-un, Game of,
Vegetable Soup 1213	
Vegetables for Children 2076	Vingt-un, Method of Playing 114 Violent Shocks, Effects
Vegetables, for Dinner, Where to Set them 2625	Violent Shocks Effects
Vegetables for Pickling	of 1329
Vegetables for Pickling 37, 38 (vi)	Violet, Why Unfavour-
Vegetables, Preserva- tion of	of
tion of 1096	plexion 1805
Vegetables, Quality of 1091	plexion
Vegetables, Quality of 1091 Vegetables, to Boil 1093-1097-1100	quette of 1927
1093-1097-1100	Visiting the Sick, Can-
regetables, to choose 1031	tions Respecting 1373 Visits, Etiquette of 1936
Vegetables, to Choose Fresh 1101	Visits, Etiquette of 1936 Visits of Condolence,
Fresh 1101 Vegetables, to Cleanse	Etiquette of
from Insects 1102	Etiquette of 1976 Vitremanie, Art of 2559 Vitriol, White, Nature
Vegetables, to Cut or	Vitriol. White, Nature
	and Uses of
Vegetables, to Prepare	volatile Dalt, Mature
for Cooking 1088	and Uses of 106
Vegetables, to Wash	Vowels, Sounds of, In-
Vegetables, to Wash and Clean	Vowels, Sounds of, In- fluenced by Accentua-
Vegetables, to Wash	Vowels, Sounds of, In- fluenced byAccentua- tion
Vegetables. When in	Vowels, Sounds of, In- fluenced by Accentua-
Vegetables, When in Season	Vowels, Sounds of, In- fluenced byAccentua- tion
Vegetables, When in Season	and Cses of
Vegetables, When in Season	Vowels, Sounds of, In- fluenced byAccentua- tion
Vegetables, When in Season	And Cses of
Vegetables, When in Season 31-42 (tv) Vegetables, When Indi- gestible 1100 Vegetation, Maturity of 1624-1627 Veil, White Lace, to	and Cses of 102 Yowels, Sounds of, In- fluenced by Accentua- tion 184 Vulgarity, Avoidance of 1994 W W W
Vegetables, When in Season 31-42 (iv) Vegetables, When Indi- gestible 1100 Vegetation, Maturity of 1624-1627 Veil, White Lace, to Wash 2731	And Uses of
Vegetables, When in Season 31-42 (Iv) Vegetables, When Indi- gestible 1100 Vegetation, Maturity of 1624-1627 Veil, White Lace, to Wash 2731 Velvet, Grease from, to	And Uses of
Vegetables, When in Season 31-42 (iv) Vegetables, When Indi- gestible 1100 Vegetation, Maturity of 1624-1627 Veil, White Lace, to Wash 2731 Velvet, Grease from, to Remove 433	And Uses of
Vegetables, When in Season 31-42 (iv) Vegetables, When Indi- gestible 1100 Vegetation, Maturity of 1624-1627 Veil, White Lace, to Wash 2731 Velvet, Grease from, to Remove 433	And Uses of
Vegetables, When in Season 31-42 (tv) Vegetables, When Indi- gestible	And Uses of
Vegetables, When in Season 31-42 (iv) Vegetables, When Indi- gestible 1100 Vegetation, Maturity of 1624-1627 Veil, White Lace, to Wash 2731 Velvet, Grease from, to Remove 433 Velvet, to Renovate 2263 Venice Turpentine, Pro- perties and Uses of 749	And Uses of
Vegetables, When in Season 31-42 (iv) Vegetables, When Indi- gestible 1100 Vegetation, Maturity of 1624-1627 Veil, White Lace, to Wash 2731 Velvet, Grease from, to Remove 433 Velvet, to Renovate 2263 Venice Turpentine, Pro- perties and Uses of 749	And Coses of
Vegetables, When in Season 31-42 (iv) Vegetables, When Indi- gestible 1100 Vegetation, Maturity of 1624-1627 Veil, White Lace, to Wash 2731 Velvet, Grease from, to Remove 433 Velvet, to Renovate 2263 Venice Turpentine, Pro- perties and Uses of 749	And Cses of
Vegetables, When in Season 31-42 (iv) Vegetables, When Indi- gestible 1100 Vegetables, When Indi- gestible 1100 Vegetation, Maturity of 1624-1627 Veil, White Lace, to Wash 2731 Velvet, Grease from, to Remove 433 Velvet, to Renovate 2263 Venice Turpentine, Pro- perties and Uses of 749	And Cses of
Vegetables, When in Season 31-42 (iv) Vegetables, When Indi- gestible 1100 Vegetables, When Indi- gestible 1100 Vegetation, Maturity of 1624-1627 Veil, White Lace, to Wash 2731 Velvet, Grease from, to Remove 433 Velvet, to Renovate 2263 Venice Turpentine, Pro- perties and Uses of 749	And Cses of
Vegetables, When in Season 31-42 (iv) Vegetables, When Indi- gestible 1100 Vegetables, When Indi- gestible 1100 Vegetation, Maturity of 1624-1627 Veil, White Lace, to Wash 2731 Velvet, Grease from, to Remove 433 Velvet, to Renovate 2263 Venice Turpentine, Pro- perties and Uses of 749	And Cose of
Vegetables, When in Season	And Cses of
Vegetables, When in Season	And Coses of
Vegetables, When in Season	And Coses of
Vegetables, When in Season	And Coses of
Vegetables, When in Season	And Coses of
Vegetables, When in Season	And Coses of
Vegetables, When in Season	And Cses of
Vegetables, When in Season	And Cose of
Vegetables, When in Season	And Cses of
Vegetables, When in Season	And Cose of

	No.
Warmth, Dry, to the Body, Best Mode of Applying Warmth for the Body, Desirability of	2.0.
Body, Best Mode of	
Applying	837
Warmth for the Body,	916
Desirability of	210
Exercise Best for	
Warning a Preven- Washing, a Preven- Washing, a Preven-	917
Warts, Cure for	2427
Washing, a Preven- tive of Infection 1733- Washing, Economy of,	1731
Washing Economy of.	
Various Processes	2741
Washing Machinery for	2738
Washing Muslins and	2743
Chintzes	6140
Soap and Labour in	2739
Washing Soda as a	-
Washing Soda as a Freezing Mixture	2152
	2736
Washing, to Prenare	2100
of Soapsuds	2737
Washing with Lime, Directions 2734 Wasp Sting, Cure for	
Directions 2734	-2735
Wasp Sting, Cure for	2430
Wasps, to Destroy Waste, Caution Against Waste Paper, Economy	286 447
Waste Paper, Economy	
of	828
Wasting of Fluid Part	010
of Wasting of Fluid Part of Body Wasting of Solid Part of Body	912
of Body	911
Water, Adulteration of	2758
Water, Adulteration of Water as a Beverage,	
Excellence of	912 1126
Water Cress, to Stew	1120
Water Cress, to Stew Water, Effect of, on Meat, if Left in, when	
	1010
Water, Erect Position	
In 1403	-1404
nare for Washing	2737
Water, Hard, to Soften	342
Water, Hot, Efficacy of	2453
water, Erect Fostion in	1720
water in Holland easily Obtained Water on the Brain, Remedy for Water, Soft, to Prepare Water will Incrust cer- tain Vessels	1730
Remedy for	647
Water, Soft, to Prepare	458
Water will Incrust cer-	041
tain Vessels Waterproofing for Boots	341
and Shoes	2245
Wax Flowers, to Make	
2525	-2536
Wax Fruits, to Make	0547
2525-2537 Wax Models, to Make	-2547 2381
Wax, to Remove from	2001
Cloth	2260
Weather, Its Effects on	1000
LUC DIOOU	TICO
Weather Precautions Weather, Signs of	967 962
fricatier, bigus of anno	

.

Digitized by Microsoft ®

AIL'S WELL THAT ENDS WELL.

.

Welding Breakfast.	No.
Welding Breakfast, Etiquette of Wedding, Bridegroom's	1950
Wedding, Bridegroom's	
Position in Church Wedding Cake, Almond	1945
Wedding Cake, Almond	
Icing for	1955
Wedding Cake, Sugar	
Icing for	1956
Wedding Cake, Re-	
ceint for	1954
Wedding Cards Eti-	
Wedding Cake, Almond Icing for	1951
Wedding Ceramony	1001
Formularies ofter	1948
Wedding Dress Choice	1040
Formularies after Wedding Dress, Choice of Wedding Fees, Aniount of Wedding, Order of Going to and Coming from Church 1944 Wedding, Position of	1943
Wudding Foor Amount	1040
Wedding Fees, Amount	1947
Walding Ondon of	1341
Wedding, Order of	
Going to and Coming	1949
Iroin Church 1944	1343
Wedding, Position of Bridesmaids	1943
Bridesmalus	1942
weading, Signature of	1010
Register in Vestry	1948
Wedding, Reception	-
After, Etiquette of	1952
Wedding Ring, Why	
Worn on Fourth	
Finger	1980
Wedding Rings, Origin	
of Wearing	1979
Wedding Tour, Best	1000
Places for	1953
Weights and Measures	100
Bridesmaids Wedding, Signature of Register in Vestry Wedding, Reception After, Etiquette of Wedding Ring, Why Worn on Fourth Finger Wedding Rings, Origin of Wearing Wedding Tour, Best Places for Weights and Massures for Medicine	661
Weights and Measures for Medicine	661
Weights and Measures for Medicine Weights for Medicine, How Marked	661 662
Weights and Measures for Medicine Weights for Medicine, How Marked Wet Blankets for Fire Wheeling York	661 662 1330
Weights and Measures for Medicine	661 662 1330 1880
Weights and Measures for Medicine Weights for Medicine, How Marked Wet Blankets for Fire Wheeling Yarn Wheel, Alum	661 662 1330 1880 2304
Weights and Measures for Medicine. Weights for Medicine, How Marked Wet Blankets for Fire Wheeling Yarn Whey, Alum Whisky Toddy Whist Toddy	661 662 1330 1880 2304 2282
How Marked Wet Blankets for Fire Wheeling Yarn Whey, Alum Whisky Toddy Whist, Principles of	661 662 1330 1880 2304 2282 73-79
How Marked Wet Blankets for Fire Wheeling Yarn Whey, Alum Whisky Toddy Whist, Principles of	661 662 1330 1880 2304 2282 73-79 648
How Marked Wet Blankets for Fire Wheeling Yarn Whey, Alum Whisky Toddy Whist, Principles of	
How Marked Wet Blankets for Fire Wheeling Yarn Whey, Alum Whisky Toddy Whist, Principles of	2498
How Marked Wet Blankets for Fire Wheeling Yarn Whey, Alum Whisky Toddy Whist, Principles of	2498
How Marked Wet Blankets for Fire Wheeling Yarn Whey, Alum Whisky Toddy Whist, Principles of	2498
How Marked Wet Blankets for Fire Wheeling Yarn Whey, Alum Whisky Toddy Whist, Principles of	2498
How Marked Wet Blankets for Fire Wheeling Yarn Whey, Alum Whisky Toddy Whist, Principles of	2498 74 75 76
How Marked Wet Blankets for Fire Wheeling Yarn Whey, Alum Whisky Toddy Whist, Principles of	2498 74 75 76 79
How Marked How Marked Whey, Alum Whey, Alum Whist, Principles of Whites, Remedy for Whites, Remedy for White, Remedy for White, Remedy for White, Terms Used in Whist, Terms Used in Whist, Maxims for Whist, Advice to Players at White Mice, Care of	2498 74 75 76 79 2168
How Marked How Marked Whey, Alum Whey, Alum Whist, Principles of Whites, Remedy for Whites, Remedy for White, Remedy for White, Remedy for White, Terms Used in Whist, Terms Used in Whist, Maxims for Whist, Advice to Players at White Mice, Care of	2498 74 75 76 79 2168
How Marked How Marked Whey, Alum Whey, Alum Whist, Principles of Whites, Remedy for Whites, Remedy for White, Remedy for White, Remedy for White, Terms Used in Whist, Terms Used in Whist, Maxims for Whist, Advice to Players at White Mice, Care of	2498 74 75 76 79 2168
How Marked How Marked Whey, Alum Whey, Alum Whist, Principles of Whites, Remedy for Whites, Remedy for White, Remedy for White, Remedy for White, Terms Used in Whist, Terms Used in Whist, Maxims for Whist, Advice to Players at White Mice, Care of	2498 74 75 76 79 2168
How Marked How Marked Whey, Alum Whey, Alum Whist, Principles of Whites, Remedy for Whites, Remedy for White, Remedy for White, Remedy for White, Terms Used in Whist, Terms Used in Whist, Maxims for Whist, Advice to Players at White Mice, Care of	2498 74 75 76 79 2168
How Marked How Marked Whey, Alum Whey, Alum Whist, Principles of Whites, Remedy for Whites, Remedy for White, Remedy for White, Remedy for White, Terms Used in Whist, Terms Used in Whist, Maxims for Whist, Advice to Players at White Mice, Care of	2498 74 75 76 79 2168
How Marked How Marked Whey, Alum Whey, Alum Whist, Principles of Whites, Remedy for Whites, Remedy for White, Remedy for White, Remedy for White, Terms Used in Whist, Terms Used in Whist, Maxims for Whist, Advice to Players at White Mice, Care of	2498 74 75 76 79 2168
How Marked How Marked Whey, Alum Whey, Alum Whist, Principles of Whites, Remedy for Whites, Remedy for White, Remedy for White, Remedy for White, Terms Used in Whist, Terms Used in Whist, Maxims for Whist, Advice to Players at White Mice, Care of	2498 74 75 76 79 2168
How Marked	2498 74 75 76 79 2168 727 958 1586
How Marked How Marked Whey, Alum Whey, Alum Whist, Principles of Whites, Remedy for Whites, Remedy for White, Remedy for White, Remedy for White, Terms Used in Whist, Terms Used in Whist, Maxims for Whist, Advice to Players at White Mice, Care of	2498 74 75 76 79 2168 727 958 1586

	No.
Wlfe's Wearing Ap.	
parel, &c., Cannot be Willed Away	
Willed Away	1595
Widgeon, to Dress	1235
Wild Duck, to Dress	1233
Wild Duck, Sauce for	1234
Will on Cadiail Banaga	-1599
tion of 1590 1500	1500
Wildgeon, to Dress Wild Duck, to Dress Wild Duck, to Dress Wild Duck, Sauce for Will, to Make 1585- Will or Codicil, Revoca- tion of 1589-1590- Will or Codicil, Altera- tico to	-1054
tion in	1591
tion in	1001
Wills, to Search for Wills, Validity of 1587- Window Curtains on Fire	1593
Wills, to Search for	1584
Wills, Validity of 1587.	-1588
Window Curtains on	
Fire Windows Open at Night, Bad Effect of	1382
Windows Open at	
Night, Bad Effect of	2068
Wine, at Dinner, to	0000
Whe, at Diffield, to Serve	2630
Wine Biscuits	2106
Wine, Blackberry	2277 2278
Wine, Elderberry	2275
WineStains from Linen	2210
to Remove	426
Wine, Turnip	2276
Wines. Home-made.	
Varlous	2272
Varlous	
2190, 2192, 2194,	2196
Woman's Conversation	216
	210
Women, Christian	
Women, Christian Names of	972
Wood, to Stain 1430.	
Wood, to Stain 1430	9 72 1439
Wood, to Stain 1430	972 1439 1193
Wood, to Stain 1430	9 72 1439
Wood, to Stain 1430 Woodcocks, Scotch, to Prepare Woodcocks, to Carve Wooden Models, to	9 72 1439 1193 2674
Wood, to Stain 1430 Woodcocks, Scotch, to Prepare Woodcocks, to Carve Wooden Models, to	972 1439 1193 2674 -2359
Names of Wood, to Stain 1430 Woodcocks, Scotch, to Prepare Woodcocks, to Carve Wooden Models, to Construct 2357 Wooden Ware, Care of Wooden Ware, Care of	972 1439 1193 2674 -2359
Names of Wood, to Stain 1430 Woodcocks, Scotch, to Prepare Woodcocks, to Carve Wooden Models, to Construct 2357 Wooden Ware, Care of Wooden Ware, Care of	972 1439 1193 2674 -2359 444 1873
Names of Wood, to Stain 1430 Woodcocks, Scotch, to Prepare Woodcocks, to Carve Wooden Models, to Construct 2357 Wooden Ware, Care of Wooden Ware, Care of	972 1439 1193 2674 -2359
Names of Wood, to Stain 1430 Woodcocks, Scotch, to Prepare Woodcocks, to Carve Wooden Models, to Construct 2357 Wooden Ware, Care of Wooden Ware, Care of	972 1439 1193 2674 -2359 444 1873 1878 -2717
Names of Wood, to Stain 1430 Woodcocks, Scotch, to Prepare Woodcocks, to Carve Wooden Models, to Construct 2357 Wooden Ware, Care of Wooden Ware, Care of	972 1439 1193 2674 -2359 444 1873 1878
Names of Wood, to Stain 1430 Woodcocks, Scotch, to Prepare Woodcocks, to Carve Wooden Models, to Construct 2357 Wooden Ware, Care of Wooden Ware, Care of	972 1439 1193 2674 -2359 444 1873 1878 -2717 442
Mames of Wood, to Stain 1430 Woodcocks, Scotch, to Prepare Woodcocks, to Carve Woodcocks, to Carve Woodcocks, to Carve Woodcocks, to Carve Wood, other Kinds of Wool, other Kinds of Wool, to Dye Woollen Clothes, to Woollen Dresses, Co- loured, to Clean	972 1439 1193 2674 -2359 444 1873 1878 -2717
Names of Wood, to Stain 1430 Woodcocks, Sotch, to Prepare Woodcocks, to Carve Wooden Models, to Construct 2357 Wood, German or Berlin Wool, Other Kinds of Wool, to Dye 2711 Woollen Clothes, to Wash Woolen Dresses, Co- loured, to Clean Worcester Sausages, to	972 1439 1193 2674 -2359 444 1873 1878 -2717 442 2721
Names of Wood, to Stain 1430 Woodcocks, Sotch, to Prepare Woodcocks, to Carve Wooden Models, to Construct 2357 Wood, German or Berlin Wool, Other Kinds of Wool, to Dye 2711 Woollen Clothes, to Wash Woolen Dresses, Co- loured, to Clean Worcester Sausages, to	972 1439 1193 2674 -2359 444 1873 1878 -2717 442 2721 1187
Names of Wood, to Stain 1430 Woodcocks, Sotch, to Prepare Woodcocks, to Carve Wooden Models, to Construct 2357 Wood, German or Berlin Wool, Other Kinds of Wool, to Dye 2711 Woollen Clothes, to Wash Woolen Dresses, Co- loured, to Clean Worcester Sausages, to	972 1439 1193 2674 -2359 444 1873 1878 -2717 442 2721
Mames of	972 1439 1193 2674 -2359 444 1873 1878 -2717 442 2721 1187 166
Mames of	972 1439 1193 2674 -2359 444 1873 1878 -2717 442 2721 1187
Mames of	972 1439 1193 2674 -2359 444 1873 1878 -2717 442 2721 1187 166
Mames of	972 1439 1183 2674 -2359 444 1873 1878 -2717 442 2721 1187 166 168
Names of Wood, to Stain 1430 Woodcocks, Sotch, to Prepare	972 1439 1193 2674 -2359 444 1873 1878 -2717 442 2721 1187 166
Names of Wood, to Stain 1430 Woodcocks, Sotch, to Prepare	972 1439 1153 2674 -2359 444 1873 1878 -2717 442 2721 1187 166 168 197
Names of Wood, to Stain 1430 Woodcocks, Sotch, to Prepare	972 1439 1153 2674 -2359 444 1873 1878 -2717 442 2721 1187 166 168 197
Mames of	972 1439 1153 2674 2359 444 1873 1878 2721 2721 1187 166 168 197 2181
Mames of	972 1439 1153 2674 2359 444 1873 1878 2721 2721 1187 166 168 197 2181
Manes of	972 1439 1183 2674 2359 444 1873 1878 -2717 442 2721 1187 166 168
Names of	972 1439 1193 2674 2359 444 1873 1878 2717 442 2721 1187 166 168 197 2181 190
Manes of	972 1439 1193 2674 2359 444 1873 1878 2717 442 2721 1187 166 168 197 2181 190

	No
Work, How to Accom-	
plish	460
Work, How to Accom- plish Wormwood, Nature	
and Uses of	718
Worms, Homeopathic	
Remedies for	599
Worms in the Intes-	000
tines, Remedies for	
579, 580	640
Wonsted Stachings to	
Worsted Stockings, to Mend Wounds and Cuts,	2264
Mend	6404
wounds and Cuts,	1004
Treatment of	1324
Wounds, Homeopathic	0.04
Treatment of	934
Wow Wow Sauce	2230
Wrapping Paper, to	
Purchase	325
Writing for the Press,	
Directions for	247
Writing Ink, to Re-	
move from Paper	437
Writing Materials, Ad-	
vice Respecting	232
Writing Paper and Books, Economy of	
Books, Economy of	446
Writing Paper and EL.	110
velopes should be	
Clean 223	2.031
VICELL	-601

Y

Yak Lace and Fringe	1.385
Yeast, Economical, to	
Make	1005
Yeast Poultice	809
Yeast, to Make 1003-	-1004
Yellow Blinds in Small	
Pox	586
Yellow Lotion	533
Yorkshire Dialect, Er-	
rors of	175
Yorkshire Dialec', Ex-	
ample of	178
Yorkshire Pudding	1036
Young, Counsels for the	2185
YoungLadies, Advice to	2186
Young Lady's Toilette	0100
(Poetry)	1713
Youth, to Preserve	1110
Health in	1769
Yule Cake	
1.110 Oaks	GTIT

\mathbf{Z}

Zincand Camphor Eye-	483
wash	480
Zinc and Lead Eyewash	480
Zinc, Poisoning by,	
Treatment for	1350
Zinc, Sulphate of, Na-	-
tare and Uses of	727

william rider and son, printers, London. Digitized by Microsoft ®

WORKS ON GARDENING.

BY THE LATE GEORGE GLENNY, F.R.H.S.

"Mr. Glenny is so great an authority on all matters relating to the garden, that we hail the publication of these works with much pleasure."—Oxford Journal.

"The merest tyro may take spade in hand, and, under the direction of these books, raise a little Eden around him. They are published at so reasonable a price that they may come into the possession of anyone who desires to be instructed by them."— Glasgow Herald.

"Thoroughly practical in their nature, containing plain instructions in a clear and comprehensible form."—Sun.

- Glenny's Culture of Flowers and Plants. Crown 8vo, cloth gilt, 55. 6d.
- Glenny's Culture of Fruit and Vegetables. Crown 8vo, cloth gilt, 5s. 6d.
- Glenny's Gardener's Every-day Book of Horticulture and Floriculture. Crown 8vo, cloth gilt, 5s. 6d.
- Glenny's Complete Handbook to the Flower Garden and Greenhouse. Crown 8vo, cloth gilt, 5s. 6d.
- Glenny's Manual of Practical Gardening. Crown 8vo, cloth gilt, 55. 6d.
- Glenny's Handy Book on Gardening, with the Golden Rules for Gardeners. 37th Thousand. Crown 8vo, sewed, 15.
- Glenny's Gardening for the Million, and Amateur's and Cottager's Guide. 135th Thousand. Thoroughly revised. Fcap. 8vo, cloth limp, 6d.

"Mr. Glenny's little book speaks for itself. We remember it years ago, but its hints and directions are all perennial. They are good and useful now as when they were first indited; and does not the sale of one hundred and thirty-five thousand sufficiently stamp the intrinsic value of the publication?"—Live Stock Journal.

Glenny's Properties of Flowers and Plants. The acknowledged Standard. Fourth Edition. Crown 8vo, limp, 15.

- Modern Window Gardening, treated under Aspects—North, South, East, and West. With Instructions for the Culture of Flowering Plants specially suited to each Aspect, Indoor or Outdoor, in Town or Country; and with Practical Information for Amateurs on the best Modes of growing remunerative Crops of Fruits and Vegetables. By SAMUEL WOOD, Author of "Good Gardening," "Multum-in-Parvo Gardening," &c. Crown 8vo, cloth, 2s. 6d.
- Garden Manual (The). For the Kitchen, Fruit, and Flower Garden. By the Editors of *The Journal of Horticulture*. 41st Thousand. Fcap. 8vo, cloth, 15. 6d.
- Gardener's and Farmer's Reason Why. Containing some Thousands of Reasons, assigned by DAVY, LIEBIG, FORBES, &c., for various Facts and Phenomena in the Cultivation of Vegetables and Tillage of the Soil. By the Author of "The Reason Why." Crown Svo, cloth, 22. 6d.

"A compact volume, calculated to be at once interesting and instructive to the general reader, and invaluable as *uade mecum* to those engaged in the cultivation of the soil."— Newcastle Express.

London : HOULSTON & SONS, Paternoster Square, E.C.

WORKS ON GARDENING, &c.-Continued.

ROYAL HORTICULTURAL SOCIETY'S PRIZE ESSAY.

Cottage Gardening. By E. W. BADGER, F.R.H.S. Suitable for Amateurs generally, but particularly for Cottagers. Third Edition. Fcap., sewed, 3d.

Supplied for Distribution in packets of 25 copies, post free, for 5s. 6d.

"This little Manual- the Essay to which the Royal Horticultural Society awarded Mr. Egerton Hubbard's Prize in 1870-should be in the hands of every cottager who takes a delight in his garden. . . Affords information on every subject upon which the cottager needs to be enlightened."-Reading Mercury.

Gardener (The). (INDUSTRIAL LIBRARY.) A Handbook for the Professional as well as the Amateur. With a Calendar for Monthly Operations. Fcap. 8vo, cloth, 15. 6d.

Italy in England: Cultivation, under glass, of Choice Fruits, Flowers, and Vegetables. By BENJAMIN LOOKER. Fcp. 8vo, swd., 15.

Manuals for the Many, comprising the following :--

Gardening, 3d,	Kitchen Gardening, 4d.	Greenhouses, od.
Allotment Farming, 3d.	Flower Gardening, 4d.	Poultry Book, 6d.
Manures, 3d.	Fruit Gardening, 4d.	Rabbit Book, 6d.
Bee-Keeping, 4d.	Florists' Flowers, 4d.	Window Gardening, 9d.

Modern Peach Pruner. By the Rev. T. C. BREHAUT. With numerous Illustrations. Fcap. 8vo, cloth, 3s. 6d.

Orchard-houses. Hints on their Construction and Management. By J. R. PEARSON. Fcap. 8vo, cloth, 15. 6d.

Orchid Manual. For the Cultivation of Stove, Greenhouse, and Hardy Orchids. By THOMAS APPLEBY. Fcap. 8vo, cloth, 2s. 6d.

Outdoor Gardening, for Every Week in the Year. By WILLIAM KEANE. Fcap. 8vo, cloth, 15. 6d.

Potato Disease (The) and its Prevention. By CHARLES DIMMICK. 8vo, sewed, 15.

"Deserving of attention apart from the claims of its intrinsic merits. The writer has evidently given the subject lengthened and intelligent practical consideration."—Northern Ensign.

Rambles in Search of Flowerless Plants. By MARGARET PLUES. With Twenty Coloured Illustrations. 8vo, cloth, gilt top, 5s. 6d.

The same, in separate Parts, viz., Mosses, Seaweeds, Lichens, Fungi. Each with Four Coloured Illustrations. Sewed, 15. 6d.

Royal Parks and Gardens of London (The): Their History and Mode of Embellishment. By NATHAN COLE. With numerous Wood Engravings and Geometrical Designs. 8vo, cloth, gilt edges, 5s.

Vine Culture under Glass. By J. R. PEARSON. Fourth Edition. Fcap., limp, 15.

Vine (Practical Treatise on the Culture of the). By JOHN SANDERS. Third Edition. 8vo, cloth, 5s.

Vine Manual (The); or, Instructions for the Cultivation of the Grape Vine. By Contributors to The Journal of Horticulture. Fourth Edition. Fcap. 8vo, cloth, 2s. 6d.

London: HOULSTON & SONS, Paternoster Square, E.C.

WORKS OF GENERAL UTILITY.

- Bowyer's Tables of Simple Interest. At Three, Four, Four and a Half, and Five per Cent., for Days and Months; also Tables of Commission, Brokerage, &c. Square 16mo, cloth, 35. 6d.
- Collins's Perfect Ready Reckoner. From One Farthing to One Pound, With Tables of Interest, Annuities, &c. Sq. 32mo, roan, 15.
- Elegant Work for Delicate Fingers. Designs for Crochet Work, Knitting, Netting, and Embroidery. By Mrs. WARREN, and others. Crown 8vo, cloth limp, 15.

Haig (John) Merchant's and Trader's Profit Book. Being Tables for Calculating Profits on the Cost of all Goods, from One Penny to One Pound, Discount, Commission, &c. 12mo, cloth, 15. 6d.

Handy Book of Matters Matrimonial, according to Law and Practice in Great Britain. Crown 8vo, sewed, 15.

"A most comprehensive résumé of facts-legal, social, and historical-in reference to marriage and its associations."-Shropshire News.

- Handy Book of Shopkeeping; or, The Shopkeeper's Guide. By the Author of "Enquire Within." Crown 8vo, sewed, 15.
- Hints on Letter-Writing. With Selections from the Letters of Celebrated Persons, Hints on Style, &c. Sixth Edition, Revised and Enlarged. Fcap. 8vo, cloth gilt, 1s. 6d.
- Household Medicine: Instructions upon Sick Room Management and Diet for Invalids. Crown 8vo, cloth limp, 15. 6d.
- Johnson (E., M.D.) Letters to Brother John on Life, Health and Disease. Fcap. 8vo, cloth, 2s.; boards, 1s. 6d. A Smaller Edition, 18mo, cloth, 1s.; sewed, 6d.

Johnson (Walter, M.B.) Domestic Management of Children in Health and Disease, on Hydropathic and Homeopathic Principles. Fcap. 8vo, cloth, 3s. 6d.

- Johnson (Walter, M.B.) Homeopathy. A Popular Exposition and Defence of its Principles and Practice. 12mo, cloth, 25.
- Selkirk (Geo. H.) The Book of Chess. A Comprehensive Guide to that Intellectual Game, with instructions in the Art of Blindfold Chess. Numerous Diagrams. Half-bound, marbled edges, 55. "We can recommend it as a sound and trustworthy book."-Athenaum.

"His explanations of technical terms and observations on the pieces are full and erceedingly valuable, while in his chapters on the history of the game, and on 'Blindfold Chess,' he has brought together a variety of interesting and useful information."— Examiner.

"Invaluable to the learner and interesting to the advanced player."-Western Daily Press.

Short Hints on Short-Hand. Rules and Examples by which the Art of Reading and Writing Stenography may be speedily acquired. By a *Times* Reporter. Illustrated. Fcap. 8vo, cloth limp, 1s.

Where Shall I Educate My Son? A Manual for Parents of Moderate Means. Giving information as to the relative Expenses of education at the various Public, Grammar, and Private Schools. By CHARLES EVRE PASCOE. Crown 8vo, sewed, 15. 6d.; cloth gilt, 25.

"A very clearly written book. Well calculated to serve its purpose."-G. A. S, in the Illustrated London News.

London: HOULSTON & SONS, Paternoster Square, E.C.

HOULSTON & SONS' DISTRICT HANDY MAPS.

Reduced from the Ordnance Survey to a scale of Four Miles to an Inch. Each Map comprises a District of about 2,000 Square Miles.

Price FOURPENCE each, folded in a Wrapper for the Pocket.

Τ.	Lake District.	20. Kent, Watering-places.	39. Oxford and District.
2,	Scarberough, Whitby,	21. Hastings and District.	40. Carlisle and District.
	and District.	22. Brighton and District.	41. Durham and District.
3.	Buxton and Peak Dist.	23. Isleof Wight and Hamp-	42. York and District.
4.	Derbyshire.	shire Watering-places.	43. Potteries and District.
5.	Warwickshire.	24. South Devon.	44. Leicester and District.
6.	Chester and District.	25. North Devon.	45. Wolverhampton & Dist.
7.	Liverpool and District.	26. Dorset.	46. Leamington and Dist.
8.	Preston, Fleetwood, and	27. Somerset, Central.	47. Ipswich and District.
	District.	28. Wiltshire.	48. Norwich and District.
9.	Newcastle and District.	29. Gloucester, Cheltenham,	49. Essex Watering-places.
10.	Leeds and District.	and District.	50. Monmouth & the Wye.
II.	Bradford and District.	30. Plymouth & Dartmeor.	51. Hull and District.
12	Sheffield and District.	31. Land's End and West	52. Shropshire.
13.	North Wales.	Cornwall.	53. Bedfordshire.
14.	Central Wales.	32. Surrey.	54. Hertfordshire.
15.	South-Western Wales.	33. Manchester and Dist.	55. Reading and District.
1б.	Malvern and District.	34. Birmingham and Dist.	56. South-Eastern Wales.
17.	Bristol, Bath, and Dist.	35. Cambridge and Dist.	57. Ripon and District.
18.	Middlesex and Environs	36. Nottingham and Dist.	58. Huntingdon and Dist.
	of London.	37. Northampton and Dist.	59. Peterborough and Dist.
19.	Windsor and District.	38, Lincoln and District.	60. Dencaster and District.
"To nearly all classes of tourists a good map is, or should be, one of the first con- siderations, and for this map to be of real service, it must be of a size to be carried con-			

siderations, and for this map to be of real service, it must be of a size to be carried conveniently in the pocket, and must give the coach roads and railroads clearly marked. Messrs. Houlston's Handy Maps, which are reduced from the Ordnance Survey Maps, combine these necessaries with the advantages of accuracy, clearness, and cheapness. As far as we have tested them we have found them admirable, and such as to warrant our recommendation of them to those about to seek renewed health and strength in their annual vacation in any of the districts of which Messrs. Houlston publish maps."

Also, price FOURPENCE each, uniform with the above.

A HANDY MAP OF LONDON. Scale, Two Inches to a Mile.

A HANDY MAP of the ISLE of WIGHT. Scale Two Miles to an Inch.

HOULSTON & SONS' INDUSTRIAL LIBRARY.

I.	Baker, 1s.	13. Dressmaker & Milliner, 23. Laund	ry Maid, is.
2.	Banker's Clerk, 2s.	14. Farm Bailiff, 18. 6d. [15. 24. Maid o	f All Work, 15.
3.	Beekeeper, 1s.	15. Farrier, 1s. 26. Nurse,	15.
4.	Butler, 1s.	16. Footman, 1s. 27. Nurser	y Maid, 1s.
6.	Chemist & Druggist, 1s.	17. Gardener, 1s. 6d. 28. Draper	& Haberdasher,
7.	Clerk, 1s. 6d.	18. Governess, 2s. 6d. 1s. 6	
8.	Confectioner, 1s. 6d.	19. Groom, 2s. 29. Plumb	er, Painter, and
9.	Cook, 25. 6d.	20. Heusemaid, 1s. Glaz	ier, 1s.
10.	Cooper, 1s.	21. Joiner and Cabinet- 30. Poultry	Keeper, 1s.
11.	Cowherd, 1s.	maker, 1s. 31. Printer	, 15.6d.
12.	Dairymaid, 1s.	22. Lady's Maid, 15. 32. Shephe	rd, 15.

London : HOULSTON & SONS, Paternoster Square, E.C.

BOOKS SUITABLE for GIFTS, SCHOOL PRIZES, SMALLER JUVENILE BOOKS, &c.

At Three Shillings and Sixpence each, in extra cloth gilt,

BY MRS. SHERWOOD. Infant Pilgrim's Progress. Six Illustrations.

- Lady of the Manor. Five Vols., each Complete in itself.
- Stories Explanatory of the Church Catechism. Six Illustrations.

BY MRS. C. L. BALFOUR. Happy Evenings. Six Illustrations. Moral Heroism. Six Illustrations. Sunbeams for all Seasons.

Uphill Work. Six Illustrations.

Women of Scripture. Six Illustrations.

BY VARIOUS AUTHORS.

Amusing Hours. Miss C. SINCLAIR. Book of Scottish Songs. C. MACKAY. Chaplain's Secret (The). By Mrs. HENRY B. PAULL.

Choice Garden Flowers; Cultivation, &c. With 12 Coloured Plates.

Conrade Verner; or, The Hill of Difficulty. By MARTHA LEE.

Contemporary Poets. By E. TAYLOR.

Drawing for Young Children. Containing 150 Drawing Copies.

Ellmer Castle.

- England and its People. By E. TAYLOR.
- Female Disciples of the First Three Centuries after Christ.

Fifty Years' Struggle of the Scottish Covenanters. By JAMES DODDS.

Fitful Gleams from Fancy-land. By E. MILNER.

Fortescue Family: A Tale.

Golden Counsels: Persuasives to a Christian Life. By Rev. H. MELVILL.

Golden Sheaf (The). Poems by Living Authors. Edited by C. ROGERS, LL.D. Hymns on the Holy Communion. By ADA CAMBRIDGE.

- In Heaven : Glimpses of the Life and Happiness, &c.
- Karl of the Locket and his Three Wishes. By D. M. SMITH.
- Labour and Wait. By EMMA JANE WORBOISE.

Lays of the Pious Minstrels. A Collection of English Sacred Poetry.

Lyra Anglicana. Hymns and Sacred Songs. Edited by the Rev. R. H. BAYNES, M.A.

- Orphans of Malvern, and other Tales.
- Parents' Assistant. By Miss EDGE-WORTH.
- Pleasant Pages. Instruction for the Family and School. Six Vols., each sold separately.
- Sentiment of Flowers. With Eight Coloured Groups.

Shadows of the Absent: The Intercourse of Departed Spirits with their Friends on Earth. By Rev. H. MELVILL, and others.

Songs for the People. By Rev. ALAN BRODRICK.

Stonebeach: A Tale.

- Sunshine in a Shady Place. By E. MILNER.
- That's It; or, Plain Teaching. By the Author of " The Reason Why." Profusely Illustrated.
- Traits and Stories of the Scottish People. By CHARLES ROGERS. LL.D.
- Walks Abroad and Evenings at Home. By the Author of " Enquire Within."
- Wise Counsels. A Book for Young Men. By Rev. THOMAS BINNEY.

At Three Shillings each, cloth gilt.

Grammar-Land; or, Grammar in Fun. | Life of Johann Sebastian Bach. By By M. L. NESBITT. Illustrated.

I. E. K. SHUTTLEWORTH. Portrait.

London : HOULSTON & SONS, Paternoster Square, E.C.

GIFT-BOOKS, SCHOOL PRIZES, &c.—Continued. At Half-a-Crown each, cloth gilt,

BY MRS. SHERWOOD. Indian Pilgrim (The). Six Illusts.

BY MRS. CAMERON.

Bright Shilling (The), and other Tales.

Farmer's Daughter (The).

History of Fanny and Marten(The). Our Neighbourhood.

Three Books (The), and other Tales. Two Baskets (The), and other Tales.

FAVOURITE SERIES.

Illustrated, cloth gilt, gilt edges.

- Friends Over the Water. A Series of Sketches of French Life. By M. BETHAM EDWARDS.
- Harold's Choice; or, Boyhood's Aim and Manhood's Work. By M. L. NESBITT.
- Madelon's Revenge; or, Good for Evil. By LINA DOU.
- Margaret: The Story of my Life, from Five to Twenty-five. By E. M. ALFORD.
- Silver Star (The). A Romance of the North Land. By D. M. SMITH.

Stories from Life. From the French of Madame DE WITT (née GUIZOT).

Till Death us do Part. By SARAH DOUDNEY.

BY VARIOUS AUTHORS.

Autumn Memories, and other Poems. By Rev. R. H. BAYNES.

- Brother's Gift to a Sister. By H. W. WALKER.
- Churchyard Lyrist. Three Hundred Memorial Inscriptions. By G. MOGRIDGE (Old Humphrey).

Dora Melder. By Rev. C. B. TAYLER. Exercises in Light, Shade, and Colour. With Coloured Plates.

- Family Mansion (The). By Mrs. TAYLOR.
- Flowers and Fruit, gathered by loving hands from Old English Gardens. By EMILY TAYLOR.
- Food for Babes. By Rev. D. BAR-CLAY BEVAN, M.A.
- Geology: Its Facts and its Fictions. By W. ELFE TAYLOR.
- Glance at the Globe and the Worlds around us. By JEFFERYS TAYLOR.
- Great Facts. Description of Inventions during the Present Century. By F. C. BAKEWELL.
- Hazelworth Court. A Tale of the Times. By EMILY MURRAY.
- Katharine Douglas. Mrs. SHEPHERD.
- My Mother's Stories. By Esther COPLEY.
- Pius the Ninth. A Biography. By FRANCIS HITCHMAN.
- Psalms of Life. Original Hymns and Poems. By SARAH DOUDNEY.
- Sister of Mercy (The). With Preface by the Rev. B. W. SAVILE.
- Stray Leaves of a Naturalist. By DAVID ROSS.
- Twenty-four Tales of the English Church.
- Whisper to a Newly-Married Pair. Edited by Mrs. C. L. BALFOUR.

Winter at De Courcy Lodge. By Mrs. BOURNE.

Wonderful Things of all Nations. 200 Cuts. Two Vols., each separate.

At Two Shillings each, cloth, gilt edges.

With Coloured Frontispieces.

BY MRS. SHERWOOD. Charles Lorraine.

Little Henry and his Bearer.

BY MRS. CAMERON. Emma and her Nurse.

BY VARIOUS AUTHORS. Bracelets (The) and Good French

Governess. By Miss EDGEWORTH. Lazy Lawrence and Simple Susan.

By Miss Edgeworth.

- Last Shilling (The); or, The Selfish Child. By Rev. P. B. POWER.
- Mimic (The), and Two other Stories for Boys. - By Miss EDGEWORTH.
- Pleasant Rhymes for Little Readers By JOSEPHINE.

Youth's Prize (The). A Treasury of Entertaining Reading. With numerous Illustrations. Four Series, each Complete in itself. zs. each.

London: HOULSTON & SONS, Paternoster Square, E.C.

GIFT-BOOKS, SCHOOL PRIZES, &c.

(Continued.)

At Eighteenpence each, cloth lettered.

BY MRS. SHERWOOD. Ermina: A Tale of Calcutta. Juliana Oakley. Little Woodman and his Dog Cæsar. BY MRS. CAMERON. Emma and her Nurse; and The Mother's Grave. Sophia. The Willoughby Family. BY MISS EDGEWORTH. Bracelets (The), and Good French Governess. Old Lazy Lawrence and Simple Susan. Mimic, and Two other Stories for Boys. BY VARIOUS AUTHORS. Alfred Moreland, the Would-be Traveller. By OLD HUMPHREY. Child at Home. By JACOB ABBOTT. Child's Book of English Martyrs. Child's Book of Scottish Martyrs. Collects of the Church. By Mrs. MADDOCK. Correspondence between a Mother and Daughter. By Mrs. and Miss TAYLOR. Display: A Tale. By Miss JANE TAYLOR.

Florence Murray.

- Good Child's Gift-Book. By the Rev. JABEZ BURNS, D.D.
- Grandpapa's Drawer Opened.

Knevets (The). A Story of the Reformation. By EMILY TAYLOR.

- Langham Priory.
- Last Shilling (The); or, The Selfish Child. By Rev. P. B. POWER.

Mary Campbell. Miss MARTINEAU.

- Maternal Solicitude for a Daughter's Best Interests. By Mrs. TAYLOR.
- Old Toby's Addresses to his Friends. By OLD HUMPHREY.
- Orphan's Inheritance (The). A Tale.
- Papa's Book to teach his Children. By Rev. B. H. DRAPER.
- Passing Thoughts. C. ELIZABETH.
- Pleasant Rhymes for Little Readers By JOSEPHINE.
- Practical Hints to Young Females. By Mrs. TAYLOR, of Ongar.
- Present of a Mistress to a Young Servant. By JANE TAYLOR.

Robinson Crusoe.

Rose Grant. By Miss T.

Scripture Proverbs for the Young. By INGRAM COBBIN.

At One Shilling each, New Series, cloth lettered.

BY MRS. CAMERON. Emma and her Nurse. Faithful Little Girl.

BY VARIOUS AUTHORS. Æsop in Rhyme. JEFFERYS TAYLOR. Bertha Frankland. F. LONSDALE. Crusts in Soak for Chickens to Peck.

Hour with the Kings. BOURNE. Jessie's Holiday. MARGARET PLUES. Last Shilling. Rev. P. B. POWER. Little Crumbs for Little Mouths. Pleasant Tales. OLD HUMPHREY. Truth made Simple. Rev. J. TODD.

BY MRS. SHERWOOD. Ayah and Lady. Emily and her Mother. Gipsy Babes, &c. Little Henry and his Bearer. Little Woodman and his Dog. Lucy Clare. Recaptured Negro. Sergeant Dale. Susan Gray. Complete Edition.

London: HOULSTON & SONS, Paternoster Square, E.C.

GIFT-BOOKS, SCHOOL PRIZES, &c.-Continued.

At One Shilling each, cloth lettered.

BY MRS. SHERWOOD. Arzoomund. | Infant's Grave. Little Lucy and her Dhave. Factory Girl (The). Pere la Chaise. Friends. Stranger at Home, and Intimate on Geography. BY MRS. CAMERON. Baby and the Doll, and The Caution. Forms of Pride. [Shepherd. Gift from Mountains, and Berkshire Marten and his Two Little Scholars. Cuts. TheBeatitudes:Addresses toChildren BY OLD HUMPHREY. Juvenile Critics, and Juvenile Moralists. [Heroes. Juvenile Culprits, and Juvenile Juvenile Philanthropists, and Halfday's Holiday. Little Maurice and his Uncle, and By L. JOYNES. Howard and Napoleon. Moral Budget of My Aunt New-Rachel's Visit. bury. The Sword. Uncle Oliver and his Nephew, and I. ABBOTT. BY VARIOUS AUTHORS. YOUNG. Book of Creation Unfolded. Christmas Day, and The Friends.

Christ Revealed; or, The Spiritual Lock and Key. Rev. C. WILSON.

Frank and George, and Dialogues

Flowers of the Forest (The).

Game of Forfeits. By Mrs. BOURNE.

Great Cities: Their Moral Influence, &c. By JOHN TODD.

Hieroglyphic Bible. With 500

Little John Meek and his Brothers: The Suspected Boy.

Little Lucy Cary. By Miss TAYLOR. Menagerie and the Aviary.

Memoir of Jane Judson.

My Servant Rachel.

- Original Poetry for Infant Minds.
- Parish Clerk (The), and Cousin
- Way for a Child to be Saved. By
- Young Disciples. By the Rev. J.

Young Person's Guide to the Study of the Scriptures.

Ninepenny Reward Series, Illustrated, cloth gilt.

1. Bob, the Crossing- 2. Ruth Alan. [Sweeper.] 3. William Freeman. 4. Little Jack.	5. Sunny Scenes. 6. Alan White.
This Same in a langer size daned taken statt with d	

This Series, in a larger size, toned paper, cloth, gilt edges, ONE SHILLING each.

At Sixpence each, New Series, extra cloth, gilt.

*Charles Lorraine. +Raven and Dove; Holi-, +Polite Little Children *History of Lucy Clare. day Queen. and Lost Child. *History of Susan Gray. *Waste Not, Want Not. The Brothers; or, Con-Watts's Divine and sequences. *Sergeant Dale. Moral Songs. Peter Thompson of *Little Henry and his +Margaret Whyte. Needwood Forest. Bearer. This Dog. The Lottery Ticket. Goody Two Shoes. *Little Woodman and Shell-Flower Maker. *My Aunt Kate. Lost Pocket-book. The Rushbearing. First Parable, F. MARI. +Oakengates Wake. Juvenile Heroes. [pists. Jem, the Donkey Boy. +Pink Tippet. Juvenile Philanthro-By F. MARI. *Potter's Common. Those marked thus * are by Mrs. SHERWOOD. Those marked thus † are by Mrs. CAMERON.

HOULSTON AND SONS' General Catalogue may be had on application.

London: HOULSTON & SONS, Paternoster Square, E.C.

J. OGDEN AND CO., PRINTERS, 172, ST. JOHN STREET, E.C.

Digitized by Microsoft ®

HOULSTON AND SONS' PUBLICATIONS.

WORKS OF REAL UTILITY.

DICTIONARY OF DAILY WANTS. 116th Thousand. Complete in One thick Volume, handsomely half-bound, with marbled edges, 7s. 6d. Or may be had in Three separate Volumes, cloth, each 2s. 6d.

This comprehensive Work, containing nearly 1,200 closely printed pages, may be said to have done for all matters of practical utility in domestic affairs what Linnaus did for Botany—it has brought the thousands of items scattered in disorder through innumerable channels into one arrangement and system.

DICTIONARY OF USEFUL KNOWLEDGE. Complete in Two Volumes, handsomely half-bound, marbled edges, 5s. each.

Or may be had in Four separate Volumes, crown 8vo, cloth, each 2s. 6d.

Containing upwards of 1,500 pages, forming an Encyclopædia of Science, Geography, History, Biography, &c. Uniform with, and a Companion to, "The Dictionary of Daily Wants."

"Of all modern books, original and compiled, upon general and useful information, unquestionably the best and most comprehensive we have seen. . . . Admirably got up and embellished by several hundreds of most spirited and original woodcuts. The size and expense of our cyclopædias have hitherto excluded such voluminous works from most family libraries, but this objection need exist no longer. . . . Handsomely bound, and published at a price attainable by all, they constitute a perfect family library on every conceivable subject."—Era.

DICTIONARY OF MEDICAL AND SURGICAL KNOWLEDGE. Complete in One Volume, handsomely half-bound, marbled edges, 5s.

Or may be had in Two separate Volumes, crown 8vo, cloth, each 2s. 6d.

A Practical Guide in Health and Disease, for Families, Emigrants, and Colonists. With numerous explanatory Engravings.

"An excellent work for the use of the beads of families. . . It is not intended to supersede the services of medical men, but it will help mothers and nurses to know when professional advice is really required."-Globe.

THE REASON WHY—PHYSICAL GEOGRAPHY & GEOLOGY. Containing upwards of Eleven Hundred Reasons explanatory of the Physical Phenomena of the Earth, its Geological History, and the Geographical Distribution of Plants, Animals, and the Human Families, with numerous Illustrations. Crown 8vo, extra cloth gilt, 3. 6d.

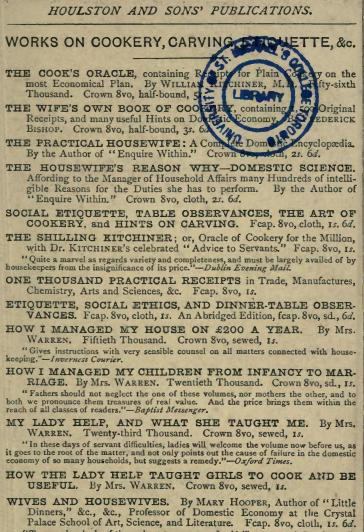
"One cannot read many pages of the work without perceiving that its utility must be very great for those who in these busy, high-pressure days would acquire valuable knowledge without any large sacrifice of time." - Brighton Times.

THE REASON WHY—CHRISTIAN DENOMINATIONS. Giving the Origin, History, and Tenets of the Christian Sects, with the Reasons assigned by themselves for their specialities of Faith and Forms of Worship. With numerous Illustrations. Tenth Thousand. Crown 8vo, extra cloth gilt, 3:. 6d.

"We recommend it most heartily to the public notice. There seems to be an entire absence of sectarian spirit, so that no party need taboo it."-Literary Gazette.

"It is the most faithful and independent recorder of the Churches and sects extant. Partisans of every name within the lines of professed Christianity will find their inquirics answered by their own leaders."—Christian Age.

London: HOULSTON & SONS, Paternoster Square, E.C.



"A capital little tale of domestic life, in which the moral sought to be conveyed is not allowed so to predominate as to detract from the interest attaching to the story."—Brighton Herald.

London : HOULSTON & SONS, Paternoster Square, E.C.

